



TORINO SMART CITY

the city where the future arises

18th June 2014



THE CONTEXT: the City of Torino





CITY SURFACE: City area: 130 km² Green areas extension: 18,4 km² Trees: 160.000 Cycle tracks: 160 km

POPULATION:

Torino: **902.000** Foreign residents: **115.800** University students: **91.316** Metropolitan region: **1.790.000**

ECONOMIC INDICATORS:

GDP of the Province: **58.950 million Euros** (4,3% of nat.) Firms (city): **114.500** Unemployment: **6,5%**

CULTURE AND LEISURE FACILITIES:

Playgrounds: Sport facilities: Museums: **44** Public libraries:

MUNICIPALITY: Budget: 1332 million Euros Employees: 12.243



THE CONTEXT: the City of Torino



HISTORICAL INFORMATION

Torino was founded by the Romans in 28 b.C.



Torino became in 1563 Capital of the Savoy Kingdom.



In **1861** Torino was the **First Capital of Unified Italy**.

In the XX century the city was the industrial engine of Italy experiencing a strong economic and demographic development.

THE CONTEXT: the City of Torino





THE 90'S: A NEW POSITIVE DEAL

After a period of **industrial decline**, it started a process of **deep change**:

 urban transformation and regeneration, new infrastructures,

 transition from one company town to a pole of innovation, design, information technology, high education, culture, quality of life.

THE MILESTONES:

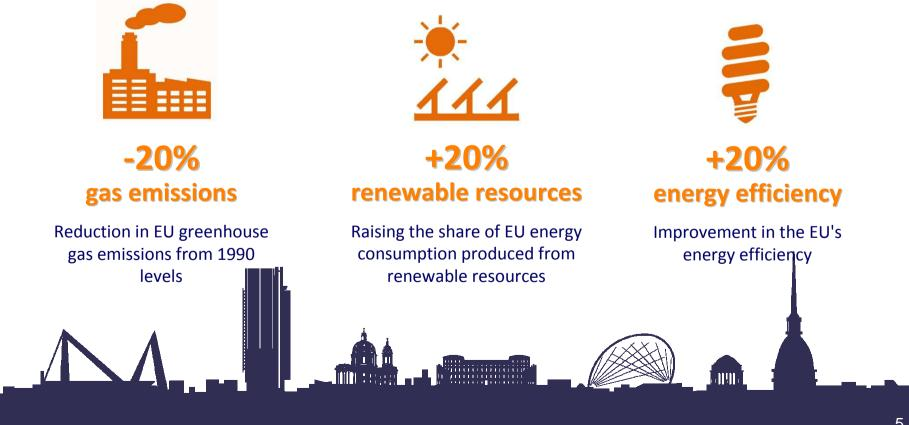
- 1995 Town Master Plan
- 2000 First Strategic Plan
- 2006 Winter Olympics
- 2006 Second Strategic Plan

INVESTMENTS OF 8 BILLION €

THE CONTEXT: European Union



2009_CLIMATE ENERGY PACKAGE, remembered with the slogan 20/20/20: outlined the strategy in the field of energy and environment to achieve ambitious targets related to sustainability by 2020.




ENVIRONMENTAL POLICY OF THE CITY OF TORINO

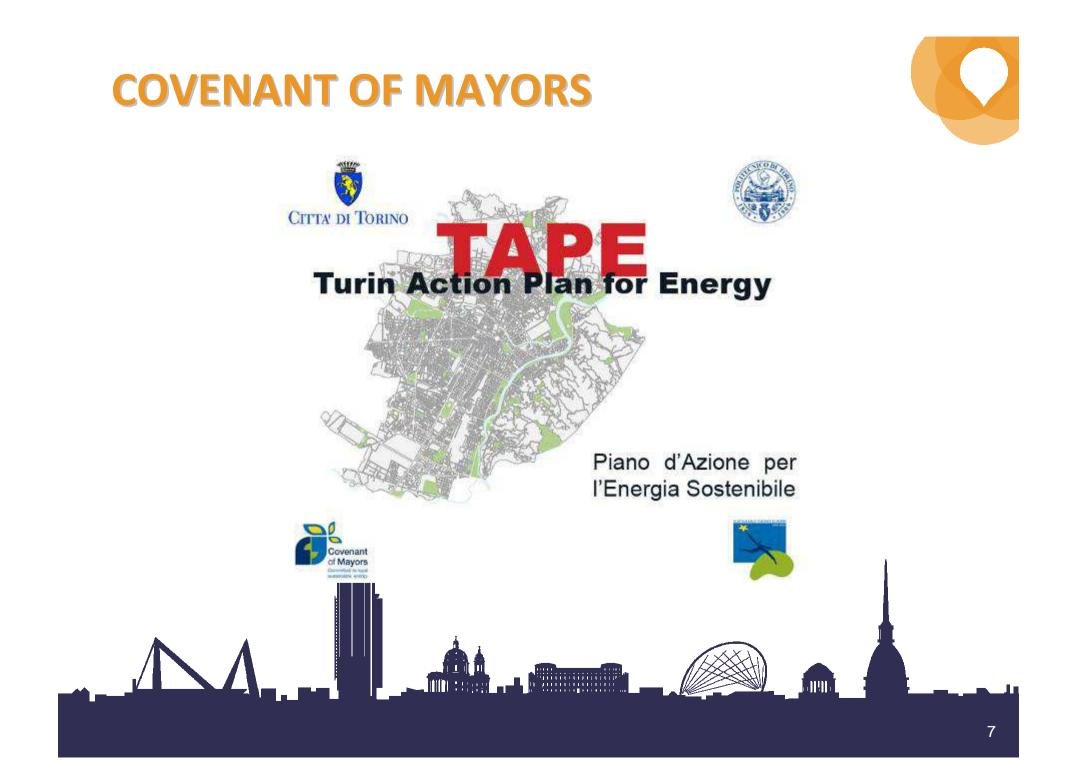


ENVIRONMENTAL SUSTAINABILITY and RENEWABLE ENERGIES,

in collaboration with other Italian and European cities.

PRIORITY AREAS FOR IMPLEMENTATION:





TAPE Turin Action Plan for Energy



THE TAPE WILL MEAN FOR TORINO -41.90% OF CO2 BY 2020

LOWER COSTS - 787millions € per year

ACTING ON:







ACTION PLAN COMPOSED OF 51 SHARES

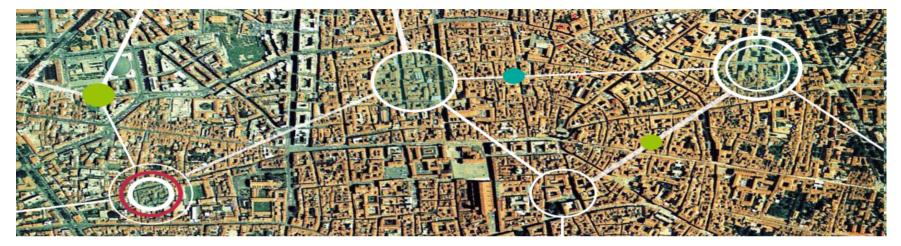
MAIN AREAS OF ACTION:







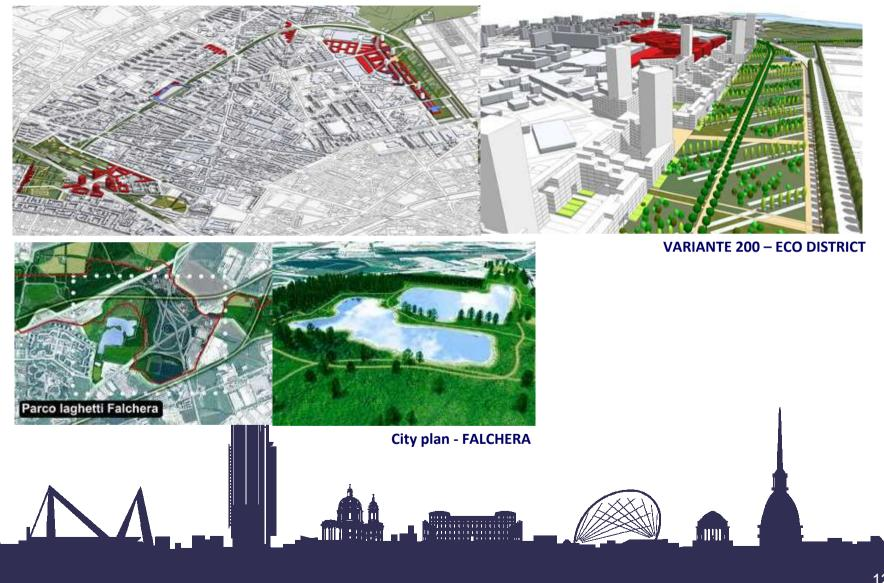






TOWN REGENERATION



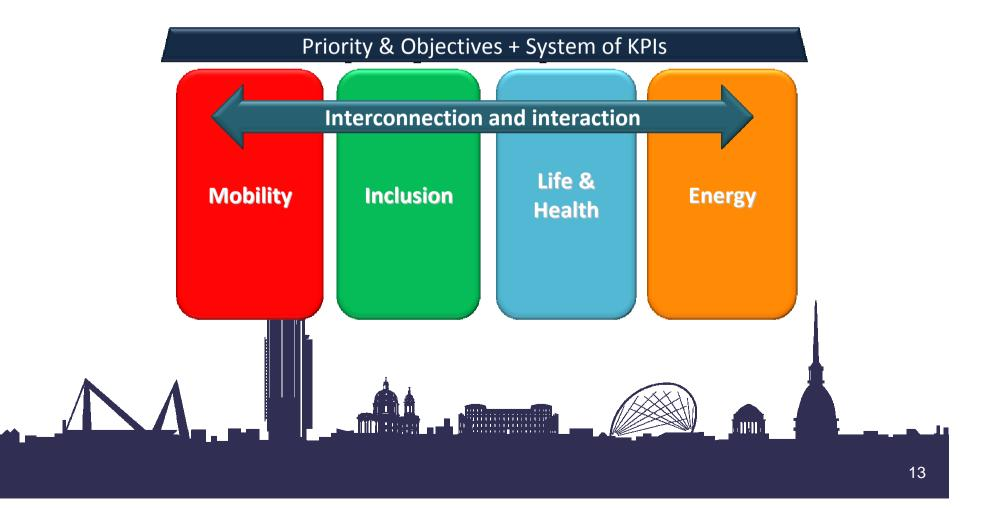


SMILE Smart Mobility Inclusion Life & Health & Energy



THE KEY COMPONENTS

4 VERTICAL DOMAINS where the city expresses a clear value



SMILE Smart Mobility Inclusion Life & Health & Energy



WHO WAS INVOLVED

66 Subjects

- » 28 Companies
- » 5 Centre of Research
- » 23 Institutions
- » 10 Associations No Profit
- More than 350 participants
- City of Torino
 - » 77 persons
 - » **55** persons directly involved in the workgroups



SMILE Smart Mobility Inclusion Life & Health & Energy



WHAT HAS EMERGED

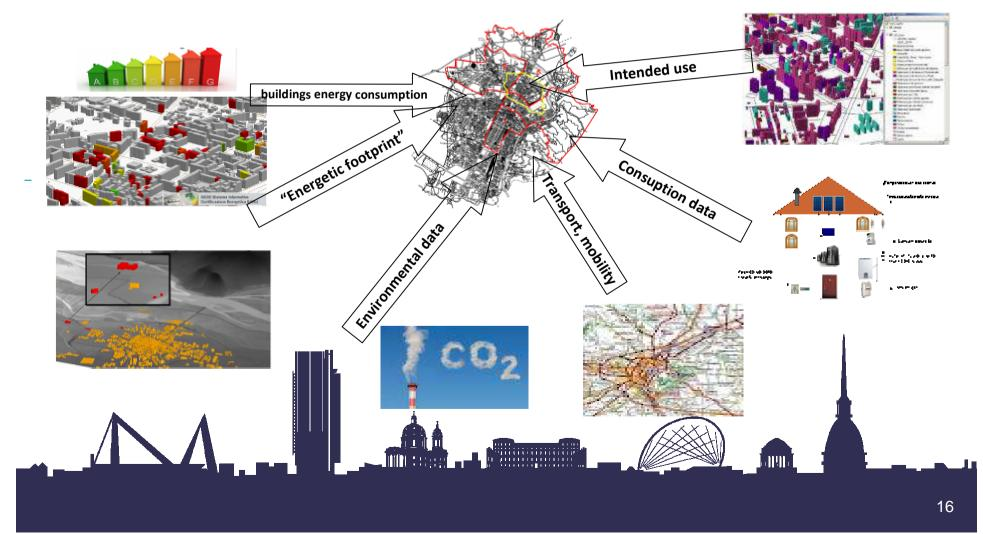
45 ACTIONS PROPOSED:

- >> 7 Transverse (data, KPI, infrastructures, comunication)
- >> 7 Mobility (infomobility, sustainable mobility, last mile/freight logistic)
- >> 9 Inclusion (digitalization, emergency housing, social innovation, social participation)
- >> 12 Life&Health (security, waste management, urban regeneration, tourism and culture, food,....)
- >> **10** Energy (zero energy buildings, smart grid, public lightning)

THE URBAN DASHBOARD



INFORMATIONAL SUPPORT, KNOWLEDGE AND ANALYSES, THE DECISION-MAKING PROCESSES



Thanks for your attention!

Enzo Lavolta

City of Torino – Councillor Policies for Innovation and Development, Public Works, Environment, Urban Green and Sanitation

President of Torino Smart City Foundation

segreteria.assessorelavolta@comune.torino.it