



ITU pilot project Big Data for Measuring the Information Society

Esperanza Magpantay Senior Statistician ITU/BDT



- UN agency for telecom/ICT
- Measuring the Information Society Reports big data and IoT data
- WTIS panel debates
- Discussion items in EGH and EGTI
- Member of UN Global Working Group (GWG) on Big Data for Official Statistics
- **New:** Project on Big Data for Measuring the Information Society (Launched in June 2016)
 - Colombia, Georgia, Kenya, Philippines,Sweden, United Arab Emirates

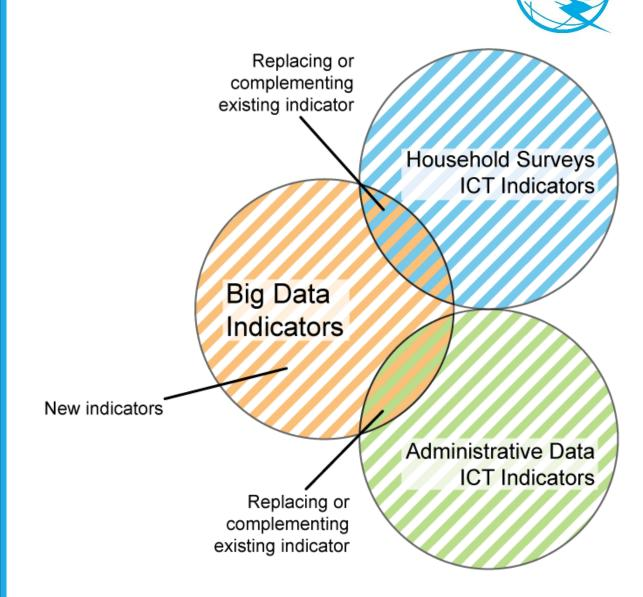






Objectives

- Complement
 existing indicators
 (granularity,
 disaggregation)
- New indicators



Stakeholders



PILOT COUNTRY

- Telecommunication Regulator / ICT ministry
- National Statistics Office
- Telecommunication Service Providers (MNOs, ISPs)
- Data Protection Authority

•Two data scientists and project coordinator to assist pilot countries

June 2016 – November 2017



Engagement of the stakeholders, data providers, partners

Getting commitment

Accessing the data (legal, technical)

Processing the data

Analysing and evaluation of the results

Final report





BD01: Percentage of the Land Area Covered by Mobile-Cellular Network, by Technology

BD02: Percentage of the Population Covered by a Mobile-Cellular Network, by Technology

BD03: Usage of Mobile-Cellular Networks for non-IP Related Activities, by Technology

BD04: Usage of Mobile-Cellular Networks for Internet Access, by Technology

BD05: Number of Subscriptions with Access to Technology

BD06: Active Mobile Voice and Broadband Subscriptions, by Contract Type

BD07: Average Number of Active Mobile Subscriptions per Day, by Contract Type

BD08: Active Mobile Devices

BD09: IMEI Conversion Rate

BD10: Fixed Domestic Broadband Traffic, by Speed, Contract Type

BD11: Mobile Domestic Broadband Traffic, by Contract Type, Technology

BD12: Mobile International Broadband Traffic, by Contract Type

BD13: Inbound Roaming Subscriptions per Foreign Tourist

BD14: Fixed Broadband Subscriptions, by Technology

BD15: Fixed Broadband Subscriptions, by Speed


BD16+: Proposed New Indicators from Pilot Countries

Methodology document



✓Includes:

- Name of the indicators
- Data source description
- Processing methodology
- Expected results example
- Disaggregation
- The purpose and value of the indicator
- Complemented and amended during the project



	Colombia	Georgia	Kenya	Philippines	Sweden	UAE
BD01		-	+	-	-	-
BD02	-	+	+	-	-	-
BD03	+	+	+	+	-	+
BD04	+	+	-	+	-	+
BD05	+	+	+	+	-	+
BD06	+	+	-	+	-	+
BD07	+	+	+	+	-	-
BD08	-	+	+	+	-	+
BD09	-	+	+	+	-	+
BD10	-	-	-	-	-	-
BD11	+	+	+	+	-	+
BD12	-	+	-	-	-	+
BD13	+	+	+	+	-	-
BD14	-	+	-	-	-	+
BD15	-	+	-	-	-	+
BD16	++++	+	-	-	-	+
TOTAL	11	14	9	9	0	11

Key issues faced

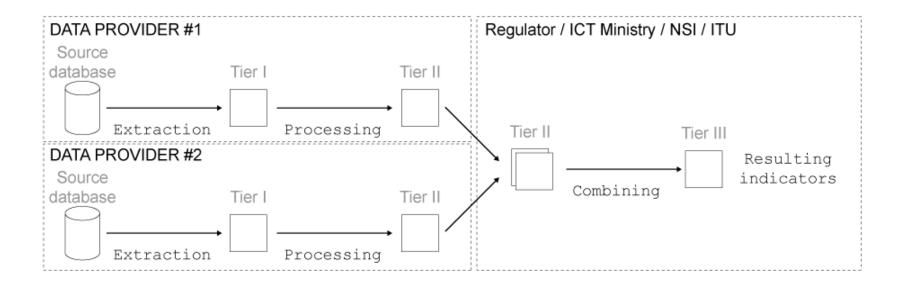
- Access to data administrative and legal procedures
- Participation of all data providers (MNOs, ISPs)
- 3. Resources
 - Human (data scientists)
 - > Infrastructure

Data processing model - option 1



Indicators calculated by data providers, then aggregated to resulting indicators:

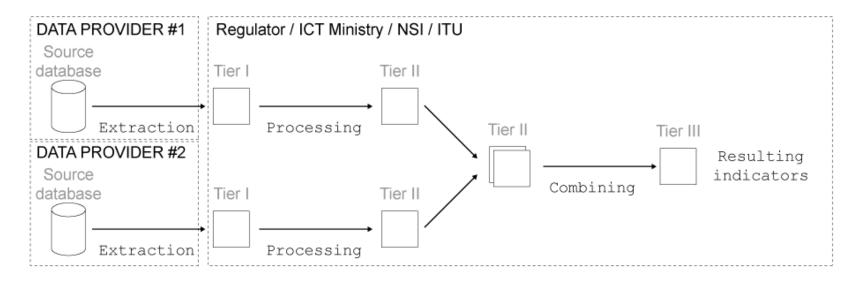
- Kenya
- Philippines
- UAE



Data processing model - option 2

Raw data extracted by data providers, indicators calculated by TRA/NSO/ITU:

- Georgia
- Colombia
- Sweden





Deliverables

- ✓ Presentation of the results in WTIS-17 November 2017
- ✓ Methodology document December 2017
- ✓ Country reports December 2017
- ✓ Final project report summarizing the experiences gained from the pilot countries and results December 2017


Will be available online

http://www.itu.int/en/ITU-D/Statistics/Pages/bigdata/default.aspx

Lessons Learned (for Phase II)

- Prepare all administrative and legal procedures to access the data before the project starts
 - Agreed processing model for calculation (by data providers or by TRA/NSO)
 - Agreed method for data transfer
- 2. Standard, clear and unambiguous methodology:
 - detailed data source description (input data)
 - calculation methodology
 - example algorithms for calculation
- 3. Infrastructure and human resources (data scientist) for data processing should be in place
- 4. Coordination with all stakeholders (access to data, validation of results, analyses)





Thank you!