

Ministry of Education and Science of Ukraine State University of Telecommunications



Control plane requirements for wireless and cellular networks based on SDN

Pavlo Melnikov, Ph.D. student State University of Telecommunications

		Content	Асржавний Університет Університет Состорования Состорова
1		Introduction	
2	2	SDN Architecture	
3	3	Appliance of SDN in context of wireless and cellular networks	
4	ļ	System requirements	
5	5	Response Delay analysis	
6	5	Conclussion	
			2

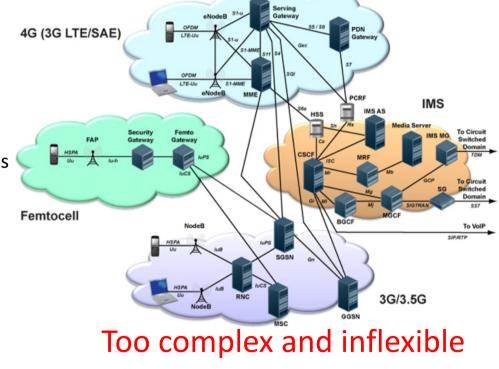


Introduction



Problems with Current Cellular Networks:

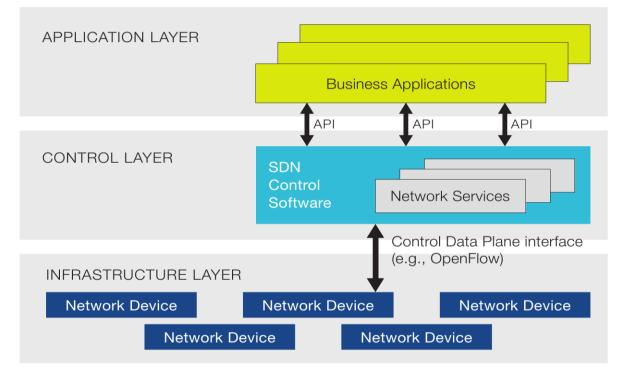
- Plagued by complex and inflexible architecture
- Most data plane related functionality centralized
- Control plane too distributed e.g., radio resource allocation
- No clear separation between control and data planes





SDN Architecture





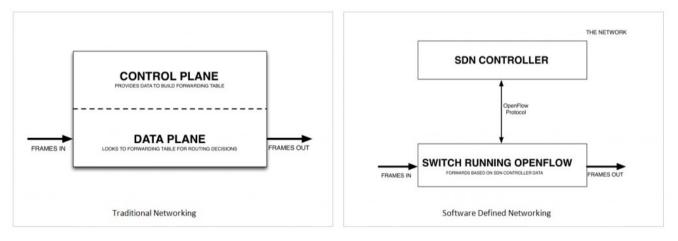
Simplifying complexity in network control



Main terminology of SDN



- <u>OpenFlow</u> is the protocol which is used in software defined networks for communicating between SDN operational nodes. Can be used as a control and management protocol
- <u>Control Plane</u> is the layer of decisions applying an incoming and outgoing traffic through the network. Control plane packets are processed by the router to update the routing table information
- <u>Data Plane</u> is the layer which forwards traffic to the next hop along the path to the selected destination network according to control plane logic





Appliance of SDN in wireless and cellular networks



- <u>Offers</u> a logically centralized control plane will lead to simpler and effective radio resource management (e.g., inter-cell interference management)
- <u>Enables</u> common control protocol across diverse wireless technologies will ease seamless mobility support within and across technologies (e.g., 4G LTE, 3G UMTS, WiFi)
- <u>Allows</u> distributing traffic monitoring at switches deep inside the core network and ease the burden on the packet gateway



SDN and Openflow Use Case



Appliance of SDN in control plane for receiving statistics data from wireless and cellular networks on:

- Physical (RSSI, Antenna Gain, Throughput),
- Data Link (MAC Addresses, Frame Counters),
- Network (IP addresses, subnetworks, Packet Counters),
- Transport (active TCP/UDP connections)
- Session (Number of active sessions (VoIP)) layers;



Requirements to the system



Requirements to a control plane



Response delay minimization



Statistics gathering on enterprise servers for further analysis by administrator/system



Scaling ability at increasing the number of end devices in a network




Request-Response delay



Netv	vork time	Service Time					
Delay	Transmission time	Serv	ice Time		Que	eue time	
		CPU	Discs	NIC	CPU	Discs	NI

Parts of a response delay



To minimize response delay, we need to define bandwidth server and router delay

ДЕРЖАВНИЙ УНІВЕРСИТЕТ ТЕЛЕКОМУНІКАЦІЙ



Response delay minimization



The goal is to define Bandwidth-delay minimization which is introduced by a TCP Protocol

Bandwidth x Delay = BDP





Server delay



The goal is to define delay minimization introduced by a RAID5 disc array which is located on a server.

After counting the number of read operations, which are made by read write requests, we can get an equation for an input intensity of disc requests

$$\lambda_{\text{disk}}^{r} = \frac{n_{r}}{N} \times \lambda_{\text{array}}^{r} + \frac{rw(n_{w})}{N} \times \lambda_{\text{array}}^{w}$$

Input intensity for request of one server disc

 $\lambda'_{disk} = (4/5 \times \lambda'_{array})/2 + (1/5 \times \lambda'_{array})/2 = \lambda'_{array}/2$



Network delay



The goal is to define delay minimization which is introduced by a border router.

The time nedded for router for datagram processing is called router delay and its value usually is represented by router manufacturer. The general time of message servicing on a router:

Rts = Nd x Tdr

, where

Rts – Router service time Nd – number of datagrams Tdr – Router delay (latency)



Use Case: network equipment statistics request using Openflow protocol



Request

switch(reqinfo->mode)

case MODE_GET: pthread_mutex_lock(&cambstats_mutex); switch(reginfo->handlerName[0])

case '0': // 0 force_upd camb_stats_schedule_update(STATS_UPD_ATH_ETH); break;

case '1': // 1 eth_rx_bytes param 64 = eth0 stats res.rx_bytes >> 7; break; /*convert to KBit 8/1024 / case '2': // 2 eth_rx_packets param_64 = eth0_stats_res.rx_packets; break; case '3': // 3 eth_rx_errors param_64 = eth0_stats_res.rx_errors; break; case '4': // 4 eth rx drops param_64 = eth0_stats_res.rx_drops; break; case '5': // 5 eth_rx_multicast param_64 = eth0_stats_res.rx_multicast; break; case '6': // 6 eth_rx_broadcast param_64 = eth0_stats_res.rx_broadcast; break; case '7': // 7 eth tx bytes param_64 = eth0_stats_res.tx_bytes >> 7; break; /*convert to KBit 8/1024 / case '8': // 8 eth_tx_packets param_64 = eth0_stats_res.tx_packets; break; case '9': // 9 eth_tx_errors param_64 = eth0_stats_res.tx_errors; break; case 'A': // A eth_tx_drops param 64 = eth0 stats res.tx drops; break; case 'B': // B eth_tx_multicast param_64 = eth0_stats_res.tx_multicast; break;

Response

	root@serial79:~94x21				
	"FrameSkipDueToCCACounter": 0,				
	"cambiumStatsResetTimer": "0001:13:43:52"				
}					
roo	vt@ePMP1000_c6f6cf:/usr/share/udhcpc# tddstats eth				
{					
	"rxEtherLanKbitCount": 124175,				
	"rxEtherLanTotalPacketCount": 49137,				
	"rxEtherLanErrorPacketCount": 0,				
	"rxEtherLanDroppedPacketCount": 0,				
	"rxEtherLanMulticastPacketCount": 82,				
-	"rxEtherLanBroadcastPacketCount": 2110,				
	"rxEtherLanMultiBroadcastKbitCount": 2949,				
	"txEtherLanKbitCount": 305240,				
	"txEtherLanTotalPacketCount": 315474,				
	"txEtherLanErrorPacketCount": 0,				
	"txEtherLanDroppedPacketCount": 0,				
	"txEtherLanMulticastPacketCount": 42967,				
	"txEtherLanBroadcastPacketCount": 268285,				
	"txEtherLanMultiBroadcastKbitCount": 270787				
}					

ot@ePMP1000_c6f6cf:/usr/share/udhcpc#



Conclussion



Using SDN control plane for gathering and analyzing statistics data of terminal equipment, calculating the intensity of read requests disk arrays, reducing the request-response latency is beneficial for using in wireless and cellular networks.







Thank You!