ITU-T

TELECOMMUNICATION STANDARDIZATION SECTOR OF ITU **Z.100**Annex F3
(11/2018)

SERIES Z: LANGUAGES AND GENERAL SOFTWARE ASPECTS FOR TELECOMMUNICATION SYSTEMS

Formal description techniques (FDT) – Specification and Description Language (SDL)

Specification and Description Language – Overview of SDL-2010

Annex F3: SDL-2010 formal definition: Dynamic semantics

Recommendation ITU-T Z.100 - Annex F3



ITU-T Z-SERIES RECOMMENDATIONS

LANGUAGES AND GENERAL SOFTWARE ASPECTS FOR TELECOMMUNICATION SYSTEMS

FORMAL DESCRIPTION TECHNIQUES (FDT)	
Specification and Description Language (SDL)	Z.100-Z.109
Application of formal description techniques	Z.110-Z.119
Message Sequence Chart (MSC)	Z.120–Z.129
User Requirements Notation (URN)	Z.150–Z.159
Testing and Test Control Notation (TTCN)	Z.160–Z.179
PROGRAMMING LANGUAGES	
CHILL: The ITU-T high level language	Z.200-Z.209
MAN-MACHINE LANGUAGE	
General principles	Z.300-Z.309
Basic syntax and dialogue procedures	Z.310-Z.319
Extended MML for visual display terminals	Z.320-Z.329
Specification of the man-machine interface	Z.330-Z.349
Data-oriented human-machine interfaces	Z.350-Z.359
Human-machine interfaces for the management of telecommunications networks	Z.360-Z.379
QUALITY	
Quality of telecommunication software	Z.400-Z.409
Quality aspects of protocol-related Recommendations	Z.450-Z.459
METHODS	
Methods for validation and testing	Z.500-Z.519
MIDDLEWARE	
Processing environment architectures	Z.600-Z.609

For further details, please refer to the list of ITU-T Recommendations.

Recommendation ITU-T Z.100

Specification and Description Language - Overview of SDL-2010

Annex F3

SDL-2010 formal definition: Dynamic semantics

Summary

This annex defines the SDL-2010 dynamic semantics.

History

Edition	Recommendation	Approval	Study Group	Unique ID*
1.0	ITU-T Z.100	1984-10-19		11.1002/1000/2222
1.1	ITU-T Z.100 Annex A	1984-10-19		11.1002/1000/6664
1.2	ITU-T Z.100 Annex B	1984-10-19		11.1002/1000/6665
1.3	ITU-T Z.100 Annex C1	1984-10-19		11.1002/1000/6666
1.4	ITU-T Z.100 Annex C2	1984-10-19		11.1002/1000/6667
1.5	ITU-T Z.100 Annex D	1984-10-19		11.1002/1000/6668
2.0	ITU-T Z.100	1987-09-30	X	11.1002/1000/10954
2.1	ITU-T Z.100 Annex A	1988-11-25		11.1002/1000/6669
2.2	ITU-T Z.100 Annex B	1988-11-25		11.1002/1000/6670
2.3	ITU-T Z.100 Annex C1	1988-11-25		11.1002/1000/6671
2.4	ITU-T Z.100 Annex C2	1988-11-25		11.1002/1000/6672
2.5	ITU-T Z.100 Annex D	1988-11-25	X	11.1002/1000/3646
2.6	ITU-T Z.100 Annex E	1988-11-25		11.1002/1000/6673
2.7	ITU-T Z.100 Annex F1	1988-11-25	X	11.1002/1000/3647
2.8	ITU-T Z.100 Annex F2	1988-11-25	X	11.1002/1000/3648
2.9	ITU-T Z.100 Annex F3	1988-11-25	X	11.1002/1000/3649
3.0	ITU-T Z.100	1988-11-25		11.1002/1000/3153
3.1	ITU-T Z.100 Annex C	1993-03-12	X	11.1002/1000/3155
3.2	ITU-T Z.100 Annex D	1993-03-12	X	11.1002/1000/3156
3.3	ITU-T Z.100 Annex F1	1993-03-12	X	11.1002/1000/3157
3.4	ITU-T Z.100 Annex F2	1993-03-12	X	11.1002/1000/3158
3.5	ITU-T Z.100 Annex F3	1993-03-12	X	11.1002/1000/3159

^{*} To access the Recommendation, type the URL http://handle.itu.int/ in the address field of your web browser, followed by the Recommendation's unique ID. For example, http://handle.itu.int/11.1002/1000/11830-en.

3.6	ITU-T Z.100 App. I	1993-03-12	X	11.1002/1000/3160
3.7	ITU-T Z.100 App. II	1993-03-12	X	11.1002/1000/3161
4.0	ITU-T Z.100	1993-03-12	X	11.1002/1000/3154
4.1	ITU-T Z.100 (1993) Add. 1	1996-10-18	10	11.1002/1000/3917
5.0	ITU-T Z.100	1999-11-19	10	11.1002/1000/4764
5.1	ITU-T Z.100 (1999) Cor. 1	2001-10-29	17	11.1002/1000/5567
6.0	ITU-T Z.100	2002-08-06	17	11.1002/1000/6029
6.1	ITU-T Z.100 (2002) Amd. 1	2003-10-29	17	11.1002/1000/7091
6.2	ITU-T Z.100 (2002) Cor. 1	2004-08-29	17	11.1002/1000/356
7.0	ITU-T Z.100	2007-11-13	17	11.1002/1000/9262
8.0	ITU-T Z.100	2011-12-22	17	11.1002/1000/11387
8.1	ITU-T Z.100 Annex F1	2000-11-24	10	11.1002/1000/5239
8.2	ITU-T Z.100 Annex F2	2000-11-24	10	11.1002/1000/5576
8.3	ITU-T Z.100 Annex F3	2000-11-24	10	11.1002/1000/5577
8.4	ITU-T Z.100 Annex F1	2015-01-13	17	11.1002/1000/12354
8.5	ITU-T Z.100 Annex F2	2015-01-13	17	11.1002/1000/12355
8.6	ITU-T Z.100 Annex F3	2015-01-13	17	11.1002/1000/12356
9.0	ITU-T Z.100	2016-04-29	17	11.1002/1000/12846
9.1	ITU-T Z.100 Annex F1	2016-10-29	17	11.1002/1000/13040
9.2	ITU-T Z.100 Annex F2	2016-10-29	17	11.1002/1000/13041
9.3	ITU-T Z.100 Annex F3	2016-10-29	17	11.1002/1000/13042
9.4	ITU-T Z.100 Annex F1	2018-11-13	17	11.1002/1000/13732
9.5	ITU-T Z.100 Annex F2	2018-11-13	17	11.1002/1000/13733
9.6	ITU-T Z.100 Annex F3	2018-11-13	17	11.1002/1000/13734

Keywords

Specification and Description Language, SDL-2010, formal definition, Dynamic semantics, Behaviour semantics, SDL-2010 abstract machine, SAM, Compilation function, SAM programs, Data semantics.

FOREWORD

The International Telecommunication Union (ITU) is the United Nations specialized agency in the field of telecommunications, information and communication technologies (ICTs). The ITU Telecommunication Standardization Sector (ITU-T) is a permanent organ of ITU. ITU-T is responsible for studying technical, operating and tariff questions and issuing Recommendations on them with a view to standardizing telecommunications on a worldwide basis.

The World Telecommunication Standardization Assembly (WTSA), which meets every four years, establishes the topics for study by the ITU-T study groups which, in turn, produce Recommendations on these topics.

The approval of ITU-T Recommendations is covered by the procedure laid down in WTSA Resolution 1.

In some areas of information technology which fall within ITU-T's purview, the necessary standards are prepared on a collaborative basis with ISO and IEC.

NOTE

In this Recommendation, the expression "Administration" is used for conciseness to indicate both a telecommunication administration and a recognized operating agency.

Compliance with this Recommendation is voluntary. However, the Recommendation may contain certain mandatory provisions (to ensure, e.g., interoperability or applicability) and compliance with the Recommendation is achieved when all of these mandatory provisions are met. The words "shall" or some other obligatory language such as "must" and the negative equivalents are used to express requirements. The use of such words does not suggest that compliance with the Recommendation is required of any party.

INTELLECTUAL PROPERTY RIGHTS

ITU draws attention to the possibility that the practice or implementation of this Recommendation may involve the use of a claimed Intellectual Property Right. ITU takes no position concerning the evidence, validity or applicability of claimed Intellectual Property Rights, whether asserted by ITU members or others outside of the Recommendation development process.

As of the date of approval of this Recommendation, ITU had not received notice of intellectual property, protected by patents, which may be required to implement this Recommendation. However, implementers are cautioned that this may not represent the latest information and are therefore strongly urged to consult the TSB patent database at http://www.itu.int/ITU-T/ipr/.

© ITU 2019

All rights reserved. No part of this publication may be reproduced, by any means whatsoever, without the prior written permission of ITU.

Table of Contents

		Page
Annex F3 – S1	DL-2010 formal definition: Dynamic semantics	1
F3.1	General information	1
F3.2	Behaviour semantics	2
F3.3	Data semantics	76
Appendix I to	Annex F3 – List of abstract syntax grammar rules used	95

Recommendation ITU-T Z.100

Specification and Description Language – Overview of SDL-2010

Annex F3

SDL-2010 formal definition: Dynamic semantics

F3.1 General information

An overview of the formal semantics is described in clause F1.2 (Annex F1).

F3.1.1 Definitions from Annex F1

The following definitions for the syntax and semantics of ASMs are used within Annex F3. The domains and functions are defined in Annex F1 and listed here for cross-referencing reasons.

The keywords case, choose, constraint, controlled, derived, do, domain, else, elseif, endcase, endchoose, enddo, endextend, endif, endlet, endwhere, extend, forall, if, initially, let, monitored, of, shared, static, then, where, with.

The domains AGENT, BOOLEAN, DEFINITIONAS1, NAT, REAL, TIME, TOKEN, X.

The functions empty, false, head, last, length, parentAS1, parentAS1ofKind, program, rootNodeAS1. Self, tail, take, toSet, true, undefined.

For more information about the ASM syntax, see Annex F1.

F3.1.2 Definitions from Annex F2

ENTITYDEFINITION1: the union of all the entity definitions in AS1. It is therefore a subset of DEFINITIONAS1.

ENTITYDEFINITION1=def Agent-definition

- ∪ Agent-type-definition
- ∪ Channel-definition
- ∪ Composite-state-type-definition
- ∪ Data-type-definition
- ∪ Gate-definition
- ∪ Literal-signature
- \cup Operation-signature
- ∪ Package-definition
- ∪ Procedure-definition
- ∪ Signal-definition
- ∪ State-node
- ∪ Syntype-definition
- ∪ Timer-definition
- ∪ Variable-definition

ENTITYKIND1: the set of all the entity kinds in AS1.

 $ENTITYKIND1 =_{def} \{ agent, agent type, package, state, state type, procedure, variable, signal, timer, channel, gate, sort, exception, literal, operation \}$

Given an *Identifier*, the corresponding *EntityDeFinition1* is retrieved using the function *idToNodeAS1*:

```
idToNodeAS1(id: Identifier): [ENTITYDEFINITION1]=def
getEntityDefinition1(id, idKind1(id))
```

where:

function getEntityDefinition1 from Annex F2 gets the entity definition for an identifier:

```
getEntityDefinition1: Identifier, EntityKinD1 \rightarrow EntityDefinition1
```

and function *idKind1* from Annex F2 is used determine the kind of the entity from the identifier:

```
idKind1:Identifier \rightarrow ENTITYKIND1
```

Given an *EntityDefinition1*, the corresponding *Identifier* is retrieved using the function *identifier1* from Annex F2:

```
identifier1: EntityDefinition1 \rightarrow Identifier
```

Given two definitions, whether one is a supertype of the other is determined using the function *isSuperType* from F2:

 $isSuperType: EntityDefinition1 \times EntityDefinition1 \rightarrow Boolean$

F3.1.3 Status of Annex F3 (this annex)

The ASM in the (01/2015) edition had been updated to correct errors in the earlier (01/2000) edition and to reflect the features of SDL-2010 compared with SDL-2000. The ASM was not complete in the (01/2000) edition. For example, the (01/2000) edition mentions the function *objectsAssign* and the macro SETOBJECTS, but the definitions of these items were not included. While the (01/2015) edition was an improvement on the previous edition, some items still needed further work, in particular adding the treatment of an *Aggregation-kind* of **REF** (see [ITU-T Z.107]) that replaces **object** data types.

The work on Annex F between the (10/2016) and this edition has focused on the static semantics in Annex F2, therefore there has not been much change in this edition of Annex F3 and further study is needed (denoted by "Further study needed ..." items the text below). When interpreting the abstract grammar, the difference between SDL-2000 and SDL-2010 is not very significant, because many of added SDL-2010 features are either in *Model* clauses that disappear in transformations in Annex F2, or map from the SDL-2010 concrete grammar (from AS0 in Annex F2) to abstract grammar that is unchanged from SDL-2000. Therefore the work to update Annex F3 for SDL-2010 should be relatively simple compared to updating Annex F2. In addition to **REF** *Aggregation-kind* some other features are state timers, gates on input nodes, handling of availability time, encode/decode with expressions/output. In the handling of inputs some of the description of the dynamic semantics is still based on SDL-2000 and not updated to SDL-2010. Checks need to be made that

- the functions *compile* and *compileExpr* to see that they cover the AS1 rules defined using :: (the ones that add syntax nodes to an abstract syntax tree) and that the syntax nodes they refer to have the current structure:
- domain definitions used in F3: if not defined in F3, are defined in F1/F2 and they have the expected meanings;
- use of *uniqueLabel*; the index is supposed to pick out one syntax node from several of the same kind within a given pattern;
- signals are received at the appropriate destinations.

F3.2 Behaviour semantics

This clause defines the following parts of the dynamic semantics:

• the SAM (SDL-2010 Abstract Machine): clause F3.2.1;

- the compilation function: clause F3.2.2; and
- SAM programs: clause F3.2.3.

An overview of the dynamic semantics is given in clause F1.2.4 (Annex F1).

F3.2.1 SDL-2010 abstract machine definition (SAM)

The SAM constitutes a generic behaviour model for SDL-2010 specifications. According to an abstract operational view, the possible computations of a given SDL-2010 specification are defined in terms of ASM runs. The underlying semantic model of distributed real-time ASMs is explained in Annex F1. The SAM definition consists of the following four main building blocks:

- signal flow related definitions: clause F3.2.1.1;
- SDL-2010 agent-related definitions: clause F3.2.1.2;
- the interface to the data semantics: clause F3.2.1.3; and
- behaviour primitives: clause F3.2.1.4.

These definitions, in particular, also state explicitly the various constraints on initial SAM states complementing the behaviour model.

F3.2.1.1 Signal flow model

This clause introduces the signal flow model as part of the SAM. The main focus here is on a uniform treatment of signal flow aspects, in particular, on defining how *agents* communicate through *signals* via *gates*. Also, *timers* (clause F3.2.1.1.5), which are modelled as special kinds of signals, are treated here.

F3.2.1.1.1 Signals

PLAINSIGNAL represents the set of signal types as declared by an SDL-2010 specification.

```
PLAINSIGNAL =_{def} Identifier \cup NONE
```

In an SDL-2010 specification, also timers (clause F3.2.1.1.5) are considered as signals; they are contained in a common domain SIGNAL

```
SIGNAL =_{def} PLAINSIGNAL \cup TIMER
```

Dynamically created *plain signal instances* (*plain signals* for short) are elements of a dynamic domain *PLAINSIGNALINST*. Since plain signals can also be created and sent by the environment, this domain is shared. The function *plainSignalType* gives the *signal type* for a given *plain signal instance*.

```
shared domain PLAINSIGNALINST
initially PLAINSIGNALINST = \emptyset
shared plainSignalType: PLAINSIGNALINST \rightarrow PLAINSIGNAL
```

The domain *SIGNALINST* contains all kinds of signal instances (*signals* for short). Each element of *SIGNALINST* is uniquely related to an element of *SIGNAL*, as defined by the derived function *signalType*.

```
SIGNALINST =_{def} PLAINSIGNALINST \cup TIMERINST
signalType(si:SIGNALINST): SIGNAL =_{def}
if si \in PLAINSIGNALINST then si.plainSignalType
elseif si \in TIMERINST then si.s-TIMER
endif
```

The functions *plainSignalSender* (giving the sender process) and *signalSender* (giving the sender of the signal or the agent for the timer) are defined:

```
shared plainSignalSender: PLAINSIGNALINST \rightarrow PID

signalSender(si:SIGNALINST): PID =_{def}

if si \in PLAINSIGNALINST then si.plainSignalSender

elseif si \in TIMERINST then si.s-PID

endif
```

With each signal a (possibly empty) list of *signal values* is associated. Because the type information and concrete value for signal values is immaterial to the dynamic aspects considered here, values are abstractly represented in a uniform way as elements of the static domain *VALUE* (see clause F3.2.1.3):

```
shared plainSignalValues: PlainSignalInst <math>\rightarrow Value^*
```

SDL-2010 provides for two forms of indicating the receiver of a message, where the receiver may also remain unspecified.

```
VIAARG =_{def} Identifier-set
ToARG =_{def} PID \cup Identifier
```

Additional functions on plain signals are *toArg* (giving the destination) and *viaArg* (giving optional constraints on admissible communication paths).

Signals received at an input gate of an agent set are appended to the input port of an agent instance depending on the value of *toArg*. Signals are discarded whenever no matching receiver instance exists.

The value of type *PID* is evaluated dynamically and associated with the label.

```
shared to Arg: PLAINSIGNALINST \rightarrow [TOARG]
shared viaArg: PLAINSIGNALINST \rightarrow VIAARG
```

F3.2.1.1.2 Gates

Exchange of signals between SDL-2010 agents (such as processes, blocks or a system) and the environment is modelled by means of *gates* from a controlled domain *GATE*.

```
controlled domain GATE initially GATE = \emptyset
```

A gate forms an interface for *serial* and *unidirectional* communication between two or more agents. Accordingly, gates are either classified as *input gates* or *output gates* (see clause F3.2.1.2.4).

```
DIRECTION =_{def} \{ inDir, outDir \}
controlled \ direction: GATE \rightarrow DIRECTION
controlled \ myAgent: GATE \rightarrow AGENT
```

Global system time

In SDL-2010, the *global system time* is represented by the expression **now** assuming that values of **now** increase monotonically over system runs. In particular, SDL-2010 allows having the same value of **now** in two or more consecutive system states. Building on the concept of distributed real-time ASM, this behaviour is modelled using a nullary, dynamic, monitored function *now*. Intuitively, *now* refers to internally observable values of the global system time.

```
monitored now: \rightarrow TIME
```

There are two integrity constraints on the behaviour of *now*:

- 1. *now* values change monotonically, increasing over ASM runs;
- 2. *now* values do not increase as long as a signal is in transit on a non-delaying channel.

Discrete delay model

Signals need not reach their destination instantaneously, but may be subject to delays, which means, it is possible to send signals to arrive in the future. Although those signals are not available at their destination before their arrival time has come, they are to be associated with their destination gates. A gate has to be capable of holding signals that are in transit (not yet arrived). Hence, to each gate a possibly empty *signal queue* is assigned, as detailed below.

To model signal arrivals at specified destination gates, each signal instance *si* has an individual arrival time (*si.arrival*) determining the time at which *s* eventually reaches a certain gate.

```
shared arrival: SIGNALINST \rightarrow TIME
```

The relation between signals and gates in a given SAM state is represented by means of a dynamic function *schedule* defined on gates:

```
shared schedule: GATE → SIGNALINST*
```

where schedule specifies, for each gate g in GATE, the corresponding signal arrivals at g.

An integrity constraint on *g.schedule* is that signals in *g.schedule* are linearly ordered by their arrival times. That is, if *g.schedule* contains signals si, si', and si.arrival < si'.arrival, then si < si' in the order as imposed by *g.schedule*. This condition is assured by the *insert* function below.

Waiting signals

A signal instance si in g.schedule does not arrive "physically" at gate g before $now \ge si.arrival$. Intuitively, that means that s remains "invisible" at g as long as it is in transit. Thus, in every given SAM state, the visible part of g.schedule forms a possibly empty signal queue g.queue, where g.queue represents those signal instances si in g.schedule that have already arrived at g but are still waiting to be removed from g.schedule. The visible part of g is denoted as g.queue and formally defined as follows.

```
queue(g: GATE): SIGNALINST^* =_{def} < si in g.schedule: (now \ge si.arrival) >
```

See also Figure F3-1 below for an overview of the functions on schedules.

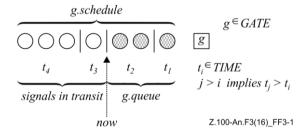


Figure F3-1 – Signal instances at a gate

Operations on schedules

To ensure that the order on signals is preserved when new signals are added to the schedule of a gate, there is a special insertion function *insert* on schedules.

```
insert(si:SIGNALINST, t:TIME, siSeq:SIGNALINST^*): SIGNALINST^* =_{def}
if siSeq = empty \ then
< si > \widehat{\quad} siSeq
elseif \ t < siSeq.head.arrival
```

```
then < si > ^ siSeq
else < siSeq.head > ^ insert(si, t, siSeq.tail)
endif
```

The function *insert* defines the result of inserting some signal instance *si* with the intended arrival time *t* into a finite signal instance list *siSeq*, representing (for example) the schedule of a gate. Analogously, a function *delete* is used to remove a signal from a finite signal instance list *siSeq*.

```
delete(si:SIGNALINST, siSeq:SIGNALINST*): SIGNALINST* = def

if siSeq = empty then empty

elseif siSeq.head = si then siSeq.tail

else < siSeq.head > delete(si, siSeq.tail)

endif
```

The macros INSERT and DELETE update the schedule of a gate *g* by assigning some new signal list to *g.schedule*.

```
INSERT(si:SIGNALINST, t:TIME, g:GATE) \equiv g.schedule := insert(si,t,g.schedule) si.arrival := t+si.delay

DELETE(si:SIGNALINST, g:GATE) \equiv g.schedule := delete(si,g.schedule)
```

The function *nextSignal* yields, for a sequence of signal instances and a signal instance, the next signal instance of the sequence, or the value *undefined*, if the next signal instance is not determined.

```
nextSignal(si: SIGNALINST, siSeq:SIGNALINST*): [SIGNALINST] =_def
    if siSeq = empty then undefined
    elseif siSeq.head = si then
        if siSeq.tail = empty then undefined
        else siSeq.tail.head
        endif
    else nextSignal(si, siSeq.tail)
    endif
```

The function *selectContinuousSignal* yields, for a set of continuous signal transitions and a set of natural numbers, an element of the transition set with a priority not contained in the set of natural numbers, such that this priority is the maximum priority of all transitions not having priorities in this set of natural numbers.

```
selectContinuousSignal(tSet: SEMTRANSITION-set, nSet: NAT-set): [SEMTRANSITION] =_{def} if \forall t1 \in tSet: t1.s-NAT \in nSet then undefined else take(\{t \in tSet: t.s-NAT \notin nSet \land \forall t1 \in tSet: (t1.s-NAT \notin nSet \Rightarrow t.s-NAT \leq t1.s-NAT)\}) endif
```

F3.2.1.1.3 Channels

Channels, as declared in a given SDL-2010 specification, consist of either one or two unidirectional *channel paths*. In the SAM model, each channel path is identified with an object of a derived domain *LINK*. The elements of *LINK* are SAM agents, such that their behaviour is defined through LINK-PROGRAM.

```
LINK =_{def} AGENT
LINKSEQ =_{def} LINK*
```

Intuitively, elements of LINK are considered as point-to-point connection primitives for the transport of signals. More specifically, each l of LINK is able to convey certain signal types, as specified by

l.with, from an originating gate l.from to a destination gate l.to, and l.nodelay indicating if l is non-delaying.

```
controlled with: LINK \rightarrow SIGNAL-set
controlled from: LINK \rightarrow [GATE] // need to have optional result here, because function is also called within allConnections with general AGENT
controlled to: LINK \rightarrow GATE
controlled noDelay: LINK \rightarrow [NODELAY]
```

Signal delays

SDL-2010 considers channels as reliable and order-preserving communication links. A channel is able to delay the transport of a signal for an *indeterminate* and *non-constant* time interval. Although the exact delaying behaviour is not further specified, the fact that channels are reliable implies that all delays are finite.

Signal delays are modelled through a monitored function *delay* stating the dependency on external conditions and events. In a given SAM state, *delay* associates finite time intervals from a domain *DURATION* to the elements of *LINK*, where the duration of a particular signal delay appears to be chosen non-deterministically.

```
DURATION =_{def} REAL

monitored delay: LINK \rightarrow DURATION
```

Integrity constraints

There are two important integrity constraints on the function *delay*:

- 1. Taking into account that there are also non-delaying channels, the only admissible value for non-delaying channel paths is 0.
- 2. For every link agent l, the value of (now + l.delay) increases monotonically (with respect to now).

The second integrity constraint is needed in order to ensure that channel paths are *order-preserving*: that is, signals transported via the same channel path (and therefore are inserted into the same destination schedule) cannot overtake each other.

Channel behaviour

A link agent *l* performs a single operation: signals received at gate *l.from* are forwarded to gate *l.to*. That means, *l* permanently watches *l.from* waiting for the next deliverable signal in *l.from.queue*. Whenever *l* is applicable to a waiting signal *si* (as identified by the *l.from.queue.head*), it attempts to remove *si* from *l.from.queue* in order to insert it into *l.to.schedule*. This attempt need not necessarily be successful as, in general, there may be several link agents competing for the same signal *si*.

But, how does a link agent l know whether it is applicable to a signal si? Now, this decision does of course depend on the values of si.toArg, si.viaArg, si.signalType and l.with. In other words, l is a legal choice for the transportation of si only, if the following two conditions hold: (1) $si.signalType \in l.with$ and (2) there exists an applicable path connecting l.to to some final destination that matches with the address information and the path constraints of si. Abstractly, this decision can be expressed using a predicate applicable, defined in clause F3.2.1.1.4. The domain ToARG is defined in clause F3.2.1.1.1.

F3.2.1.1.4 Reachability

When signals are sent, it has to be determined whether there currently is an applicable communication path: a path consisting of a sequence of links that can transfer the signal, and that satisfies further constraints as specified by the optional to- and via-arguments. The predicate *applicable* formally states all conditions that must be satisfied.

```
applicable(s: SIGNAL, toArg: [ TOARG ], viaArg: VIAARG, g: GATE, l: [LINK]): BOOLEAN = def
```

```
\exists commPath \in allConnections(g):
            (\forall ll \in commPath: s \in ll.with \land ll.owner \neq undefined) \land
            if commPath = empty then
                l = undefined \land ((g.direction = outDir) \Rightarrow
                         (toArg = undefined \land s \in g.gateAS1.s-Out-signal-identifier-set)) \land
                ((g.direction = inDir) \Rightarrow (validDestinationGate(g, toArg) \land // \text{ to self})
                        s \in g.gateAS1.s-In-signal-identifier-set)) \land viaArg = \emptyset
            else
                if l \neq undefined then commPath.head = l else true endif \land
                \neg \exists ll \in LINK: (ll.from = commPath.last.to \land s \in ll.with) \land // the path is complete
                viaArg \subseteq commPath.commPathIds \land validDestinationGate(commPath.last.to, toArg)
// Further study needed because this function is difficult to understand.
// Some additional annotation and/or description of what it does might help.
// toArg: [ ToArg ] is Pid ∪ Identifier
// and corresponds to Signal-destination in an Output-node.
// It needs to checked that THIS and Agent-identifier Destination-number
// are converted to PID before applicable is called.
validDestinationGate(g: GATE, toArg: [ TOARG ]): BOOLEAN = def
        if toArg \in Agent-identifier then
            g.myAgent.agentAS1.identifier1 = toArg else true endif \land
        if toArg \in PID \land toArg \neq nullPid then
            \exists sa \in AGENT: (sa.owner = g.myAgent \land sa.selfPid = toArg) else true
        endif
allConnections(g: GATE): LINKSEQ-set =_{def}
    \bigcup (\{\{\{l\} \cap list \mid list \in allConnections(l.to)\} \mid l \in Link: l.from = g\}) \cup
    { empty }
commPathIds(lSeq: LINK*): Identifier-set =<sub>def</sub>
                    \{g.gateAS1.identifier1 \mid g \in GATE: \exists l \in lSeq: (g = l.from \lor g = l.to)\} \cup
                    \{ l.agentAS1.identifier1 | l \in LINK: (l \in lSeq) \}
```

F3.2.1.1.5 Timers

A particular concise way of modelling timers is by identifying timer objects with respective timer signals. More precisely, each *active* timer is represented by a corresponding timer signal in the schedule associated with the input port of the related process instance.

```
TIMER =_{def} Identifier

TIMERINST =_{def} PID \times TIMER \times VALUE^*
```

The information associated with timers is accessed using the functions defined on SIGNAL.

Active timers

To indicate whether a timer instance *tmi* is active or not, there is a corresponding derived predicate *active*:

```
active(tmi:TimerInst): Boolean =_{def} tmi \in Self.inport.schedule
```

Timer operations

The macros below model the SDL-2010 actions *Set-node* and *Reset-node* on timers as executed by a corresponding SDL-2010 agent. A static function (*duration*) is used to represent default duration values as defined by an SDL-2010 specification under consideration.

```
static duration: TIMER \rightarrow DURATION
SETTIMER(tm:TIMER, vSeq:VALUE^*, t:[TIME]) =
```

```
| let tmi = mk-TimerInst(Self.selfPid, tm, vSeq ) in | if t = undefined then | Self.inport.schedule := insert(tmi, now + tm.duration, delete(tmi, Self.inport.schedule)) | tmi.arrival := now + tm.duration | else | Self.inport.schedule := insert(tmi, t, delete(tmi, Self.inport.schedule)) | tmi.arrival := t | endif | endlet |

| RESETTIMER(tm:Timer, vSeq:VALUE*) = | let tmi = mk-TimerInst(Self.selfPid, tm, vSeq) in | if active(tmi) then | DELETE(tmi, Self.inport) | endif | endlet |
```

F3.2.1.1.6 Exceptions

Exceptions are identified dynamic conditions. How the system behaves when an exception occurs, is not defined by SDL-2010. Each kind of exception has an identity that can be used in the implementation to report or to handle the exception. The *raise* function (see clause F3.3.1.1) is called for the dynamic conditions under which an exception occurs with the exception as a parameter. As the further behaviour is undefined when an exception occurs, it is preferable if the SDL-2010 is written to prevent the dynamic conditions arising (for example, checking on indexing bounds).

```
EXCEPTION =_{def} Exception-identifier
```

NOTE - *Exception-identifier* only defined as an abstract syntax rule here and is not used elsewhere. The predefined exception names are not part of the concrete grammar.

F3.2.1.2 SDL-2010 agents

In this clause, the domain *AGENT* is further refined to consist of three basically different types of agents, namely: link agent instances (modelled by the domain *LINK*, see clause F3.2.1.1.3), SDL-2010 agent instances, and SDL-2010 agent set instances (modelled by the derived domains *SDLAGENT* and *SDLAGENTSET*, respectively).

```
SDLAGENT =_{def} AGENT
SDLAGENTSET =_{def} AGENT-set
```

Initially, there is only a single agent *system* denoting a distinguished SDL-2010 agent set instance of the domain *SDLAGENTSET*.

```
static system: → SDLAGENTSET
initially AGENT = { system }
controlled agentSetPids: SDLAGENTSET → PID*
```

The function *agentSetPids* contains the list of pid values corresponding to the SDL-2010 agent instances of the SDL-2010 agent set instances.

F3.2.1.2.1 State machine

The structure of the agent's state machine is directly modelled, and built up during the agent initialization. To represent the structure formally, several domains and functions are used. The state machine structure is exploited in the execution phase, when transitions are selected, and states entered and left.

```
controlled domain STATENODE initially STATENODE = \emptyset
```

The *STATENODE* domain is modified in clause F3.2.3.1 to contain entries for each basic node or composite state type in the system.

```
STATENODEKIND =_{def} \{ \ stateNode, \ statePartition, \ procedureNode \}  STATENODEREFINEMENTKIND =_{def} \{ \ compositeStateGraph, \ stateAggregationNode \}  STATEENTRYPOINT =_{def} [ \ State-entry-point-name ]  STATEEXITPOINT =_{def} State-exit-point-name \cup \textbf{DEFAULT}  STATENODEWITHENTRYPOINT =_{def} STATENODE \times (STATEENTRYPOINT \cup \textbf{HISTORY})  STATENODEWITHEXITPOINT =_{def} STATENODE \times STATEEXITPOINT  STATENODEWITHCONNECTOR =_{def} STATENODE \times Connector-name
```

The first group of declarations and definitions introduces a controlled domain *STATENODE*, and a number of derived domains.

```
controlled stateNodeKind: STATENODE → STATENODEKIND
controlled stateNodeRefinement: STATENODE → [STATENODEREFINEMENTKIND]
controlled stateName: STATENODE → State-name
controlled stateId: STATENODE → STATEID
controlled inheritedStateNode: STATENODE → [STATENODE]
controlled parentStateNode: STATENODE → [STATENODE]
controlled stateTransitions: STATENODE → SEMTRANSITION-set
controlled startTransitions: STATENODE → STATETRANSITION-set
controlled freeActions: STATENODE → FREEACTION-set
controlled statePartitionSet: STATENODE → STATENODE-set
```

The *stateNodeRefinement* of a *STATENODE* for a basic state is *undefined*.

The *parentStateNode* of a *STATENODE* is either *undefined* for a basic state, or the *STATENODE* for the composite state type of a composite state node, or *undefined* or the super type for a composite state type.

The *inheritedStateNode* of a *STATENODE* is either *undefined* for a basic state or an unspecialized composite state, or one of the specializations a composite state type.

The second group of declarations introduces controlled functions defined on the domain *STATENODE*, they can be understood as a state node control block and are used to model the state machine by a hierarchical inheritance state graph.

```
controlled currentSubStates: STATENODE \rightarrow STATENODE-set controlled previousSubStates: STATENODE \rightarrow STATENODE-set
```

The *currentSubStates* function defines, for each state node, the *current* substates. If the state node is refined into a composite state graph, this is at most one substate. In case of a state aggregation node, this is a subset of the state partition set.

The *previousSubStates* function gives the set of state nodes to use when a composite state with **HISTORY** is re-entered.

```
collectCurrentSubStates(sn: STATENODE): STATENODE-set =_{def} 
\{sn\} \cup \mathbf{U} (\{collectCurrentSubStates(x) \mid x \in sn.currentSubStates \cup sn.inheritedStateNodes\})
```

The *collectCurrentSubStates* function collects, for a given state node, all current substates.

```
controlled currentExitPoints: STATENODE \rightarrow STATEEXITPOINT-set
```

The *currentExitPoints* function defines, for each state aggregation node, the *current* exit points: the exit points activated by exiting state partitions. The state aggregation is exited only if all state partitions have exited.

```
inheritsFrom(sn1: STATENODE, sn2: STATENODE): BOOLEAN = def

if sn2.parentStateNode = undefined then false
```

```
elseif sn1.parentStateNode = undefined then false else <math>sn2.parentStateNode \in sn1.parentStateNode.inheritedStateNodes <math>\land sn1.stateName \neq sn2.stateName endif
```

The *inheritsFrom* predicate determines whether the composite state type of one state node (sn2) inherits the composite state type of another state node (sn1).

```
directlyInheritsFrom(sn1: STATENODE, sn2: STATENODE): BOOLEAN = definheritsFrom(sn1, sn2) \land (\neg \exists snx \in STATENODE: inheritsFrom(sn1, snx)\land inheritsFrom(snx, sn2))
```

The directlyInheritsFrom predicate determines whether the composite state type of one state node (sn2) directly inherits (in one step) the composite state type of another state node (sn1).

```
directlyRefinedBy(sn1: STATENODE, sn2: STATENODE): BOOLEAN = def sn2.parentStateNode = sn1
```

The *directlyRefinedBy* predicate determines whether a state node is refined by another state node by a single refinement step.

```
directlyInheritsFromOrRefinedBy(sn1: STATENODE, sn2: STATENODE): BOOLEAN =_{def} directlyRefinedBy(sn1, sn2) \lor directlyInheritsFrom(sn1, sn2)
```

The *directlyInheritsFromOrRefinedBy* predicate determines whether two state nodes are related by a sequence of refinement or inheritance steps.

```
inheritsFromOrRefinedBy(sn1: STATENODE, sn2: STATENODE): BOOLEAN = def directlyInheritsFromOrRefinedBy(sn1, sn2) \lor (\exists sn3 \in { sn \in STATENODE: directlyInheritsFromOrRefinedBy(sn3, sn2)))
```

The *inheritsFromOrRefinedBy* predicate determines whether *sn1* inherits from or is refined by *sn2*, taking transitivity of this relationship into account.

```
selectNextStateNode(snSet: STATENODE-set): [STATENODE] =_{def}
let \ sn = take(\{sn1 \in snSet: (\neg \exists sn2 \in snSet: inheritsFromOrRefinedBy(sn1, sn2))\}) in
    if sn = undefined then undefined
elseif \exists sn1 \in snSet: directlyInheritsFrom(sn1, sn) \lor sn = sn1.inheritedStateNode then
    selectNextStateNode(snSet \setminus \{sn\})
else \ sn
endif
endlet
```

The *selectNextStateNode* function returns a state node that may be checked next, provided *snSet* is a valid set of current state nodes reduced by state nodes that have already been selected with this function.

```
\label{eq:continuous_continuous_continuous_continuous_continuous_continuous_continuous_continuous_continuous_continuous_continuous_continuous_continuous_continuous_continuous_continuous_continuous_continuous_continuous_continuous_continuous_continuous_continuous_continuous_continuous_continuous_continuous_continuous_continuous_continuous_continuous_continuous_continuous_continuous_continuous_continuous_continuous_continuous_continuous_continuous_continuous_continuous_continuous_continuous_continuous_continuous_continuous_continuous_continuous_continuous_continuous_continuous_continuous_continuous_continuous_continuous_continuous_continuous_continuous_continuous_continuous_continuous_continuous_continuous_continuous_continuous_continuous_continuous_continuous_continuous_continuous_continuous_continuous_continuous_continuous_continuous_continuous_continuous_continuous_continuous_continuous_continuous_continuous_continuous_continuous_continuous_continuous_continuous_continuous_continuous_continuous_continuous_continuous_continuous_continuous_continuous_continuous_continuous_continuous_continuous_continuous_continuous_continuous_continuous_continuous_continuous_continuous_continuous_continuous_continuous_continuous_continuous_continuous_continuous_continuous_continuous_continuous_continuous_continuous_continuous_continuous_continuous_continuous_continuous_continuous_continuous_continuous_continuous_continuous_continuous_continuous_continuous_continuous_continuous_continuous_continuous_continuous_continuous_continuous_continuous_continuous_continuous_continuous_continuous_continuous_continuous_continuous_continuous_continuous_continuous_continuous_continuous_continuous_continuous_continuous_continuous_continuous_continuous_continuous_continuous_continuous_continuous_continuous_continuous_continuous_continuous_continuous_continuous_continuous_continuous_continuous_continuous_continuous_continuous_continuous_continuous_continuous_continuous_continuous_continuous_continuous_continuous_continuous_continuous_continuous
```

The *inheritedStateNodes* function defines, for a given state node, the set of inherited state nodes.

```
parentStateNodes(sn: STATENODE): STATENODE-set =_{def} \\ \textbf{if} \ sn.parentStateNode = undefined \ \textbf{then} \ \varnothing \\ \textbf{else} \ \{sn.parentStateNode\} \cup sn.parentStateNode.parentStateNodes \\ \textbf{endif} \\ \end{cases}
```

The *parentStateNodes* function defines, for a given state node, the set of parent state nodes.

```
mostSpecialisedStateNode(sn:STATENODE): STATENODE = _{def}
let \ sn1 = take(\{sn2 \in STATENODE: inheritsFrom(sn2, sn)\}) \ in
if \ sn1 = undefined \ then \ sn \ else \ sn1.mostSpecialisedStateNode \ endiferent \ endlet
```

The *mostSpecialisedStateNode* function returns, for a given state node, the most specialized state node applied during the selection of transitions in order to obtain the correct sequence of state node checks.

```
selectInheritedStateNode(sn: STATENODE, snSet: STATENODE-set): [STATENODE] =_{def} take(\{sn1 \in snSet: directlyInheritsFrom(sn,sn1)\})
```

The *selectInheritedStateNode* function yields a state node that may be left next, provided *snSet* is a valid set of state nodes to be left.

```
getPreviousStatePartition(sn: STATENODE): STATENODE =_{def}
\textbf{if} \ sn.stateNodeKind = statePartition \land \land \land \exists sn1 \in sn.parentStateNodes: sn1.stateNodeKind = procedureNode then sn.mostSpecialisedStateNode else <math>getPreviousStatePartition(sn.parentStateNode) endif
```

The *getPreviousStatePartition* function determines, for a given state node, the innermost state partition not belonging to a procedure.

```
controlled resultLabel: STATENODE \rightarrow LABEL
```

The *resultLabel* function refers to the location of the return value, if the state node is a procedure state node, i.e., a state node owning the procedure graph.

```
controlled callingProcedureNode: (AGENT \cup STATENODE) \rightarrow [STATENODE]
```

The *callingProcedureNode* function refers to the root node of the calling procedure, if any, and is associated with the state node owning the procedure graph. Thus, nested procedure calls are modelled.

```
controlled entryConnection: STATEENTRYPOINT \times STATENODE \rightarrow [STATEENTRYPOINT] controlled exitConnection: STATEEXITPOINT \times STATENODE \rightarrow STATEEXITPOINT
```

Finally, the *entryConnection* and *exitConnection* functions model the entry and exit connections of state nodes.

F3.2.1.2.2 Agent modes

To model the dynamic semantics of agents, several activity phases are distinguished. These phases are modelled by a hierarchy of *agent modes*. At this point, the agent modes are formally introduced; their usage is explained in clause F3.2.3.

```
AGENTMODE =_{def} \{
       initialisation,
                              // agent mode 1
       execution,
                                       // agent mode 1
       selectingTransition,
                                       // agent mode 2
       firingTransition,
                                       // agent mode 2
       stopping,
                                       // agent mode 2
       initialising1,
                                       // agent mode 2, 4
       initialising2,
                                       // agent mode 2
       initialisingStateMachine,
                                       // agent mode 2
       initialisingProcedureGraph,
                                       // agent mode 4
       initialisationFinished,
                                       // agent mode 2, 4
```

```
startSelection.
                               // agent mode 3
selectFreeAction,
                               // agent mode 3
                               // agent mode 3
selectExitTransition,
                               // agent mode 3
selectStartTransition,
selectPriorityInput,
                               // agent mode 3
selectInput,
                               // agent mode 3
selectContinuous,
                               // agent mode 3
startPhase.
                               // agent mode 2, 4
selectionPhase,
                               // agent mode 4, 5
                               // agent mode 4, 5
evaluationPhase,
selectSpontaneous,
                               // agent mode 4
                               // agent mode 3
leavingStateNode,
firingAction,
                               // agent mode 3, 4
enteringStateNode,
                               // agent mode 3
exitingCompositeState,// agent mode 3
initialisingProcedure,
                               // agent mode 3
enterPhase.
                               // agent mode 4
                               // agent mode 4
enteringFinished,
                               // agent mode 4
leavePhase,
                               // agent mode 4
leavingFinished}
```

The agent modes are grouped according to their usage and the level of the agent mode hierarchy where they are relevant. In cases no conflict arises, agent modes may be applied on more than one level of this hierarchy.

F3.2.1.2.3 Agent control block

The state information of an SDL-2010 agent instance is collected in an *agent control block*. The agent control block is partially initialized when an SDL-2010 agent (set) instance is created, and completed/modified during its initialization and execution. Since part of the state information is valid only during certain activity phases, the agent control block is structured accordingly. Following is the state information needed in all phases. Further control blocks that form part of the agent control block, but are relevant during certain activity phases only, are defined subsequently.

```
controlled owner: AGENT \cup STATENODE \cup LINK \rightarrow [AGENT]
```

Hierarchical system structure is modelled by means of a function *owner* defined on agents, and on state nodes (see clause F3.2.1.2.1), expressing *structural relations* between them and their constituent components. More specifically, an agent set instance is considered as *owner* of all those agent instances currently contained in the set; an agent instance *owns* its substructure, consisting of agent set instances. Similarly, a composite state node *owns* the state nodes or state partitions forming the refinement.

```
controlled agentAS1: AGENT \rightarrow Agent-definition

controlled channelAS1: AGENT \rightarrow [Channel-definition]

controlled gateAS1: GATE \rightarrow [Gate-definition]

controlled stateAS1: STATENODE \rightarrow State-node

controlled procedureAS1: STATENODE \rightarrow Procedure-definition

controlled stateDefinitionAS1: STATENODE \rightarrow Composite-state-type-definition

controlled <math>partitionAS1: STATENODE \rightarrow [State-partition]
```

A series of unary functions (*agentAS1* to *partitionAS1*, see above, defined on agents, gates and state nodes) identify the corresponding AST definition. These definitions are needed during the initialization phase and also during dynamic creation of agents.

```
isAgentSet(ag: AGENT): BOOLEAN =_{def} ag.program = AGENT-SET-PROGRAM
```

To distinguish SDL-2010 agent sets from other agents, the predicate *isAgentSet* is defined.

```
controlled selfPid: SDLAGENT \rightarrow PID controlled sender: SDLAGENT \rightarrow PID controlled parent: SDLAGENT \rightarrow [PID] controlled offspring: SDLAGENT \rightarrow PID
```

The above functions model the corresponding Pid expressions introduced in ITU-T Z.101.

```
controlled state: SDLAGENT \rightarrow STATE
```

The values of the variables of an agent are collected in a state associated with some agent, modelled by the function *state*. This function is changed dynamically whenever the variable values of an agent or a procedure change. The data semantics provides the initial value for this function via *initAgentState* and *initProcedureState*.

```
controlled stateAgent: SDLAGENT \rightarrow SDLAGENT
```

The values of the variables of an SDL-2010 agent are normally associated with the agent. However, in case of nested process agents (i.e. process agents contained within a process agent), they are associated with the outermost process agent. The function *stateAgent* yields, for a given SDL-2010 agent, the SDL-2010 agent to which the variable values are associated.

```
controlled topStateId: SDLAGENT \rightarrow STATEID
```

The *topStateId* function associates the outermost scope with an agent. In case of nested process agents, it is only defined for the outermost process agent.

```
controlled isActive: SDLAGENT \rightarrow [SDLAGENT]
```

Nested process agents are to be executed in an interleaving manner. To model the required synchronization, the function *isActive* of the outermost process agent is used.

```
monitored spontaneous: AGENT \rightarrow BOOLEAN
```

The SDL-2010 concept of *spontaneous transition* is abstractly modelled by means of a monitored predicate *spontaneous* associated with a particular SDL-2010 agent instance, which serves for triggering spontaneous transition events. It is assumed that spontaneous transitions occur from time to time without being aware of any causal dependence on external conditions and events. This view reflects the indeterminate nature behind the concept of spontaneous transition.

```
controlled inport: SDLAGENT \rightarrow GATE
```

Each SDL-2010 agent instance has its local *input port* at which arriving signals are stored until these signals either are actively received, or until they are discarded. Input ports are modelled as a gate, containing a finite sequence of signals.

```
controlled currentSignalInst: SDLAGENT \rightarrow [SIGNALINST]
```

During the firing of input transitions, the signal instance removed from the input port is available through the function *currentSignalInst*.

```
controlled topStateNode: SDLAGENT \rightarrow STATENODE
```

The state nodes of an agent are rooted at a top state node modelling the state machine of the agent instance.

```
controlled currentStartNodes: SDLAGENT → STATENODEWITHENTRYPOINT-set
```

Start transitions take precedence over regular transitions; they are identified by tuples consisting of a state node and an entry point.

controlled *currentExitStateNodes*: *SDLAGENT* → *STATENODEWITHEXITPOINT*-**set**

Exit transitions take precedence over regular transitions; they are identified by tuples consisting of a state node and an exit point.

```
controlled currentConnector: SDLAGENT \rightarrow [STATENODEWITHCONNECTOR]
```

Free actions take precedence over regular transitions; they are identified by tuples consisting of a state node and a connector name.

```
controlled scopeName: SDLAGENT \times STATEID \rightarrow Connector-name controlled scopeContinueLabel: SDLAGENT \times STATEID \rightarrow CONTINUELABEL controlled scopeStepLabel: SDLAGENT \times STATEID \rightarrow STEPLABEL
```

The functions *scopeName*, *scopeContinueLabel* and *scopeStepLabel* are used for *Compound-node* interpretation (see Z.102).

INITSTATEMACHINE/INITPROCEDUREGRAPH control block

When the state machine of an agent is initialized, a hierarchical inheritance state graph is created. Because this normally takes several steps, the intermediate status of the creation is kept in an INITSTATEMACHINE/INITPROCEDUREGRAPH control block. Based on this information, it is, for instance, possible to control the order of node creation as far as necessary. This control block is used during the initialization of the agent instance, and also dynamically when a procedure call occurs.

```
controlled stateNodesToBeCreated: SDLAGENT \rightarrow State-node-set controlled statePartitionsToBeCreated: SDLAGENT \rightarrow State-partition-set controlled stateNodesToBeRefined: SDLAGENT \rightarrow STATENODE-set controlled stateNodesToBeSpecialised: SDLAGENT \rightarrow STATENODE-set
```

In order to keep track of the state machine creation, a distinction is made between the state nodes and the state partitions to be created. Also, the refinement and specialization of state nodes is taken into account.

Selection control block

During the selection of a transition, additional information is needed to keep track of the selection status. For instance, when the selection starts, the input port is "frozen", meaning that its state at the beginning of the selection is the basis for this selection cycle. This does not prevent signal instances arriving while the selection is active, but these signals are not considered before the next selection cycle.

```
controlled inputPortChecked: SDLAGENT → SIGNALINST*
controlled stateNodesToBeChecked: SDLAGENT → STATENODE-set
controlled stateNodeChecked: SDLAGENT → [STATENODE]
controlled startNodeChecked: SDLAGENT → STATENODEWITHENTRYPOINT
controlled exitNodeChecked: SDLAGENT → STATENODEWITHENTRYPOINT
controlled transitionsToBeChecked: SDLAGENT → SEMTRANSITION-set
controlled transitionChecked: SDLAGENT → SEMTRANSITION
controlled signalChecked: SDLAGENT → SIGNALINST
controlled SignalSaved: SDLAGENT → BOOLEAN
controlled continuousPriorities: SDLAGENT → NAT-set
```

Enter/Leave/ExitStateNode control block

In general, to enter, leave or exit a state node requires a sequence of steps. In hierarchical state graphs, entering a state node means to enter contained states, and to execute start transitions and entry procedures. Likewise, leaving a state node means to leave the contained states and to execute exit procedures. Exiting a composite state in addition means to fire an exit transition. During these activity phases, the status information is maintained in the enter/leave/exitStateNode control block.

```
controlled stateNodesToBeEntered: SDLAGENT \rightarrow STATENODEWITHENTRYPOINT-set controlled stateNodesToBeLeft: SDLAGENT \rightarrow STATENODE-set controlled stateNodeToBeExited: SDLAGENT \rightarrow [STATENODEWITHEXITPOINT]
```

Procedure control block

The procedure control block comprises the part of the agent control block that has to be stacked when a procedure call occurs. This includes the agent modes, the current action label, and the state identification. Once the procedure terminates, this state information has to be restored. The stacked information is associated with the state node containing the procedure graph. Such a state node is created dynamically for each procedure call.

During the execution of a procedure, other control blocks may be required, for instance, the INITSTATEMACHINE control block or the selection control block. However, the corresponding phases do not lead to the execution of further procedures, and are not interrupted by other phases. Therefore, it is not necessary to stack these parts of the agent control block.

```
controlled agentMode1: AGENT \cup STATENODE \rightarrow AGENTMODE controlled agentMode2: AGENT \cup STATENODE \rightarrow AGENTMODE controlled agentMode3: AGENT \cup STATENODE \rightarrow AGENTMODE controlled agentMode4: AGENT \cup STATENODE \rightarrow AGENTMODE controlled agentMode5: AGENT \cup STATENODE \rightarrow AGENTMODE
```

To control the execution of agents, a control hierarchy is formed, which consists of up to five levels, depending on the current execution phase. For each of these levels, a specific function *agentMode* is defined.

```
controlled currentStateId: SDLAGENT \cup STATENODE \rightarrow STATEID
```

In order to handle nested process agents and procedure calls, a state may contain substates. Every substate is given an identification at the time of its creation; for example, when a procedure is called or when a nested process agent is started. These identifications are taken from the domain *STATEID*. A *STATE* contains associations between a number of *STATEID* values, a number of variable identifiers, and their respective values.

```
controlled currentLabel: SDLAGENT \cup STATENODE \rightarrow [LABEL]
```

The *currentLabel* function, which identifies the action currently executed or to be executed next, controls the firing of transitions and the evaluation of expressions. When a sequence of steps is completed, *currentLabel* is set to *undefined*.

```
controlled continueLabel: SDLAGENT \cup STATENODE \rightarrow [CONTINUELABEL]
```

The *continueLabel* function is needed while a state node is left, which forms part of the firing of a transition and may lead to the execution of further action sequences. When the state node is left, firing of the transition is resumed. In particular, this value is needed when procedures are executed. Also, this function records the label where execution is continued after a procedure call.

```
controlled currentParentStateNode: SDLAGENT <math>\cup STATENODE \rightarrow STATENODE
```

The *currentParentStateNode* function defines the correct ownership between state nodes, and identifies states to be left and to be entered.

```
controlled previousStateNode: SDLAGENT \cup STATENODE \rightarrow STATENODE
```

When a transition is fired, the *previousStateNode* function refers to the state node where the transition started.

```
controlled currentProcedureStateNode: SDLAGENT \cup STATENODE \rightarrow STATENODE
```

The *currentProcedureStateNode* function refers to the current procedure state node.

F3.2.1.2.4 Agent connections

SDL-2010 agents are organized in agent sets. All members of an agent set have the same sets of input gates and output gates as defined for the agent set.

```
\begin{subarray}{l} \textit{gateUnconnected}(g:GATE):BOOLEAN =_{def} \\ \textbf{let} \ \textit{myDef}: \ \textit{Agent-type-definition} = g.\textit{myAgent.agentAS1.s-Agent-type-identifier.idToNodeAS1} \ \textbf{in} \\ \forall \textit{cd} \in \textit{myDef.s-Channel-definition-set}: \ \forall \textit{cp} \in \textit{cd.s-Channel-path-set}: \\ (g.\textit{gateAS1} \neq \textit{cp.s-Originating-gate.idToNodeAS1} \land \\ g.\textit{gateAS1} \neq \textit{cp.s-Destination-gate.idToNodeAS1}) \\ \textbf{endlet} \\ \end{subarray}
```

The *gateUnconnected* is true if the gate is not linked to an inner gate by a channel path:

```
ingates(a: AGENT): GATE-set = _{\text{def}}

if a.isAgentSet then

\{g \in GATE: g.myAgent = a \land g.direction = inDir \land g.gateUnconnected\}

else

a.owner.ingates

endif

outgates(a:AGENT): GATE-set = _{\text{def}}

if a.isAgentSet then

\{g \in GATE: g.myAgent = a \land g.direction = outDir \land g.gateUnconnected\}

else

a.owner.outgates

endif
```

The derived function *ingates* and *outgates* collect all input gates and all output gates of an agent. Input gates (output gates) are gates of an agent set or agent with direction *inDir* (*outDir*) that are not connected to inner gates by a channel path.

F3.2.1.2.5 Agent behaviour

For the transitions of agents, a tuple domain is introduced, consisting of the signal type, the start label for any firing conditions, a priority value, and the start label of the transition actions. Further study needed to determine if an optional identifier of a *Gate* for which *Gate.direction* = $inDir \land Gate.agent$ is the local agent: that is, for an input with a gate specified for the signal. Additionally, state exit points may be given. Depending on the kind of transition, some of these components may be unspecified. For instance, in case of a non-priority input transition without an enabling condition, there is no priority and no firing transition.

```
SemTransition =_{def} Signal \times [Label] \times [NAT] \times Label \times [StateExitPoint] StartTransition =_{def} Label \times StateEntryPoint FreeAction =_{def} Connector-name \times Label
```

Given a set of transitions, several derived functions are defined to select particular subsets:

```
priorityInputTransitions(tSet:SEMTRANSITION-set): SEMTRANSITION-set =_{def} \\ \{ t \in tSet: t.s-SIGNAL \neq \textbf{NONE} \land t.s-LABEL = undefined \land t.s-NAT \neq undefined \} \\ inputTransitions(tSet:SEMTRANSITION-set): SEMTRANSITION-set =_{def} \\ \{ t \in tSet: t.s-SIGNAL \neq \textbf{NONE} \land t.s-NAT = undefined \} \\ continuousSignalTransitions(tSet:SEMTRANSITION-set): SEMTRANSITION-set =_{def} \\ \{ t \in tSet: t.s-SIGNAL = \textbf{NONE} \land t.s-LABEL \neq undefined \land t.s-NAT \neq undefined \} \\ \}
```

```
spontaneousTransitions(tSet:SemTransition-set): SemTransition-set =_{def}  { t \in tSet: t.s-SIGNAL = NONE \land t.s-NAT = undefined \land t.s-STATEEXITPOINT = undefined } exitTransitions(tSet:SemTransition-set): SemTransition-set =_{def}  { t \in tSet: t.s-STATEEXITPOINT \neq undefined }
```

F3.2.1.3 Interface to the data type part

The semantics of the data type part of SDL-2010 is handled separately from the concurrency related aspects of the language. To make this splitting possible, an interface for the semantics definition is defined.

NOTE – The data type part does not include the REF Aggregation-kind for reference variables defined in SDL-2010, and therefore is inconsistent with SDL-2010. Further study needed to update the data part for reference variables defined in SDL-2010.

F3.2.1.3.1 Functions provided by the data type part

The data interface is grouped around a derived domain *STATE*. This domain is abstract from the concurrency side, and concrete from the data type side. It represents the values of the variables of an agent, which are collected in the outermost process agent. This is achieved by a dynamic, controlled function *state* defined on process instances (see clause F3.2.1.2.3).

derived domain STATE

The function *state* is changed dynamically whenever the state of a process or a procedure changes. It is solely used within the concurrency semantics part. The data type semantics part provides the initial value for the *state* function via the functions *initAgentState* and *initProcedureState*. In order to handle recursion, a state might contain substates. Every substate is given an identification at the time of its creation; for example, when a procedure is called or when a nested process agent is started. These identifications are in the domain *STATEID*. A *STATE* contains associations between a number of *STATEID* values, a number of variable identifiers, and their respective values.

The parameters of *initAgentState* are:

- State of the outermost process agent (undefined if the outermost process agent is being created)
- State ID of the new state
- State ID of the super state of the new state (undefined for the outermost agent)
- Declarations of the agent

The additional parameter for *initProcedureState* is

List of parameter values and variable names

controlled domain STATEID

The domain *DECLARATION* is used to create lists of variables for a state. Positional parameters are guaranteed to come first in this list.

There is also a domain for values, called *VALUE*.

```
VALUE =_{def} SDLINTEGER \cup SDLBOOLEAN \cup SDLREAL \cup SDLCHARACTER \cup SDLSTRING \cup PID \cup SDLLITERALS \cup SDLSTRUCTURE \cup SDLARRAY \cup SDLPOWERSET
```

```
\cup SDLBAG \cup SDLTIME \cup SDLDURATION
```

Some operations invoked in the data part may raise an exception. In SDL-2010 there is no definition of the handling of exceptions, so that if one occurs the further behaviour of the system is not defined. Therefore, if an exception occurs in the operation the termination is not defined, so the formal semantics is only given for the case of termination without an exception. The possibility of the operation raising an exception is shown by the return being in one of the following domains:

```
STATEOREXCEPTION =_{def} STATE \cup EXCEPTION

VALUEOREXCEPTION =_{def} VALUE \cup EXCEPTION
```

The data type part has to provide functions that model how assignments are performed, namely

```
assign: Variable-identifier \times VALUE \times STATE \times STATEID \rightarrow STATEOREXCEPTION
```

The function *eval* (see below) retrieves the value associated with a variable for a given state and state id. The function *assign* associates a new value with a given variable. There is an ASSIGN rule macro using this function, which is doing the real assignment.

```
ASSIGN(variableName: Variable-identifier, value: VALUE, state: STATE, id: STATEID) = Self.stateAgent.state:= assign(variableName, value, state, id)
```

Assignments are the only way to change the state.

In order to get the current value of a variable, the data part provides the function *eval* to get it. It returns *undefined* if the variable is not set.

```
eval: Variable-identifier \times STATE \times STATEID \rightarrow VALUE
```

The semantics of these functions is given by the data semantics part.

In order to handle expressions, the concurrent semantics provides a domain for procedure bodies, which is also used for method and operator bodies. The data part, in return, provides a static domain *PROCEDURE* for procedures (definitions) and a function *dispatch* for procedure instances.

```
PROCEDURE =_{def} Static-operation-signature \cup Literal-signature
```

For modelling the dynamic dispatch, a dispatch function is provided by the data part.

```
dispatch: PROCEDURE \times VALUE^* \rightarrow Identifier
```

Finally, there are two functions to model the predefined functions that do not have a procedure body because they are part of the predefined data. There is one function to check if the procedure is *functional* (predefined), and one function to *compute* the result in this case.

```
functional: PROCEDURE \times VALUE^* \rightarrow BOOLEAN compute: PROCEDURE \times VALUE^* \rightarrow VALUEOREXCEPTION
```

Moreover, the following domains and functions referring to the Predefined data are used.

derived domain SDLBOOLEAN
derived domain SDLINTEGER
derived semvalueBool: SDLBOOLEAN → BOOLEAN
derived semvalueInt: SDLINTEGER → NAT
derived semvalueRealNum: SDLREAL → NAT
derived semvalueRealDen: SDLREAL → NAT
derived semvalueReal: SDLREAL → REAL

F3.2.1.3.2 Functions used by the data type part

The following special points are worth noting:

- If two processes have part of their state in common (which could be possible due to the reference nature of the new data type part), there are no semantic problems in the concurrency part, as all state changes are automatically synchronized by the underlying ASM semantics.
- The values for the predefined variables of a process such as **SENDER**, **PARENT**, **OFFSPRING**, **SELF**, as well as the value of **NOW** are provided by the concurrency part.

F3.2.1.4 Behaviour primitives

This clause describes the SAM behaviour primitives and how these primitives are evaluated. It describes how actions are evaluated, and gives for each primitive a short *explanation* of its intended meaning. Together with the domains, functions and macros that are used to define the behaviour of a primitive, an informal description of the intended meaning is provided as well. Additional *reference clauses* for further explanations complement the description of behaviour primitives.

```
behaviour: BEHAVIOUR =<sub>def</sub> rootNodeAS1.compile
```

The result of the compilation is accessible through the function *behaviour*. This function is static to reflect the fact that SAM code cannot be modified during execution.

```
STARTLABEL =_{def} LABEL
BEHAVIOUR =_{def} PRIMITIVE-set
PRIMITIVE =_{def} LABEL \times ACTION
```

The behaviour consists of a start label and label-action pairs. The label is used to uniquely identify the action and to represent the current state of the interpretation.

F3.2.1.4.1 Action evaluation

Explanation

Action evaluation is used within the execution phase of agents. Primitives are attached to labels. The function *currentLabel* determines for each agent an action to be evaluated next. Actions have different types. For example, there exists, beside others, a primitive for the evaluation of variables and one for procedure calls. The evaluation of an action first determines the type of an action and then, depending of this type, fires an appropriate rule.

Representation

The domain ACTION is defined as disjoint union of derived domains, which are explained in the subsequent clauses. For example, there exists a domain VAR that contains actions for the evaluation of variables.

```
ACTION =_{\text{def}} Var \cup OperationApplication \cup Call \cup Return \cup Task \cup AssignParameters \cup Equality \cup Decision \cup Output \cup Create \cup Set \cup Reset \cup TimerActive \cup TimerRemaining \cup Stop \cup SystemValue \cup AnyValue \cup SetRangeCheckValue \cup Scope \cup Skip \cup Break \cup Continue \cup EnterStateNode \cup LeaveStateNode
```

Domains

During the execution phase and the evaluation of actions we use labels basically in two ways: as jumps (continue labels) for modelling the corresponding control flow and as stores (value labels) for intermediate results. For example, intermediate results arise during the evaluation of expressions. A domain *ContinueLabel* represents labels where an agent continues execution after completing an action. A domain *ValueLabel* represents labels at which an agent can write or read values.

```
CONTINUELABEL =_{def} LABEL
VALUELABEL =_{def} LABEL
```

Functions

Values stored at value labels can be accessed by a dynamic controlled function *value* and a dynamic derived function *values*.

```
controlled value: VALUELABEL × SDLAGENT → VALUE

values(lSeq: VALUELABEL*, sa: SDLAGENT): VALUE* = def
    if lSeq = empty then empty
    else < value(lSeq.head,sa) > values(lSeq.tail,sa)
    endif
```

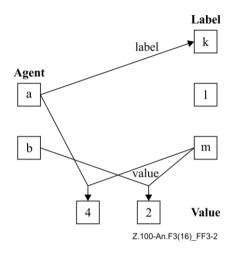


Figure F3-2 – Agents, labels and values

In Figure 3-2 there are two agents, *a* and *b*. The label of agent *a*, which determines the next action to be evaluated within the execution phase, is *k*. Agent *a* has stored value 4 at label *m*, whereas Agent *b* has a stored value 2 at the same label. In this way, different agents can write different values to the same label.

Behaviour

The evaluation of an action is defined by macro EVAL. Macro EVAL takes as argument an action and depending on the type of this action a specific macro is called. These macros are explained in the subsequent clauses. The subdomains of *ACTION* are pairwise disjoint.

```
EVAL(a:ACTION) \equiv
      if a \in VAR then EVALVAR(a)
      elseif a \in OPERATIONAPPLICATION then EVALOPERATIONAPPLICATION(a)
      elseif a \in CALL then EVALCALL(a)
      elseif a \in RETURN then EVALRETURN(a)
      elseif a \in TASK then EVALTASK(a)
      elseif a \in ASSIGNPARAMETERS then EVALASSIGNPARAMETERS(a)
      elseif a \in EOUALITY then EVALEQUALITY(a)
      elseif a \in DECISION then EVALDECISION(a)
      elseif a \in OUTPUT then EVALOUTPUT(a) // this is the only place EVALOUTPUT is used
      elseif a \in CREATE then EVALCREATE(a)
      elseif a \in SET then EVALSET(a)
       elseif a \in RESET then EVALRESET(a)
       elseif a \in TIMERACTIVE then EVALTIMERACTIVE(a)
      elseif a \in STOP then EVALSTOP(a)
      elseif a \in SYSTEMVALUE then EVALSYSTEMVALUE(a)
      elseif a \in AnyValue then EvalAnyValue(a)
       elseif a \in SETRANGECHECKVALUE then EVALSETRANGECHECKVALUE(a)
```

```
elseif a \in SCOPE then EVALSCOPE(a) elseif a \in SKIP then EVALSKIP(a) elseif a \in BREAK then EVALBREAK(a) elseif a \in CONTINUE then EVALCONTINUE(a) elseif a \in ENTERSTATENODE then EVALENTERSTATENODE(a) elseif a \in LEAVESTATENODE then EVALLEAVESTATENODE(a) endif
```

F3.2.1.4.2 Primitive Var

Explanation

The Var primitive models the evaluation of a variable. It is used within the evaluation of expressions. An action of type *VAR* is a tuple consisting of a variable name and a so-called continue label. The macro EVALVAR evaluates the given variable within the state of the executing agent and writes this value at the current label of this agent. In this way the result of the evaluation can be used in consecutive execution steps of this agent.

Representation

The domain *VAR* is defined as a Cartesian product of the domain *Variable-identifier* of variable names and domain *ContinueLabel*, of labels.

```
VAR =_{def} Variable-identifier \times ContinueLabel
```

Behaviour

If the value of a variable in the current state of the executing agent is *undefined*, the *UndefinedVariable* exception is raised. Otherwise the value of a variable in the current state of the executing agent is determined by function *eval* and is written at *Self.currentLabel*. In order to avoid conflicts with other agents, the function *value* takes a further argument of type *AGENT*, which identifies the owner of the value. Additionally, the label which determines the next rule to be fired is set to the given continue label.

```
EVALVAR(a:VAR) ≡

if eval(a.s-Variable-identifier, Self.stateAgent.state, Self.currentStateId) = undefined then

raise(UndefinedVariable)

else

value(Self.currentLabel, Self) := eval(a.s-Variable-identifier,

Self.stateAgent.state, Self.currentStateId)

Self.currentLabel := a.s-ContinueLabel

endif
```

Reference sections

For the definition of function *value* refer to clause F3.2.1.4.1. The definition of function *eval* can be found in clause F3.2.1.3.1. Function *currentLabel* is defined in clause F3.2.1.2.3.

F3.2.1.4.3 Primitive Operation Application

Explanation

The OperationApplication primitive models the application of operators. Procedures without procedure body are called functional or predefined procedures. In this sense, all built-in operators such as +, - on the set of integers are predefined procedures. A predefined procedure is executed by function *compute*: a non-functional operation, which is handled with function *dispatch* that determines (depending on the current values) the correct procedure identifier.

Representation

 $OPERATION APPLICATION =_{def} PROCEDURE \times VALUE LABEL^* \times CONTINUE LABEL$

Behaviour

```
EVALOPERATIONAPPLICATION(a:OPERATIONAPPLICATION) ≡

if functional(a.s-PROCEDURE, values(a.s-VALUELABEL-seq, Self)) then

value(Self.currentLabel, Self):= compute(a.s-PROCEDURE, values(a.s-VALUELABEL-seq, Self))

Self.currentLabel:= a.s-CONTINUELABEL

else

let pd: Procedure-definition = idToNodeAS1(

dispatch(a.s-PROCEDURE, values(a.s-VALUELABEL-seq, Self))) in

CREATEPROCEDURE(pd, Self.currentLabel, a.s-CONTINUELABEL)

endlet

endif
```

Reference sections

For the definition of function *value* refer to clause F3.2.1.4.1. The definition of predicate *functional* and the definition of function *compute* can be found in clause F3.2.1.3.1.

F3.2.1.4.4 Primitive Call

Explanation

The call primitive models procedure calls, or method invocations. It is used within the evaluation of expressions and actions. An action of type *CALL* is defined as a tuple consisting of an identifier of the called procedure, a sequence of value labels and variable identifiers, and a continue label. Inparameters are represented by value labels, in/out-parameters by variable identifiers. The macro EVALCALL creates a new context (e.g., new local scope for variables, for names of its states and connectors) and saves the old context, which in turn is restored by the corresponding return.

Representation

An action of type *CALL* is defined as a tuple consisting of an identifier of the called procedure, a sequence of value labels and variable identifiers, and a continue label. In-parameters are represented by value labels, in/out-parameters by variable identifiers.

```
CALLPARAM =_{def} VALUELABEL \cup Variable-identifier
CALL =_{def} Procedure-identifier \times CALLPARAM^* \times VALUELABEL \times CONTINUELABEL
```

Behaviour

```
 \begin{split} \text{EVALCALL}(a:CALL) \equiv \\ \textbf{let} \ pd: \ Procedure\text{-}definition = a.\textbf{s}\text{-}Procedure\text{-}identifier.idToNodeAS1} \ \textbf{in} \\ \text{CreateProcedure}(pd, \ a.\textbf{s}\text{-}VALUELABEL, \ a.\textbf{s}\text{-}CONTINUELABEL}) \\ \textbf{endlet} \end{split}
```

A procedure call is evaluated with macro CREATEPROCEDURE, which basically performs a procedure initialization and additionally creates a procedure state node.

```
SAVEPROCEDURECONTROLBLOCK(sn:STATENODE, cl:CONTINUELABEL) =
    sn.agentMode1 := Self.agentMode1
    sn.agentMode2 := Self.agentMode2
    sn.agentMode3 := Self.agentMode3
    sn.agentMode4 := Self.agentMode4
    sn.agentMode5 := Self.agentMode5
    sn.currentStateId := Self.currentStateId
    sn.currentLabel := Self.currentLabel
    sn.continueLabel := cl
    sn.currentParentStateNode := Self.currentParentStateNode
    sn.previousStateNode := Self.callingProcedureNode
```

The parameter passing mechanism is realized by function *initProcedureState*. This function returns a state, which contains *Self.state* as a substate. Furthermore, for all local and in-parameters *initProcedureState* "creates" new locations. In-parameters are initialized with values stored in *resultLabel*. Formal inout-parameters are unified with the corresponding actual inout-parameters.

Reference sections

For the definition of macro CREATEPROCEDURE refer to clause F3.2.3.1.4. Information on procedure control blocks is given in clause F3.2.1.2.3.

F3.2.1.4.5 Primitive Return

Explanation

The Return primitive is used to model a procedure, method or operator return, or the exit of a composite state. In case of a procedure, method or operator return, it basically restores the old context (e.g., local scope for names of its states and connectors) of the corresponding call. Since procedures can return values, an action of type *RETURN* is modelled by a value label. The return value of the procedure is stored at this label. In case of an exit, the state exit point name is given.

Representation

```
RETURN =_{def} () \times (VALUELABEL \cup STATEEXITPOINT)
```

Behaviour

```
EVALRETURN(a: RETURN) =
      if a.s-implicit \in VALUELABEL then
         EVALEXITPROCEDURE(a.s-implicit )
         EVALEXITCOMPOSITESTATE(a.s-implicit)
      endif
EVALEXITPROCEDURE(vl: VALUELABEL) =
      value(Self.callingProcedureNode.resultLabel, Self) := value(vl, Self)
      RESTOREPROCEDURECONTROLBLOCK(Self.callingProcedureNode)
EVALEXITCOMPOSITESTATE(sep: STATEEXITPOINT) =
      Self.stateNodeToBeExited :=
         mk-STATENODEWITHEXITPOINT(Self.currentParentStateNode, sep)
      Self.agentMode3 := exitingCompositeState
RESTOREPROCEDURECONTROLBLOCK(sn:STATENODE) =
      Self.agentMode1 := sn.agentMode1
      Self.agentMode2 := sn.agentMode2
      Self.agentMode3 := sn.agentMode3
      Self.agentMode4 := sn.agentMode4
      Self.agentMode5 := sn.agentMode5
      Self.currentStateId := sn.currentStateId
      Self.currentLabel := sn.continueLabel
      Self.continueLabel := sn.continueLabel
      Self.currentParentStateNode := sn.currentParentStateNode
      Self.previousStateNode := sn.previousStateNode
      Self.callingProcedureNode := sn.callingProcedureNode
```

Reference sections

Information on procedure control blocks is given in clause F3.2.1.2.3.

F3.2.1.4.6 Primitive Task

Explanation

The Task primitive is used for the evaluation of assignments. An action of type *TASK* is defined as a tuple consisting of a variable name, a value label and a continue label. The variable name becomes as value within the state of the executing agent the value stored at value label.

Representation

An action of type *TASK* is defined as a tuple consisting of a variable name, a value label and a continue label.

 $TASK =_{def} Variable - identifier \times VALUELABEL \times BOOLEAN \times CONTINUELABEL$

Behaviour

The assignment is mainly realized by means of macro ASSIGN. Within the state of the executing agent the corresponding variable is set to the value stored at value label.

```
 \begin{split} \text{EVALTASK}(a:TASK) &\equiv \\ & \text{ASSIGN}(a.\textbf{s}\text{-}Variable\text{-}identifier, value}(a.\textbf{s}\text{-}VALUELABEL, Self}), \textit{Self.stateAgent.state}, \\ & \textit{Self.currentStateId}) \\ & \textit{Self.currentLabel} := a.\textbf{s}\text{-}CONTINUELABEL} \end{split}
```

Reference Sections

The definition of macro Assign can be found in clause F3.2.1.3.1.

F3.2.1.4.7 Primitive AssignParameters

Explanation

The AssignParameters primitive is used for the assignments of parameters. An action of type *AssignParameters* is defined as a tuple consisting of a variable identifier, a natural number, and a continue label.

Representation

An action of type *ASSIGNPARAMETERS* is defined as a tuple consisting of a variable identifier, a natural number, and a continue label.

 $AssignParameters =_{def} Variable-identifier \times Nat \times ContinueLabel$

Behaviour

Reference sections

The definition of macro ASSIGN can be found in clause F3.2.1.3.1.

F3.2.1.4.8 Primitive Equality

Explanation

The Equality primitive is used for the evaluation of equality tests. An action of type *EQUALITY* is defined as a tuple consisting of two value labels and a continue label. The values associated with these labels are compared. The result is stored at continue label.

Representation

```
EQUALITY =_{def} VALUELABEL \times VALUELABEL \times CONTINUELABEL \times BOOLEAN
```

The BOOLEAN is true for equality and false for negative equality.

Behaviour

```
EVALEQUALITY (a:EQUALITY) \equiv

if ( a.s- BOOLEAN \land (value(a.s-VALUELABEL, Self) = value(a.s2-VALUELABEL, Self))) \lor

(\neg a.s- BOOLEAN \land \neg (value(a.s-VALUELABEL, Self) = value(a.s2-VALUELABEL, Self))) then value(a.s-CONTINUELABEL, Self) := mk-SDLBOOLEAN(true, BooleanType)

else

value(a.s-CONTINUELABEL, Self) := mk-SDLBOOLEAN(false, BooleanType)

endif

Self.currentLabel := a.s-CONTINUELABEL
```

Reference sections

No references.

F3.2.1.4.9 Primitive Decision

Explanation

The Decision primitive is used for the evaluation of decisions. A decision in *DECISION* consists of a value label and a set of answer. An answer in *ANSWER* is a tuple consisting of a value label and a continue label. The action itself chooses an answer such that the decision-value given by the corresponding value label coincides with the answer-value.

Representation

A decision in *DECISION* consists of a value label and a set of answer. An answer in *ANSWER* is a tuple consisting of a value label and a continue label.

```
\begin{aligned} \textit{DECISION} =_{\text{def}} \textit{VALUELABEL} \times \textit{ANSWER-set} \times [\textit{CONTINUELABEL}] \\ \textit{ANSWER} =_{\text{def}} \textit{VALUELABEL} \times \textit{CONTINUELABEL} \end{aligned}
```

Behaviour

Macro EVALDECISION chooses an answer such that the decision-value given by the corresponding value label coincides with the answer-value.

```
 \begin{split}  & \text{EVALDECISION}(d:DECISION) \equiv \\ & \text{if } value(d.\text{s-ValueLabel}, Self) \in \{ \ value(an.\text{s-ValueLabel}, Self) \mid an \in d.\text{s-Answer-set} \ \} \ \\ & \text{choose} \ an: \ an \in d.\text{s-Answer-set} \land \\ & value(d.\text{s-ValueLabel}, Self) = value(an.\text{s-ValueLabel}, Self) \\ & Self.currentLabel := an.\text{s-ContinueLabel} \\ & \text{endchoose} \\ & \text{elseif } d.\text{s-ContinueLabel} \neq undefined \ \text{then} \\ & Self.currentLabel := d.\text{s-ContinueLabel} \\ & \text{else} \ raise(NoMatchingAnswer) \\ & \text{endif} \\ \end{split}
```

Reference sections

For the definition of function *value* refer to clause F3.2.1.4.1.

F3.2.1.4.10 Primitive Output

Explanation

The Output primitive is used for expressing a signal output. An action of type *OUTPUT* consists of a signal, a sequence of value labels, an argument specifying the destination, an argument specifying a path, and a continue label.

Representation

An action of type *OUTPUT* consists of a signal type, a sequence of value labels, an argument specifying the destination, an argument specifying a path, and a continue label.

```
\textit{OUTPUT} =_{\text{def}} \textit{SIGNAL} \times \textit{VALUELABEL}^* \times \textit{VALUELABEL} \times \textit{VALUELABEL} \times \textit{VALUELABEL} \times \textit{VIAARG} \times \textit{CONTINUELABEL}
```

Further study needed to ensure Expression or Encoded-expression is handled in an OUTPUT.

Behaviour

Macro EVALOUTPUT defines signal output by macro SIGNALOUTPUT, which takes the signal, a value sequence, the destination and the path as arguments.

```
EVALOUTPUT(a:OUTPUT) = // this invoked invoked only from Eval in F3.2.1.4.1 Action evaluation SIGNALOUTPUT(a.s-SIGNAL, values(a.s-VALUELABEL-seq, Self),

a.s1-VALUELABEL, // activation delay

a.s2-VALUELABEL, // signal priority

if a.s3-VALUELABEL = undefined then undefined else value(a.s3-VALUELABEL, Self) endif,
a.s-VIAARG)

Self.currentLabel := a.s-CONTINUELABEL
```

A signal output operation causes the creation of a new signal instance. The process instance initiating the output operation identifies itself as sender of the signal instance by setting a corresponding function *signalSender* defined on signals. In general, there may be none, one or more output gates of a process to which a signal can be delivered depending on the specified constraints on

- possible destinations,
- potential receivers and
- admissible paths,

as stated by the values of *ToARG* and *VIAARG*, which are obtained as parameters of an output operation and are assigned to a signal by setting corresponding functions defined on signals. Possible ambiguities are resolved by a non-deterministic choice for a gate that is connected to a path being *compatible* with *ToARG*, *VIAARG*. In the rule below, this choice is stated in abstract terms using the predicate *applicable* (cf. clause F3.2.1.1.4). If the constraints cannot be met, the signal instance is discarded.

```
SIGNALOUTPUT(s:SIGNAL, vSeq:VALUE^*, delay:DURATION, priority:NAT, toArg:[TOARG], viaArg:VIAARG) \equiv

let invReference = (if toArg \in PID then

s.idToNodeAS1 \notin toArg.s-Interface-definition.s-Signal-definition-set

else false endif)

in

if invReference then

raise(InvalidReference)

else

choose g: g \in (Self.outgates \cup Self.ingates) \land applicable(s, toArg, viaArg, g, undefined)

extend PLAINSIGNALINST with si

si.plainSignalType:= s

si.plainSignalValues := vSeq

si.delay = delay
```

```
si.priority = priority

si.toArg := toArg

si.viaArg := viaArg

si.plainSignalSender := Self.selfPid

INSERT(si, now, g)

endextend

endchoose

endif

endlet
```

Reference sections

Definitions of functions associated with signals can be found in clause F3.2.1.1.1.

F3.2.1.4.11 Primitive Create

Explanation

The Create primitive specifies the creation of an SDL-2010 agent. An action of type *CREATE* is defined by a tuple consisting of an agent-definition, a sequence of value labels, and a continue label.

Representation

An action of type *CREATE* is defined as tuple consisting of an agent-definition, a sequence of value labels, and a continue label.

```
CREATE =_{def} Agent-identifier \times VALUELABEL^* \times CONTINUELABEL
```

Behaviour

```
EVALCREATE(a:CREATE) ≡

let sas = take({as ∈ SDLAGENTSET: as.agentAS1 = a.s-Agent-identifier.idToNodeAS1}) in

if sas.agentAS1.s-Number-of-instances.s-Maximum-number ≠ undefined then

let n = |{ sa ∈ SDLAGENT: sa.owner = sas }| in

if n < sas.agentAS1.s-Number-of-instances.s-Maximum-number then

CREATEAGENT(sas, Self, sas.agentAS1)

else

Self.offspring := nullPid

endlet

else

CREATEAGENT(sas, Self, sas.agentAS1)

endif

endlet

Self.currentLabel := a.s-Continuelabel
```

Reference sections

For the definition of the macro CREATEAGENT see clause F3.2.3.1.3.

F3.2.1.4.12 Primitive Set

Explanation

The Set primitive is used for expressing a timer set. An action of type *SET* is defined as tuple consisting of a time label, a timer, a sequence of value labels, and a continue label. The action itself is mainly defined by macro SETTIMER.

Representation

An action of type *SET* is defined as tuple consisting of a time label, a timer, a sequence of value labels, and a continue label.

```
SET =_{def} TIMELABEL \times TIMER \times VALUELABEL^* \times CONTINUELABEL
```

Domains

 $TIMELABEL =_{def} VALUELABEL$

Behaviour

Macro EVALSET defines the setting of a timer by macro SETTIMER.

```
 \begin{aligned}  & \text{EVALSET}(a:SET) \equiv \\ & \text{SETTIMER}(a.\text{s-}TIMER, values(a.\text{s-}VALUELABEL-\textbf{seq}, Self), semvalueReal(value(a.\text{s-}TIMELABEL,Self)))} \\ & Self.currentLabel := a.\text{s-}CONTINUELABEL} \end{aligned}
```

Reference sections

The definition of macro SETTIMER can be found in clause F3.2.1.1.5.

F3.2.1.4.13 Primitive Reset

Explanation

The Reset primitive is used for expressing a timer reset. An action of type reset is defined as tuple consisting of a timer, a sequence of value labels, and a continue label. The primitive specifies a reset of a timer with macro RESETTIMER.

Representation

An action of type reset is defined as tuple consisting of a timer, a sequence of value labels, and a continue label.

```
RESET =_{def} TIMER \times VALUELABEL^* \times CONTINUELABEL
```

Behaviour

Macro EVALRESET specifies a reset of a timer with macro RESETTIMER.

```
 \begin{split} \text{EVALRESET}(a:RESET) &\equiv \\ \text{RESETTIMER}(a.\textbf{s-}TIMER, values( a.\textbf{s-}VALUELABEL-\textbf{seq}, Self)) \\ Self.currentLabel &:= a.\textbf{s-}CONTINUELABEL} \end{split}
```

Reference sections

The definition of macro RESETTIMER can be found in clause F3.2.1.1.5.

F3.2.1.4.14 Primitive TimerActive and Primitive TimerRemaining

Explanation

The TimerActive primitive is used for expressing a timer active expression. The primitive specifies the timer active check using the function *active*.

The TimerRemaining primitive is used for expressing a timer remaining duration.

Representation

An action of type *TIMERACTIVE* is defined as tuple consisting of a timer, a sequence of value labels, and a continue label.

```
TIMERACTIVE =_{def} TIMER \times VALUELABEL^* \times CONTINUELABEL
```

An action of type *TIMERREMAINING* is defined as tuple consisting of a timer, a sequence of value labels, and a continue label.

 $TIMERREMAINING =_{def} TIMER \times VALUELABEL^* \times CONTINUELABEL$

Behaviour

Macro EVALTIMERACTIVE specifies the evaluation of a timer active expression.

```
EVALTIMER ACTIVE(t:TIMERACTIVE) ≡

let tmi = mk-TIMERINST(Self.selfPid, t.s-TIMER, values(t.s-VALUELABEL-seq, Self)) in

value(Self.currentLabel, Self) := mk-SDLBOOLEAN(active(tmi), BooleanType)

Self.currentLabel := t.s-CONTINUELABEL

endlet
```

Macro EVALTIMERREMAINING specifies the evaluation of a timer remaining duration.

```
EVALTIMERREMAINING(t:TIMERREMAINING) ≡

let tmi = mk-TIMERINST(Self.selfPid, t.s-TIMER, values( t.s-VALUELABEL-seq, Self) ) in
 if active(tmi) then
 value(Self.currentLabel, Self) := mk-SDLDURATION ( tmi.arrival- now, DurationType)
 else
 mk-SDLDURATION ( 0.0, DurationType)
 endif
 Self.currentLabel := t.s-CONTINUELABEL
 endlet
```

Reference sections

The definition of function *active* can be found in clause F3.2.1.1.5.

F3.2.1.4.15 Primitive Raise (SDL-2000 feature)

Explanation

In SDL-2000 the Raise primitive is used for expressing the raising of exceptions. In SDL-2010, exceptions cannot be explicitly raised, so there is no need for the *RAISE* primitive, the EVALRAISE or RAISEEXCEPTION macros that were defined in the formal dynamic semantics for SDL-2000. Predefined exceptions still occur for certain well-defined runs as indicated by the use of the *raise* function with the exception identifier as a parameter. When this occurs the further behaviour of the system is not defined by SDL-2010.

Reference sections

The *Exception* domain is defined in clause F3.2.1.1.6. The *raise* function is defined in clause F3.3.1.1.

F3.2.1.4.16 Primitive Stop

Explanation

If the number of instances in the agent instance set is not greater than the lower bound for that instance set, the predefined exception *OutOfRange* is raised.

Otherwise the Stop primitive initiates the stopping of an agent, which takes place in two phases. In the first phase, the state machine of the agent enters a stopping condition. The state machine of such an agent remains in the stopping condition until all contained agents have terminated, after which the agent terminates. While in the stopping condition, the agent will not accept any stimuli (other than the implicit set and get remote procedure calls, if any, introduced for each global variable. See clause 9 *Semantics* of [ITU-T Z.102].

Further study needed to ensure #set_ and #get procedures (see F2.2.5.1.3) are handled.

The Stop primitive is used for expressing the evaluation of stop conditions.

Representation

```
STOP =_{def} ()
```

Behaviour

Macro EVALSTOP specifies all actions to be taken when an agent performs a stop.

Reference sections

Clause F3.2.3.2.18.

F3.2.1.4.17 Primitive SystemValue

Explanation

The SystemValue primitive computes the values of the predefined imperative operators.

Representation

```
SYSTEMVALUE =_{def} VALUEKIND \times CONTINUELABEL
VALUEKIND =_{def} \{ kNow, kSelf, kParent, kOffspring, kSender, kActiveAgents \}
```

Behaviour

F3.2.1.4.18 Primitive AnyValue

Explanation

The AnyValue primitive computes the any expression.

Representation

```
\textit{AnyValue} =_{\mathsf{def}} \textit{Sort-identifier} \times \textit{ContinueLabel}
```

Behaviour

```
\begin{split} \text{EVALANYValue}(a: AnyValue) &\equiv \\ value(Self.currentLabel, Self) := selectAnyValue( \ a.\textbf{s}\text{-}Sort\text{-}identifier) \\ Self.currentLabel := a.\textbf{s}\text{-}ContinueLabel \end{split}
```

The *selectAnyValue* function returns the *nullPid* for a pid sort, a random value of the sort for other sorts and *undefined* if the sort has no values.

```
selectAnyValue(id: Sort-identifier): VALUE =<sub>def</sub>
if id.idToNodeAS1 ∈ Interface-definition then nullPid
```

```
else take(\{v \mid v \in VALUE \land v.sort = id\})
endif
```

F3.2.1.4.19 Primitive SetRangeCheckLabel

Explanation

The SetRangeCheckValue primitive is used to set the value to be used in a range check.

Representation

```
SETRANGECHECKVALUE =_{def} VALUELABEL \times CONTINUELABEL

static rangeCheckValue: \rightarrow LABEL
```

The static function *rangeCheckValue* denotes a special label, which is different from all other labels in the system. It is used to store the value to be used in the subsequent range check via the function *value*.

Behaviour

```
\label{eq:evalue} \begin{split} \text{EVALSETRANGECHECKValue} &= \\ value(rangeCheckValue, Self) := value(a.\textbf{s}\text{-ValueLabel}, Self) \\ Self.currentLabel := a.\textbf{s}\text{-}CONTINUELABEL} \end{split}
```

F3.2.1.4.20 Primitive Scope

Explanation

The Scope primitive creates a new scope for use in a compound node.

Representation

```
SCOPE =_{def} Connector-name \times Variable-definition\textbf{-set} \times STARTLABEL \times STEPLABEL \times CONTINUELABEL \\ STEPLABEL =_{def} LABEL
```

Behaviour

```
\begin{aligned} \text{EVALSCOPE}(a:SCOPE) &\equiv \\ \text{CREATECOMPOUNDNODEVARIABLES}(Self, a) \\ Self.currentLabel &:= a.\text{s-}STARTLABEL \end{aligned}
```

Reference sections

See also clause F3.2.3.1.8.

F3.2.1.4.21 Primitive Skip

Explanation

This is basically a no-op. It is used, for instance, to model joins.

Representation

```
SKIP =_{def} () \times (Connector-name \cup CONTINUELABEL)
```

Behaviour

```
EVALSKIP(a:SKIP) ≡

if a.s-implicit ∈ Connector-name then

Self.stateNodeChecked := Self.currentParentStateNode

Self.currentConnector := mk-STATENODEWITHCONNECTOR(Self.currentParentStateNode, a.s-implicit)

Self.agentMode2 := selectingTransition

Self.agentMode3 := startSelection
```

```
else
    Self.currentLabel := a.s-implicit
endif
```

Reference sections

Clause F3.2.3.2.8.

F3.2.1.4.22 Primitive Break

Explanation

The Break primitive models the break operation, i.e., it leaves the current scope until the named scope is found.

Representation

```
BREAK =_{def} () \times (Connector-name)
```

Behaviour

```
EVALBREAK(a:BREAK) =

if scopeName(Self, Self.currentStateId) = a.s-Connector-name then

Self.currentLabel := scopeContinueLabel(Self, Self.currentStateId)

endif

Self.currentStateId := caller(Self.stateAgent.state, Self.currentStateId)
```

F3.2.1.4.23 Primitive Continue

Explanation

The Continue primitive is used for modelling the loop continue operation.

Representation

```
CONTINUE =_{def} () \times (Connector-name)
```

Behaviour

```
EVALCONTINUE(a:CONTINUE) ≡

if scopeName(Self, Self.currentStateId) = a.s-Connector-name then

Self.currentLabel := scopeStepLabel(Self, Self.currentStateId)

else

Self.currentStateId := caller(Self.stateAgent.state, Self.currentStateId)

endif
```

F3.2.1.4.24 Primitive EnterStateNode

Explanation

State nodes are entered when an SDL-2010 agent has been created, and at the end of each transition. Also, state nodes are entered when a procedure is invoked. The evaluation of the primitive starts the sequence of steps needed to enter a given state node, which may include the entering of composite states and the execution of start transitions and entry procedures.

Representation

```
EnterStateNode =_{def} (State-name \cup HISTORY) \times StateEntryPoint \times ValueLabel*
```

Behaviour

```
Self.stateNodesToBeEntered :=
{mk-STATENODEWITHENTRYPOINT(Self.previousStateNode, HISTORY)}
else
choose sn: sn ∈ STATENODE ∧ sn.stateName = enterName ∧
sn.stateNodeKind = stateNode ∧ sn.parentStateNode = Self.currentParentStateNode
Self.stateNodesToBeEntered :=
{mk-STATENODEWITHENTRYPOINT(sn, a.s-STATEENTRYPOINT)}
endchoose
endif
Self.agentMode3 := enteringStateNode
Self.agentMode4 := startPhase
Self.currentLabel := undefined
Self.continueLabel := undefined
dlet
```

Given the *State-name* and the *currentParentStateNode*, the state node to be entered is determined. This has to be done at execution time, as the state node instance is not known during compilation. Agent modes are set such that the sequence of steps needed to enter the state node is performed.

Reference sections

See also clause F3.2.3.2.15.

F3.2.1.4.25 Primitive LeaveStateNode

Explanation

State nodes are left at the start of transitions.

Representation

 $LEAVESTATENODE =_{def} State-name \times CONTINUELABEL$

Behaviour

```
EVALLEAVESTATENODE(a:LEAVESTATENODE) \equiv

choose sn: sn \in STATENODE \land sn.stateName = a.s-State-name \land

sn.stateNodeKind = stateNode \land sn.parentStateNode = Self.currentParentStateNode

// assertion: sn = Self.previousStateNode

Self.stateNodesToBeLeft := collectCurrentSubStates(sn)

endchoose

Self.agentMode3 := leavingStateNode

Self.agentMode4 := leavePhase

Self.currentLabel := undefined

Self.continueLabel := a.s-CONTINUELABEL
```

Given the *State-name* and the *currentParentStateNode*, the state node to be left is determined. This has to be done at execution time, as the state node instance is not known during compilation. Agent modes are set such that the sequence of steps needed to leave the state node is performed.

Reference sections

See also clause F3.2.3.2.16 for information on how state nodes are left.

F3.2.1.5 Undefined behaviour

Undefined behaviour is represented by the following program:

```
UNDEFINEDBEHAVIOUR =

Self.program := UNDEFINED-BEHAVIOUR-PROGRAM

UNDEFINED-BEHAVIOUR-PROGRAM:

// the contents of this program is not defined
```

The content of the program UNDEFINED-BEHAVIOUR-PROGRAM is not specified. Whenever the further behaviour of the system is undefined, the current agent is switched to this program.

This local undefinedness condition is in fact global as the program UNDEFINED-BEHAVIOUR-PROGRAM could involve setting *program* for all agents.

F3.2.2 Compilation function

The following two functions form the interface between the compilation and the dynamic semantics. For all the behaviour parts that involve transitions, the corresponding runtime representation of the transitions is generated.

Further study needed in *getStateTransitions* for the optional inclusion of *SEMTRANSITION* for an optional *State-timer*, and an extra parameter on *SEMTRANSITION* for the optional gate of signal inputs, but will be *undefined* for the alternatives with **NONE** instead of *Signal-identifier*.

```
getStateTransitions(s: State-node): SEMTRANSITION-set = def
   { mk-SEMTRANSITION(i.s-Signal-identifier,
       if i.s-Provided-expression = undefined then
          undefined
       else
          i.s-Provided-expression.startLabel
       endif.
       i.s-Priority-name,
       i.s-Transition.startLabel,
       undefined)
   | i \in s.s-Input-node-set \} \cup
   { mk-SEMTRANSITION(NONE, sp.s-Provided-expression.startLabel,
       undefined, sp.s-Transition.startLabel, undefined)
   | sp \in s.s-Spontaneous-transition-set \} \cup
   { mk-SEMTRANSITION(NONE, c.s-Continuous-expression.startLabel,
       c.s-Priority-name, c.s-Transition.startLabel, undefined)
   | c \in s.s-Continuous-signal-set \} \cup
   { mk-SemTransition(NONE, undefined, undefined, c.s-Transition.startLabel,
       if c.s-State-exit-point-name = undefined then DEFAULT else c.s-State-exit-point-name endif)
   | c \in s.s-Connect-node-set \}
getStateStartTransitions(sn: State-start-node): STARTTRANSITION=def
   mk-STARTTRANSITION(sn.s-Transition.startLabel, sn.s-State-entry-point-name)
getNamedStartTransitions(sn: Named-start-node): STARTTRANSITION=def
   mk-STARTTRANSITION(sn.s-Transition.startLabel, sn.s-State-entry-point-name)
getProcStartTransitions(sn: Procedure-start-node): STARTTRANSITION=def
   mk-STARTTRANSITION(sn.s-Transition.startLabel, undefined)
getStartTransitions(s: (State-start-node \cup Named-start-node \cup Procedure-start-node)-set):
       STARTTRANSITION-set =_{def}
      if sn \in State-start-node then getStateStartTransitions(sn)
       elseif sn \in Named-start-node then getNamedStartTransitions(sn)
       elseif sn \in Procedure-start-node then getProcStartTransitions(sn)
       endif | sn \in s |
getFreeActions(actions: Free-action-set): FREEACTION-set =_{def}
   { mk-FREEACTION(f.s-Connector-name, f.s-Transition.startLabel) | f \in actions }
```

Here we present the function that compiles an SDL-2010 state machine description into an ASM representation. A special *labelling* of graph nodes is used to model specific control-flow information. Intuitively, node labels relate individual operations of an SDL-2010 agent to transition rules in the resulting SAM model. The effect of state transitions of SDL-2010 agents is then modelled by firing the related transition rules in an analogous order.

Labels are abstractly represented by a static domain *LABEL*.

```
static domain LABEL
```

To start with the compilation, we first need a function to find unique labels for a syntactic entity. The second argument is introduced to allow for more than one such label within the same SDL-2010 pattern.

```
monitored uniqueLabel: DEFINITIONAS1 \times NAT \rightarrow LABEL
```

For this function, it holds that

```
constraint \forall d1, d2 \in DEFINITIONAS1: \forall i1, i2 \in NAT:

uniqueLabel(d1, i1) = uniqueLabel(d2, i2) \Leftrightarrow (d1=d2 \land i1=i2)
```

Finally, to formalize the compilation, we also need an auxiliary function generating a sequence out of a set. This function is used when the sequence of events has to be computed but does not really matter. See for instance *Decision-node* and *Range-condition*.

```
setToSeq(s: X\textbf{-set}): X^* =_{\text{def}}
\textbf{if } s = \emptyset \textbf{ then } empty \textbf{ else}
\textbf{let } el = c.take \textbf{ in}
< el > \bigcap setToSeq(s \setminus \{\ el\ \})
\textbf{endlet}
\textbf{endif}
```

The compilation is formalized in terms of the following two compilation functions, one for transition behaviour and one for expression behaviour.

```
compile: DefinitionAS1 \rightarrow Behaviour
compileExpr: DefinitionAS1 \times Label \rightarrow Behaviour
```

The computed value of an expression e is always stored at value(uniqueLabel(e, 1), Self).

The two compilation functions are gradually introduced by defining a series of compilation patterns and the corresponding results; each individual pattern is uniquely associated with a certain type of node in the AST to be compiled. Afterwards, the function *startLabel* is defined also with a series of patterns in clause F3.2.2.4.

F3.2.2.1 States and triggers

The following parts are considered to form the definition of the function *compile* if put together with the following header. The contents of the case expression are all the compilation cases as given below.

```
compile(a: DEFINITIONAS1): BEHAVIOUR =<sub>def</sub> case a of
```

All the contents of this function are given as patterns and what the result of the function is for these patterns. The default case when no pattern is matching is the collected set of all the results of all children nodes.

The handling of inheritance is done in the dynamic part. What you find below is the compilation of the plain behaviour descriptions.

The definition of the compilation function is done using a series of auxiliary derived functions.

Further study needed for *statetimer* in *State-node* below: in particular that *State-timer* is handled in *compile*.

```
|v=Variable-definition(\ name,\ ^*,\ ^*,\ init) => \\ \textbf{if}\ init \neq undefined\ \textbf{then} \\ compileExpr(init,\ uniqueLabel(v,1)) \cup \\ \{\textbf{mk-}PRIMITIVE(uniqueLabel(v,1),\ \textbf{mk-}TASK(name,\ uniqueLabel(init,1),\ false,\ undefined))} \} \\ \textbf{else} \varnothing
```

endif

```
| State-transition-graph( start, states, freeActions) =>
        compile(start) \cup
    \bigcup \{ compile(s) \mid s \in states \} \cup
    \bigcup \{ compile(f) \mid f \in freeActions \}
| Procedure-graph( start, states, freeActions) =>
        compile(start) \cup
    \bigcup \{ compile(s) \mid s \in states \} \cup
    \bigcup \{ compile(f) \mid f \in freeActions \}
| State-start-node(transition) => compile(transition)
| Procedure-start-node(transition) => compile(transition)
| Named-start-node(*, trans) => compile(trans)
| State-node(*, *, inputs, exits, statetimer) =>
    \bigcup \{ compile(i) \mid i \in inputs \} \cup
    if exits = < spontaneous \in Spontaneous-transition-set, continuous \in Continuous-signal-set> then
        \bigcup \{ compile(s) \mid s \in spontaneous \} \cup
        \bigcup \{ compile(c) \mid c \in continuous \}
    else
        \bigcup \{ compile(c) \mid c \in exits.s-Connect-node-set \}
    endif \cup compile(statetimer)
| i = Input-node(*, *, *, provided, *, vars, transition) =>
        if provided = undefined then \emptyset else compileExpr(provided, undefined) endif \cup
        { mk-PRIMITIVE(uniqueLabel(i,idx),
            if vars[idx] \neq undefined then
                mk-ASSIGNPARAMETERS(vars[idx], idx,
                    uniqueLabel(i,idx))
            else mk-SKIP(uniqueLabel(i,idx))
            endif)
        | idx \in toSet(1..vars.length - 1) \} \cup
        { mk-PRIMITIVE(uniqueLabel(i, vars.length),
            if vars[vars.length] \neq undefined then
                mk-ASSIGNPARAMETERS(vars[vars.length], vars.length, transition.startLabel)
            else mk-SKIP(transition.startLabel)
            endif)
        } \
        compile(transition)
| Spontaneous-transition(provided, transition) =>
        if provided = undefined then \emptyset else compileExpr(provided, undefined) endif \cup
        compile(transition)
| Continuous-signal(ce, *, transition) =>
        compileExpr(ce, undefined) \cup
        compile(transition)
| Connect-node(*, transition) => compile(transition)
| State-timer(te, stimerId, exprList, transition) =>
        if exprList = empty then \emptyset
        else compileExpr(exprList.last, te.startLabel) <math>\cup
            \mathbf{U}{ compileExpr(exprList[i], exprList[i+1]. startLabel) | i \in 1..exprList.length - 1 }
        \mathbf{endif} \, \cup \,
        compileExpr(te, uniqueLabel(s,1)) \cup
        \{\mathbf{mk}\text{-}PRIMITIVE(uniqueLabel(s,1),
                \mathbf{mk}-SET(uniqueLabel(te,1), stimerId, <uniqueLabel(e,1) | e \mathbf{in} exprList >, next)) }\cup
        compile(transition)
| Free-action(*, transition) => compile(transition)
```

```
| t=Transition(nodes, endnode) =>
         if t.parentAS1.parentAS1.s-State-name \neq undefined then
              \{\mathbf{mk}\text{-}PRIMITIVE(uniqueLabel(a,1),
             mk-LEAVESTATENODE(t.parentAS1.parentAS1.s-State-name,
                 startLabel(if nodes = empty then endnode else nodes.head endif))) }
         else \varnothing endif \cup
         compileNodes \cup
         compile(endnode)
      where
              compileNodes: BEHAVIOUR =<sub>def</sub>
                 if nodes = empty then \emptyset
                 else compileExpr(nodes.last, endnode. startLabel) \cup
                     \mathbf{U}{ compileExpr(nodes[i], nodes[i+1]. startLabel) | i \in 1..nodes.length - 1 }
                 endif
      endwhere
F3.2.2.2 Terminators
      | Terminator(terminator) => compile(terminator)
     | n=Named-nextstate(stateName, undefined) =>
              \{\mathbf{mk}\text{-}PRIMITIVE(uniqueLabel(n,1),
                 mk-ENTERSTATENODE(stateName, undefined, empty)) }
     | n=Named-nextstate(stateName, Nextstate-parameters(exprList, entry)) =>
             if exprList = empty then \emptyset
             else compileExpr(exprList.last, uniqueLabel(n,1)) <math>\cup
                 \mathbf{U}{ compileExpr(exprList[i], exprList[i+1]. startLabel) | i \in 1..exprList.length - 1 }
              endif \cup
              \{\mathbf{mk}\text{-}PRIMITIVE(uniqueLabel(n,1),
                 mk-ENTERSTATENODE(stateName, entry, <uniqueLabel(e,1) | e in exprList >)) }
     | n = Dash-next state(HISTORY) =>
              \{\mathbf{mk}\text{-}PRIMITIVE(uniqueLabel(n,1), \mathbf{mk}\text{-}ENTERSTATENODE(\mathbf{HISTORY}, undefined, empty))\}
NOTE: Only the HISTORY case is handled, because the state does not change otherwise.
     |s=Stop-node()=>
              \{\mathbf{mk}\text{-}PRIMITIVE(uniqueLabel(s,1), \mathbf{mk}\text{-}STOP())\}
     |a=Action-return-node()=>
              \{ \mathbf{mk}\text{-}PRIMITIVE(uniqueLabel(a,1), \mathbf{mk}\text{-}RETURN \} \}
                 (if parentAS1 ofKind(a,Composite-state-type-definition).parentAS1 \in
                 Composite-state-type-definition then DEFAULT else undefined endif)) }
     |v=Value-return-node(expr) =>
         compileExpr(expr, uniqueLabel(v,1)) \cup
              \{ \mathbf{mk}\text{-}PRIMITIVE(uniqueLabel(v,1), \mathbf{mk}\text{-}RETURN(uniqueLabel(expr,1))) \} 
     | n=Named-return-node(name) =>
              \{\mathbf{mk}\text{-}PRIMITIVE(uniqueLabel(n,1), \mathbf{mk}\text{-}RETURN(name))\}
     | j = Join-node(connector) =>
              {mk-PRIMITIVE(uniqueLabel(j,1), mk-SKIP(connector)) }
     | b= Break-node(connector) =>
              {mk-PRIMITIVE(uniqueLabel(b,1), mk-BREAK(connector)) }
     | c = Continue - node(connector) = >
              \{mk-PRIMITIVE(uniqueLabel(c,1), mk-CONTINUE(connector)) <math>\}
     | d=Decision-body(question, answerset, elseanswer) =>
              (let aseq = answerset.setToSeq in
                 compileExpr(question, aseq[1].startLabel) \cup
                 { compileExpr(aseq[idx].s-implicit,
                     if idx=aseq.length then uniqueLabel(d, 1) else aseq[idx+1].startLabel endif)
                 | idx \in toSet(1..aseq.length) \} \cup
                 \{ \mathbf{mk}\text{-}PRIMITIVE(uniqueLabel(d, 1),
```

This concludes the definition of the *compile* function.

endcase // end of the compile function definition

F3.2.2.3 Actions

The following compilation parts define the function *compileExpr* with the following header.

```
compileExpr(a: DEFINITIONAS1, next: LABEL): BEHAVIOUR = def case a of
```

All the contents of this function are given as patterns and what the result of the function for these patterns is. The default result when no pattern is matching is the empty set. All the patterns given below may use the variable *next* referring to the next label to process.

Further study needed below for Expression or Encoded-expression in an Output-node.

```
| Graph-node(action) => compileExpr(action, next)
| a=Assignment(id, expr) =>
   compileExpr(expr, uniqueLabel(a,1)) \cup
    {mk-PRIMITIVE(uniqueLabel(a,1), mk-TASK(id, uniqueLabel(expr,1), false, next))}
|o=Output-node(sig \in Signal-identifier, exprList, delay, priority, dest, destnum, via) =>
   if exprList = empty then \emptyset
   else compileExpr(exprList.last,
           if dest \in Expression then dest.startLabel
           elseif destnum \in Expression then destnum.startLabel
           else uniqueLabel(o,1) endif) \cup
       \mathbf{U}{ compileExpr(exprList[i], exprList[i+1].startLabel) | i \in 1..exprList.length - 1}
   endif \cup
   compileExpr(delay, uniqueLabel(o,1)) \cup
   compileExpr(priority, uniqueLabel(o,1)) \cup
   if dest \in Expression then compileExpr(dest, uniqueLabel(o,1)) else \emptyset endif \cup
   if destnum \in Expression then compileExpr(destnum, uniqueLabel(o,1)) else \emptyset endif \cup
    \{mk-PRIMITIVE(uniqueLabel(o,1),
       \mathbf{mk}-OUTPUT(sig, < uniqueLabel(e,1) | e in exprList >,
            uniqueLabel(delay,1), uniqueLabel(priority,1), toPid(dest, destnum), via, next)) }
where
       toPid (dest: Expression \cup Agent-identifier \cup THIS, destnum: [Expression]): PID = def
           if dest \in Expression then dest
           else if dest \in Agent-identifier then
               let sas = take(\{ as \in SDLAGENTSET : as.identifier1 = dest \}) in
               if destnum \in Expression then sas.agentSetPids()[destnum]
               else take(toSet (sas.agentSetPids()))
               endif
               endlet
           else // dest is THIS
               if destnum \in Expression then Self.agentSetPids()[destnum]
               else take(toSet (Self.agentSetPids()))
           endif
endwhere
```

```
|o=Output-node(sig \in Expression, delay, priority, dest, via, next)| =>
TBD // Further study needed
| o=Output-node(sig \in Encoded-expression, delay, priority, dest, via, next) =>
TBD // Further study needed
|c=Create-request-node(agentId \in Agent-identifier, exprList) =>
       if exprList = empty then \emptyset
       else compileExpr(exprList.last, uniqueLabel(c,1)) <math>\cup
            \mathbf{U}{ compileExpr(exprList[i], exprList[i+1]. startLabel) | i \in 1..exprList.length - 1 }
        endif ∪
        \{\mathbf{mk}\text{-}PRIMITIVE(uniqueLabel(c,1),
           \mathbf{mk}-Create(agentId, <uniqueLabel(e,1) | e \mathbf{in} exprList >, next)) }
|c=Create-request-node(THIS, exprList) =>
       if exprList = empty then \emptyset
       else compileExpr(exprList.last, uniqueLabel(c,1)) <math>\cup
            \mathbf{U}{ compileExpr(exprList[i], exprList[i+1]. startLabel) | i \in 1..exprList.length - 1 }
       endif \cup
        \{mk-PRIMITIVE(uniqueLabel(c,1),
           mk-CREATE(parentAS1ofKind(c,Agent-definition).s-Agent-identifier,
               < uniqueLabel(e,1) \mid e \text{ in } exprList >, next)) \}
| c=Call-node(*, procedureId, exprList) =>
       if exprList = empty then \emptyset
       else compileExpr(exprList.last, uniqueLabel(c,1)) <math>\cup
            \mathbf{U}{ compileExpr(exprList[i], exprList[i+1]. startLabel) | i \in 1..exprList.length - 1 }
       endif \cup
       (let paramDef = procedureId.idToNodeAS1.s-Procedure-formal-parameter-seq in
            \{\mathbf{mk}\text{-}PRIMITIVE(uniqueLabel(c.1).\}
               mk-CALL(procedureId,
                    <(if paramDef[idx] \in In-parameter
                    then uniqueLabel(exprList[idx], 1)
                    else exprList[idx]
                    endif)
                   | idx in (1..exprList.length) >, uniqueLabel(c,1),
                   next))
       endlet)
| c=Compound-node(name, variables, initNodes, whileNode, trans, stepNodes) =>
        \{\mathbf{mk}\text{-}PRIMITIVE(uniqueLabel(c,1),
           mk-SCOPE(name, variables,
               if initNodes = empty then trans.startLabel else initNodes.head.startLabel endif,
               if stepNodes = empty then trans.startLabel else stepNodes.head.startLabel endif,
               next)) \} \cup
       compileExpr(whileNode, undefined) \cup
       compileExpr(trans, undefined) \cup
       if stepNodes = empty then \emptyset
       else compileExpr(stepNodes.last, trans.startLabel) <math>\cup
           U{ compileExpr( stepNodes[i], stepNodes[i+1]. startLabel) | i \in 1..stepNodes.length - 1 }
       endif \cup
       if initNodes = empty then \emptyset
       else compileExpr(initNodes.last, trans.startLabel) <math>\cup
           \mathbf{U}{ compileExpr(initNodes[i], initNodes[i+1]. startLabel) | i \in 1..initNodes.length - 1 }
       endif
| w=While-node(whilexprs, final) =>
       if whilexprs = empty then \emptyset
       else compile(Decision-body(whilexpr.head, While-node(whilexprs.tail, final), undefined))
| s=Set-node(expr, timerId, exprList) =>
       if exprList = empty then \emptyset
       else compileExpr(exprList.last, expr.startLabel) <math>\cup
```

```
U{ compileExpr(exprList[i], exprList[i+1]. startLabel) | i \in 1..exprList.length - 1 }
        endif \cup
        compileExpr(expr, uniqueLabel(s,1)) \cup
        \{\mathbf{mk}\text{-}PRIMITIVE(uniqueLabel(s,1),
                \mathbf{mk}-SET(uniqueLabel(expr,1), timerId, <uniqueLabel(e,1) | e in exprList >, next)) }
| r=Reset-node(timerId, exprList) =>
        if exprList = empty then \emptyset
        else compileExpr(exprList.last, uniqueLabel(r,1)) <math>\cup
            \mathbf{U}{ compileExpr(exprList[i], exprList[i+1]. startLabel) | i \in 1..exprList.length - 1 }
        endif \cup
        \{mk-PRIMITIVE(uniqueLabel(r,1),
            \mathbf{mk}-RESET(timerId, <uniqueLabel(e,1) | e \mathbf{in} exprList >, next)) }
| r=Range-condition(items) =>
    (let iseq = items.setToSeq in
        \{\mathbf{mk}\text{-}PRIMITIVE(uniqueLabel(r,1),
            mk-OPERATIONAPPLICATION(sdlTrue.idToNodeAS1, empty,
                uniqueLabel(r, iseq.length+1))) \} \cup
        { compileExpr(iseq[idx], uniqueLabel(r, idx)) | idx \in toSet(1..iseq.length) } \cup
        { mk-PRIMITIVE(uniqueLabel(r, idx),
            mk-OPERATIONAPPLICATION(sdlOr, // sdlOr only used here
                < uniqueLabel(r, idx+1), uniqueLabel(isea[idx].1) >.
                // Further study needed to check uniqueLabel(r, idx+1) is correct here
                if idx=1 then next else iseq[idx-1].startLabel endif))
       | idx \in toSet(1..iseq.length) \} \cup
        \{ \mathbf{mk}\text{-}PRIMITIVE(uniqueLabel(r, 0), \mathbf{mk}\text{-}BREAK(undefined)) \}
   endlet)
```

The *Range-condition* above is computed as follows. First, a *true* value is evaluated. Then all items are sequentialized and evaluated from the last to the first; the results are cumulated using AND. Afterwards, the enclosing scope is left using a break.

```
|o=Open-range(id, expr) =>
       compileExpr(expr, uniqueLabel(o, 1)) \cup
       { mk-PRIMITIVE(uniqueLabel(o, 1),
          mk-OPERATIONAPPLICATION(id.idToNodeAS1,
              < rangeCheckValue, uniqueLabel(expr, 1) >, next)) }
|c=Closed-range(r1, r2) =>
       compileExpr(r1, r2.startLabel) \cup
       compileExpr(r2, uniqueLabel(c, 1)) \cup
       { mk-PRIMITIVE(uniqueLabel(c, 1),
          mk-OPERATIONAPPLICATION(sdlAnd, // sdlAnd only used here.
              < uniqueLabel(r1, 1), uniqueLabel(r2, 1) >, next))
              // Further study needed to check uniqueLabel(r1, 1), uniqueLabel(r2, 1) is correct here
| l=Literal(id) =>
       \{mk-PRIMITIVE(uniqueLabel(l,1),
          mk-OPERATIONAPPLICATION(id.idToNodeAS1, empty, next)) }
| c=Conditional-expression(boolExpr, consExpr, altExpr) =>
       compileExpr(boolExpr, uniqueLabel(c, 2)) \cup
       compileExpr(consExpr, next) \cup
       compileExpr(altExpr, next) \cup
       \{\mathbf{mk}\text{-}PRIMITIVE(uniqueLabel(c,2),
          mk-OPERATIONAPPLICATION(sdlTrue.idToNodeAS1, empty, uniqueLabel(c, 1))) \} \cup
       { mk-PRIMITIVE(uniqueLabel(c, 1),
          mk-DECISION(uniqueLabel(boolExpr, 1),
              \{ \mathbf{mk}\text{-}ANSWER(uniqueLabel(c, 2), consExpr.startLabel) \}, altExpr.startLabel) \}
| ep=Positive-equality-expression(first, second) =>
       compileExpr(first, second.startLabel) \cup
       compileExpr(second, uniqueLabel(ep,1)) \cup
       \{mk-PRIMITIVE(uniqueLabel(ep,1),
```

```
mk-EQUALITY(uniqueLabel(first,1), uniqueLabel(second,1), next), true) }
| en=Negative-equality-expression(first, second) =>
        compileExpr(first, second.startLabel) ∪
        compileExpr(second, uniqueLabel(en,1)) \cup
        {mk-PRIMITIVE(uniqueLabel(en,1),
            mk-EQUALITY(uniqueLabel(first,1), uniqueLabel(second,1), next), false) }
| o=Operation-application(id, exprList) =>
        if exprList = empty then \emptyset
        else compileExpr(exprList.last, uniqueLabel(o,1)) <math>\cup
            U{ compileExpr(exprList[i], exprList[i+1]. startLabel) | i \in 1..exprList.length - 1 }
        endif \cup
        \{\mathbf{mk}\text{-}PRIMITIVE(uniqueLabel(0,1),
            mk-OPERATIONAPPLICATION(id.idToNodeAS1,
                < uniqueLabel(e, 1) \mid e \text{ in } exprList >,
                next)) }
| r=Range-check-expression(expr, *, range) =>
        compileExpr(expr, uniqueLabel(r,2)) \cup
        compileExpr(range, undefined) \cup
        \{mk-PRIMITIVE(uniqueLabel(r,2),
            \textbf{mk-}\textit{SETRANGECHECKVALUE}(uniqueLabel(expr,1), uniqueLabel(r,1))) \ \} \ \cup \\
        \{\mathbf{mk}\text{-}PRIMITIVE(uniqueLabel(r,1),
            mk-SCOPE(undefined, \emptyset, range.startLabel, undefined, next)) }
|v=Variable-access(id) =>
        \{\mathbf{mk}\text{-}PRIMITIVE(uniqueLabel(v,1), \mathbf{mk}\text{-}VAR(id, next))\}
| n=Now-expression() =>
        \{ \mathbf{mk}\text{-}PRIMITIVE(uniqueLabel(n,1), \mathbf{mk}\text{-}SYSTEMVALUE(kNow, next)) \}
|p=Parent-expression() =>
        \{ \mathbf{mk}\text{-}PRIMITIVE(uniqueLabel(p,1), \mathbf{mk}\text{-}SYSTEMVALUE(kParent, next)) \}
|o=Offspring-expression()=>
        {mk-PRIMITIVE(uniqueLabel(o,1), mk-SYSTEMVALUE(kOffspring, next)) }
|s=Self-expression()=>
        {mk-PRIMITIVE(uniqueLabel(s,1), mk-SYSTEMVALUE(kSelf, next)) }
| s=Sender-expression() =>
        \{\mathbf{mk}\text{-}PRIMITIVE(uniqueLabel(s,1), \mathbf{mk}\text{-}SYSTEMVALUE(kSender, next))\}
| a=Active-agents-expression() =>
        {mk-PRIMITIVE(uniqueLabel(a,1), mk-SYSTEMVALUE(kActiveAgents, next)) }
| t=Timer-active-expression(id, exprList) =>
        if exprList = empty then \emptyset
        else compileExpr(exprList.last, uniqueLabel(t,1)) <math>\cup
            \mathbf{U}{ compileExpr(exprList[i], exprList[i+1]. startLabel) | i \in 1..exprList.length - 1 }
        endif \cup
        \{\mathbf{mk}\text{-}PRIMITIVE(uniqueLabel(t,1),
            \mathbf{mk}-TIMERACTIVE(id, < uniqueLabel(e, 1) \mid e \mathbf{in} \ exprList >, next))
| t=Timer-remaining-duration(id, exprList) =>
        if exprList = empty then \emptyset
        else compileExpr(exprList.last, uniqueLabel(t,1)) <math>\cup
            \mathbf{U}{ compileExpr(exprList[i], exprList[i+1]. startLabel) | i \in 1..exprList.length - 1 }
        endif \cup
        \{mk-PRIMITIVE(uniqueLabel(t,1),
            \mathbf{mk}-TIMERREMAINING(id, < uniqueLabel(e, 1) | e \mathbf{in} exprList >, next)) }
| a=Any-expression(id) =>
        \{\mathbf{mk}\text{-}PRIMITIVE(uniqueLabel(a,1), \mathbf{mk}\text{-}ANYVALUE(id, next))\}
| v=Value-returning-call-node(*, procedureId, exprList) =>
        if exprList = empty then \emptyset
```

This concludes the definition of the expression compilation function.

endcase // end of the compileExpr function definition

F3.2.2.4 Start labels

This clause introduces the function *startLabel*, which defines the start labels of all behavioural syntax constructs.

```
startLabel(x: DEFINITIONAS1): LABEL =_{def}
   \mathbf{case} \ x \ \mathbf{of}
   | v=Variable-definition(*, *, *, init) =>
       if init = undefined then undefined else init.startLabel endif
   | s=State-start-node(trans) => startLabel(trans)
   |p=Procedure-start-node(trans)| > startLabel(trans)
   |i=Input-node(*, *, *, *, *, *, trans)| => startLabel(trans)|
   | s=Spontaneous-transition(*, trans) => startLabel(trans)
   |c=Continuous-signal(*, *, *, trans) => startLabel(trans)
    | c=Connect-node(*, trans) => startLabel(trans)
   | f=Free-action(*, trans) => startLabel(trans)
   | t=Transition(nodes, endnode) =>
       if t.parentAS1.parentAS1 \in State-node then uniqueLabel(t,1) // insert the Leavestatenode
       elseif nodes = empty then startLabel(endnode)
       else startLabel(nodes.head)
       endif
   |g=Graph-node(action) => startLabel(action)
   | a=Assignment(*, expr) => startLabel(expr)
   | o = Output-node(sig \in Signal-identifier, exprList, *, *, dest, *, *) =>
       if dest ≠ undefined then startLabel(dest)
       elseif exprList = empty then uniqueLabel(o,1)
       else startLabel(exprList.head) endif
   |o=Output-node(sig \in (Expression \cup Encoded-expression), *, *, dest, *, *) =>
       if dest ≠ undefined then startLabel(dest)
       else uniqueLabel(o,1) endif
   | c=Create-request-node(*, exprList) =>
       if exprList = empty then uniqueLabel(c,1) else exprList.head.startLabel endif
   | c=Call-node(*, *, exprList) =>
       if exprList = empty then uniqueLabel(c,1) else exprList.head.startLabel endif
   |c=Compound-node(*, *, *, *, *, *, *) => uniqueLabel(c,1)
   | s = Set\text{-}node(when, *, *) => startLabel(when)
   | r=Reset-node(*, exprList) =>
       if exprList = empty then uniqueLabel(r,1) else exprList.head.startLabel endif
   | t=Terminator(terminator) => startLabel(terminator)
   | n=Named-next state(*, undefined) => uniqueLabel(n,1)
   | n=Named-nextstate(*, Nextstate-parameters(exprList, *)) =>
       if exprList = empty then uniqueLabel(n,1) else exprList.head.startLabel endif
   | n=Dash-nextstate(*) => uniqueLabel(n,1)
   | s = Stop - node() = > uniqueLabel(s,1)
   | a=Action-return-node() => uniqueLabel(a,1)
```

```
|v=Value-return-node(*) => uniqueLabel(v,1)
| n=Named-return-node(*) => uniqueLabel(n,1)
| j = Join-node(*) => uniqueLabel(j,1)
|b=Break-node(*) => uniqueLabel(b,1)
| c = Continue - node(*) = > unique Label(c,1)
d=Decision-body(question, *, *, *) => startLabel(question)
d=Any-decision(*) => uniqueLabel(d,1)
a=Decision-answer(r, *) => startLabel(r)
n=Named-start-node(*, trans) => startLabel(trans)
o=Open-range(*, expr) => startLabel(expr)
|c=Closed-range(*, *) => uniqueLabel(c,1)
| l=Literal(*) => uniqueLabel(l,1)
|c=Conditional-expression(*, *, *) => uniqueLabel(c,1)
| Positive-equality-expression(first, *) => first.startLabel
| Negative-equality-expression(first, *) => first.startLabel
 r=Range-check-expression(*, expr) => expr.startLabel
v=Variable-access(id) => uniqueLabel(v,1)
| o= Operation-application(*, exprList) =>
   if exprList = empty then uniqueLabel(o,1) else exprList.head.startLabel endif
|v=Identifier(*,*) => uniqueLabel(v,1)
| n=Now-expression() => uniqueLabel(n,1)
|s=Self-expression() => uniqueLabel(s,1)
|p=Parent-expression() => uniqueLabel(p,1)
|o=Offspring-expression() => uniqueLabel(o,1)
| s=Sender-expression() => uniqueLabel(s,1)
| t=Timer-active-expression(*, exprList) =>
   if exprList = empty then uniqueLabel(t,1) else exprList.head.startLabel endif
| t=Timer-remaining-duration(*, exprList) =>
   if exprList = empty then uniqueLabel(t,1) else exprList.head.startLabel endif
|a=Any-expression(*) => uniqueLabel(a,1)
| v=Value-returning-call-node(*, *, exprList) =>
   if exprList = empty then uniqueLabel(v,1) else exprList.head.startLabel endif
endcase
```

F3.2.3 SDL-2010 abstract machine programs

For each SDL-2010 specification, the set of legal system runs are built using the SDL-2010 abstract machine and the compilation in clause F3.2.2.

F3.2.3.1 System initialization

Starting from any pre-initial state of S0, the initialization rules describe a recursive *unfolding* of the specified system instance according to its initial hierarchical structure. For each SDL-2010 agent instance, a corresponding ASM agent is created and initialized. Furthermore, ASM agents are created to model links and SDL-2010 agent sets.

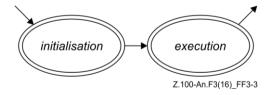


Figure F3-3 – Activity phases of SDL-2010 agents and agent sets (level 1)

During its lifetime, an agent first is in mode "initialisation", where its internal structure is built up. Then, it enters the mode "execution" and remains in this mode unless it is terminated.

F3.2.3.1.1 Pre-initial system state

This clause states some constraints on the set of initial states SO of the abstract state modelling a given SAM, i.e., the set of pre-initial states of the SAM. Further restrictions are defined in previous clauses,

marked by the keyword **initially**. Usually, there is more than one pre-initial system state. It is only required that the system starts in one of these states.

```
initially
  if rootNodeAS1.s-Agent-definition ≠ undefined then
    system.agentAS1 = rootNodeAS1.s-Agent-definition ∧
    system.owner = undefined ∧
    system.agentMode1 = initialisation ∧
    system.program = AGENT-SET-PROGRAM
  else
    system.program = undefined
  endif
```

For a given SDL-2010 specification, the initial constraint distinguishes two cases. The first case applies when an agent definition is part of the SDL-2010 specification, i.e., when rootNodeAS1.s-Agent-definition \neq undefined. Only then is the semantics defined to yield a dynamic behaviour. Since the system agent is the root of the agent hierarchy, it has no owner (system.owner = undefined). The SAM program of the agent system is the program applying to SDL-2010 agent sets in general. Further functions and domains are initialized when this program is executed, or are derived functions or derived domains. In the second case, no system agent is defined in the SDL-2010 specification; therefore, no behaviour is assigned via program.

F3.2.3.1.2 Agent set creation, initialization, and removal

ASM agents modelling SDL-2010 agent sets are created during system initialization and possibly dynamically, during system execution. They can be understood as containers that reflect certain structural aspects of SDL-2010 systems, in particular agent hierarchy and the connection structure. These structural aspects are crucial to the intelligibility of SDL-2010 specifications, and are therefore represented in the formal model, too.

```
CREATEALLAGENTSETS(ow:AGENT, atd:Agent-type-definition) ≡

do forall ad: ad ∈ atd.collectAllAgentDefinitions

CREATEAGENTSET(ow, ad)
enddo

where

collectAllAgentDefinitions(atd: Agent-type-definition): Agent-definition-set = def

if atd.s-Agent-type-identifier = undefined then

atd.s-Agent-definition-set

else let typedef: Agent-type-definition = atd.s-Agent-type-identifier.idToNodeAS1 in

atd.s-Agent-definition-set ∪ typedef.collectAllAgentDefinitions

endlet

endif
endwhere
```

SDL-2010 agent sets are created when the surrounding SDL-2010 agent is initialized right after its creation. For each agent definition found via *collectAllAgentDefinitions*, an SDL-2010 agent set is created, taking inheritance into account.

```
CREATEAGENTSET(ow:SDLAGENT, ad:Agent-definition) ≡

let typedef: Agent-type-definition = ad.s-Agent-type-identifier.idToNodeAS1 in

extend AGENT with sas

sas.agentAS1 := ad

sas.owner := ow

CREATEALLGATES (sas, typedef)

sas.program := AGENT-SET-PROGRAM

sas.agentMode1 := initialisation

endextend

endlet
```

Creation of an SDL-2010 agent set is modelled by creating an ASM agent and initializing its control block. In particular, the node *Agent-definition* of the AST is assigned to the function *agentAS1*, the owner is determined, and the initial program is set. To complete the creation of the agent set, its interface as given by all its gates is created. Thus, these gates are ready to be connected by the owner of the agent set, an SDL-2010 agent instance. Further functions and domains are initialized when AGENT-SET-PROGRAM is executed, or are derived functions or derived domains. The initial agent instances of the considered SDL-2010 agent set are created when this program is executed. Apart from the creation of gates, there are strong similarities between this rule macro and the initial constraint, because *system* is an SDL-2010 agent set too.

The creation of SDL-2010 agent set instances relies on information of the abstract syntax tree. An element of domain *Agent-definition* defines the root from which this information can be accessed. In particular, there is an agent type identifier, which is a link to the agent type definition providing the internal structure of the agents, and their behaviour.

Depending on the current agent mode, level 1, the activity phase is selected. After a single initialization step, the agent set is switched to the execution mode.

```
INITAGENTSET ≡

let typedef: Agent-type-definition = Self.agentAS1.s-Agent-type-identifier.idToNodeAS1 in

if typedef.s-Agent-kind = SYSTEM then

CREATEALLGATES(Self, typedef)

endif

CREATEALLAGENTS(Self, Self.agentAS1)

Self.agentMode1:= execution
endlet
```

The initialization of agent sets (and hence also of the agent *system*) is given by the rule macro INITAGENTSET, which is applied in the program AGENT-SET-PROGRAM. During initialization, the initial agent instances – in the case of *system* a single agent instance – are created. After this initialization, the ASM agent is switched to the execution mode.

In case of the SDL-2010 agent set *system*, the gates of the system instance are created. The reasons why this is done during initialization (and not at creation as for other agent sets) are technical.

```
REMOVEALLAGENTSETS(ow:SDLAGENT) \equiv
do forall sas: sas \in SDLAGENTSET \land sas.owner = ow
REMOVEAGENTSET(sas)
enddo

REMOVEAGENTSET(sas:SDLAGENTSET) \equiv
sas.owner := undefined
sas.program := undefined
```

Removal of an agent set is modelled by resetting the program (and the owner) to *undefined*.

F3.2.3.1.3 Agent creation, initialization, and removal

The creation of SDL-2010 agent instances happens during system initialization, and possibly dynamically, during system execution. The creation as defined by the rule macro CREATEAGENT leaves an agent in what is called "pre-initial state". The agent's "initial state" is reached after agent initialization, which is defined subsequently.

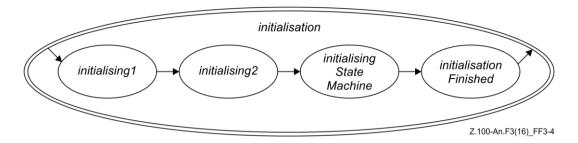


Figure F3-4 – Activity phases of SDL-2010 agents: initialization (level 2)

The initialization of an agent is decomposed into a sequence of phases, as shown in the state diagram above. In each of these phases, certain parts of the agent's structure are created. After agent initialization, the agent execution is started.

```
CREATEALLAGENTS(ow:SDLAGENTSET, ad:Agent-definition) \equiv ow.agentSetPids := empty \mathbf{do} forall i: i \in 1..ad.s-Number-of-instances.s-Initial-number CREATEAGENT(ow, undefined, ad) \mathbf{enddo}
```

extend AGENT with sa

CREATEAGENT(ow:SDLAGENTSET, pa: [SDLAGENT], ad:Agent-type-definition) =

The initial number of agent instances of an agent set is defined in its *Agent-definition*. The macro CREATEALLAGENTS is used during system initialization, and possibly during system execution, when agent instances containing agent sets themselves are created dynamically.

```
INITAGENTCONTROLBLOCK(sa, ow, pa, ad)
   CREATEINPUTPORT(sa)
   sa.agentMode1 := initialisation
   sa.agentMode2 := initialising1
   sa.program := AGENT-PROGRAM
endextend
where
       INITAGENTCONTROLBLOCK(sa: SDLAGENT, ow:SDLAGENTSET, pa: [SDLAGENT],
          ad:Agent-type-definition) \equiv
          sa.agentAS1 := ad
          sa.owner := ow
          sa.isActive := undefined
          sa.currentStartNodes := \emptyset
          sa.currentExitStateNodes := \emptyset
          sa.currentConnector := undefined
          sa.callingProcedureNode := undefined
          sa.currentSignalInst := undefined
          sa.parent := if pa \neq undefined then pa.selfPid else undefined endif
          sa.sender := nullPid
          sa.offspring := nullPid
          sa.selfPid := mk-PID(sa, undefined)
          if pa \neq undefined then
             pa.offspring := mk-PID(sa, undefined)
          endif
          if ow.agentAS1.s-Agent-type-identifier.idToNodeAS1.s-Agent-kind = PROCESS then
              sa.stateAgent := ow.owner.stateAgent
          else // SYSTEM or BLOCK or other
              sa.stateAgent := sa
          endif
          ow.agentSetPids := ow.agentSetPids <sa.selfPid>
endwhere
```

To create an agent, the controlled domain *AGENT* is extended. The control block of this new agent is initialized. An input port for receiving signals from other agents is created and attached to the new agent. The setting of agent modes and assignment of a program completes the creation of the agent.

Depending on the current agent mode level 1, the activity phase is selected. After initialization, the agent is switched to the execution mode. Additionally, the agent synchronizes in case it belongs to a set of nested agents, in order to obtain an interleaving execution amongst these agents.

```
INITAGENT ≡
   let myDefinition: Agent-type-definition = Self.agentAS1.s-Agent-type-identifier. idToNodeAS1 in
   if Self.agentMode2 = initialising1 then
      CREATEAGENTVARIABLES(Self, myDefinition)
      CREATEALLAGENTSETS(Self, myDefinition)
      CREATESTATEMACHINE(myDefinition .s-State-machine)
      Self.agentMode2 := initialising2
   elseif Self.agentMode2 = initialising2 then
      CREATEALLCHANNELS(Self, myDefinition)
       // no implicit links (done by DeliverSignals)
       Self.agentMode2 := initialisingStateMachine
   elseif Self.agentMode2 = initialisingStateMachine then
      INITSTATEMACHINE
   elseif Self.agentMode2 = initialisationFinished then
       Self.agentMode1 := execution
      Self.agentMode2 := startPhase
   endif
   endlet
```

The initialization of agent instances starts in the "pre-initial state" and consists of four phases, triggered by agent modes. In the first phase, the inner "structure" of the agent is built up. This structure consists of the agent's local variable instances, its agent sets, and its state machine. A state machine is created even if it is not defined in the SDL-2010 specification; in this case, no behaviour is associated with the state machine. The information about this structure is drawn from the abstract syntax tree, in particular, from the part of tree representing the agent's type definition.

Once the structure of the agent has been created, channels and links are established. Next, the state machine is initialized, i.e., a "hierarchical inheritance state graph" modelling the agent's state machine is unfolded in a sequence of steps. Finally, execution is triggered by setting the agent modes.

```
REMOVEAGENT(sa:SDLAGENT) ≡

sa.owner.agentSetPids := removePid (sa.selfPid, sa.owner.agentSetPids)

REMOVEALLLINKS(sa)

sa.program := undefined

sa.owner := undefined

where

removePid (p: PID, plist: PID*): PID* = def

if plist = empty then empty

elseif plist.head = p then plist.tail

else < plist.head > removePid (p, plist.tail)

endif
```

Removal of an agent is modelled by removing its pid from the agent pid list of the owning agent set, by removing all owned link agents and by resetting the program (and the owner) to *undefined*. The function *removePid* is used to remove a *PID* from the agent set pid list.

F3.2.3.1.4 Procedure creation and initialization

The creation of SDL-2010 procedure instances happens dynamically, during system execution. The creation as defined by the rule macro CREATEPROCEDURE leaves a procedure in what is called "pre-initial" state.

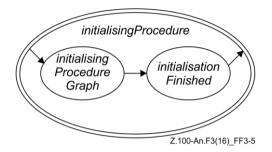


Figure F3-5 – Activity phases of SDL-2010 agents: firing of transitions (level 4)

The initialization of a procedure is decomposed into a sequence of phases, as shown in the state diagram above. In each of these phases, certain parts of the procedure's structure are created. After procedure initialization, the agent execution is continued.

```
CREATEPROCEDURE(pd:Procedure-definition, vl: [VALUELABEL], cl:[CONTINUELABEL]) =
CREATEPROCEDUREGRAPH(pd, vl, cl)
Self.agentMode3 := initialisingProcedure
Self.agentMode4 := initialisingProcedureGraph

INITPROCEDURE =
if Self.agentMode4 = initialisingProcedureGraph then
INITPROCEDUREGRAPH
elseif Self.agentMode4 = initialisationFinished then
Self.stateNodesToBeEntered :=
{mk-STATENODEWITHENTRYPOINT (Self.currentProcedureStateNode, undefined)}
Self.agentMode3 := enteringStateNode
Self.agentMode4 := startPhase
Self.currentLabel := undefined
endif
```

The initialization of procedure instances starts in the "pre-initial state" and consists of two phases, triggered by agent modes. In the first phase, the inner "structure" of the procedure is built up. This structure consists of the procedure's local variable instances, and its state machine. The information about this structure is drawn from the abstract syntax tree, in particular, from the part of tree representing the procedure's type definition.

Once the structure of the procedure has been created, the state machine is initialized, i.e., a "hierarchical inheritance state graph" modelling the procedure's state machine is unfolded in a sequence of steps. Finally, execution is triggered by setting the agent modes, and by assigning the state node to be entered.

F3.2.3.1.5 Gate creation

Exchange of signals between SDL-2010 agents is modelled by means of *gates* from a controlled domain *GATE*. A gate forms an interface for *serial* and *unidirectional* communication between two or more agents.

 $\label{eq:create} \textbf{CreateAllGates}(ow:AGENT, atd: Agent-type-definition) \equiv$

SDL-2010 agent sets are created when the surrounding SDL-2010 agent is initialized right after its creation. For each gate definition found via *collectAllGateDefinitions*, a gate is created, taking inheritance into account.

```
CREATEGATE(ow:AGENT, gd:Gate-definition) =
   if gd.s-In-signal-identifier-set \neq \emptyset then
       extend GATE with g
           g.myAgent := ow
           g.gateAS1 := gd
           g.schedule := empty
           g.direction := inDir
       endextend
   endif
   if gd.s-Out-signal-identifier-set \neq \emptyset then
       extend GATE with g
          g.myAgent := ow
           g.gateAS1 := gd
           g.schedule := empty
           g.direction := outDir
       endextend
   endif
```

For each SDL-2010 gate, one or two elements of the controlled domain *GATE* (also called "gates") are added, depending on whether the gate is uni-directional or bi-directional. The decision of which gates to create is based upon the signal identifier sets in the inward and outward direction, respectively. For each gate, the owning agent, the AST node representing the gate definition, and the direction are assigned to the corresponding functions. Furthermore, the schedule, i.e., the sequence of signals waiting to be forwarded, is initialized to be empty.

```
CREATEINPUTPORT(ow:AGENT) =
extend GATE with g
g.myAgent := ow
g.gateAS1 := undefined
g.schedule := empty
g.direction := inDir
ow.inport := g
endextend
```

As it has turned out, input ports have strong similarities with elements of the domain *GATE* (called "gates"). Therefore, input ports are modelled as gates, and the same functions are defined and initialized. In addition, the created gate explicitly becomes the input port of the owning agent.

F3.2.3.1.6 Channel creation

Channels are modelled through unidirectional channel paths connecting a pair of gates.

```
CREATEALLCHANNELS(ow:AGENT, atd:Agent-type-definition) ≡

do forall cd: cd ∈ atd.collectAllChannelDefinitions

CREATECHANNEL(ow, cd)
enddo

where

collectAllChannelDefinitions(atd: Agent-type-definition): Channel-definition-set = def

if atd.s-Agent-type-identifier = undefined then

atd.s-Channel-definition-set

else

let typedef: Agent-type-definition = atd.s-Agent-type-identifier.idToNodeAS1 in

atd.s-Channel-definition-set ∪

typedef.collectAllChannelDefinitions

endlet

endif
endwhere
```

Channels are created by agents during the second phase of their initialization. For each element found via *collectAllChannelDefinitions*, a channel is created, taking inheritance into account.

```
CREATECHANNEL(ow:AGENT, cd:Channel-definition) \equiv do forall cp: cp \in cd.s-Channel-path-set CREATECHANNELPATH(ow, cd.s-NODELAY, cp, cd)
```

Creating a channel amounts to creating the specified channel paths.

```
CREATECHANNELPATH(ow:AGENT, nd:[NODELAY], cp:Channel-path, cd:Channel-definition) =
   let origDef: Gate-definition = cp.s-Originating-gate.idToNodeAS1 in
   \textbf{let} \ \textit{destDef:} \ \textit{Gate-definition} = \textit{cp.s-Destination-gate.idToNodeAS1} \ \textbf{in}
   choose fromGate: fromGate \in GATE \land fromGate.gateAS1 = origDef \land
       (OuterGate(ow, fromGate, inDir) \lor InnerGate(ow, fromGate, outDir))
       choose toGate: toGate \in GATE \land toGate.gateAS1 = destDef \land
               (OuterGate(ow, toGate, outDir) \times InnerGate(ow, toGate, inDir))
           CreateLink(ow,fromGate, toGate, nd, cp.s-Signal-identifier-set, cd)
       endchoose
   endchoose
   where
       OuterGate(ow: AGENT, g: GATE, dir: DIRECTION): BOOLEAN = def
           g.myAgent = ow.owner \land g.direction = dir
       InnerGate(ow: AGENT, g: GATE, dir: DIRECTION): BOOLEAN = def
           g.myAgent.owner = ow \land g.direction = dir
   endwhere
```

A channel path is modelled as a link between two gates. The gates to be connected have already been created together with their agent sets. Originating and destination gates are distinguished, which defines the direction of the channel path. The correspondence between gate identifiers (referring to the AST) and gate instances is obtained by exploiting the functions *myAgent* and *direction* defined on gates.

F3.2.3.1.7 Link creation and removal

Agents of type *LINK* model the transport of signals. The behaviour of link agents is defined by the ASM program LINK-PROGRAM.

In addition to modelling explicit channel paths, links are used to model implicit channel paths that connect input gates (as defined by the derived function *ingates*) with the input port of an agent.

```
CREATELINK(ow:AGENT, fromGate:GATE, toGate:GATE, nd:[NODELAY], w:In-signal-identifier-set, cd:[Channel-definition]) \equiv
```

```
extend LINKwith 1
       l.channelAS1 := cd
       l.owner := ow
       l.from := fromGate
       l.to := toGate
       l.noDelay := nd
       l.with := w
       l.program := LINK-PROGRAM
   endextend
LINK-PROGRAM:
       if Self.from.queue \neq empty then
          let si = Self.from.queue.head in
              if applicable(si.signalType,si.toArg,si.viaArg,Self.from,Self) then
                  DELETE(si,Self.from)
                  INSERT(si,now+Self.delay,Self.to)
                  si.viaArg := si.viaArg \setminus
                      {Self.from.gateAS1.identifier1,
                         Self.channelAS1.identifier1}
              endif
          endlet
       endif
```

A link agent models the connection between a pair of gates. Since links are finally combined into channel paths and channels, respectively, a delay characteristic is associated with them. Also, the signals that can be transported by the link are determined. LINK-PROGRAM defines the dynamic behaviour of link agents.

```
REMOVEALLLINKS(ow:AGENT) \equiv
do forall l: l \in LINK \land l.owner = ow
REMOVELINK(l)
enddo

REMOVELINK(l:LINK) \equiv
l.program := undefined
l.owner := undefined
```

Removal of a link agent is modelled by deleting the program and the owner.

F3.2.3.1.8 Variable creation

For each agent, composite state, procedure, and compound node instance, a set of local variables may be declared in an SDL-2010 specification. This leads to nested scopes, where a scope is associated with each refined state node.

```
CREATEAGENTVARIABLES(sa:SDLAGENT, atd:Agent-type-definition) =

extend STATEID with sid

sa.topStateId := sid

if sa.stateAgent = sa then

sa.state := initAgentState(undefined, sid, undefined, atd.collectAllVariableDefinitions)

else

sa.stateAgent.state := initAgentState(sa.stateAgent.state,
 sid, sa.owner.owner.topStateId, atd.collectAllVariableDefinitions)

endif

endextend

where

collectAllVariableDefinitions(atd: Agent-type-definition): Variable-definition-set = def

if atd.s-Agent-type-identifier = undefined then
 atd.s-Variable-definition-set

else

let typedef: Agent-type-definition = atd.s-Agent-type-identifier.idToNodeASI in
```

```
atd.s-Variable-definition-set ∪
typedef.collectAllVariableDefinitions
endlet
endif
endwhere
```

The outermost scope is associated with the top-level state node of an agent. It is created together with that state node. In case of nested process agents, the scopes of contained agents are added to the scope of the outermost agent.

```
CREATECOMPOSITESTATEVARIABLES(sa:SDLAGENT, sn:STATENODE,
   cstd: Composite-state-type-definition) \equiv
   extend STATEID with sid
       sn.stateId := sid
       sa.stateAgent.state := initAgentState(sa.stateAgent.state, sid,
          if sn.parentStateNode ≠ undefined then sn.parentStateNode.stateId else undefined endif,
           cstd.collectAllVariableDefinitions1)
   endextend
   where
       collectAllVariableDefinitions1(cstd: Composite-state-type-definition):
           Variable-definition-set =<sub>def</sub>
          if cstd.s-Composite-state-type-identifier = undefined then
              cstd.s-Variable-definition-set
          else
              let typedef: Composite-state-type-definition =
                  cstd.s-Composite-state-type-identifier.idToNodeAS1 in
              cstd.s-Variable-definition-set \cup
              typedef.collectAllVariableDefinitions1
          endlet
          endif
   endwhere
```

With each composite state, a new scope is associated, which is located below the scope of the parent state node.

```
CREATEPROCEDUREVARIABLES(sa:SDLAGENT, sn:STATENODE, pd:Procedure-definition) =
   extend STATEID with sid
       sn.stateId := sid
       let outParams: Out-parameter* = < p in pd.collectAllProcedureFPars:
                                                (p \in Out\text{-}parameter) > \mathbf{in}
       sa.stateAgent.state := initProcedureState(sa.stateAgent.state, sid,
          sn.parentStateNode.stateId, pd.collectAllVariableDefinitions2,
          pd.collectAllProcedureFPars, empty,
           < p.s-Parameter.identifier1 | p in outParams>)
       endlet
   endextend
   where
       collectAllVariableDefinitions2(pd: Procedure-definition): Variable-definition-set = _{def}
          if pd.s-Procedure-identifier = undefined then
              pd.s-Variable-definition-set
          else
              let procdef: Procedure-definition = pd.s-Procedure-identifier.idToNodeAS1 in
              pd.s-Variable-definition-set \cup
              procdef.collectAllVariableDefinitions2
              endlet
          endif
       collectAllProcedureFPars(pd:Procedure-definition): Procedure-formal-parameter* =_{def}
          if pd.s-Procedure-identifier = undefined then
              pd.s-Procedure-formal-parameter-seq
```

```
else
    let procdef: Procedure-definition = pd.s-Procedure-identifier.idToNodeAS1 in
    procdef.collectAllProcedureFPars  
    pd.s-Procedure-formal-parameter-seq
    endlet
    endif
endwhere
```

With each procedure state, a new scope is associated, which is located below the scope of the parent state node.

```
CREATECOMPOUNDNODEVARIABLES(sa:SDLAGENT, scope: SCOPE) = extend STATEID with sid

sa.currentStateId := sid

scopeName(Self, sid) := scope.s-Connector-name

scopeContinueLabel(Self, sid) := scope.s-CONTINUELABEL

scopeStepLabel(Self, sid) := scope.s-STEPLABEL

sa.stateAgent.state := initAgentState(sa.stateAgent.state, sid,

sa.currentStateId, scope.s-Variable-definition-set)

endextend
```

With each compound node, a new scope is associated, which is located below the current scope.

F3.2.3.1.9 State machine creation and initialization

The behaviour of an SDL-2010 agent is given by a state machine, which may be omitted if the agent is passive. This state machine is modelled as a "hierarchical inheritance graph", which is unfolded recursively.

```
\label{eq:createstate} \begin{split} \mathsf{CREATESTATEMACHINE}(smd:[State-machine]) \equiv \\ \mathsf{CREATETOPSTATEPARTITION}(smd) \end{split}
```

When an SDL-2010 agent is created, the macro CREATESTATEMACHINE is applied with the effect that the root node (*topStateNode*) of the "hierarchical inheritance state graph" is created. If the SDL-2010 agent has behaviour, the root node is refined (and possibly specialized) subsequently. If the agent is passive, no refinement is made. The unfolding of the graph is treated by the macro INITSTATEMACHINE.

If an SDL-2010 agent has behaviour, a "hierarchical inheritance state graph" modelling the agent's state machine is built, node-by-node. This graph forms the basis for entering and leaving states, and for selecting transitions. Inheritance is taken into account during execution, and is not handled by transformations. The unfolding of the graph is controlled by the following macro.

```
INITSTATEMACHINE \equiv

if Self.stateNodesToBeCreated \neq \emptyset then

CREATESTATENODE

elseif Self.statePartitionsToBeCreated \neq \emptyset then

CREATESTATEPARTITION

elseif Self.stateNodesToBeSpecialised \neq \emptyset then

CREATEINHERITEDSTATE

elseif Self.stateNodesToBeRefined \neq \emptyset then

CREATESTATEREFINEMENT

else

Self.agentMode2 := initialisationFinished

endif
```

Nodes to be created are kept in the agent's state components *stateNodesToBeCreated*, *statePartitionsToBeCreated*, *stateNodesToBeSpecialised*, and *stateNodesToBeRefined*, and are treated in that order. Unfolding of the graph updates these state components and ends with the graph being completed, i.e., no further nodes to be created.

F3.2.3.1.10 Procedure graph creation and initialization

The behaviour of a procedure is given by a procedure graph. This procedure graph is modelled as a "hierarchical inheritance graph", which is unfolded recursively.

```
CREATEPROCEDUREGRAPH(pd:Procedure-definition, vl:[ValueLabel], cl:ContinueLabel) = CreateProcedureStateNode(<math>pd, vl, cl)
```

When a procedure is called, the macro CREATEPROCEDUREGRAPH is applied with the effect that the root node of the "hierarchical inheritance state graph" modelling the procedure is created. The unfolding of the graph is treated by the macro INITPROCEDUREGRAPH.

```
INITPROCEDUREGRAPH \equiv

if Self.stateNodesToBeCreated \neq \emptyset then

CREATESTATENODE

elseif Self.statePartitionsToBeCreated \neq \emptyset then

CREATESTATEPARTITION

elseif Self.stateNodesToBeSpecialised \neq \emptyset then

CREATEINHERITEDSTATE

elseif Self.stateNodesToBeRefined \neq \emptyset then

CREATESTATEREFINEMENT

else

Self.agentMode4 := initialisationFinished

endif
```

Nodes to be created are kept in the agent's state components *stateNodesToBeCreated*, *statePartitionsToBeCreated*, *stateNodesToBeSpecialised* and *stateNodesToBeRefined*, and are treated in that order. Unfolding of the graph updates these state components and ends with the graph being completed, i.e., no further nodes to be created.

F3.2.3.1.11 State node creation

The creation of state nodes is modelled by extending the controlled domain *STATENODE*. A macro is defined to handle the creation of state nodes. State partitions are also modelled as elements of the domain *STATENODE*, but are not treated in this clause.

```
CREATESTATENODE =
   choose snd: snd \in Self.stateNodesToBeCreated
       Self.stateNodesToBeCreated := Self.stateNodesToBeCreated \setminus \{snd\}
       extend STATENODE with sn
          sn.stateAS1 := snd // used, e.g., as argument for startLabel
          sn.owner := Self
          sn.parentStateNode := Self.currentParentStateNode
          sn.stateNodeKind := stateNode
          sn.stateName := snd.s-State-name
          sn.stateTransitions := snd.getStateTransitions
          sn.startTransitions := \emptyset
                                       // updated if the state node is refined
          if snd.s-Composite-state-type-identifier \neq undefined then
              Self.stateNodesToBeRefined := Self.stateNodesToBeRefined \cup \{sn\}
              Self.stateNodesToBeSpecialised := Self.stateNodesToBeSpecialised \cup \{sn\}
              let parent: Composite-state-type-definition =
                  snd.s-Composite-state-type-identifier.idToNodeAS1 in
                     sn.stateDefinitionAS1 := parent
              endlet
          endif
       endextend
   endchoose
```

State nodes are created as part of a state transition graph, which is unfolded node by node. The nodes to be created are kept in the agent's state component *stateNodesToBeCreated*. If that set is not empty, this means that the unfolding of a state transition graph is currently in progress, and some element of the set is chosen. When a state node is created, its bookkeeping information is initialized. Since being a regular state node, the created state node may have a substructure; it is included in the set of state nodes to be refined.

```
\label{eq:createprocedure-definition} \textbf{CreateProcedure-definition}, \textit{vl:}[\textit{ValueLabel}], \textit{cl:ContinueLabel}) \equiv \textbf{CreateProcedure-definition}, \textit{vl:}[\textit{ValueLabel}], \textit{cl:ContinueLabel})
      extend STATENODE with sn
             sn.procedureAS1 := pd
             sn.owner := Self
             sn.parentStateNode := Self.currentParentStateNode
             sn.stateNodeKind := procedureNode
             sn.stateName := undefined
             sn.stateTransitions := \emptyset
              sn.startTransitions := \emptyset
                                                                            // updated if the state node is refined
              sn.resultLabel := vl
             Self.stateNodesToBeRefined := \{sn\}
              Self.stateNodesToBeCreated := \emptyset
              Self.statePartitionsToBeCreated := \emptyset
              Self.stateNodesToBeSpecialised := \{sn\}
              Self.currentProcedureStateNode := sn
              Self.callingProcedureNode := sn
              CREATEPROCEDUREVARIABLES(Self,sn,pd)
              SAVEPROCEDURECONTROLBLOCK(sn,cl)
       endextend
```

Procedure state nodes are the top-level nodes of a procedure graph, which is unfolded node by node subsequently. These nodes are created dynamically, when a procedure call is made. Thus, recursive procedure calls can be handled in a uniform way.

F3.2.3.1.12 State partition creation

The creation of state partitions is modelled by extending the controlled domain *STATENODE*. Several macros are defined to handle the creation of various kinds of state partitions, namely the top state partition, (regular) state partitions, and state partitions introduced to model inheritance.

```
CREATETOPSTATEPARTITION(smd:[State-machine]) =
   extend STATENODE with sn
       sn.owner := Self
       Self.topStateNode := sn
       sn.parentStateNode := undefined
       sn.stateNodeKind := statePartition
       sn.stateTransitions := \emptyset
       sn.startTransitions := \emptyset
                                                  // updated if the state partition is refined
       if smd \neq undefined then
           sn.stateDefinitionAS1 := smd.s-Composite-state-type-identifier.idToNodeAS1
           sn.stateName := smd.s-State-name
           Self.stateNodesToBeRefined := \{sn\}
           Self.stateNodesToBeSpecialised := \{sn\}
       else
           sn.stateName := undefined
           Self.stateNodesToBeRefined := \emptyset
           Self.stateNodesToBeSpecialised := \emptyset
       Self.stateNodesToBeCreated := \emptyset
       Self.statePartitionsToBeCreated := \emptyset
   endextend
```

The unfolding of the "hierarchical inheritance state graph" modelling an agent's state machine starts with the creation of the root node, as defined by the macro CREATETOPSTATEPARTITION. When a root

node is created, its bookkeeping information is initialized. In particular, the root node is classified as a state partition. If the agent has behaviour, the root node has a substructure, and is therefore included in the set of state nodes to be refined. Further state components of the agent are reset before starting the unfolding of the graph.

```
CREATESTATEPARTITION =
   choose spd: spd \in Self.statePartitionsToBeCreated
       Self.statePartitionsToBeCreated := Self.statePartitionsToBeCreated \setminus \{spd\}
       extend STATENODE with sn
           sn.partitionAS1 := spd // used, e.g., as argument for startLabel
           sn.owner := Self
           sn.parentStateNode := Self.currentParentStateNode
           sn.stateNodeKind := statePartition
           sn.stateName := spd.s-Name
           sn.stateTransitions := \emptyset
           sn.startTransitions := \emptyset
                                                 // updated if the state partition is refined
           do forall cd: cd \in spd.s-Connection-definition-set
              if cd \in Entry-connection-definition then
                  entryConnection(cd.s-Outer-entry-point.adaptEntryPoint, sn) :=
                      adaptEntryPoint(cd.s-Inner-entry-point)
              elseif cd \in Exit-connection-definition then
                  exitConnection(cd.s-Inner-exit-point, sn) := cd.s-Outer-exit-point
           enddo
           Self.currentParentStateNode.statePartitionSet :=
           Self.currentParentStateNode.statePartitionSet \cup \{sn\}
           Self.stateNodesToBeRefined := Self.stateNodesToBeRefined \cup \{sn\}
           Self.stateNodesToBeSpecialised := Self.stateNodesToBeSpecialised \cup \{sn\}
       endextend
   endchoose
   where
       adaptEntryPoint(entry: Name \cup DEFAULT): STATEENTRYPOINT =_{def}
           if entry = DEFAULT then undefined else entry endif
   endwhere
```

(Regular) state partitions are created as part of a state aggregation node, which is unfolded node by node. The partitions to be created are kept in the agent's state component *statePartitionsToBeCreated*. If that set is not empty, this means that the unfolding of a state aggregation node is currently in progress, and some element of the set is chosen. When a state partition is created, its bookkeeping information is initialized. Modelling a state partition, the created state node may have a substructure, and is therefore included in the set of state nodes to be refined.

```
CREATEINHERITEDSTATE =
   choose sns: sns \in Self.stateNodesToBeSpecialised
       Self.stateNodesToBeSpecialised := Self.stateNodesToBeSpecialised \setminus \{sns\}
       let cstd: Composite-state-type-definition =
           sns.stateDefinitionAS1 in
           if cstd.s-Composite-state-type-identifier ≠ undefined then
              let parent: State-node = cstd.s-Composite-state-type-identifier.idToNodeAS1 in
              extend STATENODE with sn
                  sn.stateAS1 := parent
                  sn.owner := Self
                  sn.parentStateNode := sns.parentStateNode
                  sn.stateNodeKind := sns.stateNodeKind
                  sn.stateName := sns.stateName
                  sn.stateTransitions := \emptyset
                  sn.startTransitions := \emptyset
                                                 // updated if the state node is refined
                  sns.inheritedStateNode := sn
                  Self.stateNodesToBeRefined := Self.stateNodesToBeRefined \cup \{sn\}
```

```
Self.stateNodesToBeSpecialised := Self.stateNodesToBeSpecialised ∪ {sn}
endextend
endlet
else
sns.inheritedStateNode := undefined
endlf
endlet
endchoose
```

Specialization of composite state types is modelled by adding another dimension to the hierarchical state graph, yielding a "hierarchical *inheritance* state graph". Formally, specialization is a relation between composite state *types*. In the state graph, it is modelled by an inheritance relation among state node *instances*. More specifically, if a state node is refined, and the refinement is defined using specialization, then a root node that is inherited by the refined state node, and has the composite state type being specialized, is created. By adding the root node to the set of state nodes to be refined, a "hierarchical inheritance state graph" modelling the specialization is subsequently attached to this root node.

F3.2.3.1.13 Composite state creation

All (regular) state nodes, state partitions, and procedure nodes are candidates for refinement and, if refined, for specialization. Refinements are defined by a composite state type, which includes another composite state type in case of specialization. In this clause, several macros treating these aspects are introduced.

```
CREATESTATEREFINEMENT ≡
   choose snr: snr \in Self.stateNodesToBeRefined
      Self.stateNodesToBeRefined := Self.stateNodesToBeRefined \setminus \{snr\}
      Self.currentParentStateNode := snr
      if snr.stateNodeKind = procedureNode then
         CreateProcedureVariables(Self, snr, snr.procedureAS1)
         CREATEPROCEDUREGRAPHNODES(snr, snr.procedureAS1.s-Procedure-graph)
      else
         let parent: Composite-state-type-definition = snr.stateDefinitionAS1 in
         CREATECOMPOSITESTATEVARIABLES(Self, snr,
             parent)
         CREATECOMPOSITESTATE(snr,
             parent)
         endlet
      endif
   endchoose
```

When a state node, state partition, or procedure node is created, it is added to a set of state nodes to be refined. In the macro CREATESTATEREFINEMENT, an arbitrary element of this set is selected, and it is checked whether a refinement applies. Refinements are then treated by the macro CREATECOMPOSITESTATE.

If a state is structured, it is refined into either a composite state graph or a state aggregation node. Based on this distinction, further rule macros are applied.

```
\label{eq:createCompositeStateGraph} CREATECOMPOSITESTATEGRAPH(psn:STATENODE, csgd:Composite-state-graph) \equiv psn.stateNodeRefinement := compositeStateGraph
```

```
psn.startTransitions := getStartTransitions(\{csgd.\mathbf{s}\text{-}State\text{-}transition\text{-}graph.\mathbf{s}\text{-}State\text{-}start\text{-}node\}) \cup \\ getStartTransitions(csgd.\mathbf{s}\text{-}Named\text{-}start\text{-}node\text{-}\mathbf{set}) \\ psn.freeActions := getFreeActions(csgd.\mathbf{s}\text{-}State\text{-}transition\text{-}graph.\mathbf{s}\text{-}Free\text{-}action\text{-}\mathbf{set}) \\ \text{CreateStateTransitionGraph}(psn,csgd.\mathbf{s}\text{-}State\text{-}transition\text{-}graph.\mathbf{s}\text{-}State\text{-}node\text{-}\mathbf{set}) \\
```

Creating a composite state graph means creating its state transition graph.

```
\label{eq:createstate} \begin{split} &\text{CreateStateTransitionGraph}(psn:StateNode, nodes: State-node\textbf{-set}\;) \equiv \\ &\textit{Self.stateNodesToBeCreated} := nodes\\ &\textit{Self.currentParentStateNode} := psn \end{split}
```

Creating a state transition graph means creating its state nodes. Creation of state nodes is performed in a series of subsequent ASM steps. These steps are triggered by assigning the state node definitions to the agent's state component *stateNodesToBeCreated*.

```
CREATEPROCEDUREGRAPHNODES(psn:STATENODE, pg:Procedure-graph) ≡ psn.stateNodeRefinement := compositeStateGraph psn.startTransitions := getStartTransitions({pg.s-Procedure-start-node}) psn.freeActions := getFreeActions(pg.s-Free-action-set) CREATESTATETRANSITIONGRAPH(psn, pg.s-State-node-set) Self.stateNodesToBeCreated := pg.s-State-node-set Self.currentParentStateNode := psn
```

Creating a procedure graph means creating its state nodes.

```
\label{eq:createstate} \begin{split} &\text{CreateStateAggregationNode}(psn:StateNode, sand:State-aggregation-node) \equiv \\ &psn.stateNodeRefinement := stateAggregationNode \\ &Self.statePartitionsToBeCreated := sand.s-State-partition-seq.toSet \\ &Self.currentParentStateNode := psn \\ &psn.statePartitionSet := \varnothing \end{split}
```

Creating a state aggregation node means creating its state partitions, which is performed in a series of subsequent ASM steps. These steps are triggered by assigning the state partition definitions to the agent's state component *statePartitionsToBeCreated*.

F3.2.3.2 System execution

After initialization, SDL-2010 agents start their execution. The execution of the system is modelled by the concurrent execution of all its agents.

F3.2.3.2.1 Agent set execution

```
\begin{aligned} \text{EXECAGENTSET} &\equiv \\ &\textbf{let } child = take(\{ag \in SDLAGENT: ag.owner = Self \land ag.agentMode1 = initialisation\}) \text{ in } \\ &\textbf{if } child = undefined \textbf{ then} \\ &\text{DeliverSignals} \\ &\textbf{endif} \\ &\textbf{endlet} \end{aligned}
```

The behaviour of agent sets is formalized below.

```
DELIVERSIGNALS \equiv choose g: g \in Self.ingates \land g.queue \neq empty let si = g.queue.head in DELETE(si,g)

if si.toArg \in PID \land si.toArg \neq undefined then

choose sa: sa \in SDLAGENT \land sa.owner = Self \land sa.selfPid = si.toArg

INSERT(si, si.arrival, sa.inport)

endchoose

else

choose sa: sa \in SDLAGENT \land sa.owner = Self

INSERT(si, si.arrival, sa.inport)
```

endchoose endif endlet endchoose

F3.2.3.2.2 Agent execution

The execution of SDL-2010 agents is modelled by a start phase followed by alternating phases, namely transition selection and transition firing. To distinguish between these phases, corresponding agent modes are defined. When in agent mode *selectingTransition* (*agentMode2*), the agent attempts to select a transition, obeying a number of constraints. In agent mode *firingTransition*, a previously selected transition is fired.

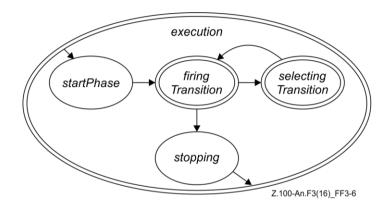


Figure F3-6 – Activity phases of SDL-2010 agents: execution (level 2)

An agent reaches the execution phase after it has completed its initialization. The execution phase consists of three sub-phases as shown in the state diagram. Two of these sub-phases will in turn be refined, which is indicated by the double line.

```
EXECAGENT ≡

if Self.agentMode2 = startPhase then

EXECUTIONSTARTPHASE

elseif Self.agentMode2 = firingTransition then

FIRETRANSITION

elseif Self.agentMode2 = selectingTransition then

SELECTTRANSITION

elseif Self.agentMode2 = stopping then

STOPPHASE

endif
```

The execution of agents is given by the rule macro EXECAGENT. Depending on the current agent mode, the corresponding execution phases are selected.

```
GETEXECRIGHT ≡

if Self.stateAgent.isActive = undefined then

Self.stateAgent.isActive := Self

endif

RETURNEXECRIGHT ≡

Self.stateAgent.isActive := undefined

ExecRightPresent(sa:SDLAGENT): BOOLEAN = def

let myDef: Agent-type-definition = sa.owner.agentAS1.s-Agent-type-identifier.idToNodeAS1 in sa.stateAgent.isActive = sa ∨ myDef.s-Agent-kind ∈ {BLOCK, SYSTEM} endlet
```

F3.2.3.2.3 Starting agent execution

When the execution phase starts, several initializations are made: the set of state nodes to be entered is initialized to consist of the top state node; furthermore, the execution is switched to entering state nodes.

```
EXECUTIONSTARTPHASE =

Self.isActive := undefined

Self.stateNodesToBeEntered :=

{mk-STATENODEWITHENTRYPOINT (Self.topStateNode,undefined)}

Self.agentMode2 := firingTransition

Self.agentMode3 := enteringStateNode

Self.agentMode4 := startPhase

Self.currentLabel := undefined
```

F3.2.3.2.4 Transition selection

In agent mode *selectingTransition* (*agentMode2*), an SDL-2010 agent searches for a fireable transition. SDL-2010 imposes certain rules on the search order. For instance, priority input signals have to be checked before ordinary input signals, and these have in turn to be checked before continuous signals can be consumed. Furthermore, a transition emanating from a substate has higher priority than a conflicting transition emanating from any of the containing states. Finally, redefined transitions take precedence over conflicting inherited transitions. These and some more constraints have to be observed when formalizing the transition selection.

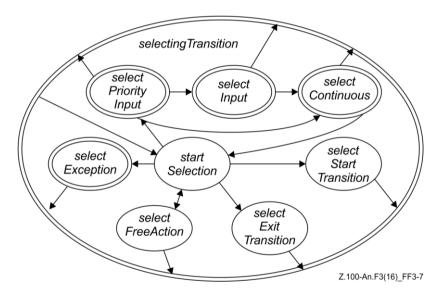


Figure F3-7 – Activity phases of SDL-2010 agents: selecting transition (level 3)

In order to structure the transition selection, several agent mode levels are defined. The uppermost level is shown in the diagram, where the agent mode *selectingTransition* is refined into four sub-modes (*agentMode3*). Some of these sub-modes will in turn be refined later.

```
SELECTTRANSITION ≡

if Self.agentMode3 = startSelection then

SELECTTRANSITIONSTARTPHASE

elseif Self.agentMode3 = selectStartTransition then

SELECTSTARTTRANSITION

elseif Self.agentMode3 = selectExitTransition then

SELECTEXITTRANSITION

elseif Self.agentMode3 = selectFreeAction then

SELECTFREEACTION

elseif Self.agentMode3 = selectPriorityInput then

SELECTPRIORITYINPUT
```

Transition selection starts with an attempt to select a start transition, free action, priority input, an ordinary input, and finally, a continuous signal (in that order). If no transition has been selected, the selection process is repeated/aborted. The evaluation of provided expressions and continuous expressions may alter the local state of the process, which may lead to different results depending on the evaluation order.

```
TRANSITIONFOUND(t:SEMTRANSITION) =
Self.currentParentStateNode := Self.stateNodeChecked.parentStateNode
Self.previousStateNode := Self.stateNodeChecked
Self.currentStateId := Self.stateNodeChecked.parentStateNode.stateId
Self.currentLabel := t.s2-LABEL // second label
Self.agentMode2 := firingTransition
Self.agentMode3 := firingAction
RETURNEXECRIGHT
```

As soon as a selectable transition is found, the start label of the transition is assigned, and the agent modes are set to *firingTransition* and *firingAction*, respectively. Also, the current parent state node is set, which determines the current state name scope. This scope information is used when an *ENTERSTATENODE*-primitive is evaluated.

```
STARTTRANSITIONFOUND(t:STARTTRANSITION, psn:STATENODE) =
Self.currentParentStateNode := psn
Self.currentStateId := psn.stateId
Self.currentLabel := t.s-LABEL
Self.agentMode2 := firingTransition
Self.agentMode3 := firingAction
RETURNEXECRIGHT
```

As soon as a selectable start transition is found, the start label of the transition is assigned, and the agent modes are set to *firingTransition* and *firingAction*, respectively. Also, the current parent state node is set, which determines the current state name scope. This scope information is used when an *ENTERSTATENODE*-primitive is evaluated.

```
EXITTRANSITIONFOUND(et:SEMTRANSITION, psn:STATENODE) =
Self.currentParentStateNode := psn
Self.currentStateId := psn.stateId
Self.currentLabel := et.s-LABEL
Self.agentMode2 := firingTransition
Self.agentMode3 := firingAction
RETURNEXECRIGHT
```

As soon as a selectable exit transition is found, the start label of the transition is assigned, and the agent modes are set to *firingTransition* and *firingAction*, respectively. Also, the current parent state node is set, which determines the current state name scope. This scope information is used when a *LEAVESTATENODE*-primitive is evaluated.

```
FREEACTIONFOUND(fa:FREEACTION, psn:STATENODE) =
Self.currentParentStateNode := psn
Self.currentStateId := psn.stateId
Self.currentLabel := fa.s-LABEL
Self.agentMode2 := firingTransition
Self.agentMode3 := firingAction
RETURNEXECRIGHT
```

As soon as a free action is found, the start label of the transition is assigned, and the agent modes are set to *firingTransition* and *firingAction*, respectively. Also, the current parent state node is set, which determines the current state name scope.

F3.2.3.2.5 Starting selection of transitions

When the selection of transition starts, several initializations are made: the input port is "frozen", meaning that its state at the beginning of the selection is the basis for this selection cycle. This does not prevent signal instances to arrive while the selection is active; however, these signals will not be considered before the next selection cycle. Furthermore, the selection is switched to checking priority signals.

```
SELECTTRANSITIONSTARTPHASE ≡

if Self.currentStartNodes ≠ Ø then

Self.stateNodeChecked := undefined

Self.agentMode3 := selectStartTransition

elseif Self.currentExitStateNodes ≠ Ø then

Self.stateNodeChecked := undefined

Self.agentMode3 := selectExitTransition

elseif Self.currentConnector ≠ undefined then

Self.agentMode3 := selectFreeAction

else

Self.inputPortChecked := Self.inport.queue

Self.agentMode3 := selectPriorityInput

Self.agentMode4 := startPhase

endif
```

F3.2.3.2.6 Start transition selection

Selection of a start transition is performed by checking, for all current start nodes, whether a start transition can be selected.

```
SELECTSTARTTRANSITION \equiv
   if Self.stateNodeChecked = undefined then
      let snwen = take(Self.currentStartNodes) in
          if snwen \neq undefined then
              Self.currentStartNodes := Self.currentStartNodes \ {snwen}
              Self.startNodeChecked := snwen
              Self.stateNodeChecked := snwen.s-STATENODE
          endif
       endlet
   else
       let t = take(\{tr \in Self.stateNodeChecked.startTransitions:
          tr.s-STATEENTRYPOINT = Self.startNodeChecked.s-implicit}) in
          if t \neq undefined then
              STARTTRANSITIONFOUND(t, Self.startNodeChecked.s-STATENODE)
          else
              Self.stateNodeChecked :=
                 take(\{sn1 \in Self.stateNodesToBeChecked:
                        directlyInheritsFrom(Self.stateNodeChecked,sn1)})
          endif
       endlet
   endif
```

Start transitions are associated directly with the refined node, and are distinguished by their state entry point.

F3.2.3.2.7 Exit transition selection

```
SELECTEXITTRANSITION ≡ let snwex = take(Self.currentExitStateNodes) in
```

```
if Self.stateNodeChecked = undefined then
       if snwex \neq undefined then
          Self.currentExitStateNodes := Self.currentExitStateNodes \ {snwex}
          Self.exitNodeChecked := snwex
          Self.stateNodeChecked := snwex.s-STATENODE
       endif
else
   let t = take(\{tr \in Self.stateNodeChecked.stateTransitions.exitTransitions:
       tr.s-STATEEXITPOINT = Self.exitNodeChecked.s-STATEEXITPOINT}) in
       if t \neq undefined then
          EXITTRANSITIONFOUND(t,snwex.s-STATENODE)
       else
          Self.stateNodeChecked :=
              take(\{sn1 \in Self.stateNodesToBeChecked:
                    directlyInheritsFrom(Self.stateNodeChecked,sn1)})
       endif
   endlet
endif
endlet
```

Exit transitions are associated with the containing node, and are distinguished by their state exit point.

F3.2.3.2.8 Free action selection

Free actions are associated directly with the refined node, and are distinguished by their connector name.

F3.2.3.2.9 Priority input selection

Selection of a priority input is performed by checking, for each signal instance of the agent's input port, all current state nodes. Inheritance is taken into account by checking, for each state node, the inherited state nodes.

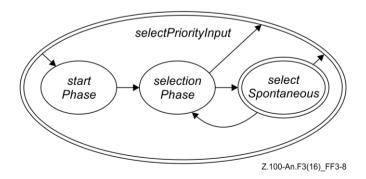


Figure F3-8 – Activity phases of SDL-2010 agents: selecting priority inputs (level 4)

The selection of a priority input consists of the sub-phases (*agentMode4*) shown in the diagram. At any time during the selection phase, an attempt to select a spontaneous signal may be made, depending on the value of the monitored predicate *Self.spontaneous*.

```
SELECTPRIORITYINPUT ≡

if Self.agentMode4 = startPhase then

SELPRIORITYINPUTSTARTPHASE

elseif Self.agentMode4 = selectionPhase then

SELPRIORITYINPUTSELECTIONPHASE

elseif Self.agentMode4 = selectSpontaneous then

SELECTSPONTANEOUS

endif
```

This ASM macro defines the upper level control structure of the priority input selection. Depending on the agent mode *agentMode4*, further action is defined in the corresponding ASM macro. This control structure is part of the previous state diagram.

```
SELPRIORITYINPUTSTARTPHASE ≡

if Self.inputPortChecked ≠ empty then

Self.signalChecked := Self.inputPortChecked.head

Self.SignalSaved := false

Self.stateNodesToBeChecked := collectCurrentSubStates(Self.topStateNode)

Self.stateNodeChecked := undefined

Self.agentMode4 := selectionPhase

else

Self.agentMode3 := selectContinuous

Self.agentMode4 := startPhase

RETURNEXECRIGHT

endif
```

When the selection starts, it is checked whether the input port carries signals. If so, several initializations are made: the first signal instance to be checked is determined, the state nodes to be checked are set, and the selection is activated. If the input port is empty, the selection of continuous signals is triggered.

```
SELPRIORITYINPUTSELECTIONPHASE =
   if Self.stateNodeChecked = undefined then
       NEXTSTATENODETOBECHECKED
   elseif Self.spontaneous then
       Self.agentMode4 := selectSpontaneous
       Self.agentMode5 := selectionPhase
   else
      let t = take(\{tr \in Self.stateNodeChecked.stateTransitions.priorityInputTransitions:
          tr.s-SIGNAL = Self.signalChecked.signalType}) in
          if t \neq undefined then
             Self.currentSignalInst := Self.signalChecked
             Self.sender := Self.signalChecked.signalSender
             Delete(Self.signalChecked, Self.inport)
             TRANSITIONFOUND(t)
             Self.stateNodeChecked := undefined
          endif
       endlet
   endif
   where
       NEXTSTATENODETOBECHECKED =
          if Self.stateNodesToBeChecked \neq \emptyset \land \neg Self.SignalSaved then
             SELECTNEXTSTATENODE
          else
```

```
NEXTSIGNALTOBECHECKED
          Self.stateNodesToBeChecked := collectCurrentSubStates(Self.topStateNode)
          Self.stateNodeChecked := undefined
       endif
   SELECTNEXTSTATENODE ≡
       let sn = Self.stateNodesToBeChecked.selectNextStateNode in
          if sn = undefined then
              UNDEFINEDBEHAVIOUR
          elseif sn.stateNodeKind = procedureNode then
              Self.stateNodesToBeChecked := Self.stateNodesToBeChecked \
                  collectCurrentSubStates(sn.getPreviousStatePartition)
              // only state partitions of the state machine to be considered here
          elseif sn.stateNodeKind = statePartition then
              Self.stateNodesToBeChecked := Self.stateNodesToBeChecked \setminus \{sn\}
          elseif sn.stateNodeKind = stateNode then
              let curSigId: Identifier = Self.signalChecked.signalType in
                 Self.stateNodeChecked := sn
                 Self.stateNodesToBeChecked := Self.stateNodesToBeChecked \setminus \{sn\}
                 Self.transitionsToBeChecked :=
                     \{t \in sn.stateTransitions.inputTransitions: t.s-SIGNAL = curSigId\}
                 if Self.signalChecked.signalType <math>\in
                     sn.stateAS1.s-Save-signalset.s-Signal-identifier-set then
                        Self.SignalSaved := true
                 endif
              endlet
          endif
       endlet
   NEXTSIGNALTOBECHECKED ≡
       let si = nextSignal(Self.signalChecked, Self.inputPortChecked) in
          if si \neq undefined then
              Self.signalChecked := si
              Self.SignalSaved := false
          else
              Self.agentMode3 := selectInput
              Self.agentMode4 := startPhase
              RETURNEXECRIGHT
          endif
       endlet
endwhere
```

For a given signal instance in the input port, all current state nodes of the agent are checked in an arbitrary order, beginning, for each state partition, with the innermost state node. The latter reflects the priority among conflicting transitions. Furthermore, when a particular state node is being checked, the inherited state nodes are checked next, i.e., inheritance is taken into account at execution time and not handled by transformations. As a redefinition takes precedence over the redefined transition, the inherited nodes are to be checked only if the current signal instance is neither saved nor consumed in the current state.

If the given signal instance is not a priority input in the current states of the agent, the next signal instance of the input port is checked. This is repeated until either all signals have been checked, or a priority input has been found. In the former case, the selection of an input transition is triggered.

F3.2.3.2.10 Input selection

Selection of an input is performed by checking, for each signal instance of the agent's input port, all current state nodes until a signal instance satisfying certain conditions is found. If no such signal instance is found, the selection of a continuous signal is triggered.

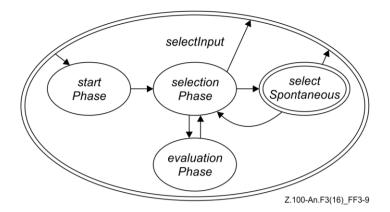


Figure F3-9 – Activity phases of SDL-2010 agents: selecting inputs (level 4)

The selection of an ordinary input consists of the sub-phases shown in the state diagram. In comparison to the selection of a priority input, an evaluation phase is added. This phase is entered when a provided expression has to be evaluated. At any time during the selection phase, an attempt to select a spontaneous signal may be made, depending on the value of the monitored predicate *Self.spontaneous*.

```
SELECTINPUT =

if Self.agentMode4 = startPhase then

SELINPUTSTARTPHASE

elseif Self.agentMode4 = selectionPhase then

SELINPUTSELECTIONPHASE

elseif Self.agentMode4 = evaluationPhase then

SELINPUTEVALUATIONPHASE

elseif Self.agentMode4 = selectSpontaneous then

SELECTSPONTANEOUS

endif
```

This ASM macro defines the upper level control structure of the input selection. Depending on the agent mode *agentMode3*, further action is defined in the corresponding ASM macro. This control structure is part of the previous state diagram.

```
SELINPUTSTARTPHASE ≡

if Self.inputPortChecked ≠ empty then

Self.signalChecked := Self.inputPortChecked.head

Self.SignalSaved := false

Self.stateNodesToBeChecked := collectCurrentSubStates(Self.topStateNode)

Self.stateNodeChecked := undefined

Self.transitionsToBeChecked := ∅

Self.agentMode4 := selectionPhase

else

Self.agentMode3 := selectContinuous

Self.agentMode4 := startPhase

RETURNEXECRIGHT

endif
```

When the selection starts, it is checked whether the input port contains signals. If so, several initializations are made: the first signal instance to be checked is determined, the state nodes to be checked are set, the transitions to be checked are reset, and the selection is activated. If the input port is empty, the selection of a continuous signal is triggered.

```
SELINPUTSELECTIONPHASE ≡

if Self.stateNodeChecked = undefined then

NEXTSTATENODETOBECHECKED1

elseif Self.spontaneous then
```

```
Self.agentMode4 := selectSpontaneous
   Self.agentMode5 := selectionPhase
elseif Self.transitionsToBeChecked \neq \emptyset then
   choose t: t \in Self.transitionsToBeChecked
       Self.transitionsToBeChecked := Self.transitionsToBeChecked \setminus \{t\}
       if t.s-LABEL \neq undefined then
          EVALUATEENABLINGCONDITION(t)
       else
          Self.currentSignalInst := Self.signalChecked
          Self.sender := Self.signalChecked.signalSender
          Delete(Self.signalChecked,Self.inport)
          TransitionFound(t)
       endif
   endchoose
else
   Self.stateNodeChecked := undefined
endif
where
   EVALUATEENABLINGCONDITION(t:SEMTRANSITION) =
       Self.transitionChecked := t
       Self.currentStateId := Self.stateNodeChecked.parentStateNode.stateId
       Self.currentLabel := t.s-Label
       Self.agentMode4 := evaluationPhase
   NEXTSTATENODETOBECHECKED1 =
       if Self.stateNodesToBeChecked \neq \emptyset \land \neg Self.SignalSaved then
          SELECTNEXTSTATENODE1
       else
                                                     // implicit transition
          if \neg Self.SignalSaved then
              Delete(Self.signalChecked,Self.inport)
          NEXTSIGNALTOBECHECKED1
          Self.stateNodesToBeChecked := collectCurrentSubStates(Self.topStateNode)
          Self.stateNodeChecked := undefined
       endif
   SELECTNEXTSTATENODE1 =
       let sn = Self.stateNodesToBeChecked.selectNextStateNode in
          if sn = undefined then
              UNDEFINEDBEHAVIOUR
          elseif sn.stateNodeKind = procedureNode then
              Self.stateNodesToBeChecked := Self.stateNodesToBeChecked \
                  collectCurrentSubStates(sn.getPreviousStatePartition)
              // only state partitions of the state machine to be considered here
          elseif sn.stateNodeKind = statePartition then
              Self.stateNodesToBeChecked := Self.stateNodesToBeChecked \setminus \{sn\}
          elseif sn.stateNodeKind = stateNode then
              Self.stateNodeChecked := sn
              Self.stateNodesToBeChecked := Self.stateNodesToBeChecked \setminus \{sn\}
              Self.transitionsToBeChecked := \{t \in sn.stateTransitions.inputTransitions:
                 t.s-SIGNAL = Self.signalChecked.signalType}
              if Self.signalChecked.signalType \in
                 sn.stateAS1.s-Save-signalset.s-Signal-identifier-set then
                  Self.SignalSaved := true
              endif
          endif
       endlet
   NEXTSIGNALTOBECHECKED1 =
       let si = nextSignal(Self.signalChecked,Self.inputPortChecked) in
```

For a given signal instance in the input port, all current state nodes of the agent are checked in an arbitrary order, beginning, for each state partition, with the innermost state node. The latter reflects the priority among conflicting transitions. Furthermore, when a particular state node is being checked, the inherited state nodes are checked next, i.e., inheritance is taken into account at execution time and not handled by transformations. As a redefinition takes precedence over the redefined transition, the inherited nodes are to be checked only if the current signal instance is neither saved nor consumed in the current state.

If the given signal instance is saved in the current states of the agent, the next signal instance of the input port is checked. This is repeated until either all signals have been checked, or an input has been selected. In the former case, the selection of a continuous signal is triggered.

```
 \begin{split} \textbf{SELINPUTEVALUATIONPHASE} &\equiv \\ \textbf{if } \textit{Self.currentLabel} \neq \textit{undefined then} \\ \textbf{choose } b : b \in \textit{behaviour} \land \textit{b.s-Label} = \textit{Self.currentLabel} \\ & \text{EVAL}(\textit{b.s-ACTION}) \\ \textbf{endchoose} \\ \textbf{elseif } \textit{semvalueBool}(\textit{value}(\textit{Self.transitionChecked.s-Label,Self})) \textbf{ then} \\ & \textit{Self.currentSignalInst} := \textit{Self.signalChecked} \\ & \textit{Self.sender} := \textit{Self.signalChecked.signalSender} \\ & \text{Delete}(\textit{Self.signalChecked,Self.inport}) \\ & \text{TransitionFound}(\textit{Self.transitionChecked}) \\ \textbf{else} \\ & \textit{Self.agentMode4} := \textit{selectionPhase} \\ \textbf{endif} \end{aligned}
```

If an input transition has a provided expression, this expression has to be evaluated before continuing with the selection. As this evaluation consists of several actions in general, another agent mode, *evaluationPhase*, is entered. After completion of the evaluation, either the considered input signal is consumed, or the selection continues.

F3.2.3.2.11 Continuous signal selection

Selection of an input is performed by checking, for each signal instance of the agent's input port, all current state nodes until a signal instance satisfying certain conditions is found. If no such signal instance is found, this cycle of transition selection ends, and another cycle is started.

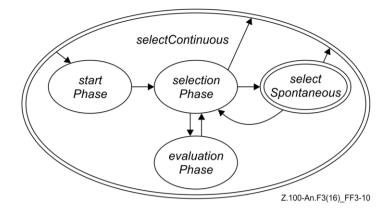


Figure F3-10 – Activity phases of SDL-2010 agents: selecting continuous signals (level 4)

The selection of a continuous signal consists of the sub-phases shown in the state diagram. The control is identical to the selection of an ordinary input.

```
SELECTCONTINUOUS ≡

if Self.agentMode4 = startPhase then

SELCONTINUOUSSTARTPHASE

elseif Self.agentMode4 = selectionPhase then

SELCONTINUOUSSELECTIONPHASE

elseif Self.agentMode4 = evaluationPhase then

SELCONTINUOUSEVALUATIONPHASE

elseif Self.agentMode4 = selectSpontaneous then

SELECTSPONTANEOUS

endif
```

This ASM macro defines the upper level control structure of the continuous signal selection. Depending on the agent mode *agentMode4*, further action is defined in the corresponding ASM macro. This control structure is part of the previous state diagram.

```
SelContinuousStartPhase \equiv \\ Self.stateNodesToBeChecked := collectCurrentSubStates(Self.topStateNode) \\ Self.stateNodeChecked := undefined \\ Self.transitionsToBeChecked := \varnothing \\ Self.agentMode4 := selectionPhase \\ \\
```

When the selection starts, several initializations are made: the state nodes to be checked are set, the transitions to be checked are reset, and the selection is activated.

```
SELCONTINUOUSSELECTIONPHASE ≡
   if Self.stateNodeChecked = undefined then
      NEXTSTATENODETOBECHECKED2
   elseif Self.spontaneous then
      Self.agentMode4 := selectSpontaneous
      Self.agentMode5 := selectionPhase
      let t = selectContinuousSignal(Self.transitionsToBeChecked, Self.continuousPriorities) in
          if t \neq undefined then
             Self.transitionsToBeChecked := Self.transitionsToBeChecked \setminus \{t\}
             if t.s-LABEL \neq undefined then
                 EVALUATEENABLINGCONDITION1(t)
             else
                 TransitionFound(t)
             endif
          else
             NEXTSTATENODETOBECHECKED2
          endif
```

endlet endif

where

```
EVALUATEENABLINGCONDITION 1(t:SemTransition) =
       Self.transitionChecked := t
       Self.currentStateId := Self.stateNodeChecked.parentStateNode.stateId
       Self.currentLabel := t.s-LABEL
       Self.agentMode4 := evaluationPhase
   NEXTSTATENODETOBECHECKED2 =
       if Self.stateNodesToBeChecked \neq \emptyset then
          if Self.stateNodeChecked = undefined then
              SELECTNEXTSTATENODE2
              CHECKFORINHERITEDSTATENODES
          endif
       else
          Self.agentMode3 := startSelection
          RETURNEXECRIGHT
       endif
   SELECTNEXTSTATENODE2 ≡
       let sn = Self.stateNodesToBeChecked.selectNextStateNode in
          if sn = undefined then
              UNDEFINEDBEHAVIOUR
          elseif sn.stateNodeKind = procedureNode then
              Self.stateNodesToBeChecked := Self.stateNodesToBeChecked \
                 collectCurrentSubStates(sn.getPreviousStatePartition)
              // only state partitions of the state machine to be considered here
          elseif sn.stateNodeKind = statePartition then
              Self.stateNodesToBeChecked := Self.stateNodesToBeChecked \setminus \{sn\}
          elseif sn.stateNodeKind = stateNode then
              Self.stateNodeChecked := sn
              Self.stateNodesToBeChecked := Self.stateNodesToBeChecked \setminus \{sn\}
              Self.transitionsToBeChecked := sn.stateTransitions.continuousSignalTransitions
              Self.continuousPriorities := \emptyset
          endif
       endlet
   CHECKFORINHERITEDSTATENODES ≡
       let sn = Self.stateNodeChecked in
          let sn1 = selectInheritedStateNode(sn, Self.stateNodesToBeChecked) in
              if sn1 \neq undefined then
                 Self.stateNodesToBeChecked := Self.stateNodesToBeChecked \setminus \{sn1\}
                 Self.stateNodeChecked := sn1
                 Self.transitionsToBeChecked :=
                     sn1.stateTransitions.continuousSignalTransitions
                 Self.continuousPriorities := Self.continuousPriorities \cup
                     \{ t.s-NAT \mid t \in sn.stateTransitions.continuousSignalTransitions \}
              else
                 Self.stateNodeChecked := undefined
              endif
          endlet
       endlet
endwhere
```

All current state nodes of the agent are checked in an arbitrary order, beginning, for each state partition, with the innermost state node. The latter reflects the priority among conflicting transitions. Furthermore, when a particular state node is being checked, the inherited state nodes are checked.

Finally, redefined transitions take precedence over conflicting inherited transitions also in case of continuous signals. If no continuous signal is found, another cycle of the transition selection is started.

```
 \begin{split} \textbf{SELCONTINUOUSEVALUATIONPHASE} &\equiv \\ \textbf{if } \textit{Self.currentLabel} \neq \textit{undefined then} \\ \textbf{choose } b : b \in \textit{behaviour} \land \textit{b.s-Label} = \textit{Self.currentLabel} \\ \textbf{EVAL}(\textit{b.s-ACTION}) \\ \textbf{endchoose} \\ \textbf{elseif } \textit{semvalueBool}(\textit{value}(\textit{Self.transitionChecked.s-Label,Self})) \textbf{ then} \\ \textbf{TransitionFound}(\textit{Self.transitionChecked}) \\ \textbf{else} \\ \textit{Self.agentMode4} := \textit{selectionPhase} \\ \textbf{endif} \end{aligned}
```

For each continuous signal, the continuous expression has to be evaluated. As this evaluation consists of several actions in general, another agent mode, *evaluationPhase*, is entered. After completion of the evaluation, either the considered continuous signal is consumed, or the selection continues.

F3.2.3.2.12 Spontaneous transition selection

Selection of a spontaneous transition is performed by checking, at any time during the selection process, a single spontaneous transition.

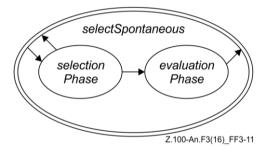


Figure F3-11 – Activity phases of SDL-2010 agents: selecting spontaneous transitions (level 5)

Since any time the agent mode *selectSpontaneous* is entered, only one spontaneous transition is checked, there are only two sub-modes (*agentMode5*), as shown in the diagram.

```
SELECTSPONTANEOUS ≡

if Self.agentMode5 = selectionPhase then

SELSPONTANEOUSSELECTIONPHASE

elseif Self.agentMode5 = evaluationPhase then

SELSPONTANEOUSEVALUATIONPHASE

endif
```

This ASM macro defines the upper level control structure of the spontaneous transition selection. Depending on the agent mode agent Mode 5, further action is defined in the corresponding ASM macro. This control structure is part of the previous state diagram.

```
SELSPONTANEOUSSELECTIONPHASE \equiv

if Self.stateNodeChecked.stateTransitions.spontaneousTransitions \neq \emptyset then

choose t: t \in Self.stateNodeChecked.stateTransitions.spontaneousTransitions

if t.s-LABEL \neq undefined then

EVALUATEENABLINGCONDITION2(t)

else

Self.sender := Self.selfPid

TRANSITIONFOUND(t)

endif

endchoose

else

Self.agentMode4 := selectionPhase
```

endif

where

```
EVALUATEENABLINGCONDITION2(t:SEMTRANSITION) =
Self.transitionChecked := t
Self.currentStateId := Self.stateNodeChecked.parentStateNode.stateId
Self.currentLabel := t.s-LABEL
Self.agentMode5 := evaluationPhase
endwhere
```

For a given state node, an arbitrary spontaneous transition is selected, and it is checked whether this transition is fireable.

```
SELSPONTANEOUSEVALUATIONPHASE \equiv

if Self.currentLabel \neq undefined then

choose b: b \in behaviour \land b.s-Label = Self.currentLabel

EVAL(b.s-ACTION)

endchoose

elseif semvalueBool(value(Self.transitionChecked.s-Label,Self)) then

Self.sender := Self.selfPid

TransitionFound(Self.transitionChecked)

else

Self.agentMode4 := selectionPhase

endif
```

If a spontaneous transition has a provided expression, this expression has to be evaluated before continuing with the selection. As this evaluation consists of several actions in general, another agent mode, *evaluationPhase*, is entered. After completion of the evaluation, either the considered spontaneous transition is selected, or the selection of priority input, input or continuous signals is resumed.

F3.2.3.2.13 Transition firing

The firing of a transition is decomposed into the firing of individual actions, which may in turn consist of a sequence of steps. At the beginning of a transition, the current state node is left; at the end, either a state node is entered, or a termination takes place.

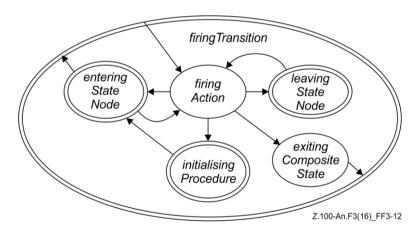


Figure F3-12 – Activity phases of SDL-2010 agents: firing transitions (level 3)

```
FIRETRANSITION ≡

if Self.agentMode3 = firingAction then

FIREACTION

elseif Self.agentMode3 = leavingStateNode then

LEAVESTATENODES

elseif Self.agentMode3 = enteringStateNode then

ENTERSTATENODES
```

Firing of a transition consists of firing a sequence of actions. Once started, transitions are completely executed.

F3.2.3.2.14 Firing of actions

```
FIREACTION ≡

if Self.currentLabel ≠ undefined then

choose b: b ∈ behaviour ∧ b.s-LABEL = Self.currentLabel

EVAL(b.s-ACTION)

endchoose

else

Self.agentMode2 := selectingTransition

Self.agentMode3 := startSelection

RETURNEXECRIGHT

endif
```

Firing of actions is defined by the selection and evaluation of the corresponding SAM primitives. Once started, the firing of actions continues until either a transition is completed (i.e., the current label has the value *undefined*) or until the agent mode is changed during the evaluation of a primitive. This is, for instance, the case when a state node is entered. The function *currentLabel* uniquely identifies a behaviour primitive.

F3.2.3.2.15 Entering of state nodes

```
ENTERSTATENODES ≡

if Self.agentMode4 = startPhase then

ENTERSTATENODESSTARTPHASE

elseif Self.agentMode4 = enterPhase then

ENTERSTATENODESENTERPHASE

elseif Self.agentMode4 = enteringFinished then

ENTERSTATENODESENTERINGFINISHED

endif
```

State nodes are entered when the execution of an agent starts, and possibly when a next state action is executed. When this phase is started, a single state node with an entry point has already been selected. Depending on the structure of the hierarchical graph, further state nodes to be entered may be encountered when this single state node is entered.

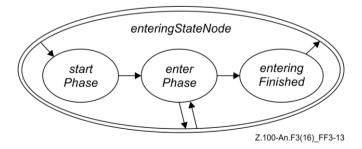


Figure F3-13 – Activity phases of SDL-2010 agents: entering state node (level 4)

```
ENTERSTATENODESSTARTPHASE = Self.agentMode4 := enterPhase
```

At the beginning of this phase, the set of entered state nodes is initialized. This set is updated every time another state node is entered, and evaluated at the end of the phase to determine the set of current state nodes of the agent.

```
ENTERSTATENODESENTERPHASE ≡
   if Self.stateNodesToBeEntered \neq \emptyset then
       choose snwen: snwen \in Self.stateNodesToBeEntered
          snwen.s-STATENODE.currentSubStates := <math>\emptyset
          snwen.s-STATENODE.currentExitPoints := <math>\emptyset
          snwen.s-STATENODE.previousSubStates := <math>\emptyset
          if snwen.s-STATENODE.parentStateNode ≠ undefined then
              snwen.s-StateNode.parentStateNode.currentSubStates :=
                 snwen.s-STATENODE.parentStateNode.currentSubStates \cup \{snwen.s-STATENODE\}
          endif
          if snwen.s-STATENODE.stateNodeRefinement = undefined then
              REFINEMENTUNDEF(snwen)
          elseif snwen.s-STATENODE.stateNodeRefinement = stateAggregationNode then
              REFINEMENTSTATEAGGRNODE(snwen)
          elseif snwen.s-STATENODE.stateNodeRefinement = compositeStateGraph then
              REFINEMENTCOMPSTATENODE(snwen)
          endif
       endchoose
   else
       Self.agentMode4 := enteringFinished
   endif
where
   REFINEMENTUNDEF(snwen:STATENODEWITHENTRYPOINT) =
       let sn:[STATENODE] =
              take(\{sn1 \in STATENODE: directlyInheritsFrom(snwen.s-STATENODE,sn1)\}) in
          if sn \neq undefined then
              // refinement possibly inherited
              Self.stateNodesToBeEntered := Self.stateNodesToBeEntered \setminus \{snwen\} \cup \{snwen\} 
                  {mk-STATENODEWITHENTRYPOINT(sn,
                 snwen.s-implicit)}
          else
              Self.stateNodesToBeEntered := Self.stateNodesToBeEntered \ {snwen}
          endif
       endlet
   REFINEMENTSTATEAGGRNODE(snwen:STATENODEWITHENTRYPOINT) =
       if snwen.s-implicit = HISTORY then
          Self.stateNodesToBeEntered := Self.stateNodesToBeEntered \setminus \{snwen\} \cup \{snwen\} 
              { mk-STATENODEWITHENTRYPOINT(s, HISTORY) |
                     s \in snwen.s-STATENODE.previousSubStates }
       else
          Self.stateNodesToBeEntered := Self.stateNodesToBeEntered \setminus \{snwen\} \cup \{snwen\} 
              { mk-STATENODEWITHENTRYPOINT(sp,
              entryConnection(snwen.s-implicit, sp)) |
              sp \in snwen.s-STATENODE.statePartitionSet}
       endif
       let cstd: Composite-state-type-definition =
              snwen.s-StateNode. stateDefinitionAS1 in
          let aggr: State-aggregation-node = cstd.s-implicit in
          if aggr.s-Entry-procedure-definition \neq undefined then
              CREATEPROCEDURE(aggr.s-Entry-procedure-definition, undefined,
                 undefined)
          endif
       endlet
   REFINEMENTCOMPSTATENODE(snwen:STATENODEWITHENTRYPOINT) \equiv
       Self.stateNodesToBeEntered := Self.stateNodesToBeEntered \setminus \{snwen\}
       let cstd: Composite-state-type-definition = snwen.s-STATENODE.stateDefinitionAS1 in
          let comp: Composite-state-graph = cstd.s-implicit in
```

Entering of state nodes continues until the set *stateNodesToBeEntered* is empty. A distinction is made between state nodes with and without a refinement. If there is a refinement into a state aggregation node, then the entry procedure of that node is to be executed, and all state partitions are to be entered. If there is a refinement into a composite state graph, then a start transition has to be selected and executed, which determines a substate to be entered. Finally, if the state node is not refined, it may be belong to a composite state with a state type inheriting from another state type, where it is refined.

```
ENTERSTATENODESENTERINGFINISHED =
Self.agentMode2 := selectingTransition
Self.agentMode3 := startSelection
RETURNEXECRIGHT
```

When the set *stateNodesToBeEntered* is empty, the transition selection is activated by setting the agent modes accordingly.

F3.2.3.2.16 Leaving of state nodes

```
LEAVESTATENODES ≡

if Self.agentMode4 = leavePhase then

LEAVESTATENODESLEAVEPHASE

elseif Self.agentMode4 = leavingFinished then

LEAVESTATENODESLEAVINGFINISHED

endif
```

State nodes are left when transitions are fired. The set of state nodes to be left has already been determined when this rule macro is applied.

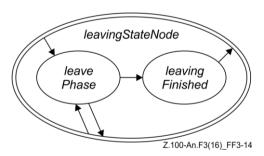


Figure F3-14 – Activity phases of SDL-2010 agents: leaving state node (level 4)

```
LEAVESTATENODESLEAVEPHASE \equiv

let sn = Self.stateNodesToBeLeft.selectNextStateNode in

if sn = undefined then

Self.agentMode4 := leavingFinished

else

Self.stateNodesToBeLeft := Self.stateNodesToBeLeft \setminus \{sn\}

sn.parentStateNode.currentSubStates := sn.parentStateNode.currentSubStates \setminus \{sn\}

sn.parentStateNode.previousSubStates := sn.parentStateNode.previousSubStates \cup \{sn\}

if sn.stateNodeRefinement = compositeStateGraph then
```

```
let cstd : Composite-state-type-definition =
              sn.stateAS1.s-Composite-state-type-identifier.idToNodeAS1 in
          let comp : Composite-state-graph = cstd.s-implicit in
              if comp.s-Exit-procedure-definition \neq undefined then
                 CREATEPROCEDURE(comp.s-Exit-procedure-definition,undefined,
                     undefined)
              endif
          endlet
       elseif sn.stateNodeRefinement = stateAggregationNode then
          let cstd: Composite-state-type-definition =
              sn.stateAS1.s-Composite-state-type-identifier.idToNodeAS1 in
          let aggr: State-aggregation-node = cstd.s-implicit in
              if aggr.s-Exit-procedure-definition \neq undefined then
                 CREATEPROCEDURE(aggr.s-Exit-procedure-definition, undefined,
                     undefined)
              endif
          endlet
       endif
   endif
endlet
```

In the leave phase, state nodes that have been collected are left, from bottom to top, with possible synchronization at state aggregation nodes. If defined, exit procedures are executed.

```
LEAVESTATENODESLEAVINGFINISHED ≡

if Self.stateNodeToBeExited ≠ undefined then

Self.currentExitStateNodes := {Self.stateNodeToBeExited}

Self.stateNodeToBeExited := undefined

Self.agentMode3 := exitingCompositeState

else

Self.agentMode3 := firingAction

Self.currentLabel := Self.continueLabel

Self.continueLabel := undefined

endif
```

When the leaving of a state node has been completed, either the exiting of a state node or firing of the current transition has to be continued.

F3.2.3.2.17 Exiting of composite states

```
EXITCOMPOSITESTATE ≡
       if Self.stateNodeToBeExited ≠ undefined then
          let sn = Self.stateNodeToBeExited.s-STATENODE in
              if sn.stateNodeKind = stateNode then
                 Self.currentExitStateNodes := {Self.stateNodeToBeExited}
                 Self.stateNodeToBeExited := undefined
                 Self.agentMode2 := selectingTransition
                 Self.agentMode3 := startPhase
              elseif sn.stateNodeKind = statePartition then
                 sn.parentStateNode.currentExitPoints := sn.parentStateNode.currentExitPoints
                     ○ {Self.stateNodeToBeExited.s-STATEEXITPOINT}
                 Self.stateNodesToBeLeft := \{sn\}
                 Self.agentMode3 := leavingStateNode
                 Self.agentMode4 := leavePhase
              endif
          endlet
       elseif Self.currentExitStateNodes \neq \emptyset then
          let snwex = take(Self.currentExitStateNodes) in
              let sn = snwex.s-STATENODE in
                 if sn.parentStateNode.currentSubStates = \emptyset then
                     let ep = take(sn.parentStateNode.currentExitPoints) in
                        Self.stateNodeToBeExited := mk-STATENODEWITHEXITPOINT(
```

```
sn.parentStateNode, exitConnection(ep,sn))

Self.currentExitStateNodes := ∅

endlet

else

Self.currentExitStateNodes := ∅

Self.agentMode2 := selectingTransition

Self.agentMode3 := startPhase

endlet

endlet

endlet

endlet
```

F3.2.3.2.18 Stopping agent execution

An agent ceases to exist as soon as all contained agents have been removed.

```
STOPPHASE \equiv

if \forall sas \in SDLAGENTSET: (sas.owner = Self \Rightarrow \neg \exists sa \in SDLAGENT: sa.owner = sas) then REMOVEALLAGENTSETS(Self)

REMOVEAGENT(Self)

endif
```

F3.2.3.3 Interface between execution and compilation

The execution of agents requires certain behaviour parts (called "compilation units") to be treated during compilation. Compilation units are sequences of actions of an agent that, once started, are executed without being interleaved by other actions of this agent or an agent belonging to the same set of nested agents:

- (Regular) transitions: Each transition starts with the evaluation of input parameters (if any), followed by an action "leaveStateNode", followed by *Transition* as defined in the abstract syntax. If the terminator of the transition is a *Nextstate-node*, the transition ends with an action "enterStateNode".
- Start transitions (*Named-start-node*, *State-start-node*, *Procedure-start-node*): These are associated with the containing state node.
- Exit transitions (*Named-return-node*): These are associated with the set of transitions of the containing state node.
- Expressions: During the selection phase, enabling conditions and continuous signals have to be evaluated. In these cases, the evaluation of an expression is a compilation unit.

Each compilation unit has a start label. Once a start label is assigned to the function *currentLabel* of an agent, the sequence of actions that begins with this label – the evaluation of an expression or the firing of a transition – is sequentially executed. This means that whenever an action has been executed, the compilation determines the continue label such that the next action follows. The termination of this sequence is "signalled" by having the continue label set to *undefined* after the last action of the sequence.

During compilation, a function *uniqueLabel*: $DEFINITIONAS1 \times NAT \rightarrow LABEL$ associates unique labels with each node of the AST. The unique labels of nodes corresponding to compilation units are used as starting labels. Furthermore, labels are used to retrieve the result of the evaluation of expressions.

F3.3 Data semantics

F3.3.1 Predefined data

An operator is functional if it is predefined. The built-in procedures for structures and literals are treated as predefined.

functional(procedure: PROCEDURE, values: VALUE*): BOOLEAN = def

```
( procedure.identifier1.s-Qualifier.head \in Package-qualifier \land
         procedure.identifier1.s-Qualifier.head.s-Package-name.s-Token = "Predefined")
   ∨ isSpecialStructOp(procedure)
   ∨ isSpecialLiteralOp(procedure)
intype(procedure: PROCEDURE, name: Name): BOOLEAN =_{def}
   procedure.identifier1.s-Qualifier.last.s-Data-type-name = name
compute (procedure: PROCEDURE, values: VALUE*): VALUEOREXCEPTION = def
      if intype (procedure, IntegerType.s-Name) then computeInteger(procedure, values)
      elseif intype (procedure, BooleanType.s-Name) then computeBoolean(procedure, values)
      elseif intype (procedure, CharacterType.s-Name) then computeChar(procedure, values)
      elseif intype (procedure, RealType.s-Name) then computeReal(procedure, values)
      elseif intype (procedure, DurationType.s-Name) then computeDuration(procedure, values)
      elseif intype (procedure, TimeType.s-Name) then computeTime(procedure, values)
      elseif intype (procedure, StringType.s-Name) then computeString(procedure, values)
      elseif intype (procedure, ArrayType.s-Name) then computeArray(procedure, values)
      elseif intype (procedure, PowersetType.s-Name) then computePowerset(procedure, values)
      elseif intype (procedure, BagType.s-Name) then computeBag(procedure, values)
      elseif isSpecialStructOp(procedure) then computeStruct(procedure, values)
      elseif isSpecialLiteralOp (procedure) then computeLiteral(procedure, values)
          raise(OutOfRange)
      endif
```

The *Token* domain consists of character strings. The function *emptyToken* is therefore an empty character string.

```
emptyToken: TOKEN =<sub>def</sub>
```

The function *definingSort* computes the scope in which an operator was defined.

```
definingSort(p: PROCEDURE): Identifier = def p.parentAS1.identifier1
```

The function *procName* computes the token of an operator.

```
procName(p: PROCEDURE): TOKEN = def
p.s-Operation-name.s-TOKEN
```

F3.3.1.1 Predefined Data Types, Exceptions and Boolean Operations

A set of functions refers to predefined *Data-type-definition* nodes from the package Predefined.

```
BooleanType: Identifier =_{def}
   mk-Identifier(<mk-Package-qualifier(mk-Name("Predefined"))>, mk-Name("Boolean"))
CharacterType: Identifier =_{def}
   mk-Identifier(<mk-Package-qualifier(mk-Name("Predefined"))>, mk-Name("Character"))
StringType: Identifier =_{def}
   mk-Identifier(<mk-Package-qualifier(mk-Name("Predefined"))>, mk-Name("String"))
IntegerType: Identifier = def
   mk-Identifier(<mk-Package-qualifier(mk-Name("Predefined"))>, mk-Name("Integer"))
RealType: Identifier =_{def}
   mk-Identifier(<mk-Package-qualifier(mk-Name("Predefined"))>, mk-Name("Real"))
ArrayType: Identifier =_{def}
   mk-Identifier(<mk-Package-qualifier(mk-Name("Predefined"))>, mk-Name("Array"))
PowersetType: Identifier =_{def}
   mk-Identifier(<mk-Package-qualifier(mk-Name("Predefined"))>, mk-Name("Powerset"))
DurationType: Identifier =_{def}
   mk-Identifier(<mk-Package-qualifier(mk-Name("Predefined"))>, mk-Name("Duration"))
TimeType: Identifier =_{def}
   mk-Identifier(<mk-Package-qualifier(mk-Name("Predefined"))>, mk-Name("Time"))
```

```
BagType: Identifier = def 

mk-Identifier(<mk-Package-qualifier(mk-Name("Predefined"))>, mk-Name("Bag"))
PidType: Identifier = def 

mk-Identifier(<mk-Package-qualifier(mk-Name("Predefined"))>, mk-Name("Pid"))
```

Furthermore, there are a number of predefined identifiers for exceptions.

```
OutOfRange: Identifier = def
   mk-Identifier(<mk-Package-qualifier(mk-Name("Predefined"))>, mk-Name("OutOfRange"))
InvalidReference: Identifier =_{def}
   mk-Identifier(<mk-Package-qualifier(mk-Name("Predefined"))>,mk-Name("InvalidReference"))
NoMatchingAnswer: Identifier =_{def}
   mk-Identifier(<mk-Package-qualifier(mk-Name("Predefined"))>,mk-Name("NoMatchingAnswer "))
UndefinedVariable: Identifier =_{def}
   mk-Identifier(<mk-Package-qualifier(mk-Name("Predefined"))>,mk-Name("UndefinedVariable"))
UndefinedField: Identifier =_{def}
   mk-Identifier(<mk-Package-qualifier(mk-Name("Predefined"))>, mk-Name("UndefinedField"))
InvalidIndex: Identifier =_{def}
   mk-Identifier(<mk-Package-qualifier(mk-Name("Predefined"))>, mk-Name("InvalidIndex"))
DivisionByZero: Identifier =_{def}
   mk-Identifier(<mk-Package-qualifier(mk-Name("Predefined"))>, mk-Name("DivisionByZero"))
EmptyException: Identifier =_{def}
   mk-Identifier(<mk-Package-qualifier(mk-Name("Predefined"))>, mk-Name("Empty"))
InvalidCall: Identifier =_{def}
   mk-Identifier(<mk-Package-qualifier(mk-Name("Predefined"))>, mk-Name("InvalidCall"))
InvalidSort: Identifier =_{def}
   mk-Identifier(<mk-Package-qualifier(mk-Name("Predefined"))>, mk-Name("InvalidSort"))
```

To raise an exception, the function *raise* is used. Each Predefined exception is an *Identifier* and is a member of the *Exception* domain (see clause F3.2.1.1.6). If *raise* is invoked the further behaviour of the system is not defined by SDL-2010.

```
raise(ex:Identifier): Identifier =_{def} UndefinedBehaviour
```

There are also the following predefined operation signatures:

```
sdlAnd: Static-operation-signature = def

mk-Operation-signature(mk-Name("and"),

< (BooleanType), (BooleanType)>, mk-Operation-result(BooleanType),

mk-Identifier(<mk-Package-qualifier(mk-Name("Predefined"))>, mk-Name("and")))

sdlOr: Static-operation-signature = def

mk-Operation-signature(mk-Name("or"),

< (BooleanType), (BooleanType)>, mk-Operation-result(BooleanType),

mk-Identifier(<mk-Package-qualifier(mk-Name("Predefined"))>, mk-Name("or")))

sdlTrue: Literal-signature = def

mk-Literal-signature (mk-Name("true"), mk-Result(BooleanType, PART), 0)
```

F3.3.1.2 Boolean

The function *computeBoolean* determines the value of an application of a Predefined Boolean operator.

```
SDLBOOLEAN = def BOOLEAN × Identifier

computeBoolean(procedure: PROCEDURE, values: VALUE*): VALUEOREXCEPTION = def

let restype = definingSort(procedure) in

case procedure.procName of

| "not" => mk-SDLBOOLEAN(¬ values.head.semvalueBool, restype)

| "and" => mk-SDLBOOLEAN(values.head.semvalueBool ∧ values.tail.head.semvalueBool, restype)

| "or" => mk-SDLBOOLEAN(values.head.semvalueBool ∨ values.tail.head.semvalueBool, restype)
```

```
|"xor" => \mathbf{mk}\text{-}SDLBoolean(\neg (values.\ head.semvalueBool \Leftrightarrow values.tail.head.semvalueBool)}, \\ restype) \\ |"=>" => \mathbf{mk}\text{-}SDLBoolean(values.head.semvalueBool \Rightarrow values.tail.head.semvalueBool,} \\ restype) \\ \mathbf{endcase} \\ \mathbf{endlet}
```

 $semvalueBool(v:SDLBOOLEAN): BOOLEAN =_{def} v.s-BOOLEAN$

F3.3.1.3 Integer

```
SDLINTEGER =_{def} NAT \times Identifier
semvalueInt(v:SDLINTEGER): NAT=def v.s-NAT
computeInteger(procedure: PROCEDURE, values: VALUE*): VALUEOREXCEPTION = def
   let restype = definingSort(procedure) in
   if procedure \in Literal-signature then
       integerLiteral(0,procedure.procName, restype)
   elseif procedure.procName = "-" <math>\land values.length = 1 then
       mk-SDLINTEGER(0 - values.head.semvalueInt, restype)
   elseif procedure.procName ∈ {"+", "-", "*", "/", "mod", "rem", "<", ">", "<=", ">=", "power"}
   then
      let val1 = values[1]. semvalueInt, val2 = values[2]. semvalueInt in
          case procedure.procName of
          | "+" => mk-SDLINTEGER (val1+val2, restype)
           "-"=> mk-SDLINTEGER (val1 – val2, restype)
           "*"=> mk-SDLINTEGER (val1 * val2, restype)
          .
| "/"=>
             if val2 = 0 then
                 raise(DivisionByZero)
             else
                  mk-SDLINTEGER (intDiv(val1,val2), restype)
             endif
          | "mod"=>
             if val2 = 0 then
                 raise(DivisionByZero)
                 mk-SDLINTEGER (intMod(val1,val2), restype)
             endif
          | "rem"=>
             if val2 = 0 then
                 raise(DivisionByZero)
             else
                 mk-SDLINTEGER (intRem(val1,val2), restype)
          | "power"=> mk-SDLINTEGER (intPower(val1,val2), restype)
           "<" => mk-SDLBOOLEAN(val1 < val2, BooleanType)
           "<=" => mk-SDLBOOLEAN(val1 \le val2, BooleanType)
           ">" => mk-SDLBOOLEAN(val1 > val2, BooleanType)
          |">="=> mk-SDLBOOLEAN(val1 \ge val2, BooleanType)
          endcase
       endlet
      else raise(OutOfRange)
   endif
   endlet
```

The function *numberValue* determines the *NAT* associated with a single character in the range "0" to "9".

```
numberValue(c:TOKEN): NAT =_{def} case c of
```

```
| "0" => 0
| "1" => 1
| "2" => 2
| "3" => 3
| "4" => 4
| "5" => 5
| "6" => 6
| "7" => 7
| "8" => 8
| "9" => 9
endcase
```

The function *integerLiteral* returns the *SDLINTEGER* value for an integer literal.

```
integerLiteral(num: NAT, proc: TOKEN, type: Identifier): SDLINTEGER = def
if proc = emptyToken then
    mk-SDLINTEGER (num, type)
else
    integerLiteral(num*10 + numberValue(proc.head), proc.tail, type)
endif
```

The function *intDiv* returns the result of integer-dividing its arguments.

```
\begin{array}{lll} intDiv(a: NAT, b: NAT):NAT =_{\operatorname{def}} \\ & \textbf{if } a \geq 0 \wedge b > a \textbf{ then} \\ & \textbf{elseif } a \geq 0 \wedge b \leq a \wedge b > 0 \textbf{ then} \\ & \textbf{elseif } a \geq 0 \wedge b \leq 0 \textbf{ then} \\ & \textbf{elseif } a \geq 0 \wedge b \leq 0 \textbf{ then} \\ & \textbf{elseif } a < 0 \wedge b < 0 \textbf{ then} \\ & \textbf{elseif } a < 0 \wedge b > 0 \textbf{ then} \\ & \textbf{elseif } a < 0 \wedge b > 0 \textbf{ then} \\ & \textbf{else } raise(DivisionByZero) \\ & \textbf{endif} \\ \end{array} \qquad \begin{array}{ll} 1 + intDiv(a - b, b) \\ - intDiv(-a, -b) \\ - intDiv(-a, b) \\ - intDiv(-a, b) \\ \end{array}
```

The function *intMod* returns the result of the integer-modulo operation.

```
\begin{array}{lll} intMod(a:\ NAT,\ b:\ NAT):NAT=_{\mathrm{def}} \\ & \textbf{if}\ \ a\geq 0 \land b>0\ \ \textbf{then} & intRem(a,b) \\ & \textbf{elseif}\ \ b<0\ \ \textbf{then} & intMod(a,\ -b) \\ & \textbf{elseif}\ \ a<0 \land b>0 \land intRem(a,b)=0\ \ \textbf{then} & intRem(a,b) \\ & \textbf{elseif}\ \ a<0 \land b>0 \land intRem(a,b)<0\ \ \textbf{then} & b+intRem(a,b) \\ & \textbf{else}\ \ raise(DivisionByZero) \\ & \textbf{endif} \end{array}
```

The function *intRem* returns the result of the integer-remainder operation.

```
intRem(a: NAT, b: NAT):NAT =_{def}
a - b * intDiv(a.b)
```

The function *intPower* returns the result of the integer-power operation.

```
\begin{array}{lll} & intPower(a:\ NAT,\ b:\ NAT):NAT=_{\mathrm{def}}\\ & \mathbf{if} & b=0 & \mathbf{then} & 1\\ & \mathbf{elseif} & a=0 & \mathbf{then} & 0\\ & \mathbf{elseif} & b>0 & \mathbf{then} & a*intPower(a,b-1)\\ & \mathbf{else} & & intDiv(intPower(a,b+1),\ a)\\ & \mathbf{endif} & \end{array}
```

F3.3.1.4 Character

Character values are represented by their name.

```
SDLCHARACTER = def Name × Identifier

computeChar(procedure: PROCEDURE, values: VALUE*): VALUEOREXCEPTION = def

let restype = definingSort(procedure) in
```

```
if procedure ∈ Literal-signature then
    mk-SDLCHARACTER(procedure.s-Literal-name, restype)
elseif procedure.procName = "num" then
    mk-SDLINTEGER(charValue(values.head.s-Name), IntegerType)
elseif procedure.procName = "chr" then
    mk-SDLCHARACTER( values.head.semvalueInt.charChr, restype)
else raise(OutOfRange)
endif
endlet
```

The function *charValue* returns the numerical value of the character.

```
charValue(ch: Name): NAT =_{def}

let myDef: Value-data-type-definition = CharacterType.idToNodeAS1 in

let literals = myDef.s-Literal-signature-set in

take(\{L.s-Literal-natural |L \in literals: L.s-Literal-name = ch\})

endlet
```

The function *charChr* returns the character for a given Integer.

```
\begin{array}{l} \textit{charChr}(a: \textit{NAT}) : \textit{Name} =_{\text{def}} \\ \textbf{if } a > 128 \textbf{ then } \textit{charChr}(a - 128) \\ \textbf{elseif } a < 0 \textbf{ then } \textit{charChr}(a + 128) \\ \textbf{else} \\ \textbf{let } \textit{char} : \textit{Value-data-type-definition} = \textit{CharacterType.idToNodeAS1} \textbf{ in} \\ \textbf{let } \textit{literals} = \textit{char.s-Literal-signature-set in} \\ \textit{take}(\{\textit{L.s-Literal-name} \mid \textit{L} \in \textit{literals} : \textit{L.Literal-natural} = a\}) \\ \textbf{endif} \end{array}
```

F3.3.1.5 Real

The Predefined type Real is represented as a rational number, with numerator and denominator.

```
SDLREAL =_{def} NAT \times NAT \times Identifier
semvalueRealNum(v: SDLREAL): NAT =_{def} v.s-NAT
semvalueRealDen(v: SDLREAL): NAT =_{def} v.s2-NAT
semvalueReal(v: SDLREAL): REAL=def
   let res: REAL = v.semvalueRealNum / v.semvalueRealDen in
      res
   endlet
computeReal(procedure: PROCEDURE, values: VALUE*): VALUEOREXCEPTION = def
   let restype = definingSort(procedure) in
   if procedure \in Literal-signature then
       realLiteral(0,1,procedure.procName, restype)
   elseif procedure.procName = "-" \land values.length = 1 then
       mk-SDLREAL(0 - values.head.semvalueRealNum, values.head.semvalueRealDen, restype)
   elseif procedure.procName ∈ {"+", "-", "*", "/", "<", ">", "<=", ">="} then
      let num1 = values[1].semvalueRealNum in
      let den1 = values[1]. semvalueRealDen in
      let num2 = values[2]. semvalueRealNum in
      let den2 = values[2]. semvalueRealDen in
          case procedure.procName of
          | "+" => mk-SDLREAL(num1*den2 + num2*den1, den1*den2, restype)
           "-"=> mk-SDLREAL(num1*den2 - num2*den1, den1*den2, restype)
           "*"=> mk-SDLREAL(num1*num2, den1*den2, restype)
          | "/"=>
             if num2 = 0 then
                 raise(DivisionByZero)
             else
```

```
mk-SDLREAL(num1*num2, den1*den2, restype)
         endif
      | "<" => mk-SDLBOOLEAN(num1*den2 < num2*den1, BooleanType)
       "<=" => mk-SDLBOOLEAN(num1*den2 \leq num2*den1, BooleanType)
       ">" => mk-SDLBOOLEAN(num1*den2 \ge num2*den1, BooleanType)
      |">="=> mk-SDLBOOLEAN(num1*den2 \ge num2*den1, BooleanType)
      endcase
   endlet
elseif procedure.procName = "float" then
   mk-SDLREAL(semvalueInt(values.head), 1, restype)
elseif procedure.procName = "fix" then
   mk-SDLINTEGER(computeFix(values.head.semvalueRealNum,
      values.head.semvalueRealDen), IntegerType)
else raise(OutOfRange)
endif
endlet
```

The function *realLiteral* returns the *SDLREAL* value for a real literal.

```
realLiteral(num: NAT, den: NAT, proc: TOKEN, type: Identifier): SDLREAL =def

if proc = emptyToken then

mk-SDLREAL(num, den, type)

elseif proc.head = "." then

realLiteral(num*10,den*10, proc.tail, type)

elseif den = 1 then

realLiteral(num*10 + numberValue(proc.head), den, proc.tail, type)

else

realLiteral(num*10 + numberValue(proc.head), den, proc.tail, type)

endif
```

The function *computeFix* returns the *NAT* value given numerator and denominator.

F3.3.1.6 Duration

The domain *SDLDURATION* is based on the domain *SDLREAL*.

```
SDLDURATION = def DURATION × Identifier

computeDuration(procedure: PROCEDURE, values: VALUE*): VALUE = def
    computeReal(procedure, values)
```

F3.3.1.7 Time

The domain *SDLTIME* is based on the domain *SDLREAL*.

```
SDLTIME=def TIME × Identifier

computeTime(procedure: PROCEDURE, values: VALUE*): VALUE =def
let restype = definingSort(procedure) in
if procedure ∈ Literal-signature then
realLiteral(0,1,procedure.procName, restype)
else
case procedure.procName of
| "time"=>
let val: SDLREAL = values.head in
```

```
mk-SDLREAL(val.s-NAT, val.s2-NAT, RealType)
      endlet
    "<" => computeReal(procedure, values)
    "<=" => computeReal(procedure, values)
    ">" => computeReal(procedure, values)
    ">=" => computeReal(procedure, values)
    "+" => computeReal(procedure, values)
   | "-" =>
      if values.head \in SDLTIME \land values.tail.head \in SDLDURATION then
          computeReal(procedure, values)
      else
          let res: SDLREAL = computeReal(procedure,values) in
             mk-SDLREAL(res.s-NAT, res.s2-NAT, RealType)
      endif
endcase
endif
endlet
```

F3.3.1.8 String

A string type is defined as a sequence of its element type.

```
SDLSTRING =_{def} VALUE * \times Identifier
computeString (procedure: PROCEDURE, values: VALUE*): VALUEOREXCEPTION = def
let restype = definingSort(procedure) in
   case procedure.procName of
   | "emptystring"=>mk-SDLSTRING(empty, restype)
    "mkstring"=> mk-SDLSTRING(<values.head>, restype)
    | "make"=> mk-SDLSTRING(<values.head>, restype)
   | "length"=> mk-SDLINTEGER (values.head. s-VALUE-seq.length, IntegerType)
   | "first"=> values.head. s-VALUE-seq.head
   | "last"=> values.head. s-VALUE-seq.last
   | "//"=>
              mk-SDLSTRING(values[1]. s-VALUE-seq  values[2].s-VALUE-seq, restype)
   | "extract"=>
      let string = values[1]. s-VALUE-seq in
      let intval: SDLINTEGER = values[2] in
      let index = intval.s-NAT in
          if index < 0 \lor index > string.length then
                 raise(InvalidIndex)
          else
              string[index]
          endif
       endlet
   | "modify"=>
          let intval: SDLINTEGER = values[2] in
          let index = intval.s-NAT in
          let front = substr(values[1].s-VALUE-seq, 1, index-1) in
          let back = substr(values[1].s-VALUE-seq, index+1, values[1].s-VALUE-seq.length - index) in
              if InvalidIndex = front \lor InvalidIndex = back then <math>raise(InvalidIndex)
              else
                 mk-SDLSTRING(front < values[3]> back, restype)
              endif
          endlet
   | "substring"=>
                 let from: SDLINTEGER = values[2] in
                 let to: SDLINTEGER = values[3] in
                 let val = substr(values[1].s-VALUE-seq, from.s-NAT, to.s-NAT) in
                     if InvalidIndex = val then raise(InvalidIndex)
                     else mk-SDLSTRING(val, restype) endif
                  endlet
```

```
| "remove"=>
| let intval: SDLINTEGER = values[2] in |
| let index = intval.s-NAT in |
| let front = substr(values[1].s-VALUE-seq, 1, index-1) in |
| let back = substr(values[1].s-VALUE-seq, index+1, values[1].s-VALUE-seq.length - index) in |
| if InvalidIndex = front \leftrightarrow InvalidIndex = back then raise(InvalidIndex) else |
| mk-SDLSTRING(front back, restype) |
| endif |
| endlet |
| endcase |
| endlet |
```

The function *substr* computes the substring of a string value.

```
substr(str: VALUE^*, start: NAT, len: NAT): VALUE^* \cup EXCEPTION =_{def}
if \ start \le 0 \lor len \le 0 \lor start + len - 1 \gt str. length \ then
raise(InvalidIndex)
elseif \ len = 0 \ then
empty
else
substr(str, start, len - 1) \frown \langle str[start + len - 1] \gt
endif
```

F3.3.1.9 Array

An array is represented as a set of index/itemsort pairs, with an optional default value.

```
SDLArray =_{def} ValuePair-set \times [Value] \times Identifier
VALUEPAIR =_{def} VALUE \times VALUE
computeArray(procedure: PROCEDURE, values: VALUE*): VALUEOREXCEPTION = def
   let restype = definingSort(procedure) in
   if procedure.procName = "Make" then
       if values.length = 0 then
           mk-SDLARRAY(\emptyset, undefined, restype)
       else
           mk-SDLARRAY(\emptyset, values.head, restype)
       endif
   elseif procedure.procName = "Modify" then
       let a = values[1], index = values[2], value = values[3] in
           mk-SDLARRAY(modifyArray(a.s-VALUEPAIR-set, index, value), a.s-VALUE, restype)
       endlet
   elseif procedure.procName = "Extract" then
       let v = take(\{f.s2\text{-}VALUE | f \in values[1].s\text{-}VALUEPAIR\text{-}set: f.s\text{-}VALUE = values[2]\}) in
           if v = undefined then
              if values[1].s-VALUE = undefined then
                  raise(InvalidIndex)
              else
                  values[1].s-VALUE
           else
       endlet
   else raise(OutOfRange)
   endif
   endlet
modifyArray(a: VALUEPAIR-set, index: VALUE, value: VALUE): VALUEPAIR-set = def
    { item | item \in a: item.s-VALUE \neq index } \cup { mk-VALUEPAIR(index,value)}
```

F3.3.1.10 Powerset

A Powerset is represented as a set.

```
SDLPOWERSET =_{def} VALUE-set \times Identifier
computePowerset (procedure: PROCEDURE, values: VALUE*): VALUEOREXCEPTION = def
   let restype = definingSort(procedure) in
   case procedure.procName of
   | "empty"=> mk-SDLPOWERSET(\varnothing, restype)
   |"in"=> mk-SDLBOOLEAN(values[1] \in values[2].s-VALUE-set, BooleanType)
   |"incl"=> mk-SDLPowerset(values[2].s-Value-set \cup \{values[1]\}, restype)
   | "del"=> mk-SDLPOWERSET(values[2].s-VALUE-set \ {values[1] }, restype)
   |"<"=>mk-SDLBOOLEAN(values[1].s-VALUE-set <math>\subset values[2].s-VALUE-set, BooleanTvpe)
   |"<="=> mk-SDLBoolean(values[1].s-Value-set \subseteq values[2].s-Value-set, BooleanType)
   | ">"=> mk-SDLBOOLEAN(values[2].s-VALUE-set \( \sim values[1].s-VALUE-set, BooleanType \)
    | ">="=> mk-SDLBOOLEAN(values[2].s-VALUE-set ⊂ values[1].s-VALUE-set, BooleanType)
   | "and"=> mk-SDLPOWERSET(values[1].s-VALUE-set \cap values[2].s-VALUE-set, restype)
   |"or"=> mk-SDLPOWERSET(values[1].s-VALUE-set \cup values[2].s-VALUE-set, restype)|
   | "length"=> mk-SDLINTEGER( | values[1].s-VALUE-set |, IntegerType)
   | "take"=> if values[1].s-VALUE-set = \emptyset then
                 raise(EmptyException)
              else
                 values[1]. s-VALUE-set.take
              endif
   endcase
   endlet
```

F3.3.1.11 Bag

A Bag is represented as a set of value-frequency pairs.

```
SDLBAG =_{def} FREQUENCY-set \times Identifier
FREQUENCY =_{def} VALUE \times NAT
computeBag (procedure: PROCEDURE, values: VALUE*): VALUEOREXCEPTION = def
   let restype = definingSort(procedure) in
   case procedure.procName of
   | "empty"=> mk-SDLBAG(\varnothing,restype)
   |"in"=> mk-SDLBoolean(bagcount(values[1], values[2]) \neq 0, BooleanType)
   | "incl"=> mk-SDLBAG(bagincl(values[1], values[2]), restype)
   | "del"=> mk-SDLBAG(bagdel(values[1], values[2]), restype)
   | "<"=> mk-SDLBOOLEAN(baginbag(values[1], values[2]), BooleanType)
    "<="=> mk-SDLBOOLEAN(\neg baginbag(values[2], values[1]), BooleanType)
    ">"=> mk-SDLBOOLEAN(baginbag(values[2], values[1]), BooleanType)
    ">="=> mk-SDLBOOLEAN(\neg baginbag(values[1], values[2]), BooleanType)
    "and"=> mk-SDLBAG(bagand(values[1], values[2]), restype)
    "or"=> mk-SDLBAG(bagor(values[1], values[2]), restype)
    "length"=> mk-SDLINTEGER(baglength(values[1].s-FREQUENCY-set), IntegerType)
   | "take"=> values[1].s-Frequency-set.take.s-VALUE
   endcase
   endlet
bagcount(item: VALUE, bag: SDLBAG): NAT = def
   let elem1 = \{elem.s-NAT \mid elem \in bag.s-FREQUENCY-set: elem.s-VALUE = item \} in
       if elem1 = \emptyset then 0 else elem1.take endif
   endlet
bagincl(item: VALUE, bag: SDLBAG): FREQUENCY-set = def
   if bagcount(item, bag) \neq 0 then
       {if elem.s-VALUE = item then mk-FREQUENCY(item, elem.s-NAT+1) else elem endif |
```

```
elem \in bag.s-FREQUENCY-set
    else
        bag.s-FREQUENCY-set \cup \{mk-FREQUENCY (item, 1)\}
    endif
bagdel(item: VALUE, bag: SDLBAG): FREQUENCY-set = def
    if bagcount(item, bag) \neq 1 then
        {if elem.s-VALUE = item then mk-FREQUENCY(item, elem.s-NAT - 1) else elem endif
            elem \in bag.s-FREQUENCY-set
    else
        bag.s-Frequency-set \ { mk-Frequency(item, 1)}
    endif
baginbag(smaller: SDLBAG, larger: SDLBAG): BOOLEAN = def
    \forall elem \in smaller.s-Frequency-set: bagcount(elem.s-Value, larger) < elem.s-Nat
bagand(a: SDLBAG,b: SDLBAG): FREQUENCY-set =_{def}
    \{ \mathbf{mk}\text{-}FREQUENCY(x.\mathbf{s}\text{-}VALUE, min(bagcount(x.\mathbf{s}\text{-}VALUE,a),bagcount(x.\mathbf{s}\text{-}VALUE,b))) \mid 
       x \in a.s-FREQUENCY-set: bagcount(x.s-VALUE, b) > 0}
min(a: NAT,b: NAT): NAT =_{def} if a>b then a else b endif
bagor(a: SDLBAG,b: SDLBAG): FREQUENCY-set = def
    \{ \mathbf{mk}\text{-}FREQUENCY(x.\mathbf{s}\text{-}VALUE, bagcount(x.\mathbf{s}\text{-}VALUE, a) + bagcount(x.\mathbf{s}\text{-}VALUE, b) \}
        | x \in a.s-FREQUENCY-set \}
    \cup \{ x \mid x \in b.s\text{-}FREQUENCY\text{-}set: bagcount(x.s\text{-}VALUE, a) = 0 \}
baglength(a: FREQUENCY-set): NAT =_{def}
    if a = \emptyset then 0
    else let x = a.take in
       x.s-NAT + baglength(a \setminus \{x\})
        endlet
    endif
```

F3.3.2 Pid types

A PID value is represented by an agent and an interface.

```
PID =_{def} VALIDPID \cup NULLPID
NULLPID =_{def} \{ \mathbf{mk-Null-literal-signature}(\mathbf{mk-Name}("null"), Pidtype, undefined) \}
VALIDPID =_{def} SDLAGENT \times [Interface-definition]
\mathbf{static} \ nullPid: \ PID =_{def} take(NULLPID)
```

The static function *nullPid* is the special *PID* value for the unique named element of the Pid sort (denoted by "null") that does not identify any agent and is the unique element of *NULLPID*.

F3.3.3 Constructed types

F3.3.3.1 Structures

A structure value is identified by its type name, and the field list. The field names are a list, rather than a set because Make operator uses the order of the fields rather than the field names.

```
SDLSTRUCTURE =_{def} FIELD^* \times Identifier
FIELD =_{def} Name \times VALUE
isSpecialStructOp(procedure: PROCEDURE): BOOLEAN =_{def}
let \ procsort = procedure.definingSort, \ pn = procedure.procName \ in
(\exists \ str \in SDLSTRUCTURE: (procsort = str.s-Identifier )) \land
(pn = "Make")
\lor (pn = "Undefined")
```

```
∨ (\exists fld \in procsort.s-FIELD-seq: (pn = fld.s-Name \(^\text{"Modify"}))
∨ (\exists fld \in procsort.s-FIELD-seq: (pn = fld.s-Name \(^\text{"Extract"}))
∨ (\exists fld \in procsort.s-FIELD-seq: (pn = fld.s-Name \(^\text{"Present"}))
```

The function *computeStruct* gives the value of applying the language-defined operators for structures.

```
computeStruct(procedure: PROCEDURE, values: VALUE*): VALUEOREXCEPTION = def
   let structsort = definingSort(procedure), pn = procedure.procName in
   if pn = "Undefined" then
       structUndefined(structsort)
   elseif pn = "Make " then
       structMake(structsort, empty, structsort.s-FIELD-seq, values)
   elseif (\exists fld \in structsort.s-FIELD-seq: (pn = \text{fld.s-Name} \cap \text{"Modify"}) then
       let fn "Modify" = pn in
           structModify(fn, structsort, values.head, empty, structsort.s-FIELD-seq)
   elseif (\exists fld \in structsort.s-FIELD-seq: (pn = \text{fld.s-Name} \cap \text{"Extract"}) then
       let fn "Extract" = pn in
           structExtract(fn, structsort)
       endlet
   elseif (\exists fld \in structsort.s-FIELD-seq: (pn = \text{fld.s-Name} \cap \text{"Present"})) then
       let fn "Present" = pn in
           structFieldPresent(fn, structsort)
       endlet
   else raise(OutOfRange)
   endif
   endlet
```

The function *structMake* creates a structure value with the fields initialized to the list of values. It should be called externally (internally it is recursive) with a structure value, an empty list of new fields (*newflds*) and a list of old fields (*oldflds*) that each has a field name defined, and a list of one or more values. The new fields (*newflds*) and old fields (*oldflds*) are used in the internal recursion.

```
structMake(st: SDLSTRUCTURE, newflds: FIELD*, oldflds: FIELD*, values: VALUE*): VALUE = def

if values.length < oldflds.length then structMake(st, newflds, oldflds, values undefined)

elseif values.length = 0 voldflds.length = 0 then

mk-SDLSTRUCTURE(newflds, st.s-Identifier)

else

structMake(st, newflds mk-FIELD( oldflds.head.s-Name, values.head),

oldflds.tail, values.tail)

endif
```

The function *structUndefined* returns the true if (and only if) all the fields are undefined.

```
structUndefined(st: SDLSTRUCTURE): SDLBOOLEAN =_{def} \\ \mathbf{mk-}SDLBOOLEAN(semvalueBool(\forall value \in st.\mathbf{s-}FIELD.\mathbf{s-}VALUE: (value = undefined)), BooleanType)
```

The function *structExtract* returns the field with a given name from a list of fields.

```
structExtract(fieldname:Name, structtype: SDLSTRUCTURE): VALUE =_{def} \\ \textbf{let} \ valueset = \{ \textit{f.s-Value} \mid f \in \textit{structtype.s-Field-seq}: \textit{f.s-Name} = \textit{fieldname} \} \textbf{ in} \\ \textbf{if} \ valueset = \varnothing \textbf{ then} \ raise(UndefinedField) \\ \textbf{else} \ valueset.take \\ \textbf{endif} \\ \textbf{endlet} \\ \end{aligned}
```

The function *structModify* returns a new structure with one field changed. It should be called externally (internally it is recursive) with the field name, a structure value, the new value for the field, an empty list of new fields (*newflds*) and a list of old fields (*oldflds*) that each have a field name defined. The new fields (*newflds*) and old fields (*oldflds*) are used in the internal recursion.

```
structModify(fn: Name, struct: SDLSTRUCTURE, val: VALUE, newflds: FIELD*, oldflds: FIELD*):

SDLSTRUCTURE = def

if oldflds.length = 0 then

mk-SDLSTRUCTURE(newflds, struct.s-Identifier)

else

structModify(fn, struct, val,

newflds

mk-FIELD(oldflds.head.s-Name,

if oldflds.head.s-Name = fieldname then val else oldflds.head.s-VALUE endif),

oldflds.tail)

endif
```

The function *structFieldPresent* returns the true if the specified field has a value.

```
structFieldPresent(fn: Name, st: SDLSTRUCTURE): SDLBOOLEAN =<sub>def</sub>
mk-SDLBOOLEAN(semvalueBool(fn.parentAS1.s-FIELD.s-VALUE ≠ undefined), BooleanType)
```

F3.3.3.2 Literals

Values of a literal sort are represented by the type in which the literal is defined, and the literal signatures:

```
SDLLITERALS =_{def} Literal-signature \times Identifier isSpecialLiteralOp(procedure: PROCEDURE): BOOLEAN =_{def} \\ \textbf{let} \ procsort = procedure.definingSort, pn = procedure.procName \ \textbf{in} \\ (\exists \ lit \in SDLLITERALS: (procsort = lit.s-Identifier)) \land \\ (pn \in \{ \ "<", ">", "<=",">=", "first", "last", "succ", "pred", "num" \})
```

The function *computeLiteral* gives the value of applying the language-defined operators for structures.

```
computeLiteral(procedure:Procedure, values:VALUE*): [VALUE]=def
   let restype = definingSort(procedure) in
   let defi: Value-data-type-definition = restype.idToNodeAS1 in
   if procedure.procName \in \{ "<", ">", "<=", ">=" \}  then
       let v1 = values.head.s-Literal-signature.literalNum in
      let v2 = values.tail.head.s-Literal-signature.literalNum in
       case procedure.procName of
       |">"=> mk-SDLBOOLEAN(v1 > v2, BooleanType)
       |">="=> mk-SDLBOOLEAN(v1 \ge v2, BooleanType)
       |"<" => mk-SDLBOOLEAN(v1 < v2, BooleanType)
      |"<="=> mk-SDLBOOLEAN(v1 \le v2, BooleanType)
      endcase
       endlet
   elseif procedure.procName = "first" then
       literalMinimum (defi.s-Literal-signature-set)
   elseif procedure.procName = "last" then
       literalMaximum (defi.s-Literal-signature-set)
   elseif procedure. procName = "succ" then
       literalSucc(defi.s-Literal-signature-set, values.head)
   elseif procedure. procName = "pred" then
       literalPred(defi.s-Literal-signature-set, values.head)
   elseif procedure. procName = "num" then
       \textbf{mk-}\textit{SDLInteger}(literalNum(values.head).semvalueInt, IntegerType)
   else
```

```
undefined
   endif
   endlet
literalNum(s: Literal-signature): NAT =_{def}
   s.s-Literal-natural
literalValue(s: Literal-signature): VALUE =_{def}
   mk-SDLLITERALS(s, s.s-Result)
literalMinimum(s: Literal-signature-set): VALUE =<sub>def</sub>
   take({s1.literalValue
           |s1 \in s: \forall s2 \in s:s2.literalNum > s1.literalNum \})
literalMaximum(s: Literal-signature-set): VALUE = def
   take({s1.literalValue
           |s1 \in s: \forall s2 \in s:s2.literalNum < s1.literalNum\})
literalSucc(s: Literal-signature-set, val: SDLLITERALS): VALUE = def
   if val = literalMaximum (s, val.s-Identifier) then literalMinimum(s, val.s-Identifier)
   else
        take(\{s1.literalValue \mid s1 \in s \land \})
            (s1.literalNum > val.s-NAT) \land
            (\forall s2 \in s: (s2.literalNum \leq s.literalNum) \lor (s1.literalNum \leq s2.literalNum))
   endif
literalPred(s: Literal-signature-set, val: SDLINTEGER): VALUE = def
   if val = literalMinimum(s, val.s-Identifier) then literalMaximum (s, val.s-Identifier)
   else
        take(\{s1.literalValue \mid s1 \in s \land \})
            (s1.literalNum < val.s-NAT) \land
            (\forall s2 \in s: (s2.literalNum \leq s1.literalNum) \lor (s.literalNum \leq s2.literalNum))
    endif
```

F3.3.3.3 Choice

Further study needed for this subject.

F3.3.4 Variables with Aggregation-kind REF

Further study needed for this subject.

F3.3.5 State access

The *STATE* domain consists of substates (associations of values for a specific *STATEID*), and super states (associations between super state and substate). In case a certain variable is bound to an in/out parameter in a substate, it refers to the variable in the caller's state.

```
STATE =_{\text{def}} NAMEDVALUE =_{\text{def}} STATEID \times Variable - identifier \times [BOUNDVALUE]
BOUNDVALUE =_{\text{def}} VALUE \cup Variable - identifier
SUPERSTATE =_{\text{def}} STATEID \times STATEID
initAgentState(state: [STATE], newid: STATEID, id: [STATEID], declarations: DECLARATION-set): STATE =_{\text{def}}
let \ newsub = initDeclarations(newid, declarations) \ in
if \ state = undefined \ then
mk-STATE(newsub, \emptyset, \emptyset)
else
let \ newsuper = if \ id = undefined \ then \emptyset \ else \ \{ \ mk-SUPERSTATE(id, newid) \} \ endif \ in
```

```
mk-STATE(state.s-NAMEDVALUE-set \cup newsub, state.s-SUPERSTATE-set \cup newsuper)
   endif
   endlet
initProcedureState(state: STATE, newid: STATEID, id: STATEID, vars: DECLARATION-set,
   declarations: DECLARATION*,
   values: VALUE*, variables: Variable-identifier*): STATE = def
   let newsub = assignValues(initDeclarations(newid, vars <math>\cup declarations.toSet),
                              newid, declarations,
                              values, variables) in
   let newsuper = mk-SUPERSTATE(id, newid) in
       mk-STATE(state.s-NAMEDVALUE-set \cup newsub, state.s-SUPERSTATE-set \cup { newsuper })
   endlet
initDeclarations(newid: STATEID, decls: DECLARATION-set): NAMEDVALUE-set = def
   { mk-NAMEDVALUE(newid, d.identifier1, d.s-Constant-expression)
       | d \in decls: d \in Variable-definition \} \cup
   { mk-NAMEDVALUE(newid, d.identifier1,
       undefined)
       | d \in decls: d \in Procedure-formal-parameter \}
```

The function assignValues puts a sequence of parameter values into a named values set for a given state id.

The function *setValue* puts a single value into a named values set for a given state id.

```
setValue(namedvalues: NAMEDVALUE-set, id: STATEID, varname:Identifier, value:VALUE): \\ NAMEDVALUE-set =_{def} \\ \{ binding \mid binding \in namedvalues: \\ binding.s-Variable-identifier \neq varname \lor binding.s-STATEID \neq id \} \cup \\ \{ mk-NAMEDVALUE(id, varname, value) \} \\
```

The function *getValue* returns the association between *id* and *varname* in *namedvalues*.

```
getValue(namedvalues: NamedValue-set, id: StateId, varname:Identifier): NamedValue-set =_{def} \{ b \in namedvalues: b.s-StateId = id \land b.s-Variable-identifier = varname \}
```

The function *eval* returns the value associated with a state, a state id, and a name. If there is named value for the state and identified variable, there can be at most one. If this named value has a bound value that is a value, this is the result. Otherwise, if the bound value is a variable identifier, this bound variable must be a variable in the caller (the state id that caused this state id to exist), because static semantics ensures each variable exists. In this case *eval* is called recursively to return the value (in the named values for the state) for the bound variable and the caller (the state id that caused this state id to exist). Otherwise the bound value is *undefined*, and *undefined* returned. If no named value is associated, the static semantics ensures the variable exists, so the identified variable must be associated with the caller (the state id that caused this state id to exist). In this case *eval* is called recursively to return the value (in the named values for the state) for the given variable and the caller state.

```
eval(varname:Identifier, state:STATE, id:STATEID): VALUEOREXCEPTION = def
   let callerid = caller(state, id) in
       let namedval = getValue(state.s-NAMEDVALUE-set, id, varname) in
          if namedval \neq \emptyset then
              if namedval.take.s-BOUNDVALUE ∈ VALUE then
                 namedval.take.s-BOUNDVALUE
              elseif namedval.take.s-BOUNDVALUE ∈ Variable-identifier then
                 eval(namedval.take.s-BOUNDVALUE, state, callerid)
              else // the BOUNDVALUE is undefined
                 raise(UndefinedVariable)
              endif
          else
              eval(varname, state, callerid)
          endif
       endlet
   endlet
```

The function *update* modifies a binding of a name to a value.

```
update(name:Identifier, value:VALUE, state:STATE, id:STATEID): STATE = def

let val = getValue(state.s-NAMEDVALUE-set, id, name) in

if val = ∅ then

update(name, value, state, caller(state, id))

elseif val.take ∈ NAMEDVALUE then

mk-STATE(setValue(state.s-NAMEDVALUE-set, id, name, value),

state.s-SUPERSTATE-set)

else

update(val.take.s-Variable-identifier, value, state, id)
endif
endlet
```

The function *assign* modifies the variable with the given name in the state/id association to the given value.

```
assign (variablename:Variable-identifier, value:VALUE, state:STATE, id:STATEID): STATEOREXCEPTION = def
if isValueVariable(variablename) then
    if isSyntypeVariable(variablename) \wedge ¬rangeCheck(variablename.variableSort, value) then
        raise(OutOfRange)
    else update(variablename, value, state, id)
    endif
else
    // pid variable, sort of variable is an Interface-definition
    if variablename.variableSort = value.interface \wedge isSuperType(variablename.variableSort, value.interface) then
        update(variablename, value, state, id)
    else
        update(variablename, nullPid, state, id)
    endif
endif
```

The function *caller* returns the state id that caused this state id to exist.

```
caller(state: STATE, id: STATEID): STATEID =_{def} \\ take(\{ s.s-STATEID \mid s \in state.s-SUPERSTATE-set: s.s2-STATEID = id \})
```

The function *variableSort* returns the sort for a given variable identifier.

```
variable Sort (variable id: Variable-identifier): Data-type-definition =_{\tt def} \\ variable id. id To Node AS1. {\tt s}-Sort-reference-identifier. id To Node AS1
```

The predicate is Value Variable holds if the variable name refers to a variable of a value type.

```
is Value Variable (variable id: Variable-identifier): \textit{Boolean} =_{def}
```

```
variableid.variableSort \in Value-data-type-definition
```

The predicate *isSyntypeVariable* holds if the *variablename* refers to a variable with a syntype.

```
isSyntypeVariable(variableid: Variable-identifier): BOOLEAN =<sub>def</sub>
variableid.idToNodeAS1.s-Sort-reference-identifier ∈ Syntype-identifier

interface(val: VALUE): Interface-definition =<sub>def</sub>

if val.sort ∈ Interface-definition then val.sort else undefined endif
```

The function *sort* gives the sort of a value, which for most domains (such as *SDLBOOLEAN* or *SDLSTRUCTURE* that form part of the *VALUE* domain) is found from the *Identifier* element of the domain. The exception is the *PID* domain, which instead is either a *NULLPID* that has the value *nullPid*, and is a *PidType* value, or is a *VALIDPID* with an optional *Interface-definition*. In the case of a *VALIDPID* without an *Interface-definition*, the value is a *PidType* value; otherwise the data type definition is the *Interface-definition*.

```
sort(val: VALUE): Data-type-definition =<sub>def</sub>

if val ∈ NULLPID then PidType.idToNodeAS1

elseif val ∈ VALIDPID then

if val.s-Interface-definition = undefined then PidType.idToNodeAS1

else val.s-Interface-definition

endif

else val.s-Identifier.idToNodeAS1

endif
```

F3.3.6 Specialization

The function *dynamicType* determines the identity of the dynamic type of a value.

```
dynamicType(v: VALUE): Identifier =_{def}
if v = nullPid then raise(OutOfRange) else
   case v of
   |SDLBOOLEAN(*,t)|
   |SDLINTEGER(*, t)|
   |SDLCHARACTER(*, t)| => t
   |SDLREAL(*,*,t)|
                          =>t
   |SDLSTRING(*,t)|
                          =>t
   | SDLLITERALS(*,t)
                          =>t
   | SDLSTRUCTURE(*,t)
                         =>t
   |PID(*,t)|
                   =>t
   endcase
endif
```

F3.3.7 Operators and methods

The function *dispatch* determines the procedure to select given a set of actual parameters.

```
dispatch(procedure:Procedure, values:Value*): Identifier =def

if procedure ∈ Static-operation-signature then

procedure.s-Identifier

else

let c = allDynamicCandidates(procedure) in

let c1 = matchingCandidates(c, values) in

bestMatch(c1)

endlet

ondif
```

The function *allDynamicCandidates* returns the set of all signatures with the same name as the given signature.

```
allDynamicCandidates(procedure:PROCEDURE): PROCEDURE-set = def { p \mid p \in Operation-signature:
```

```
p.s-Operation-name = procedure.s-Operation-name }
```

The function *matchingCandidates* returns the set of all signatures that are compatible with the arguments.

```
matching Candidates(procedures: Procedures: values: Value*): Procedures = _{def}  { p \mid p \in procedures: is Signature Compatible(p.s-Formal-argument-seq, dynamic Types(values)) }
```

The function *matchingCandidates* returns the most specialized signature.

```
bestMatch(procedures:Procedures:) Identifier =_{def} \\ take(\{ p.s-Identifier | p \in procedures: \\ \forall \ q \in procedures: isSignatureCompatible(p.s-Formal-argument-seq, \\ q.s-Formal-argument-seq) \ \})
```

The predicate *isSignatureCompatible* holds if p is compatible with q.

```
isSignatureCompatible(p:Formal-argument^*, q:Formal-argument^*): Boolean =_{def}
   if p = empty then
       true
   else
       isSortCompatible(p.head.s-Argument, q.head.s-Argument) \land
       isSignatureCompatible(p.tail, q.tail)
   endif
isSortCompatible(p: Sort-reference-identifier, r: Sort-reference-identifier): BOOLEAN = def
   (p = r) \vee
   isDirectlySortCompatible(p, r) \lor
   (r.idToNodeAS1 \in Interface-definition \land
   (\exists q \in Sort\text{-reference-identifier: } (isSortCompatible(p, q) \land isSortCompatible(q, r))))
isDirectlySortCompatible(y: Sort-reference-identifier, z: Sort-reference-identifier): BOOLEAN = def
   if isSuperSort(z, y) then
       if y.idToNodeAS1 \in Value-data-type-definition then
           // true if y is <anchored sort> of the form this z
           y.idToNodeAS1.s-Data-type-identifier = z
       else // y is a pid sort (because not a value dat type) – and z is super sort of y
          true
       endif
   else
          false
   endif
isSuperSort(z Sort-reference-identifier, y: Sort-reference-identifier): BOOLEAN = def
   isSuperType(z, y) // see clause F2.2.1.6.4.
dynamicTypes(values:VALUE^*): Formal-argument^* =_{def}
    <mk-Formal-argument(dynamicType(v)) | v in values >
```

F3.3.8 Syntypes

The predicate rangeCheck holds if the range check for a value of a syntype passes.

```
rangeCheck(syntype: Syntype-definition, value: VALUE): BOOLEAN =<sub>def</sub> ∃ cond ∈ syntype.s-Range-condition.s-Condition-item-set: conditionItemCheck(cond, value, syntype.s-Parent-sort-identifier)
```

The predicate *conditionItemCheck* holds if the condition is true for the value of the given type. If the condition is a size constraint, rewriting the concrete grammar creates an anonymous operation identified by the *Operation-identifier* of the *Size-constraint* that embodies the ranges specified, so the *Open-range* or *Closed-range* items in the abstract grammar of *Size-constraint* are redundant. An alternative would be to construct an anonymous procedure here based on the *Open-range* or *Closed-range* items of *Size-constraint*, in which case the *Operation-identifier* of *Size-constraint* is redundant.

Appendix I to Annex F3

List of abstract syntax grammar rules used

This list contains the Specification and Description Language abstract syntax grammar rules that are used in this annex (Annex F3). The complete list of abstract syntax grammar rules can be found in Annex A of Recommendation ITU-T Z.100, which also identifies the Recommendation ([ITU-T Z.101] or [ITU-T Z.102] or [ITU-T Z.104] or [ITU-T Z.107]) where the grammar rule is defined. *Exception-identifier* is only defined in this annex (Annex F3) and is not defined or used in [ITU-T Z.101] or [ITU-T Z.102] or [ITU-T Z.104] or [ITU-T Z.107].

Action-return-node

Agent-definition

Agent-identifier

Agent-kind

Agent-type-definition

Agent-type-identifier

Any-expression

Argument

Assignment

Break-node

Call-node

Channel-definition

Channel-path

Closed-range

Composite-state-graph

Composite-state-type-definition

Composite-state-type-identifier

Compound-node

Condition-item

 $Conditional \hbox{-} expression$

Connect-node

Connection-definition

Connector-name

 $Constant\hbox{-} expression$

Continue-node

 $Continuous\hbox{-} expression$

Continuous-signal

Create-request-node

Dash-nextstate

Data-type-definition

Data-type-identifier

Data-type-name

Decision-answer

Decision-node

Destination-gate

Entry-connection-definition

Entry-procedure-definition

Equality-expression

Exception-identifier

Exit-connection-definition

Exit-procedure-definition

Formal-argument

Free-action

Gate-definition

Graph-node

Identifier

In-parameter

In-signal-identifier

Initial-number

Inner-entry-point

Inner-exit-point

Input-node

Interface-definition

Join-node

Literal

Literal-name

Literal-natural

Literal-signature

Maximum-number

Name

Named-nextstate

Named-return-node

Named-start-node

Negative-equality-expression

Nextstate-parameters

Now-expression

Null-literal-signature

Number-of-instances

Offspring-expression

Open-range

Operation-application

Operation-identifier

Operation-name

Operation-signature

Originating-gate

Out-parameter

Out-signal-identifier

Outer-entry-point

Outer-exit-point

Output-node

Package-definition

Package-name

Package-qualifier

Parameter

Parent-expression

Parent-sort-identifier

Positive-equality-expression

Priority-name

Procedure-definition

Procedure-formal-parameter

Procedure-graph

Procedure-identifier

Procedure-start-node

Provided-expression

Qualifier

Range-check-expression

Range-condition

Reset-node

Result

Save-signalset

Self-expression

 $Sender\mbox{-}expression$

Set-node

Signal-definition

Signal-identifier

Size-constraint

Sort-identifier

Sort-reference-identifier

Spontaneous-transition

State-aggregation-node

State-entry-point-name

State-exit-point-name

State-machine

State-name

State-node

State-partition

State-start-node

State-transition-graph

Static-operation-signature

Stop-node

Syntype-identifier

Syntype-definition

Terminator

Timer-active-expression

Timer-remaining-duration

Timer-definition

Transition

Value-data-type-definition

Value-return-node

Value-returning-call-node

Variable-access

Variable-definition

Variable-identifier

Further study needed on whether more explanation is needed on the use of *Name* and **mk-***Name*.

SERIES OF ITU-T RECOMMENDATIONS

Series Y	Global information infrastructure, Internet protocol aspects, next-generation networks,
Series X	Data networks, open system communications and security
Series V	Data communication over the telephone network
Series U	Telegraph switching
Series T	Terminals for telematic services
Series S	Telegraph services terminal equipment
Series R	Telegraph transmission
Series Q	Switching and signalling, and associated measurements and tests
Series P	Telephone transmission quality, telephone installations, local line networks
Series O	Specifications of measuring equipment
Series N	Maintenance: international sound programme and television transmission circuits
Series M	Telecommunication management, including TMN and network maintenance
Series L	Environment and ICTs, climate change, e-waste, energy efficiency; construction, installation and protection of cables and other elements of outside plant
Series K	Protection against interference
Series J	Cable networks and transmission of television, sound programme and other multimedia signals
Series I	Integrated services digital network
Series H	Audiovisual and multimedia systems
Series G	Transmission systems and media, digital systems and networks
Series F	Non-telephone telecommunication services
Series E	Overall network operation, telephone service, service operation and human factors
Series D	Tariff and accounting principles and international telecommunication/ICT economic and policy issues
Series A	Organization of the work of ITU-T