

INTERNATIONAL TELECOMMUNICATION UNION



THE INTERNATIONAL TELEGRAPH AND TELEPHONE CONSULTATIVE COMMITTEE



## SERIES E: OVERALL NETWORK OPERATION, TELEPHONE SERVICE, SERVICE OPERATION AND HUMAN FACTORS

Traffic engineering – ISDN traffic engineering

# **USER DEMAND**

Reedition of CCITT Recommendation E.711 published in the Blue Book, Fascicle II.3 (1988)

## NOTES

1 CCITT Recommendation E.711 was published in Fascicle II.3 of the *Blue Book*. This file is an extract from the *Blue Book*. While the presentation and layout of the text might be slightly different from the *Blue Book* version, the contents of the file are identical to the *Blue Book* version and copyright conditions remain unchanged (see below).

2 In this Recommendation, the expression "Administration" is used for conciseness to indicate both a telecommunication administration and a recognized operating agency.

## © ITU 1988, 2007

All rights reserved. No part of this publication may be reproduced, by any means whatsoever, without the prior written permission of ITU.

#### USER DEMAND

#### 1 Introduction

1.1 Traffic offered to layers 1-3 of the ISDN can be modelled by distributions of arrival times and holding times (traffic variables). This Recommendation describes how these traffic variables are related to user demands at higher levels.

#### 2 General structure

2.1 This section describes the general process by which the distributions of arrival times and holding times (traffic variables) which determine the offered traffic to layers 1-3 may be derived from user demands. The process is illustrated in Figure 1/E.711 and described in detail in Annex B.

2.2 Through the mediation of Customer Premises Equipment (CPE), user demands are translated into sequences of requests for applications, teleservices, and bearer services.

2.3 An **application in an ISDN** is a sequence of teleservice and bearer service requests, predefined in order to satisfy a global communications need.

2.4 A **call pattern** is a specific sequence of events and inter-event times generated by a call demand and modelled by traffic variables as described in § 3 of this Recommendation. Each teleservice class can be modelled by a mix of call patterns, each corresponding to a set of teleservice attributes.

2.5 A **connection pattern** is a specific set of information transfer and general attributes which are significant for traffic engineering. Information transfer and general attributes are described in Recommendation I.210. Each call pattern can be served by one or more connection patterns

2.6 A teleservice has attributes that can be selected by the user, negotiated or selected by the service provider. The result of this selection procedure is a sequence of requests for connection patterns.

2.7 Annex A outlines the relations between user demands, applications, teleservices, bearer services and traffic significant attributes.

2.8 The mix of connection patterns determined by the process in turn determines the distributions of arrival times and holding times.

#### **3** Traffic variables

3.1 Traffic variables are expressed as distributions of arrival times and holding times. For traditional circuit switched services, the shapes of some distributions are such that they can be represented by the mean values. A discussion of traffic variables in the ISDN context is given in the following sections.

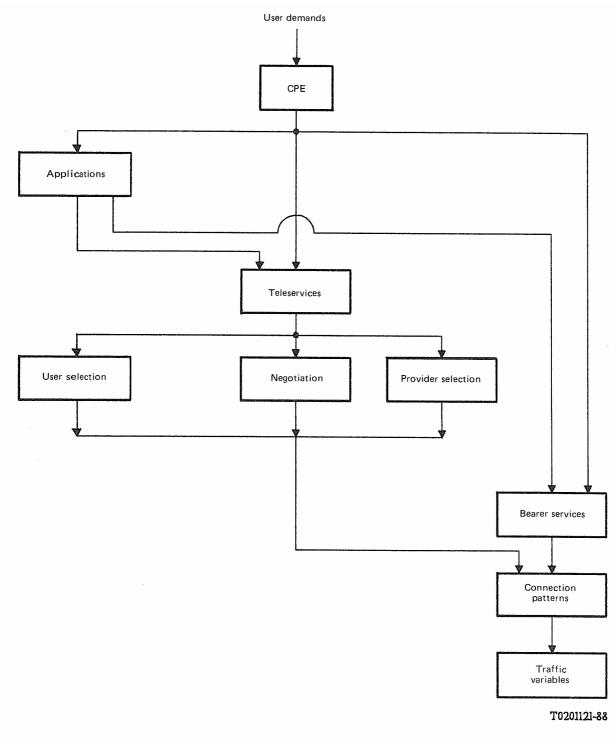
3.2 *Call variables* 

## 3.2.1 Arrival process

For traditional circuit switched services, the call attempt rate has, for practical purposes, been considered equivalent to the call demand rate. In the ISDN, on the contrary, this equivalence can no longer be assumed. Many teleservices will have attributes such that complex call attempt sequences are generated for each call demand. This will require the introduction of additional considerations such as:

- number of call attempts per call demand;
- number of negotiations per call demand;
- number of call demands requiring reservation.

The entire subject of call attempts sequences requires further study.



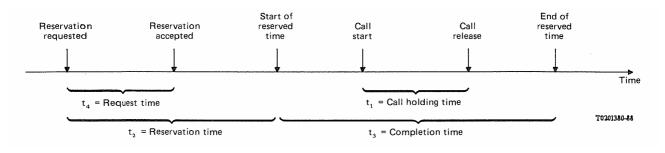
CPE Customer premises equipment

#### FIGURE 1/E.711

## Relation between user demands and traffic variables

#### 3.2.2 *Holding times*

For traditional circuit switched services, call holding time  $t_1$  is the only variable of interest. For reservation services, additional variables are needed to characterize reservation time  $t_2$ , completion time  $t_3$  and request time  $t_4$ . See Figure 2/E.711. (New holding times require further study.)



## FIGURE 2/E.711

#### Holding times for reservation services

#### 3.3 *Transaction variables*

Additional information beyond § 3.2 is needed for packet switching services.

For packet-switched services, the information content at the user level during a call may be produced in discrete transactions (intervals during which a user is continuously producing information). This subdivision is significant from a traffic point of view. See Figure 3/E.711.

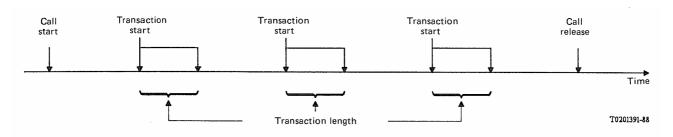
#### 3.3.1 Arrival process

The arrival process for transactions within a call is for further study.

#### 3.3.2 *Transaction length*

The transaction length as expressed in bits represents the workload offered by the transaction through the user/network interface. The distribution of transaction lengths is for further study.

*Note* – For transport purposes, the workload as related to single transactions within a specific call may undergo one or more segmentation stages. The entire subject of workload segmentation is for further study.



Note - Information transfer only occurs during the transactions.

#### FIGURE 3/E.711

#### Transactions of a packet-switched service

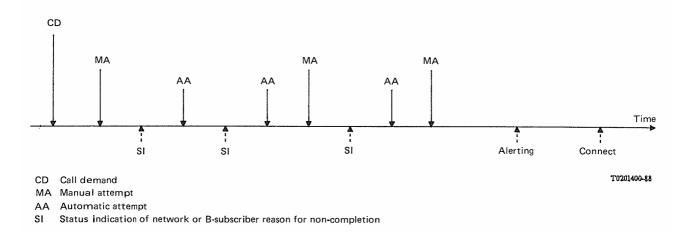
## 4 Examples

4.1 Traditional telephone service with lost calls cleared is usually characterized by mean arrival rate and mean holding times.

4.2 Telephone service in the ISDN, with a fast signalling system (Signalling System No. 7) and capabilities for automatic repetition, needs the introduction of a supplementary variable, namely the repetition rate, to evaluate the number of call attempts per call demand.

4.3 Personal computer communication using reservation services, associated with the supplementary services of automatic repetition and call waiting, is a teleservice giving rise to a complex call attempt sequence as illustrated in Figures 4/E.711 and 5/E.711.

In relating this service to user demand, many additional variables are needed as discussed in § 3. The control and user plane traffics must take into account not only the mean values but also other parameters characterizing the distributions.



## FIGURE 4/E.711



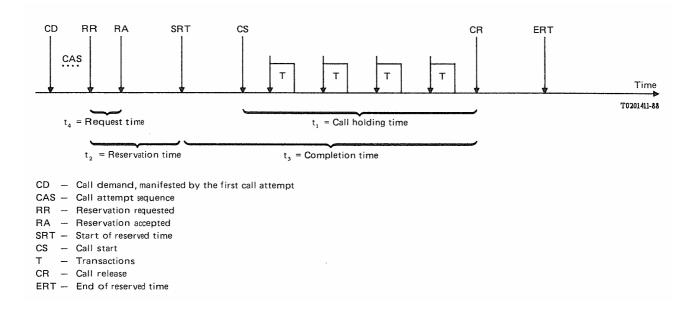


FIGURE 5/E.711

#### **General call pattern**

## ANNEX A

#### (to Recommendation E.711)

## Relation between user demands and attributes

#### A.1 Introduction

This Annex provides concrete examples relating user demands (applications, teleservices and bearer services) to attributes which are important for traffic engineering purposes. Tables are provided for illustrative purposes but it must be noted that these are based on a selective summarization of key attributes related to the I.200 Series of Recommendations. Thus they should be only interpreted as illustrations of the process.

#### A.2 User demand attributes

User demands are described by the following attributes:

- user service selections;
- access channels and rates (see Figure A-1/E.711);
- layer 7 to 1 protocols.

#### A.3 *Application characteristics*

Applications are described by the following characteristics:

- teleservices supporting the application;
- bearer services supporting the application;
- bearer capabilities supporting teleservices and bearer services.

Table A-1/E.711 gives the teleservices recommended in Recommendation I.240 together with the attributes which are important from a traffic engineering point of view. These comprise:

- information transfer mode;
- information transfer rate;
- information transfer capability;
- establishment of communication;
- symmetry;
- communication configuration.

As other teleservices are introduced into ISDN (e.g. electronic shopping) in the future, the traffic engineering attributes may expand (e.g. information handling processes).

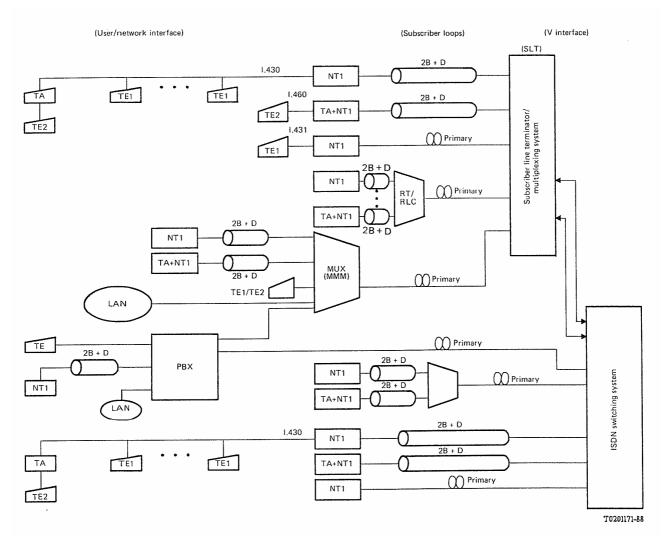
Table A-2/E.711 lists representative bearer services from which those required to support an application may be chosen.

## A.4 Teleservices

According to Recommendation I.210, a teleservice is the result of one of the following combinations:

- one basic teleservice;
- one basic teleservice plus one or more supplementary services.

Furthermore, a teleservice is implemented using bearer capabilties.



Note - The equipments and channels shown in this diagram are defined in Recommendations I.411 and I.412.

FIGURE A-1/E.711



TABLE A-1/E.711

	attributes
	their
	and
•	eservices
	I tel
-	Examples o

Information   Information transfer capability   Establishment of communication   Symmetry   Numetry   Po     Information   Information transfer rate transfer rate (kbit/s)   Information transfer capability   Establishment of communication   Symmetry   Po     Telephony   64 (max.)   ×   ×   ×   ×   Po     Teletex   64 (max.)   ×   ×   ×   ×   ×   ×   Po     Mixed mode   64 (max.)   × <td< th=""><th></th><th>Inforn</th><th>Information transfer mode</th><th>e</th><th></th><th></th><th></th><th></th><th></th><th></th><th></th><th></th></td<>		Inforn	Information transfer mode	e								
			Circuit mode <sup>a)</sup>									
Interaction tansfer rate (kbit/s)Unrestriction digitalBidirectional SymmetricBidirectional Asymmetric(kbit/s)digitalSpeechDemandReservedUnidirectional(kbit/s)(kbit/s)ssss64 (max.)xssss64 (max.)xssss64 (max.)xssss64 (max.)ssss64 (max.)sss <td>-</td> <td>Information</td> <td>Information transl</td> <td>fer capability</td> <td>Establishment of c</td> <td>communication</td> <td></td> <td>Symmetry</td> <td></td> <td>Commu</td> <td>Communication configuration</td> <td>uration</td>	-	Information	Information transl	fer capability	Establishment of c	communication		Symmetry		Commu	Communication configuration	uration
(kbit/s)digitalDeccnDefinitudReservedUndurectionalSymmetricAsymmetric $64 (max.)$ $x^b$ $x$ $x$ $x$ $x$ $x$ $x$ $x$ $x$ $64 (max.)$ $x^b$ $x$ $x$ $x$ $x$ $x$ $x$ $x$ $x$ $64 (max.)$ $x$ $x$ $x$ $x$ $x$ $x$ $x$ $x$ $x$ $64 (max.)$ $x$ $x$ $x$ $x$ $x$ $x$ $x$ $x$ $x$ $64 (max.)$ $x$ $x$ $x$ $x$ $x$ $x$ $x$ $x$ $x$ $64 (max.)$ $x$ $x$ $x$ $x$ $x$ $x$ $x$ $x$		transfer rate	Unrestriction	Casad	C	C	1	Bidirec	tional	Point-to-	لم المناحية من المراجع	Ducedenat
64 (max.) × × × ×   64 (max.) × <sup>b</sup> ) × × × ×   64 (max.) × × × × ×		(kbit/s)	digital	Deecu	Demanu	Keserveu	Unidirectional	Symmetric	Asymmetric	point	MuupoInt	DIOAUCASI
64 (max.) × <sup>b</sup> ) × ×   64 (max.) × × ×	Telephony	64 (max.)		×	×			×		×	×	
64 (max.) × × × × × 64 (max.) × × × × × × × × × × × × × × × × × × ×	Teletex	64 (max.)	X <sup>b)</sup>		×		×			×	×	
64 (max.) × × × × 64 (max.) × ×	Telefax 4	64 (max.)	×		×		×			×		
64 (max.) × × ×	Mixed mode	64 (max.)	×		×		×			×		
	Videotex	64 (max.)	×		×				×	×		

<sup>a)</sup> Packet mode is for further study.

<sup>b)</sup> Presently this service is provided by 3,1 kHz audio.

### TABLE A-2/E.711

#### **Bearer services**

Circuit mode (Recommendation 1.231)

64 kbit/s, unrestricted, 8 kHz structured 64 kbit/s, 8 kHz structured, usable for speech information transfer 64 kbit/s, 8 kHz structured, usable for 3.1 kHz audio information transfer Alternate speech / 64 kbit/s unrestricted, 8 kHz structured 2 × 64 kbit/s unrestricted, 8 kHz structured 384 kbit/s unrestricted, 8 kHz structured 1536 kbit/s unrestricted, 8 kHz structured 1920 kbit/s unrestricted, 8 kHz structured

*Packet mode* (Recommendation I.232)

Virtual call and permanent virtual circuit Connectionless User signalling

#### ANNEX B

(to Recommendation E.711)

## Traffic characterization

#### B.1 Introduction

B.1.1 This Annex describes a methodology for relating user demands to the traffic offered to layers 1-3 of the ISDN. The basic approach is to relate the mix of user demands to *call patterns* and *connection patterns*. These latter concepts are defined in §§ 2.4 and 2.5 and repeated below; between them, they contain all of the information needed to derive the distributions of arrival times and holding times.

B.1.2 Call patterns and connection patterns are the means by which the effects of user demands are described as they affect layers 1-3 of the ISDN network.

A call pattern is a specific sequence of events and inter-event times generated by a call demand and modelled by traffic variables as described in § 3 of this Recommendation.

A connection pattern is a specific set of information transfer and general attributes which are significant for traffic engineering. Information transfer and general attributes are described in Recommendation I.210.

Call patterns describe what happens at the user-network interfaces. Connection patterns describe what types of resources are used. Each call pattern can be served by one or more connection patterns.

## B.2 User/customer premises equipment characterization

#### B.2.1 User classes

The population of users can be divided into user classes characterized by the user selections of applications, teleservices and bearer services, and their rates of occurrence. Each class is associated with a penetration in the population.

#### B.2.2 Customer premises equipment (CPE) classes

The actual application, teleservice and bearer service requests presented to the network as a result of user selections are determined by the user's CPE type. Each user class can be subdivided into CPE classes characterized by the penetration of CPE types in that user class.

B.3 *Application characterization* 

For further study.

- B.4 *Teleservice characterization*
- B.4.1 *Teleservice classes*

The population of teleservices requested by user/CPE combinations may be subdivided into classes defined by the values of attributes significant for traffic engineering.

Teleservices, as defined in Recommendation I.240, are teleservice classes from the traffic point of view.

Of the attributes defined in Recommendation 1.210, the following are significant for traffic engineering:

- information transfer mode;
- information transfer rate;
- information transfer capability;
- establishment of communication;
- symmetry;
- communication configuration.

Each combination of attribute values defines a single teleservice class.

## B.4.2 Teleservices

Within each teleservice class, individual teleservices are defined by values of general attributes which are still under study in Study Group XVIII. Of particular significance for traffic engineering is the attribute "Supplementary services".

#### B.4.3 Demands for teleservice classes

Each user class/CPE class combination is characterized by rates of demand for teleservice classes. This characterization may be represented as shown in Table B-I/E.711. The contents of Table B-1/E.711 must be estimated by statistical studies.

### B.4.4 Teleservice demands

Combining the concepts of §§ B.4.1 and B.4.2, the total request rate for each teleservice class can be subdivided as shown in Table B-2/E.711.

The entries of Table B-2/E.711 must be estimated by statistical means.

#### B.4.5 *Call patterns*

For each individual teleservice there is one and only one corresponding call pattern. However, the same call pattern may be representative of several teleservices.

Multiplying the total rates in Table B-1/E.711 by the proportions shown in Table B-2/E.711, rates for each call pattern are obtained as shown in Table B-3/E.711.

## TABLE B-1/E.711

User class	CPE class	Teleservice class								
	(Note 1)	1	2	3						
	Х									
1	Y									
	Z									
2	t									
2	Z									
Totals										

#### Demands for teleservice classes

Note 1 - A given user class will not necessarily use all CPE classes.

Note 2 – Table entries are the rates at which the user/CPE combinations originate requests for each teleservice class.

## TABLE B-2/E.711

## Demand for individual teleservices

Teleservice class	General attribute combinations									
	1	2	3							
1										
2										
•										
Total										

Note – Table entries are the proportions of total requests for each teleservice class for each general attribute combination (defining an individual teleservice). Each row adds to unity.

#### TABLE B-3/E.711

Teleservice class	Call pattern								
	1	2	3						
1									
2									
•									
Total									

## Call pattern demands

*Note* – Table elements are the rates at which each teleservice class creates a demand for each call pattern.

## B.5 Connection pattern characterization

Each call pattern can be served by one or more connection patterns. A specific connection pattern corresponds to each set having as elements one value for each applicable bearer service attribute.

The breakdown in Table B-4/E.711 of the call patterns on the connection patterns is needed.

#### TABLE B-4/E.711

## Breakdown of the call pattern on the connection patterns

					C	Connexio	on patter	'n				
Call pattern				Packet	t mode					Circui		
<b>F</b>		On D-o	channel			On B-c	channel			(B-ch	annel)	
	1		i		1		j		1		k	
CP1												
CPn												
Total												

*Note 1* – Table entries are the proportions of the nth call pattern served by the different connection patterns.

Note 2 – The total on the columns gives the total rate on each connection pattern.

*Note 3* – The sums on the rows may be useful for designing priority classes.

Using Tables B-3/E.711 and B-4/E.711, Table B-5/E.711 can be obtained.

## TABLE B-5/E.711

## Rate of the call demands requiring a specific connection pattern.

Connexion patterns	Rate
XP1	
XP2	
•	
XPn	
Total	

## Bibliography

BONATTI (M.), GIACOBBO SCAVO (G.), ROVERI (A.), VERRI (L.): Terminal exchange access system for NB-ISDN: Key issues for a traffic reference model. *Proc. 12th ITC,* paper 4.1A.3, Turin, 1988.

## ITU-T E-SERIES RECOMMENDATIONS

## OVERALL NETWORK OPERATION, TELEPHONE SERVICE, SERVICE OPERATION AND HUMAN FACTORS

NTERNATIONAL OPERATION	
Definitions	Е.100-Е.103
General provisions concerning Administrations	E.104–E.119
General provisions concerning users	E.120-E.139
Operation of international telephone services	E.140-E.159
Numbering plan of the international telephone service	E.160-E.169
International routing plan	E.170-E.179
Tones in national signalling systems	E.180-E.189
Numbering plan of the international telephone service	E.190-E.199
Maritime mobile service and public land mobile service	E.200-E.229
OPERATIONAL PROVISIONS RELATING TO CHARGING AND ACCOUNTING IN THE INTERNATIONAL TELEPHONE SERVICE	
Charging in the international telephone service	E.230-E.249
Measuring and recording call durations for accounting purposes	E.260-E.269
UTILIZATION OF THE INTERNATIONAL TELEPHONE NETWORK FOR NON-TELEPHONY APPLICATIONS	
General	E.300-E.319
Phototelegraphy	E.320-E.329
ISDN PROVISIONS CONCERNING USERS	
International routing plan	E.350-E.399
QUALITY OF SERVICE, NETWORK MANAGEMENT AND TRAFFIC ENGINEERING	
NETWORK MANAGEMENT	
International service statistics	E.400-E.409
International network management	E.410-E.419
Checking the quality of the international telephone service	E.420-E.489
TRAFFIC ENGINEERING	
Measurement and recording of traffic	E.490-E.505
Forecasting of traffic	E.506-E.509
Determination of the number of circuits in manual operation	E.510-E.519
Determination of the number of circuits in automatic and semi-automatic operation	E.520-E.539
Grade of service	E.540-E.599
Definitions	E.600-E.649
ISDN traffic engineering	Е.700-Е.749
Mobile network traffic engineering	E.750-E.799
QUALITY OF TELECOMMUNICATION SERVICES: CONCEPTS, MODELS, OBJECTIVES AND DEPENDABILITY PLANNING	
Terms and definitions related to the quality of telecommunication services	E.800-E.809
Models for telecommunication services	E.810-E.844
Objectives for quality of service and related concepts of telecommunication services	E.845-E.859
Use of quality of service objectives for planning of telecommunication networks	E.860-E.879
Field data collection and evaluation on the performance of equipment, networks and services	E.880-E.899

For further details, please refer to ITU-T List of Recommendations.

	ITU-T RECOMMENDATIONS SERIES
Series A	Organization of the work of the ITU-T
Series B	Means of expression: definitions, symbols, classification
Series C	General telecommunication statistics
Series D	General tariff principles
Series E	Overall network operation, telephone service, service operation and human factors
Series F	Non-telephone telecommunication services
Series G	Transmission systems and media, digital systems and networks
Series H	Audiovisual and multimedia systems
Series I	Integrated services digital network
Series J	Transmission of television, sound programme and other multimedia signals
Series K	Protection against interference
Series L	Construction, installation and protection of cables and other elements of outside plant
Series M	TMN and network maintenance: international transmission systems, telephone circuits, telegraphy, facsimile and leased circuits
Series N	Maintenance: international sound programme and television transmission circuits
Series O	Specifications of measuring equipment
Series P	Telephone transmission quality, telephone installations, local line networks
Series Q	Switching and signalling
Series R	Telegraph transmission
Series S	Telegraph services terminal equipment
Series T	Terminals for telematic services
Series U	Telegraph switching
Series V	Data communication over the telephone network
Series X	Data networks and open system communications
Series Y	Global information infrastructure and Internet protocol aspects
Series Z	Languages and general software aspects for telecommunication systems

٦