## ITU-T

TELECOMMUNICATION STANDARDIZATION SECTOR OF ITU



SERIES Y: GLOBAL INFORMATION INFRASTRUCTURE, INTERNET PROTOCOL ASPECTS, NEXT-GENERATION NETWORKS, INTERNET OF THINGS AND SMART CITIES

**Cloud Computing** 

# Cloud computing – Overview and functional requirements for data storage federation

Recommendation ITU-T Y.3505

1-0-1



#### **ITU-T Y-SERIES RECOMMENDATIONS**

## GLOBAL INFORMATION INFRASTRUCTURE, INTERNET PROTOCOL ASPECTS, NEXT-GENERATION NETWORKS, INTERNET OF THINGS AND SMART CITIES

GLOBAL INFORMATION INFRASTRUCTURE	
General	Y.100-Y.199
Services, applications and middleware	Y.200-Y.299
Network aspects	Y.300-Y.399
Interfaces and protocols	Y.400-Y.499
Numbering, addressing and naming	Y.500-Y.599
Operation, administration and maintenance	Y.600-Y.699
Security	Y.700-Y.799
Performances	Y.800-Y.899
INTERNET PROTOCOL ASPECTS	
General	Y.1000-Y.1099
Services and applications	Y.1100-Y.1199
Architecture, access, network capabilities and resource management	Y.1200-Y.1299
Transport	Y.1300-Y.1399
Interworking	Y.1400-Y.1499
Quality of service and network performance	Y.1500-Y.1599
Signalling	Y.1600-Y.1699
Operation, administration and maintenance	Y.1700-Y.1799
Charging	Y.1800-Y.1899
IPTV over NGN	Y.1900-Y.1999
NEXT GENERATION NETWORKS	
Frameworks and functional architecture models	Y.2000-Y.2099
Quality of Service and performance	Y.2100-Y.2199
Service aspects: Service capabilities and service architecture	Y.2200-Y.2249
Service aspects: Interoperability of services and networks in NGN	Y.2250-Y.2299
Enhancements to NGN	Y.2300-Y.2399
Network management	Y.2400-Y.2499
Computing power networks	Y.2500-Y.2599
Packet-based Networks	Y.2600-Y.2699
Security	Y.2700-Y.2799
Generalized mobility	Y.2800-Y.2899
Carrier grade open environment	Y.2900-Y.2999
FUTURE NETWORKS	Y.3000-Y.3499
CLOUD COMPUTING	Y.3500-Y.3599
BIG DATA	Y.3600-Y.3799
QUANTUM KEY DISTRIBUTION NETWORKS	Y.3800-Y.3999
INTERNET OF THINGS AND SMART CITIES AND COMMUNITIES	
General	Y.4000-Y.4049
Definitions and terminologies	Y.4050-Y.4099
Requirements and use cases	Y.4100-Y.4249
Infrastructure, connectivity and networks	Y.4250-Y.4399
Frameworks, architectures and protocols	Y.4400-Y.4549
Services, applications, computation and data processing	Y.4550-Y.4699
Management, control and performance	Y.4700-Y.4799
Identification and security	Y.4800-Y.4899
Evaluation and assessment	Y.4900-Y.4999

For further details, please refer to the list of ITU-T Recommendations.

#### **Recommendation ITU-T Y.3505**

#### Cloud computing – Overview and functional requirements for data storage federation

#### Summary

Recommendation ITU-T Y.3505 provides overview and functional requirements of data storage federation. Data storage federation provides a single virtual volume from multiple data sources in heterogeneous storages. In this Recommendation, configuration for logical components, and ecosystem of data storage federation as well as cloud computing based data storage federation are introduced for data storage federation. Functional requirements are derived from use cases.

#### History

Edition	Recommendation	Approval	Study Group	Unique ID*
1.0	ITU-T Y.3505	2018-05-29	13	11.1002/1000/13616
2.0	ITU-T Y.3505	2022-02-13	13	11.1002/1000/14941

#### Keywords

Cloud computing, data storage federation, functional requirement.

i

<sup>\*</sup> To access the Recommendation, type the URL http://handle.itu.int/ in the address field of your web browser, followed by the Recommendation's unique ID. For example, <u>http://handle.itu.int/11.1002/1000/</u> <u>11830-en</u>.

#### FOREWORD

The International Telecommunication Union (ITU) is the United Nations specialized agency in the field of telecommunications, information and communication technologies (ICTs). The ITU Telecommunication Standardization Sector (ITU-T) is a permanent organ of ITU. ITU-T is responsible for studying technical, operating and tariff questions and issuing Recommendations on them with a view to standardizing telecommunications on a worldwide basis.

The World Telecommunication Standardization Assembly (WTSA), which meets every four years, establishes the topics for study by the ITU-T study groups which, in turn, produce Recommendations on these topics.

The approval of ITU-T Recommendations is covered by the procedure laid down in WTSA Resolution 1.

In some areas of information technology which fall within ITU-T's purview, the necessary standards are prepared on a collaborative basis with ISO and IEC.

#### NOTE

In this Recommendation, the expression "Administration" is used for conciseness to indicate both a telecommunication administration and a recognized operating agency.

Compliance with this Recommendation is voluntary. However, the Recommendation may contain certain mandatory provisions (to ensure, e.g., interoperability or applicability) and compliance with the Recommendation is achieved when all of these mandatory provisions are met. The words "shall" or some other obligatory language such as "must" and the negative equivalents are used to express requirements. The use of such words does not suggest that compliance with the Recommendation is required of any party.

#### INTELLECTUAL PROPERTY RIGHTS

ITU draws attention to the possibility that the practice or implementation of this Recommendation may involve the use of a claimed Intellectual Property Right. ITU takes no position concerning the evidence, validity or applicability of claimed Intellectual Property Rights, whether asserted by ITU members or others outside of the Recommendation development process.

As of the date of approval of this Recommendation, ITU had received notice of intellectual property, protected by patents/software copyrights, which may be required to implement this Recommendation. However, implementers are cautioned that this may not represent the latest information and are therefore strongly urged to consult the appropriate ITU-T databases available via the ITU-T website at <a href="http://www.itu.int/ITU-T/ipr/">http://www.itu.int/ITU-T/ipr/</a>.

#### © ITU 2022

All rights reserved. No part of this publication may be reproduced, by any means whatsoever, without the prior written permission of ITU.

#### **Table of Contents**

## Page

1	Scope		
2	Referen	ces	
3	Definiti	ons	
	3.1	Terms defined elsewhere	
	3.2	Terms defined in this Recommendation	
4	Abbrevi	iations and acronyms	
5	Conven	tions	
6	Overvie	ew of data storage federation	
	6.1	Introduction to data storage federation	
	6.2	Benefits of the data storage federation	
	6.3	Configuration of logical components for data storage federation	
	6.4	Ecosystem of data storage federation	
7	Cloud c	omputing based data storage federation system context	
	7.1	CSP:storage federation provider (CSP:SFP)	
	7.2	CSP:data manipulation provider (CSP:DMP)	1
8	Function	nal requirements for data storage federation	1
	8.1	Storage connection requirements	1
	8.2	Data manipulation requirements	1
	8.3	Storage federation requirements	1
	8.4	Metadata and policy management requirements	1
9	Security	considerations	1
Apper	-	Jse case of data storage federation	1
	I.1	Storing a user file dispersedly	1
	I.2	Data sharing between customers	1
	I.3	Multiple storage types and access mechanisms for data access	1
	I.4	Policy-driven provision and management of DSF local storage	1
	I.5	Policy-driven provisioning and management of data	1
	I.6	Data virtualization CSP:SFP	1
	I.7	Efficient data storage management	2
	I.8	The data read/write cache and parallel distributed file for performance enhancement	2
	I.9	Data storage federation and management	2
	I.10	A use case of storage optimization	2
	I.11	The use case for data storage federation management	2
	I.12	Registration of data storage for federation service	
	I.13	Provision of virtual storage pool for single virtual volume	-
Apper	ndix II –	Comparison analysis between cloud computing and data storage federation	
Biblic	graphy		3

#### **Recommendation ITU-T Y.3505**

#### Cloud computing – Overview and functional requirements for data storage federation

#### 1 Scope

This Recommendation provides overview and functional requirements of data storage federation including benefits, configuration for logical components, and ecosystem of data storage federation as well as cloud computing based data storage federation. The functional requirements provided in this Recommendation are derived from use cases.

#### 2 References

The following ITU-T Recommendations and other references contain provisions which, through reference in this text, constitute provisions of this Recommendation. At the time of publication, the editions indicated were valid. All Recommendations and other references are subject to revision; users of this Recommendation are therefore encouraged to investigate the possibility of applying the most recent edition of the Recommendations and other references listed below. A list of the currently valid ITU-T Recommendations is regularly published. The reference to a document within this Recommendation does not give it, as a stand-alone document, the status of a Recommendation.

[ITU-T Y.3500]	Recommendation ITU-T Y.3500 (2014), <i>Information technology – Cloud computing – Overview and vocabulary</i> .
[ITU-T Y.3502]	Recommendation ITU-T Y.3502 (2014), <i>Information technology – Cloud</i> computing – Reference architecture.

#### **3** Definitions

#### 3.1 Terms defined elsewhere

This Recommendation uses the following terms defined elsewhere:

**3.1.1** activity [ITU-T Y.3502]: A specified pursuit or set of tasks.

**3.1.2 cloud computing** [ITU-T Y.3500]: Paradigm for enabling network access to a scalable and elastic pool of shareable physical or virtual resources with self-service provisioning and administration on-demand.

NOTE – Examples of resources include servers, operating systems, networks, software, applications, and storage equipment.

**3.1.3** cloud service customer [ITU-T Y.3500]: Party which is in a business relationship for the purpose of using cloud services.

NOTE – A business relationship does not necessarily imply financial agreements.

3.1.4 cloud service provider [ITU-T Y.3500]: Party which makes cloud services available.

**3.1.5** metadata [b-ISO/IEC 2382]: Data about data or data elements, possibly including their data descriptions, and data about data ownership, access paths, access rights and data volatility.

**3.1.6** role [ITU-T Y.3502]: A set of activities that serves a common purpose.

**3.1.7** sub-role [ITU-T Y.3502]: A subset of the activities of a given role.

1

#### **3.2** Terms defined in this Recommendation

This Recommendation defines the following terms:

**3.2.1 data storage federation**: A processing to provide a single virtual volume from the multiple heterogeneous data storages using storage virtualization.

NOTE – In this Recommendation, heterogeneous storage refers to DSF local storage.

**3.2.2 DSF local storage**: A physical storage to be integrated.

NOTE – DSF local storage includes on-premise storage (e.g., main memory, non-volatile memory express, solid-state disk, hard disk drive, serial attached SCSI, Internet SCSI storage and network-attached storage, object-based storage device, intelligent storage device, etc.), and cloud storage with different management units such as block, object, and file.

**3.2.3** single virtual volume: A virtual storage unit provided in forms of a block device, file, or object-based storage.

NOTE - Customer of single virtual volume includes an end-user, server, operating system, and application.

**3.2.4** storage virtualization: An abstraction of storage resource to provide logical storage.

NOTE – The abstraction includes consolidating the different type of storages into virtual storage pool as well as dividing virtual storage pool into a single virtual volume.

**3.2.5** virtual storage pool: A logical storage by integration of DSF local storage.

#### 4 Abbreviations and acronyms

This Recommendation uses the following abbreviations and acronyms:

- API Application Programming Interface
- CCRA Cloud Computing Reference Architecture
- CRUD Create Read Update Delete
- CSC Cloud Service Customer
- CSM Cloud Service Manager
- CSP Cloud Service Provider
- CSU Cloud Service User
- DMP Data Manipulation Provider
- DSF Data Storage Federation
- FTP File Transfer Protocol
- GUI Graphical User Interface
- iSCSI Internet Small Computer System Interface
- NFS Network File System
- NVMe Non-Volatile Memory express
- PCIe Peripheral Component Interconnect express
- RAM Random Access Memory
- SCSI Small Computer System Interface
- SFP Storage Federation Provider
- SFTP Secure Fire Transfer Protocol
- SMB Server Message Block
- SSD Solid State Disk

#### 5 Conventions

In this Recommendation:

The keywords "**is required to**" indicate a requirement which must be strictly followed and from which no deviation is permitted if conformance to this Recommendation is to be claimed.

The keywords "**is recommended**" indicate a requirement which is recommended but which is not absolutely required. Thus, this requirement need not be present to claim conformance.

#### 6 Overview of data storage federation

#### 6.1 Introduction to data storage federation

Increasing data services in many industries, which use big volumes of data with various data types, has led to a tremendous growth in storage capacity needs. Storage users encounter difficulties to utilize various storages due to the different access mechanisms of each storage, and the different storage capabilities of each storage type. In order to resolve these difficulties, data storage federation (DSF) supports customers to utilize their data storages efficiently by the federation of heterogeneous storages including cloud storage and on-premise storage.

DSF integrates the DSF local storage into a virtual storage pool and creates a single virtual volume in the virtual storage pool as shown in Figure 6-1.

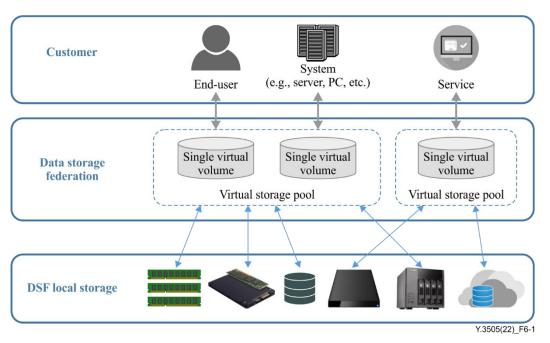


Figure 6-1 – Concept of data storage federation

DSF provides a single virtual volume for a customer with a single access point, and also provides storage access mechanisms to DSF local storage.

When a customer requests the single virtual volume the customer's requirements, DSF creates a single virtual volume in the virtual storage pool which meets the customer's requirement by storage operations. In accordance with customer requests to use the single virtual volume, storage operations are performed such as creating, deleting and scaling storage (single virtual volume) by DSF.

Examples of basic storage operations are described in detail as follows:

creating: connecting DSF local storage, creating virtual storage pool, and creating single virtual volume;

- deleting: deleting single virtual volume, deleting virtual storage pool, and disconnecting DSF local storage;
- **scaling**: extending single virtual volume, extending virtual storage pool, and attaching another DSF local storage.

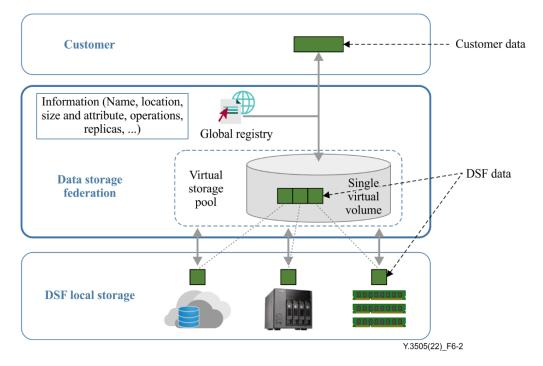


Figure 6-2 – Example of customer data manipulation in DSF

Figure 6-2 shows an example flow of data manipulation in DSF. When a customer stores customer data in a single virtual volume, DSF manipulates the customer data by data operations. By the execution of data operation, the customer data is fragmented to DSF data, which is stored to DSF local storage. The name and location of the customer data is registered in the global registry. The global registry is a data set for customer data information.

NOTE 1 – DSF data is a manipulated customer data in DSF, and is permanently stored on DSF local storage. It includes fragmented, encrypted, de-duplicated and compressed customer data.

NOTE 2 – The information of customer data includes the location, size and attributes, etc. This information is taken from data operation metadata and storage management metadata.

According to customer requests to use data in a single virtual volume, the data operations are performed such as creating, reading, updating, deleting, searching, and sharing data by DSF.

Examples of basic data operations in DSF are described as follows:

- creating: fragmenting customer data, storing them to DSF local storage, and registering data name and locations to global registry;
- reading: searching data name and location in global registry, loading fragmented data from the DSF local storage and combining the fragmented data;
- **updating**: searching data name and location in global registry, updating customer data to DSF local storage, updating changes to global registry;
- **deleting**: searching data location in global registry, removing data location from global registry, and deleting fragmented data in the DSF local storage;
- **searching**: searching data name in global registry;
- **sharing**: searching data name, and changing attribute in global registry to share.

#### 6.2 Benefits of the data storage federation

DSF provides beneficial features from the customer perspective such as cost, technical function, service enhancement and resource utilization as follows:

- **Easy storage management**: simple management by using a single user interface and centralized monitoring;
- **Cost-effectiveness**: reduction of storage usage cost by archiving customer data to a cheaper DSF local storage;
- **Performance enhancement**: improvement of data access performance by storing data to high-speed storage such as main memory, RAM, NVMe, etc.;
- **Data availability**: increase of availability by replicating the data and storing to another DSF local storage;
- Storage scalability: easy scaling storage resources by supporting on-demand storage capacity;
- Storage utilization improvement: improvement of storage utilization by combining two or more DSF local storages to store large data;
- **Data security**: storing secure data by splitting an important file into multiple fragments to be stored in different DSF local storage;
- **Data management transparency**: the convenience of data management for data discovery, use of data without knowledge of data location, storage type, data format.

#### 6.3 Configuration of logical components for data storage federation

Figure 6-3 shows the general configuration for logical components of DSF. The logical components consist of customer, storage connection, data manipulation, data distribution and storing, DSF local storage management, provision and policy management, and DSF local storage including cloud and on-premise storage.

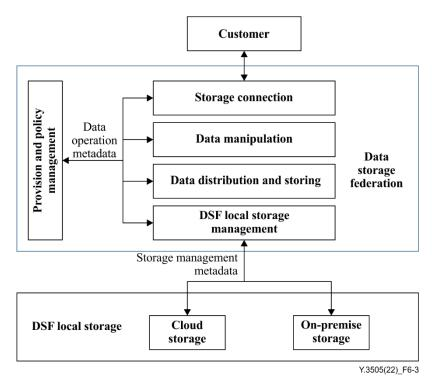


Figure 6-3 – General configuration for DSF

Storage connection component provides:

- an interface for a single virtual volume for a customer;
- a customer access mechanism to connect a single virtual volume;
  - NOTE 1 The customer access mechanism includes the different types of protocols according to the storage type (e.g., Internet small computer system interface (iSCSI) for block device storage, SMB, NFS, SFTP, FTP for file-based storage, the Restful API for object-based storage, etc.).
- corresponding protocols or I/O interfaces of single virtual volume;
- acceleration of protocols for performance enhancement.

Data manipulation component provides:

- virtual storage pool;
- configuration for virtual storage pool without considering the actual location of the data;
- the write buffer or read cache for customer data;
- enhancement of the read and write response time using high-speed storages for buffer and cache;

NOTE 2 – The high-speed storage includes main memory, non-volatile memory express (NVMe), SSD and PCIe flash cards.

– data management for snapshots, fast replication, and distributed transaction logs.

Data distribution and storing component provides:

- the optimization of writing data to DSF local storage to minimize writing and accessing time;
- data fragmentation to distribute and store in DSF local storage;
- NOTE 3 Data fragmentation is a method to distribute and store customer data in other storages.
- the encryption/decryption and compression/decompression of data fragments.
  - NOTE 4 The encryption and compression are taken into account by customer's demands.

DSF local storage management component provides:

- connections to DSF local storage;
- storage tiering of data according to the storage performance, time of data usage and data access frequency.

NOTE 5- Storage tiering is the action to distribute and collocate data across multiple storage tiers in hierarchical manner.

NOTE 6 – This component automatically moves data between the various storage tiers according to the characteristics of the data.

NOTE 7 – When data is initially created, it is stored in high-speed storage. When data access frequency is low, it is moved to a lower-speed storage.

Provisioning and policy management component provides:

- the configurations and controls of logical components;
- the policy management of data storage and data manipulation;

NOTE 8 – Policy for data storage includes back-up, snapshot, scaling, recovery, data caching, thinprovisioning, tiering, storage type (file, block, object), etc.

NOTE 9 – Policy of data manipulation includes sharing support, read/write, replication, data migration, fragmentation, encryption, compression, de-duplication, etc.

- the provision of single virtual volume in virtual storage pool.

Two kinds of metadata are shown in Figure 6-3 as follows:

- Data operation metadata is a description required to perform data operation. It includes the attribute of virtual storage pool and single virtual volume. It includes transaction log, and DSF data attribute of read/write caching, snapshot, replication, fragmentation, etc.
- Storage operation metadata is a description required to perform storage operation. It includes the location of DSF local storage, interface, API for customer data operation, read/write speed, storage capacity, etc.

#### 6.4 Ecosystem of data storage federation

This clause identifies roles and sub-roles of the DSF ecosystem. In addition, relationships among roles and sub-roles are specified.

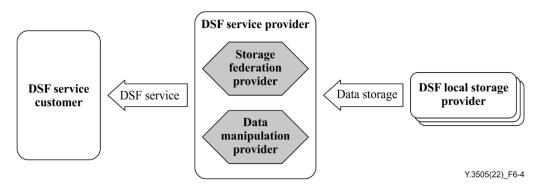


Figure 6-4 – Data storage federation ecosystem

DSF service is a service to provide single virtual volume and policies, and it is offered by DSF service provider.

The DSF ecosystem includes the following roles as shown in Figure 6-4:

- DSF service customer;
- DSF service provider;
- DSF local storage provider.

#### 6.4.1 DSF service customer

The DSF service customer uses DSF service including a single virtual volume and policies from DSF service provider. DSF service customer's activity includes:

– Use DSF service.

#### 6.4.2 DSF service provider

The DSF service provider federates DSF local storage and provides DSF service with an access mechanism.

The DSF service provider role consists of two sub-roles:

- Storage federation provider;
- Data manipulation provider.

#### 6.4.2.1 Storage federation provider

The storage federation provider provides a single virtual volume by federation of DSF local storage. Storage federation provider's activities include:

- providing virtual storage pool;
- providing single virtual volume;

- managing storage management metadata;
- managing data storage policy.

#### 6.4.2.2 Data manipulation provider

The data manipulation provider provides DSF data by manipulation, and manages data operation metadata and data manipulation policy (see clause 6.3). Data manipulation provider's activities include:

- manipulating DSF data;
- managing data operation metadata;
- managing data manipulation policy.

#### 6.4.3 DSF local storage provider

The DSF local storage provider provides DSF local storage and interfaces to use it. DSF local storage provider's activity includes:

– provide DSF local storage.

#### 7 Cloud computing based data storage federation system context

This clause describes how cloud computing can support the three main roles of the DSF ecosystem: DSF service customer, DSF service provider, and DSF local storage provider.

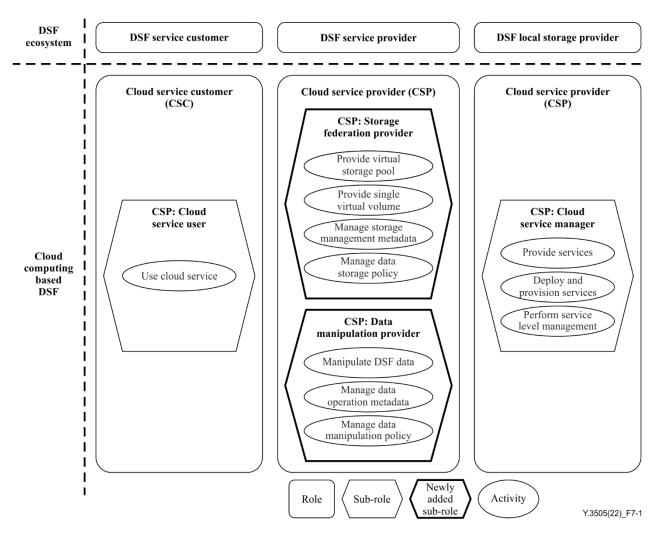
By using cloud computing roles, sub-roles and activities, cloud computing based DSF supports more extensible features by facilitating on-premise storage resources which connects personal and enterprise storage resources.

The cloud computing based DSF context is defined with new sub-roles and activities based on cloud computing reference architecture (CCRA) [ITU-T Y.3502]. For cloud computing based DSF, CSP:storage federation provider(CSP:SFP) for federation of DSF local storage and CSP:data manipulation provider(CSP:DMP) for management of DSF data and policies are defined to utilize DSF local storage as shown in Table 7-1.

Table 7-1 – Mapping roles and sub-roles between data storage federation ecosystem and cloud	
computing based DSF system context	

Roles and sub-roles of	Sub-roles of cloud computing based DSF
DSF ecosystem	system context
DSF service customer	CSC:cloud service user(CSC:CSU)
DSF service provider:storage federation provider,	CSP:storage federation provider(CSP:SFP),
DSF service provider:data manipulation provider	CSP:data manipulation provider (CSP:DMP)
DSF local storage provider	CSP:cloud service manager(CSP:CSM)

Figure 7-1 illustrates the cloud computing sub-roles related to DSF. This figure also identifies activities for DSF and assigns them to cloud computing sub-roles, and illustrates how cloud computing supports DSF service from the perspective of CSP:SFP and CSP:DMP. The cloud computing based DSF utilizes other sub-roles of CSP.



#### Figure 7-1 – Cloud computing based DSF context and its relationship with DSF ecosystem

#### 7.1 CSP:storage federation provider (CSP:SFP)

CSP:storage federation provider (CSP:SFP) is responsible for the federation of DSF local storage. CSP:SFP's activities include:

- providing virtual storage pool;
- providing single virtual volume;
- managing storage management metadata;
- managing data storage policy.

#### 7.1.1 Provide virtual storage pool

This activity involves integrating and managing DSF local storage to make a logical storage.

This activity involves:

- performing storage operation (see clause 6.1);
- managing virtual storage pool;
- delegating customer credentials of DSF local storage.

#### 7.1.2 Provide single virtual volume

This activity involves providing and processing a way to use a single virtual volume for a CSC:CSU.

This activity involves:

managing single virtual volume;

- providing a user access mechanism for CSC:CSUs;
- performing storage operation (see clause 6.1).

#### 7.1.3 Manage storage management metadata

This activity involves creating, updating, and deleting metadata (see clause 6.3) for virtual storage pool and single virtual volume.

This activity involves:

- creating storage management metadata of DSF data;
- updating storage management metadata on changes;
- deleting storage management metadata.

#### 7.1.4 Manage data storage policy

This activity involves management of data storage policy.

This activity involves:

- creating data storage policy;
- triggering data storage policy;
- updating data storage policy;
- deleting data storage policy.

#### 7.2 CSP:data manipulation provider (CSP:DMP)

CSP:data manipulation provider (CSP:DMP) is responsible for operation of DSF data and management of data manipulation policy. CSP:DMP's activities include:

- manipulating DSF data;
- managing data operation metadata;
- managing data manipulation policy.

#### 7.2.1 Manipulate DSF data

This activity involves DSF data operation for CSC:CSU by data virtualization.

This activity involves:

– performing data operation (see clause 6.1).

NOTE 1 – Data virtualization is abstraction of multiple data resources into the logical data resource. NOTE 2 – Multiple data resources include object storage, file storage, and block storage.

#### 7.2.2 Manage data operation metadata

This activity involves creating, updating, and deleting metadata (see clause 6.3) for DSF data.

This activity involves:

- creating data operation metadata of DSF data;
- updating data operation metadata on changes;
- deleting data operation metadata.

#### 7.2.3 Manage data manipulation policy

This activity involves management of data manipulation policy.

This activity involves:

– creating data manipulation policy;

- triggering data manipulation policy;
- updating data manipulation policy;
- deleting data manipulation policy.

#### 8 Functional requirements for data storage federation

This clause describes the requirements for data storage federation.

#### 8.1 Storage connection requirements

1) It is required that CSP:SFP provide an interface to connect DSF local storage.

NOTE 1 - The interface to connect DSF local storage refers to the direct interfaces (i.e., object or block storage interface), or a proxy interface to configure several types of storages interface with software program.

NOTE 2 – The software program includes software agent, daemon, web worker and RESTful API for interface to DSF local storage.

NOTE 3 – The proxy interface connects DSF local storage by automatically detecting the interface with software program.

2) It is required that CSP:SFP provide a user interface for CSC:CSU to use a single virtual volume.

NOTE 4 – User interface includes graphical user interface, web application, or the dedicated client for CSC:CSU to access a single virtual volume.

- 3) It is recommended that CSP:SFP apply the changes of CSC:CSU's access mechanism according to the storage type of single virtual volume.
- 4) It is required that CSP:DMP translate data operation to corresponding interface of DSF local storage.

NOTE 5 - Corresponding interface includes API, I/O interface, execution commands with driver, etc.

NOTE 6 – Single virtual volume on virtual storage pool sends disk access command (read or write) through data distribution and storing to DSF local storage management to translate.

NOTE 7 – Translation between data operations includes checking target identification for which DSF local storage to use.

NOTE 8 – Target identification includes physical address, block ID and target API corresponding DSF local storage to use.

- 5) It is recommended that CSP:SFP provide secure access mechanism to use single virtual volume for CSC:CSU.
- 6) It is required that CSP:DMP provide the registration of the CSC:CSU's requirements.

NOTE 9 – The requirements of CSC:CSU include data storage capacity, access mechanism, storage types of single virtual volume, data safety, data mobility, performance information, polices, etc.

NOTE 10 – Performance information are read/write I/O bandwidth, network bandwidth, storage capacity, storage types, I/O latency, network latency, etc.

- 7) It is required that CSP:SFP provide the seamless connection of DSF local storage interface to communicate with DSF local storage.
- 8) It is required that CSP:SFP provide various storage types of virtual storage pool with interface to connect DSF local storage.

NOTE 11 – Storage types of virtual storage pools include main-memory, SSD or NVMe, HDD based storage pool, network-based storage pool, etc.

NOTE 12 – Virtual storage pool has the logically mapped area of storage unified with one storage volume between different types of DSF local storages which has the combined direct interface (such as storage driver or direct I/O interfaces without buffer).

NOTE 13 – CSP provides an interface for creating and managing a virtual storage pool that connects various types of storages, and CSP receive the request based on the performance information to use a single virtual volume on virtual storage pool that CSC creates.

9) It is recommended that CSP:SFP provide single virtual volume according to CSC:CSU's requirements.

NOTE 14 – CSC:CSU selects single virtual volume which has the requirements for the lowest latency, the best bandwidth and huge capacity included in performance information.

#### 8.2 Data manipulation requirements

- 1) It is required that CSP:DMP provide the execution of CSC:CSU's CRUD data operation. NOTE 1 – CRUD data operation includes creating, reading, updating and deleting data.
- 2) It is required that CSP:DMP provide the searching for data operation from CSC:CSU's data using query to global registry.
- 3) It is recommended that CSP:DMP provide the sharing for data operation by updating of sharing status of DSF data in global registry after checking sharing status of DSF data.

NOTE 2 – Data sharing means that same DSF data is shared during data operation.

NOTE 3 – Sharing status of DSF data is an information about if DSF data is shared or not.

4) It is recommended that CSP:DMP provide the capacity saving of data storage using deduplication or compression of DSF data.

NOTE 4 – De-duplication removes the duplicated parts between data and files in virtual storage pool and DSF local storage using main memory, RAM, NVMe, etc.

- 5) It is recommended that CSP:DMP provide DSF data encryption/decryption for data transfer to DSF local storage.
- 6) It is required that CSP:DMP provide data recovery of CSC:CSU from system failure.

NOTE 5 – Data recovery refers to restoring the most recently used CSC:CSU's data preventing data loss due to errors from the storage, and network connection failure.

7) It is recommended that CSP:DMP provide DSF data migration to available DSF local storage for resilience and cost efficiency of the storage space.

NOTE 6 – The data migration for the resilience and cost efficiency of the data storage space is automatically performed without user intervention or recognition.

- 8) It is required that the CSP:DMP provide the validation of DSF data on data operation to check the data integrity.
- 9) It is required that CSP:DMP support CSC:CSU's data consistency for the replicated DSF data.

NOTE 7 –Data consistency means that CSP:DMP correctly backs up current DSF data in order to recover CSC:CSU's data on storage failure.

10) It is required that CSP:DMP support CSC:CSU's data transparency.

NOTE 8 –Data transparency means that CSC:CSU's data can be accessed without knowing the location.

#### 8.3 Storage federation requirements

- 1) It is recommended that CSP:SFP provide the performance information of DSF local storage from storage management metadata.
- 2) It is recommended that CSP:SFP provide the optimization of virtual storage pool considering the characteristics of DSF local storage.

NOTE 1 – The characteristics of DSF local storage to optimize virtual storage pool includes storage mirroring, storage prioritization, CSC:CSU's access geo-location, and their combinations.

3) It is recommended that CSP:SFP provide the optimization of single virtual volume considering the CSC:CSU's requirements

NOTE 2 – The optimization of single virtual volume include the optimization of storage capacity, data safety, storage performance, mobility of the usage environment, and their combinations.

- 4) It is required that CSP:SFP provide the configuration to create single virtual volume from CSC:CSU requirements.
- 5) It is required that CSP:SFP provide a read/write cache to access data.

NOTE 3 - The read/write cache enables to enhance the performance of the storage and the device storing the data is used by various devices for fast cache operation.

NOTE 4 – The various devices for fast cache are main memory, RAM based disk, SSD, etc.

6) It is recommended that CSP:SFP provide the hierarchical cache management using cache multi-tiering.

NOTE 5 - Cache multi-tiering means that for the high-speed access, cache hierarchy is extended to various devices for fast caching.

NOTE 6 – For capacity limit, if main-memory cache area is exhausted, it is automatically expanded to RAM based disk cache and expanded to SSD cache.

NOTE 7 – When CSC:CSU performs the data operation, the data operation is performed in the memory area in advance for fast write response.

- 7) It is required that CSP:SFP provide the backup of global registry for high availability. NOTE 8 – The backup of the global registry is synchronized with most recently updated CSC:CSU's data.
- 8) It is recommended that CSP:SFP provide in-parallel access to DSF local storage.
- 9) It is required that CSP:SFP provide the registration of CSC:CSU's credential to DSF local storage.
- 10) It is recommended that CSP:SFP support monitoring the performance information of DSF local storage.
- 11) It is required that CSP:SFP provide the management of DSF local storage interface.
- 12) It is recommended that CSP:SFP support to access the secured storage interface for DSF local storage.
- 13) It is required that CSP:SFP provide the storage operation for DSF local storage.

NOTE 9 – Storage operation for DSF local storage includes create, delete, scaling, partitioning, and checking volume, etc.).

14) It is required that CSP:SFP provide the scaling of single virtual volume on CSC:CSU demand.

#### 8.4 Metadata and policy management requirements

- 1) It is recommended that CSP:SFP provide a configuration of single virtual volume by data storage policy for CSC:CSU.
- 2) It is recommended that CSP:SFP provide default data storage policies when policy is not configured.

NOTE 1 – Default data policy is reconfigured by customer's requests.

3) It is recommended that CSP:DMP provide a transformation of DSF data by data manipulation policy.

NOTE 2 - Data manipulation policy for transformation of DSF data includes the policies of fragmentation, encryption, compression, de-duplication, etc.

- 4) It is recommended that CSP:DMP provide the default data manipulation policy.
- 5) It is required that CSP:SFP provide the global registry for customer data access.

- 6) It is required that CSP:SFP provide high-speed access of global registry.
- 7) It is required that CSP:DMP provide the management of data operation metadata automatically according to execution of data operation.
- 8) It is required that CSP:SFP provide storage management metadata to communicate with DSF local storage.

#### 9 Security considerations

It is recommended that the security framework for cloud computing described in [b-ITU-T X.1601] be considered for data storage federation. [b-ITU-T X.1601] analyses security threats and challenges in the cloud computing environment, and describes security capabilities that could mitigate these threats and meet security challenges.

[b-ITU-T X.1631] provides guidelines supporting the implementation of information security controls for cloud service customers and cloud service providers. Many of the guidelines guide the cloud service providers to assist the cloud service customers in implementing the controls, and guide the cloud service customers to implement such controls. Selection of appropriate information security controls, and the application of the implementation guidance provided, will depend on a risk assessment as well as any legal, contractual, regulatory or other cloud-sector specific information security requirements.

It is also recommended that the guidelines for cloud service customer data security described in [b-ITU-T X.1641] be considered. It provides generic security guidelines for the cloud service customer (CSC) data in cloud computing, analyses the CSC data security lifecycle and proposes security requirements at each stage of the data lifecycle.

## Appendix I

## Use case of data storage federation

(This appendix does not form an integral part of this Recommendation)

## I.1 Storing a user file dispersedly

Title	Storing a user file dispersedly
Description	In this scenario, a data storage customer having two data storages on DSF local storage requests a large file storing to DSF service provider. DSF service provider splits the file into several parts in case that DSF local storage have not enough space (Case 1) or needs to access it in parallel for better performance (Case 2), and stores the parts into different distributed DSF local storage.
Role/Sub-role	DSF service provider (CSP:SFP) DSF service customer (CSC:CSU)
Figure (optional)	Case 1: limited capacity of data storage in DSF local storage
	CSC: CSU File A File A File size: 700 MB File A-2? (350 MB) File A-2? (350 MB)
	Case 2: CSC:CSU's parallel access requirement DSF local storage
	CSC: CSU File B Store File Size: 200 MB File size: 200 MB CSC: CSU Store File B into different storages File B-1 (100 MB) File B-2 (100 MB) POLICY! parallel access Store by API of data storage #3 Store by API of data storage #4 Storage size: 250 MB Data storage #4 Storage size: 250 MB File B-2 (100 MB) File B-2 (100 MB) File B-2 (100 MB) File B-2 (100 MB) Store by API of data storage #4 Storage size: 250 MB File B-2 (100 MB) File B-2 (100 MB)
Pre-conditions (optional)	<ul> <li>CSP:SFP is available to access DSF local storage.</li> <li>CSC:CSU requests a single virtual volume to CSP:SFP.</li> </ul>
Post-conditions (optional)	
Derived requirements	<ul> <li>Clause 8.1 requirement (2)</li> <li>Clause 8.4 requirement (2)</li> <li>Clause 8.1 requirement (4)</li> </ul>

## I.2 Data sharing between customers

Title	Data sharing between customers		
Description	In this scenario, the DSF service corpolicy setting. The File A is non-sl mode, the file C is over-writable d sharing mode. The other DSF serv policy set by DSF service custome because of non-sharing mode polic file B but not writable. In file C cas store it with changes. In file D case #2, the original file D is preserved service customer #2's single virtual	haring mode, the file B is read- ata sharing mode, and the file ice customer #2 uses file A~D r #1. DSF service customer #2 cy setting. And DSF service cu se, DSF service customer #2 c e, by a replication request by I and a new file E is generated a	-only data sharing D is replicable data with data sharing cannot access file A stomer #2 can read an overwrite it and DSF service customer
Role/sub-role	DSF service provider (CSP:DMP) DSF service customer (CSC:CSU)		
Figure (optional)	Customer #1 Customer #1 Customer #1 Customer #1 File B File A Sharing m Read or Writing Sharing m Read or Writing Sharing m Read or Read or Read or Read or Sharing m	CSP: DMP File A File B File B Write Read Write Replication required Read/Write	
Pre-conditions (optional)			
Post-conditions (optional)			
Derived requirements	– Clause 8.1 requirement (2)		

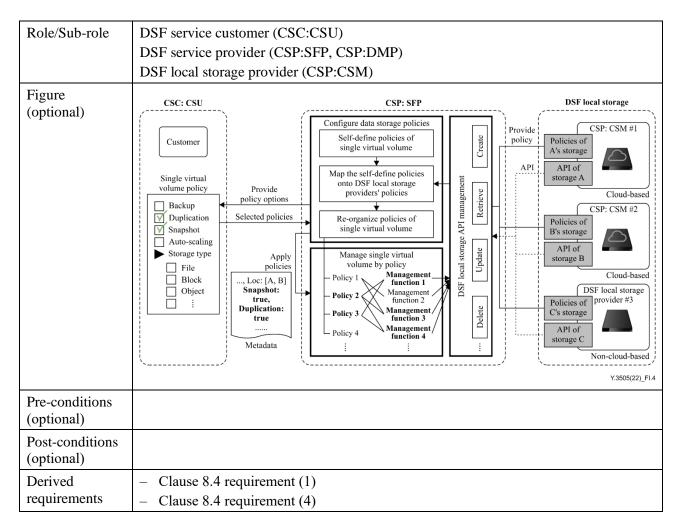
#### I.3 Multiple storage types and access mechanisms for data access

Title	Multiple storage types and access mechanisms for data access
Description	In this scenario, DSF service customer requests a variety of service interfaces and storage types to DSF service provider. Also, DSF service provider provides service interfaces to DSF service customer with the corresponding access mechanisms.
Role/Sub-role	DSF service customer (CSC:CSU) DSF service provider (CSP:SFP, CSP:DMP)

Figure	
(optional)	Application server Application program User/terminal
	CSC:CSU Block-based protocol
	CSP:SFP/DMP Virtual block device manager Virtual storage pool Virtual volume Virtual storage pool Virtual volume Virtual storage pool Virtual volume Virtual storage pool Virtual volume Virtual storage pool Virtual volume Virtual storage pool Virtual volume Virtual volume Virtual storage volume Virtual volume Virtual vol
	DSF local storage provider On-premise disk storage On-premise object storage On-premise
Pre-conditions	<ul> <li>CSC:CSU use its own storage types</li> </ul>
(optional)	<ul> <li>CSC:CSU can be general user(which own storage individually), some application programs, application servers and other cloud system.</li> </ul>
Post-conditions (optional)	
Derived	- Clause 8.4 requirement (3)
requirements	- Clause 8.1 requirement (3)

### I.4 Policy-driven provision and management of DSF local storage

Title	Policy-driven provision and management of DSF local storage
Description	DSF service provider manages and provides a single virtual volume based on DSF local storage policies. DSF service provider organizes DSF local storage policies by using default policies configured by DSF service provider, and re-configured by DSF service provider from multiple data storages. That is, DSF service provider's policies are dependent on storage providers' storage policies in DSF local storage. DSF service provider provides the default policies as multiple options (e.g., backup, replication, snapshot, auto-scaling and storage type). DSF service customer selects options and DSF service provider applies options onto metadata. The options are matched onto corresponding storage policies in DSF local storage. DSF service provider manages the DSF local storage by matched functions onto storage policies. All communications with DSF local storage between the DSF service provider and DSF local storage provider is occurred by storage API managed.



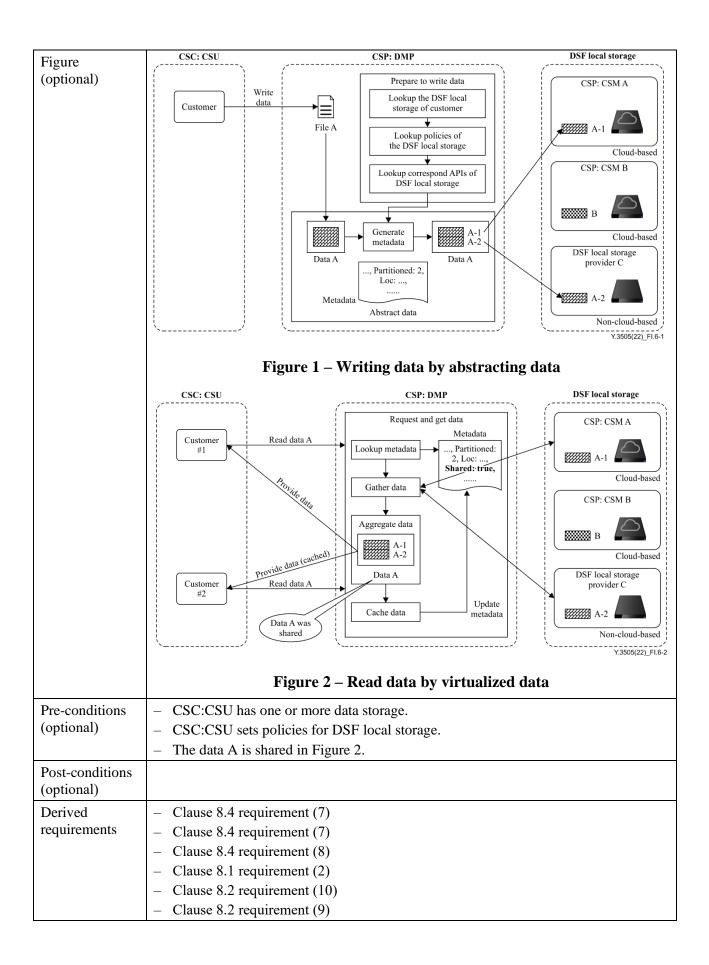
#### I.5 Policy-driven provisioning and management of data

Title	Policy-driven provisioning and management of data
Description	DSF service provider provides a unified interface to use DSF local storage and options to set data manipulation policies. DSF service provider configures the data manipulation policies because the data manipulation policies are independent from multiple data storages in DSF local storage. DSF service customer uses a single virtual volume (e.g., upload, download, copy, modify, delete and so on) and sets data manipulation policies (e.g., non-sharing, read-only, overwrite, replicate and so on) to saved files. DSF service provider applies data manipulation policies onto data operation metadata. DSF service provider manipulates data by corresponding functions and APIs with data manipulate policies. DSF service customer #1 sets data manipulation policy. DSF service provider modifies data operation metadata of target data. Another DSF service customer (e.g., DSF service customer #2) searches and gets data by using catalogue. In this procedure, the data operation metadata is used in order to lookup data from DSF local storage.
Role/Sub-role	DSF service customer (CSC:CSU) DSF service provider (CSP:SFP)
	DSF locals storage provider (CSP:CSM)

Figure (optional)	CSC: CSU Data sharing policy Read-only Writing Replication Customer #1 Customer Bata Customer Custome	CSP: DMP Manage data policies Configured default policies of data Manage data by policy Policy 1 Policy 2 Policy 2 Policy 3 Policy 4 Data provision Lookup shared data based on metadata	DSF local storage
Pre-conditions (optional)	<ul> <li>Policies for data storage set to default.</li> <li>CSC:CSU save files on a</li> </ul>		Y3505(22)_FI.5 P and selected by CSC:CSU, or
Post-conditions (optional)			
Derived requirements	<ul> <li>Clause 8.1 requirement (</li> <li>Clause 8.2 requirement (</li> <li>Clause 8.2 requirement (</li> </ul>	(2)	

#### I.6 Data virtualization CSP:SFP

Title	Data virtualization by CSP:SFP
Description	This scenario shows data virtualizations through the description of read and write data. DSF service customer #1 writes a file through the DSF service. DSF service provider prepares to write data because file A is saved on a single virtual volume. As the preparation information (e.g., owner, policies, and corresponding APIs of data storage, etc.), data operation metadata for the file A is generated. The file A namely data A, is saved and managed by the data operation metadata, such as number of data portioning, data location, etc In this procedure, the file A was abstracted for data provisioning and management by policies. DSF service customer #1 reads a file through the DSF service. DSF service provider gathers data based on the data operation metadata. DSF service provider aggregates partitions of data, and then data is provided to DSF service customer #1. It is possible for the provided data to be used again. Therefore, the data is cached and reflected on data operation metadata. For this reason, DSF service customer #2 quickly reads the cached data. In this procedure, data A was virtualized because the partitioned data A was aggregated as if originally single data A was, and then was used for multiple DSF service customer. That is, DSF service customer #1 and #2 read same data.
Role/Sub-role	DSF service customer (CSC:CSU)
	DSF service provider (CSP:SFP)
	DSF local storage provider (CSP:CSM)



## I.7 Efficient data storage management

Title	Efficient data storage management
Description	As shown in Figure 1, DSF service provider efficiently manages data to support better storage access performance and to reduce management burden. Tiering is a technique to fulfil efficient data management. By organizing tiered caches, frequently accessed files are stored in high speed cache. While rarely access files are stored in low speed one. Cached files are stored on corresponding data storages by managed API. As shown in Figure 2, DSF service customer saves a same file on a single virtual volume. It occurs waste of data storage capacity. To avoid the waste, DSF service provider performs to de-duplicate data to save capacity of data storage. For example, when a file is stored, data replication checking is accomplished. As the result of the checking, a file is stored. If same file is already stored, the file is managed by data operation metadata.
Role/Sub-role	DSF service customer (CSC:CSU) DSF service provider (CSP:SFP)
Figure (optional)	CSC: CSU
	Figure 1 – Tiered caches for access performance

	CSC: CSU	CSP: DMP	DSF local storage
	Save the research paper Z (saved before)	Efficient DSF local storage mangement De-duplicate data Research paper Z High speed cache (e.g., In-memory storage)	CSP: CSM A CSP: CSM A Composition of the speed access (e.g., high speed network, SSD) Cloud-based
	Customer Rarely accessed e.g., not accessed over year	Compare the files, Partitioned: 1, Location: Data Storage provider C Data attribute metadata Research paper Z Low speed cache (e.g., HDD)	DSF local storage provider B To support low speed access (e.g., HDD) Non-cloud-based Y.3505(22)_FI.7-2
	Figure 2 – De-d	uplication data for saving sto	rage capacity
Pre-conditions (optional)			
Post-conditions (optional)			
Derived requirements	<ul> <li>Clause 8.3 requirement (1</li> <li>Clause 8.3 requirement (6</li> <li>Clause 8.2 requirement (4</li> </ul>	5)	

## I.8 The data read/write cache and parallel distributed file for performance enhancement

Title	The data read/write cache and parallel distributed file for performance enhancement
Description	DSF service provider provides a cache function for data stored in a public cloud storage. Data stored in public cloud storage is slower than on-premises storage because data is transmitted over the Internet. In addition, since the data is automatically distributed to the public cloud storage in the state DSF service customer does not recognize, the data stored in the public cloud storage needs a high-speed access function. DSF service provider caches the data stored in the public cloud storage to the storage device inside the cloud integrated storage operating platform to provide an on- premise storage-level access speed to the public cloud storage.
Role/Sub-role	DSF service provider (CSP:SFP, CSP:DMP)
	DSF local storage provider (CSP:CSM)

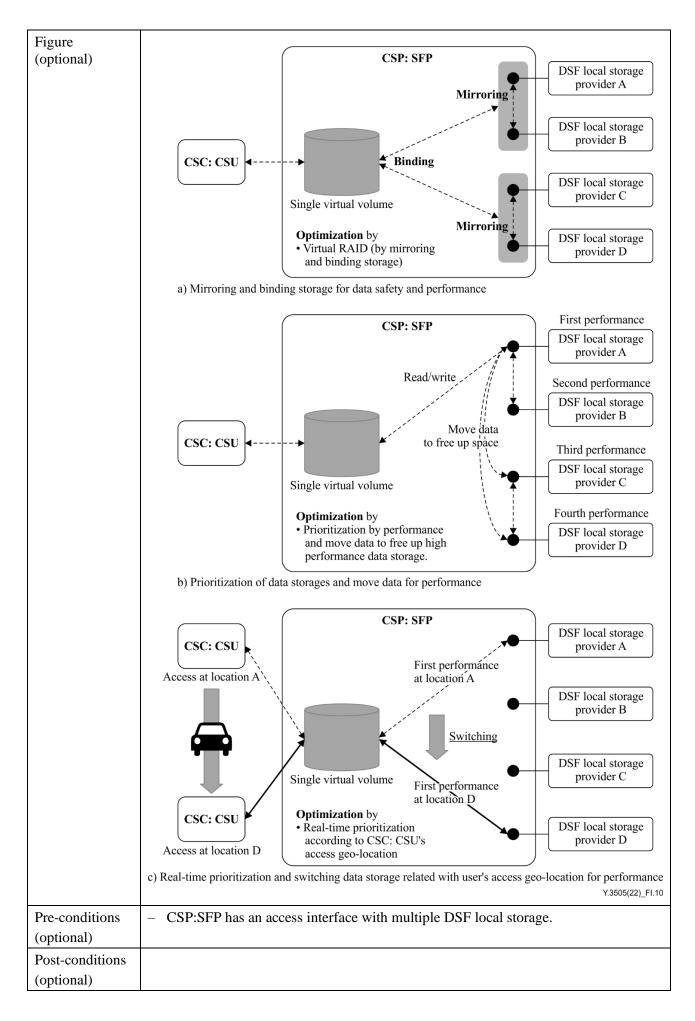
Figure	
(optional)	Storage connectionVirtual block device service engineFile system service engineObject storage service engine
	Single virtual volume
	Data manipulation block
	Name space       Read cache       SSD       Distribution and storing
	Data compression       Data distribution       DSF local storage
	On-premise disk storage On-premise Object storage Y.3505(22)_FI.8
	NOTE – This figure is aligned with logical component.
Pre-conditions (optional)	<ul> <li>CSC:CSU requests single virtual volume to CSP:SFP and has own data storage.</li> <li>CSP:SFP provide storage system, appliance or device to federate the other storages</li> </ul>
Post-conditions (optional)	
Derived requirements	<ul> <li>Clause 8.3 requirement (5)</li> <li>Clause 8.4 requirement (16)</li> <li>Clause 8.3 requirement (7)</li> </ul>
	<ul> <li>Clause 8.3 requirement (7)</li> <li>Clause 8.2 requirement (5)</li> <li>Clause 8.3 requirement (8)</li> </ul>
	<ul> <li>Clause 8.3 requirement (9)</li> </ul>

## I.9 Data storage federation and management

Title	The use case for data storage federation and management	
Description	In this scenario, it is a use case for one storage system connected to various storage types. In the figure on this use case, no matter what type of storage the storage system has, DSF service customer is seen as the federated storage and DSF service customer doesn't care about what storage they use. Thus, a federated storage system or appliance in this figure is responsible for making multiple storage systems of a storage visible to a single system. Similarly, management has a unified management interface.	
Role/Sub-role	DSF service customer (CSC:CSU)	
	DSF service provider (CSP:SFP/DMP)	
	DSF local storage provider (CSP:CSM)	
Figure (optional)	CSP: SFP/DMP Block I/O DSF local storage provider DSF local SAS/SATA IF adapter DSF local storage provider DSF local storage provider Data storage federation system or appliance Data storage federation system or appliance Data storage federation management IP network IP network SAS/SATA IF adapter DSF local storage provider DSF local storage s	
Pre-conditions (optional)	<ul> <li>CSC:CSU requests a data storage to DSF service provider and has own data storage.</li> <li>CSP:SFP provide storage system, appliance or device to federate the other storages</li> </ul>	
Post-conditions (optional)		
Derived requirements	<ul> <li>Clause 8.2 requirement (7)</li> <li>Clause 8.3 requirement (14)</li> <li>Clause 8.1 requirement (2)</li> <li>Clause 8.2 requirement (6)</li> <li>Clause 8.4 requirement (5)</li> <li>Clause 8.1 requirement (8)</li> <li>Clause 8.2 requirement (8)</li> </ul>	

## I.10 A use case of storage optimization

Title	A use case for storage optimization based on the customer's purpose in data storage federation
Description	<ul> <li>When a DSF locals storage provider provides the information of his/ her cloud storage services with a DSF service provider, the DSF service provider optimizes single virtual volume according to the requirements of the user, such as data safety and storage performance. A detailed explanation is as follows. The DSF service provider configures the single virtual volume based on the cloud storages provided by DSF local storage provider. The following optimization policies can be applied, and the decision of the optimization policy can be done by the DSF service customer according to his requirements.</li> <li>1) The DSF local storage provider registered multiple cloud storages to the DSF service provider.</li> </ul>
	2) DSF service provider provides optimization tool for s.
	3) DSF service customer chooses optimization policy related with;
	A) <b>data safety and storage performance (a)</b> : DSF service providers provide a binding function that configures a virtual, single data storage for efficient management of distributed data storage that is available to customers. In addition, DSF service providers provide real-time monitoring of the performance of each data storage and use it with a mirroring mechanism to provide optimized services for stability and performance. For example, when a DSF service customer uses his or her own data, virtual data storage provides a service by selecting a data storage that can provide optimal service among the mirrored data storage;
	B) enhancement of performance without storage mirroring (b): DSF service provider provides real-time performance monitoring for each data storage. Using this, the DSF service provider determines the priority of the data storage that can provide the optimal service and then transfers the data to that storage in appropriate timing. Therefore, customers can always receive service from optimal data storage;
	C) enhancement of performance considering user mobility (c): Basically, since the DSF service is affected by the data transmission performance of the network, the performance of the DSF service can be greatly influenced by the location of the customer. Therefore, the DSF service provider provides optimization not only for the performance for each data storage but also for the network situation at the user's location. Virtual data storage provides real-time switching function to the best possible data storage depending on the customer's location.
	<ul> <li>4) Based on the optimization policy selected by the customer, the DSF service provider optimizes the service. After this processing,</li> <li>5) DSE service sustained services artificiant for their surrouses.</li> </ul>
	5) DSF service customers use services optimized for their purposes.
Role/Sub-role	DSF service provider (CSP:SFP)
	DSF service customer (CSC:CSU)
	DSF local storage provider (CSP:CSM)



Derived	- Clause 8.1 requirement (1)
requirements	– Clause 8.3 requirement (1)
	– Clause 8.3 requirement (2)
	– Clause 8.3 requirement (3)

### I.11 The use case for data storage federation management

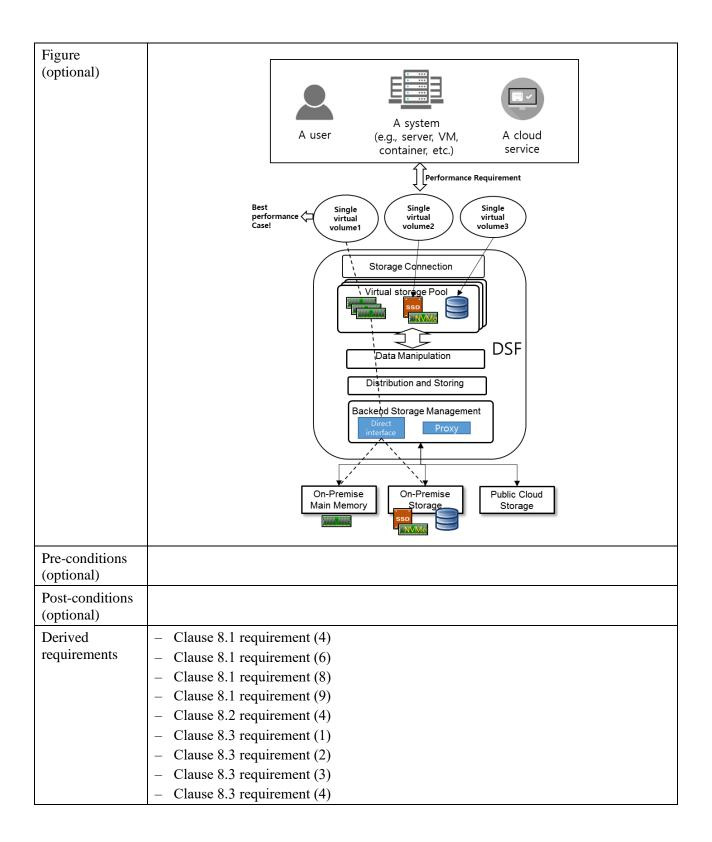
Title	The use case for data storage federation management	
Description	The management is generally separate from the data path and the management control path, and management is driven through the provisioning and policy management. The management provides the ability to display, create, modify and delete the contents of on-premises and public cloud services integrated into a single storage. In backend storage management, the storage configuration is different from the on- premises and the public cloud storage service. The interface for backend storage are made in the form of the separate software daemon. When there are multiple cloud storage devices, DSF local storage management can be configured, and a proxy interface can be configured to interface with them, and an interface for registering and using on-premises storage is provided.	
Role/Sub-role	DSF service customer (CSC:CSU)	
	DSF service provider (CSP:SFP/DMP)	
	DSF local storage provider (CSP:CSM)	
Figure (optional)	CSC: CSU Customer (User, application and server)	
	CSCS: FSP/DMP	
	DSF local storage Cloud storage On-premise ←→ Control and management path ←→→ Data path Y.3505(22)_Fl.11	
Pre-conditions (optional)	<ul> <li>Each logical component consists of one server or several servers.</li> <li>Each logical component is organized into a network through servers, virtual machines or containers</li> </ul>	
Derived requirements	<ul> <li>Clause 8.3 requirement (11)</li> <li>Clause 8.1 requirement (5)</li> </ul>	

## I.12 Registration of data storage for federation service

Title	Registration of data storage for federation service	
Description	DSF service customer requests data storage service to DSF service provider. For the data storage registration, DSF service customer logs in through the already registered authentication information, and registers the cloud storage and on-premises storage to use. The registration process is provided by DSF service provider through the GUI. DSF service customer registers the service name, storage specification, data storage service protocol, and cloud storage name and cloud storage type through the GUI for setting virtual data storage and creates the virtual data storage.	
Role/Sub-role	DSF service customer (CSC:CSU) DSF service provider (CSP:SFP/DMP)	
Figure (optional)	CSC: CSU for single virtual volume Login Registering for cloud storage Registering for On-premise storage Setting single virtual volume Juvoking single virtual volume V305(22)_F1.12 <the csp="" data="" example="" for="" of="" operation="" service="" storage=""></the>	
Pre-conditions	<ul> <li>CSC:CSU for virtual data storage is a registered user to CSP:DMP.</li> </ul>	
(optional)	<ul> <li>CSP:DMP has each cloud storage service interfaces</li> </ul>	
Derived requirements	<ul> <li>Clause 8.1 requirement (6)</li> <li>Clause 8.3 requirement (4)</li> </ul>	

## I.13 Provision of virtual storage pool for single virtual volume

Title	Provision of virtual storage pool for single virtual volume
Description	This use case is about a method for providing a single virtual volume from a virtual storage pool according to CSC:CSU's policy.
	A virtual storage pool has different characteristics depending on the type of devices in which the virtual storage pool is created (DRAM-based storage pool, SSD or NVMe-based storage pool, HDD-based storage pool, network-based storage pool, etc.). The characteristics of single virtual volume provided to CSC:CSU are different
	according to the type of devices in virtual storage pools.
	CSU selects single virtual volume created in various types of virtual storage pools, which is a means to overcome performance differences of the services.
	For example, as shown in the figure, due to the characteristics of the device, a single virtual volume created in a memory-based storage pool has the fastest speed, and DSF local storage which selects a memory-based device also provides the fastest speed but it needs backup for data loss.
	CSC:CSU requests various types of single virtual volumes with policy for data storage and DSF provides the type of each storage pool included in data operation metadata. The following is the method to provide a single virtual volume according to the
	performance:
	<ol> <li>Acquire and store the device information of the virtual storage pool</li> <li>Monitor the IO handwidth of the virtual storage pool</li> </ol>
	<ol> <li>Monitor the IO bandwidth of the virtual storage pool.</li> <li>Request a new single virtual volume through performance requirements from CSC:CSU (I/O bandwidth and capacity information, device type, etc.).</li> </ol>
	4) Select a virtual storage pool that meets CSC:CSU's requirements and create a single virtual volume.
	5) Create and provide an interface that meets CSC:CSU's requirements.
Roles	CSC, CSP



## **Appendix II**

#### Comparison analysis between cloud computing and data storage federation

(This appendix does not form an integral part of this Recommendation.)

Table II.1 shows the mapping between data storage federation ecosystem and CCRA user view. The DSF service customer has two sub-roles and these sub-roles are mapped onto the CSC:cloud service user because two sub-roles has a relationship of using service. The DSF local storage provider, and CSP:cloud service manager and CSP:cloud service operations manager, which provide data storage, are mapped in the perspective of providing service. However, for the DSF service provider, the additional considerations in data storage perspective are needed in cloud computing. To federate and provide data storage from DSF local storages, such as cloud storage and non-cloud storage, they are properly described in CSP as new sub-roles, activities and involvements.

ITU-T Y.3505 (DSF)		ITU-T Y.3502 (Cloud Computing)		Note
Roles	Activities	Sub-roles	Activities	
DSF service customer	• use DSF service	CSC:cloud service user	• use cloud service	• The additional considerations in data storage and data perspective on the federated storage environment are needed.
DSF service provider	<ul> <li>provide virtual storage pool</li> <li>provide single virtual volume</li> <li>manage storage management metadata</li> <li>manage data storage policy</li> </ul>		_	<ul> <li>The additional considerations in data storage perspective are needed as sub-roles and activities in CSP.</li> <li>The sub-roles and activities support the data storage federation service.</li> </ul>
	<ul> <li>manipulate DSF data</li> <li>manage data operation metadata</li> <li>manage data manipulation policy</li> </ul>	_	_	<ul> <li>The additional considerations in data storage perspective are needed as sub-roles and activities in CSP.</li> <li>The sub-roles and activities support the data storage federation service.</li> </ul>
DSF local storage provider	provide DSF local storage	CSP:cloud service manager	provide services e	• Activities and their involvements of the two sub-roles in [ITU-T Y.3502] are supported to provide cloud data storage.

Table II.1 – Mapping between data storage federation ecosystem and CCRA user view

## Bibliography

[b-ITU-T X.1601]	Recommendation ITU-T X.1601 (2015), Security framework for cloud computing.
[b-ITU-T X.1631]	Recommendation ITU-T X.1631 (2015)   ISO/IEC 27017:2015, Information technology – Security techniques – Code of practice for information security controls based on ISO/IEC 27002 for cloud services.
[b-ITU-T X.1641]	Recommendation ITU-T X.1641 (2016), Guidelines for cloud service customer data security.
[b-ISO/IEC 2382]	ISO/IEC 2382:2015, Information technology – Vocabulary.

#### SERIES OF ITU-T RECOMMENDATIONS

- Series A Organization of the work of ITU-T
- Series D Tariff and accounting principles and international telecommunication/ICT economic and policy issues
- Series E Overall network operation, telephone service, service operation and human factors
- Series F Non-telephone telecommunication services
- Series G Transmission systems and media, digital systems and networks
- Series H Audiovisual and multimedia systems
- Series I Integrated services digital network
- Series J Cable networks and transmission of television, sound programme and other multimedia signals
- Series K Protection against interference
- Series L Environment and ICTs, climate change, e-waste, energy efficiency; construction, installation and protection of cables and other elements of outside plant
- Series M Telecommunication management, including TMN and network maintenance
- Series N Maintenance: international sound programme and television transmission circuits
- Series O Specifications of measuring equipment
- Series P Telephone transmission quality, telephone installations, local line networks
- Series Q Switching and signalling, and associated measurements and tests
- Series R Telegraph transmission
- Series S Telegraph services terminal equipment
- Series T Terminals for telematic services
- Series U Telegraph switching
- Series V Data communication over the telephone network
- Series X Data networks, open system communications and security
- Series Y Global information infrastructure, Internet protocol aspects, next-generation networks, Internet of Things and smart cities
- Series Z Languages and general software aspects for telecommunication systems