TELECOMMUNICATION STANDARDIZATION SECTOR OF ITU

X.880

(07/94)

DATA NETWORKS AND OPEN SYSTEM COMMUNICATIONS OSI APPLICATIONS - REMOTE OPERATIONS

INFORMATION TECHNOLOGY – REMOTE OPERATIONS: CONCEPTS, MODEL AND NOTATION

ITU-T Recommendation X.880

(Previously "CCITT Recommendation")

FOREWORD

ITU (International Telecommunication Union) is the United Nations Specialized Agency in the field of telecommunications. The ITU Telecommunication Standardization Sector (ITU-T) is a permanent organ of the ITU. Some 179 member countries, 84 telecom operating entities, 145 scientific and industrial organizations and 38 international organizations participate in ITU-T which is the body which sets world telecommunications standards (Recommendations).

The approval of Recommendations by the Members of ITU-T is covered by the procedure laid down in WTSC Resolution No. 1 (Helsinki, 1993). In addition, the World Telecommunication Standardization Conference (WTSC), which meets every four years, approves Recommendations submitted to it and establishes the study programme for the following period.

In some areas of information technology which fall within ITU-T's purview, the necessary standards are prepared on a collaborative basis with ISO and IEC. The text of ITU-T Recommendation X.880 was approved on 1st of July 1994. The identical text is also published as ISO/IEC International Standard 13712-1.

NOTE

In this Recommendation, the expression "Administration" is used for conciseness to indicate both a telecommunication administration and a recognized operating agency.

© ITU 1995

All rights reserved. No part of this publication may be reproduced or utilized in any form or by any means, electronic or mechanical, including photocopying and microfilm, without permission in writing from the ITU.

ITU-T X-SERIES RECOMMENDATIONS DATA NETWORKS AND OPEN SYSTEM COMMUNICATIONS (February 1994)

ORGANIZATION OF X-SERIES RECOMMENDATIONS

Subject area	Recommendation series	
PUBLIC DATA NETWORKS		
Services and Facilities	X.1-X.19	
Interfaces	X.20-X.49	
Transmission, Signalling and Switching	X.50-X.89	
Network Aspects	X.90-X.149	
Maintenance	X.150-X.179	
Administrative Arrangements	X.180-X.199	
OPEN SYSTEMS INTERCONNECTION		
Model and Notation	X.200-X.209	
Service Definitions	X.210-X.219	
Connection-mode Protocol Specifications	X.220-X.229	
Connectionless-mode Protocol Specifications	X.230-X.239	
PICS Proformas	X.240-X.259	
Protocol Identification	X.260-X.269	
Security Protocols	X.270-X.279	
Layer Managed Objects	X.280-X.289	
Conformance Testing	X.290-X.299	
INTERWORKING BETWEEN NETWORKS		
General	X.300-X.349	
Mobile Data Transmission Systems	X.350-X.369	
Management	X.370-X.399	
MESSAGE HANDLING SYSTEMS	X.400-X.499	
DIRECTORY	X.500-X.599	
OSI NETWORKING AND SYSTEM ASPECTS		
Networking	X.600-X.649	
Naming, Addressing and Registration	X.650-X.679	
Abstract Syntax Notation One (ASN.1)	X.680-X.699	
OSI MANAGEMENT	X.700-X.799	
SECURITY	X.800-X.849	
OSI APPLICATIONS		
Commitment, Concurrency and Recovery	X.850-X.859	
Transaction Processing	X.860-X.879	
Remote Operations	X.880-X.899	
OPEN DISTRIBUTED PROCESSING	X.900-X.999	

CONTENTS

No	rmative references
2.1	
2.2	
2.3	•
De	finitions
3.1	
3.2	
3.3	
Ab	breviations
Co	nventions
RC	S model
	alization of ROS
8.1	S concepts
8.2	
8.3	1
8.4	
8.5	• • •
8.6 8.7	
8.8	3
8.9	
	neric ROS protocol
9.1	•
9.2	
9.3	
9.4	
9.5	
9.6	
9.7	3
9.8	
9.9	
9.1	
9.1	
9.1	
Hs	eful definitions
10.	
10.	
10.	
10.	
10.	
10.	1
10.	
10.	
10.	•
	9 Supplier performs

10	0.11	recode
10	0.12	switch
10	0.13	combine
10	0.14	ROS single abstract syntax
10	0.15	ROS consumer abstract syntax
10	0.16	ROS supplier abstract syntax
Annex A	A - A	SN.1 modules
Annex I	B – G	uidelines for the use of the notation
В	3.1	Examples of Operations and their Errors
В	3.2	Examples of Operation Packages and the use of switch{}
В	3.3	Examples of Bind and Unbind operations
В	3.4	Examples of Connection Packages
В	3.5	Example of an Association Contract
В	3.6	Examples of ROS-objects
В	3.7	Example of the use of Forward{} and Reverse{}
В	8.8	$Examples \ of \ Consumer Performs \{ \}, \ Supplier Performs \{ \} \ and \ All Operations \{ \}$
Annex (C - N	ligrating from the ROS macros
C	C.1	Introduction
C	2.2	Operation
C	2.3	Error
C	2.4	Bind
C	C.5	Unbind
Annex I	D – A	ssignment of object identifier values

Summary

This Recommendation | International Standard uses the Abstract Syntax Notation One (ASN.1) to define information object classes corresponding to the fundamental concepts of the Remote Operations Service (ROS). This, in turn, provides the notation that will allow application designers to specify instances of these classes. This Recommendation | International Standard also provides a collection of definitions for specifying the generic protocol between objects that communicate using remote operations. A number of definitions of general utility to designers of ROS-based applications is also provided.

Introduction

Remote operations (ROS) is a paradigm for interactive communication between objects. As such it can be used in the design and specification of distributed applications. The basic interaction involved is the invocation of an operation by one object (the invoker), its performance by another (the performer), possibly followed by a report of the outcome of the operation being returned to the invoker.

The concepts of ROS are abstract, and may be realized in many ways. For example, objects whose interactions employ ROS concepts may be separated by a software interface or by an OSI network.

This Recommendation | International Standard describes the concepts and model of ROS. It uses ASN.1 to specify information object classes corresponding to the fundamental concepts of ROS, such as operation and error. This in turn provides a notation so that designers can specify particular instances of those classes, e.g. particular operations and errors.

This Recommendation | International Standard provides a generic set of PDUs which can be used in realizing the ROS concepts between objects remote from one another. These PDUs are used in the OSI realization of ROS, which are specified in the companion Recommendations | International Standards to this one.

This Recommendation | International Standard also provides a number of definitions of general utility to designers of ROS-based applications.

Annex A forms an integral part of this Recommendation | International Standard.

Annexes B, C and D do not form an integral part of this Recommendation | International Standard.

INTERNATIONAL STANDARD

ITU-T RECOMMENDATION

INFORMATION TECHNOLOGY – REMOTE OPERATIONS: CONCEPTS, MODEL AND NOTATION

1 Scope

This Recommendation | International Standard specifies the Remote Operations Service (ROS) using the Abstract Syntax Notation (ASN.1) to define information object classes corresponding to the fundamental concepts of ROS. This, in turn, provides the notation that will allow application designers to specify particular instances of these classes.

This Recommendation | International Standard also provides a collection of definitions for specifying the generic protocol between objects that communicate using ROS concepts. These definitions are used in the companion Recommendations | International Standards to this one to provide the protocol data units, the service primitives and the application context definitions used in the OSI realization of ROS.

A number of definitions of general utility to designers of ROS-based applications is also provided.

No requirement is made for conformance to this Recommendation | International Standard.

2 Normative references

The following ITU-T Recommendations and International Standards contain provisions which, through reference in this text, constitute provisions of this Specification. At the time of publication, the editions indicated were valid. All Recommendations and Standards are subject to revision, and parties to agreements based on this Specification are encouraged to investigate the possibility of applying the most recent editions of the Recommendations and Standards indicated below. Members of IEC and ISO maintain registers of currently valid International Standards. The Telecommunications Standardization Bureau of the ITU maintains a list of currently valid ITU-T Recommendations.

2.1 Identical Recommendations | International Standards

- ITU-T Recommendation X.680 (1994) | ISO/IEC 8824-1:1994, *Information technology Abstract Syntax Notation One (ASN.1): Specification of basic notation.*
- ITU-T Recommendation X.681 (1994) | ISO/IEC 8824-2:1994, Information technology Abstract Syntax Notation One (ASN.1): Information object specification.
- ITU-T Recommendation X.682 (1994) | ISO/IEC 8824-3:1994, *Information technology Abstract Syntax Notation One (ASN.1): Constraint specification.*
- ITU-T Recommendation X.683 (1994) | ISO/IEC 8824-4:1994, Information technology Abstract Syntax Notation One (ASN.1): Parameterization of ASN.1 specifications.
- ITU-T Recommendation X.200 (1994) | ISO/IEC 7498-1:1994, Information technology Open Systems Interconnection – Basic Reference Model: The basic model.
- ITU-T Recommendation X.881 (1994) | ISO/IEC 13712-2:1994, Information technology Remote Operations: OSI realizations Remote Operations Service Element (ROSE) service definition.
- ITU-T Recommendation X.882 (1994) | ISO/IEC 13712-3:1994, Information technology Remote Operations: OSI realizations Remote Operations Service Element (ROSE) protocol specification.

2.2 Paired Recommendations | International Standards equivalent in technical content

- CCITT Recommendation X.219 (1988), Remote Operations: Model, notation and service definition.
 ISO/IEC 9072-1:1989, Information processing systems Text communication Remote Operations Part 1: Model, notation and service definition.
- CCITT Recommendation X.229 (1988), Remote Operations: Protocol specification.
 ISO/IEC 9072-2:1989, Information processing systems Text communication Remote Operations Part 2: Protocol specification.

2.3 Additional references

- CCITT Recommendation X.407 (1988), Message handling systems: Abstract service definition conventions.

3 Definitions

3.1 OSI reference model definitions

This Recommendation | International Standard makes use of the following terms defined in ITU-T Rec. X.200 | ISO/IEC 7498-1:

- a) abstract syntax;
- b) protocol data unit;
- c) quality of service.

3.2 ASN.1 definitions

This Recommendation | International Standard makes use of the following terms defined in ITU-T Rec. X.680 | ISO/IEC 8824-1:

- a) (data) type;
- b) (data) value.

This Recommendation | International Standard makes use of the following terms defined in ITU-T Rec. X.681 | ISO/IEC 8824-2:

- a) field;
- b) (information) object;
- c) (information) object class;
- d) (information) object set.

This Recommendation | International Standard makes use of the following terms defined in ITU-T Rec. X.682 | ISO/IEC 8824-3:

- a) constraint;
- b) exception value.

This Recommendation \mid International Standard makes use of the following terms defined in ITU-T Rec. X.683 \mid ISO/IEC 8824-4:

parameterized.

3.3 ROS definitions

This Recommendation | International Standard defines the following terms:

- **3.3.1 argument**: A data value accompanying the invocation of an operation.
- **3.3.2 association**: A relationship between a pair of objects, serving as the context for the invocation and perfomance of operations.
- **3.3.3** association contract: A specification of the roles of a pair of communicating objects who may have an association with each other.
- **3.3.4 asymmetrical**: Describing an operation package (or association contract), where the sets of operations which the two parties are capable of performing differ.
- **3.3.5 connection package**: A specification of the roles of a pair of communicating objects in the dynamic establishment and release of associations between them.
- **3.3.6 contract**: A set of requirements on one or more objects prescribing a collective behaviour.
- **3.3.7 error**: A report of the unsuccessful performance of an operation.
- 2 ITU-T Rec. X.880 (1994 E)

- **3.3.8 linked operation**: An operation invoked during the performance of another operation by the (latter's) performer and intended to be performed by the (latter's) invoker.
- **3.3.9 object**: A model of (possibly a self-contained part of) a system, characterized by its initial state and its behaviour arising from external interactions over well-defined interfaces.
- **3.3.10 operation**: A function that one object (the invoker) can request of another (the performer).
- **3.3.11 operation package**: A collection of related operations used to specify the roles of a pair of communicating objects, each operation being invokable by one or both objects of the pair and performable by the partner.
- **3.3.12** parameter (of an error): A data value which may accompany the report of an error.
- **3.3.13** result: A data value which may accompany the report of the successful performance of an operation.
- **3.3.14 ROS-object**: An object whose interactions with other objects are described using ROS concepts.
- **3.3.15 symmetrical**: Describing an operation package (or assocation contract) in which both parties are capable of performing the same set of operations.
- **3.3.16 synchronous**: A characteristic of an operation that, once invoked, its invoker cannot invoke another synchronous operation (with the same intended performer) until the outcome has been reported.

4 Abbreviations

For the purposes of this Recommendation | International Standard, the following abbreviations apply:

ASN.1 Abstract Syntax Notation One

PDU Protocol Data Unit
QOS Quality of Service
RO (or ROS) Remote Operations

5 Conventions

This Recommendation | International Standard employs ASN.1 to define:

- a) Information object classes corresponding to the ROS concepts These also provide notation with which designers of ROS applications can specify particular instances of those classes.
- b) Particular information objects of those classes.
- c) The PDUs of the generic ROS protocol.
- d) Data types needed in these definitions.

Many of these definitions are parameterized, so that their users must supply actual parameters in order to complete them.

6 ROS model

Remote operations (ROS) is a paradigm for interactive communication between objects. Objects whose interactions are described and specified using ROS are **ROS-objects**. The basic interaction involved is the invocation of an operation by one ROS-object (the invoker) and its performance by another (the performer).

Completion of the performance of the operation (whether successfully or unsuccessfully) may lead to the return, by the performer to the invoker, of a report of its outcome. This is illustrated in Figure 1.

A report of the successful completion of an operation is a result; a report of unsuccessful completion an error.

During the performance of an operation, the performer can invoke **linked operations**, intended to be performed by the invoker of the original operation.

For correct interworking, certain properties of the operation must be known by both invoker and performer. The properties include:

whether reports are to be returned, and if so, which ones;

the types of the values, if any, to be conveyed with invocations of the operation or returns from it;

which operations, if any, can be linked to it;

the code value to be used to distinguish this operation from the others that might be invoked.

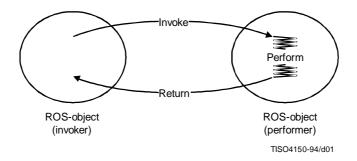


Figure 1 - Invocation, performance, and return of an operation

The interworking capabilities of (pairs of) ROS-objects of some **ROS-object class** are defined in terms of sets of related operations called **operation packages**. A package may be **symmetrical**, in which case it is defined by a single set of operations which each ROS-object in the pair can invoke (of the other). Alternatively, a package may be **asymmetrical**, in which case it is defined by two sets of operations, those which one ROS-object of the pair can invoke and those which the other can invoke. For the purpose of defining an asymmetrical package, the two ROS-objects are (arbitrarily) labelled the **consumer** and **supplier** respectively.

NOTE 1 – While these labels are, in general, arbitrary, it will often be the case that an intuitive assignment can be made, given that frequently in such a pair of objects one will be supplying a service which the other consumes.

A pair of ROS-objects must have an association between them to serve as a context for the invocation and performance of operations. Each such association is governed by an **association contract**. A contract is specified in terms of the set of packages which (collectively) determine the operations which can be invoked during the association. If the contract specification includes one or more asymmetrical packages then the contract is itself asymmetrical. For the purpose of specifying an asymmetrical association contract, the two ROS-objects which establish an association with each other are labelled the **initiator** and **responder**.

An association may be brought into and out of existence by "off-line" means. Alternatively, an association may be established and released dynamically. One option, described in this Recommendation | International Standard, by which an association may be established and released dynamically is, respectively, through the invocation and performance of special **bind** and **unbind** operations. The contract for associations of the latter variety includes a **connection package**, which includes the particular bind and unbind operations to be used.

 $NOTE\ 2$ – The mechanism for the establishment and release of associations may also be done by other means described in other Recommendations | International Standards.

An association requires a relationship between the objects, the existence of which corresponds to the mutual agreement of the objects to the terms of some association contract.

NOTE 3 - This specification does not address the means by which these relationships are established or terminated.

In the foregoing, the only objects seen to be involved in an operation have been the invoker and performer. However, in general, the invoker and performer of an operation are not directly attached to one another, but are connected by some medium through which invocations and returns can be conveyed. This expanded view is illustrated in Figure 2.

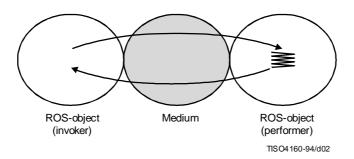


Figure 2 – Expanded view

The medium may introduce delay and the possibility of failure or inaccuracy both in the conveyance of invocations and returns, and in the establishment, release, and maintenance of associations. It may also introduce the possibility of the security of the association and its operations being threatened. The extent of these (together with other factors) are described as the quality-of-service (QOS).

Association contracts can now be seen as having three parties, the third party being the medium. The medium's obligation under the contract is to satisfy the QOS requirements.

NOTE 4 – In the future, target and minimum acceptable QOS requirements may form part of the specification of operations, operation packages and of the association contract itself directly. Different aspects of QOS are applicable to these different levels of specification.

7 Realization of ROS

A **realization** of ROS involves the definition of a suitable medium to convey invocations and returns between ROS-objects. Such a medium may, for example, comprise:

- a) a message-passing or procedure calling capability allowing the invoker and performer of an operation to be implemented in separately developed software modules within a single computer system;
- b) a communications capability, allowing the invoker and performer of an operation to be implemented in separate computer systems.

A realization may be general-purpose, in which case it can be employed to support any association contract. Others are special-purpose, accommodating only some particular contract(s).

Figure 3 depicts an approach to realizing ROS by communications means which is likely to be widely used.

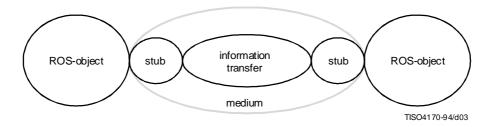


Figure 3 – Approach to communications realization of ROS

In this approach, the medium is composed of **stub** objects, one for each ROS-object, and an information transfer object. The stub object associated with each ROS-object appears to play the role of the partner ROS-object. However, it does not actually invoke or perform any operations, merely transforming invocations and returns into PDUs and vice versa, as appropriate. These PDUs are exchanged between the stubs by means of the information transfer object.

Thus, to invoke an operation, the invoker invokes the operation of the associated stub, which forms a PDU describing the invocation. The stub uses the information transfer capability to transfer the PDU to the other stub. The latter stub interprets the PDU and then invokes the appropriate operation of the ROS-object with which it is associated, the performer. When the operation has been performed, the performer conveys any return to its associated stub, which forms a PDU describing it. The stub then, uses the information transfer capability to transfer the PDU to the other stub. The latter stub interprets the PDU and then reports the return to the invoker.

Clause 9 defines a collection of suitable PDUs.

Various information transfer capabilities can be used in a ROS realization of this kind. Of particular importance are the information transfer capabilities of OSI. The pair of companion Recommendations | International Standards, ITU-T Rec. X.881 | ISO/IEC 13712-2 and ITU-T Rec. X.882 | ISO/IEC 13712 -3, describe a number of such realizations.

8 ROS concepts

8.1 Introduction

- **8.1.1** This clause defines the information object classes corresponding to the basic concepts of ROS, specifying the characteristics that objects of such classes have. The following information object classes are defined:
 - OPERATION (describing operations);
 - ERROR (describing errors);
 - OPERATION-PACKAGE (describing operation packages);
 - CONNECTION-PACKAGE (describing connection packages);
 - CONTRACT (describing association contracts);
 - ROS-OBJECT-CLASS (describing ROS-object classes).
- **8.1.2** The information object classes are defined using ASN.1. This provides notation which is available to designers of ROS applications for specifying particular instances of those classes. Designers are encouraged, but not obliged, to use this specification approach. If some other approach is employed, the resulting specification shall include or reference a description of how a valid use of the notation provided could be derived.

NOTE-A number of existing specifications employ the ASN.1 MACRO notation (which were defined in previous versions of this Recommendation | International Standard: see CCITT Rec. X.219 | ISO/IEC 9072-1) to specify operations, errors, and other classes of information object relevant to ROS. Annex C describes how the use of these macros can be transformed onto the notation provided. These macros should not be used for new applications.

8.2 Operation

8.2.1 An operation is a function that one object (the invoker) can request of another (the performer). The information object class OPERATION, to which all operations belong, is specified as follows, the various fields being described in 8.2.2 to 8.2.13:

```
OPERATION ::= CLASS
       &ArgumentType
                               OPTIONAL,
       & argument Type Optional\\
                               BOOLEAN OPTIONAL.
       &returnResult
                               BOOLEAN DEFAULT TRUE.
       &ResultType
                               OPTIONAL,
       &resultTypeOptional
                               BOOLEAN OPTIONAL,
       &Errors
                               ERROR OPTIONAL,
       &Linked
                               OPERATION OPTIONAL,
       &synchronous
                               BOOLEAN DEFAULT FALSE,
       &alwaysReturns
                               BOOLEAN DEFAULT TRUE,
       &InvokePriority
                               Priority OPTIONAL,
       &ResultPriority
                               Priority OPTIONAL,
       &operationCode
                               Code UNIQUE OPTIONAL
WITH SYNTAX
                                                            &argumentTypeOptional]]
       [ARGUMENT
                               &ArgumentType
                                               [OPTIONAL
       [RESULT
                               &ResultType
                                                [OPTIONAL
                                                            &resultTypeOptional]]
                               &returnResult]
       [RETURN RESULT
                               &Errors]
       [ERRORS
       [LINKED
                               &Linked]
       [SYNCHRONOUS
                               &synchronous]
       [ALWAYS RESPONDS
                               &alwaysReturns]
       [INVOKE PRIORITY
                               &InvokePriority]
       [RESULT-PRIORITY
                               &ResultPriority]
       [CODE
                               &operationCode]
```

8.2.2 The &ArgumentType field specifies the data type of the argument of the operation. If in some operation the field is omitted, then that operation takes no argument value.

- **8.2.3** The &argumentTypeOptional field, which can be present only if the &ArgumentType field is present, specifies if the data type of the operation argument may optionally be omitted. If this field is absent or takes the value FALSE, the value of the &ArgumentType cannot be omitted from the Invoke{} PDU (see 9.3).
- **8.2.4** The &returnResult field specifies whether a result is returned in the event that the operation is performed successfully, taking the value TRUE if it is, and FALSE otherwise.
- **8.2.5** The &ResultType field specifies the data type of the value returned with the result of the operation. If it is omitted, then the operation returns no result value. It shall be omitted if the &returnResult field is FALSE.
- **8.2.6** The &resultTypeOptional field, which can be present only if the &ResultType field is present, specifies if the data type of the value returned as the result of performing the operation may optionally be omitted. If this field is absent or takes the value FALSE, the value of the &ResultType cannot be omitted from the ReturnResult{} PDU (see 9.4).
- **8.2.7** The &Errors field specifies a set of errors, any one of which may be returned to report an unsuccessful performance of the operation. If this field is omitted, then unsuccessful performance of the operation is either not possible or not reported.
- **8.2.8** The &alwaysReturns field specifies whether the outcome of performing the operation is always returned, taking the value TRUE if it is and FALSE otherwise. If this field is set to TRUE, at least one of the &returnResult or &Errors field must be present.
- **8.2.9** The &Linked field, if present, specifies a set of operations, any of which may be invoked as linked operations during the performance of the operation. If this field is omitted, then no operations may be linked to an invocation of this one.
- **8.2.10** The &synchronous field specifies whether or not the operation is synchronous, taking the value TRUE if it is, and FALSE otherwise. If the &returnResult field is FALSE, this field shall also take the value FALSE. When the &synchronous field is set to TRUE, it implies that no other *synchronous* operation may be invoked by this side until this operation has returned.
- NOTE- The combination of the &alwaysReturns and the &synchronous fields replaces the earlier concept of "operation classes" defined in CCITT Rec. X.219 | ISO/IEC 9072-1.
- **8.2.11** The &InvokePriority field specifies the permitted Priority (see 8.9) levels at which this operation can be invoked.
- **8.2.12** The &ResultPriority field specifies the permitted Priority (see 8.9) levels at which the result of this operation can be returned. If the &returnResult field is FALSE, this field shall be omitted.
- **8.2.13** The &operationCode field, if present, specifies the Code value (see 8.8) which is used to identify this operation, e.g. when it is to be invoked.

NOTE – An operation which does not have an &operationCode cannot be invoked using the $Invoke\{\}$ PDU (see 9.3). In practice, therefore, all operations should have &operationCodes assigned except when intended for use in some special circumstances, e.g. as a bind operation.

8.3 Error

8.3.1 An error is a report of the unsuccessful performance of an operation. The information object class ERROR, to which all errors belong, is specified as follows, the various fields being described in 8.3.2 to 8.3.5:

```
ERROR ::= CLASS
       &ParameterType
                               OPTIONAL,
                               BOOLEAN OPTIONAL,
       &parameterTypeOptional
       &ErrorPriority
                               Priority OPTIONAL,
       &errorCode
                               Code UNIQUE OPTIONAL
WITH SYNTAX
       [PARAMETER
                               &ParameterType [OPTIONAL &parameterTypeOptional]]
       [PRIORITY
                               &ErrorPriority]
       [CODE
                               &errorCode]
```

8.3.2 The &ParameterType field specifies the data type of the parameter of the error. If in some error the field is omitted, then that error takes no parameter value.

ISO/IEC 13712-1: 1995 (E)

- **8.3.3** The ¶meterTypeOptional field, which can be present only if the &ParameterType field is present, specifies if the data type of the value returned as the parameter qualifying the error may optionally be present. If this field is absent or takes the value FALSE, the value of the &ParameterType cannot be omitted from the ReturnError{} PDU (see 9.5).
- **8.3.4** The &ErrorPriority field specifies the permitted Priority (see 8.9) levels at which the error can be returned.
- **8.3.5** The &errorCode field, if present, specifies the Code value (see 8.8) which is used to identify this error, e.g. when it is returned.

NOTE – An error which does not have an &errorCode cannot be returned using the ReturnError{} PDU defined below. In practice, therefore, all errors should have their &errorCode fields assigned except when intended for use in some special circumstances, e.g. as a bind error.

8.4 Operation package

8.4.1 An operation package is a specification of the roles of a pair of communicating objects, in terms of the operations which they can invoke of each other. Where the package is asymmetrical, the terms "consumer" and "supplier" are employed for the two objects involved. The information object class OPERATION-PACKAGE, to which all such packages belong, is specified as follows, the various fields being described in 8.4.2 to 8.4.7:

```
OPERATION-PACKAGE ::= CLASS
       &Both
                             OPERATION OPTIONAL,
       &Consumer
                             OPERATION OPTIONAL,
       &Supplier
                             OPERATION OPTIONAL,
                             OBJECT IDENTIFIER UNIQUE OPTIONAL
       &id
WITH SYNTAX
       [OPERATIONS]
                             &Both]
                             &Supplier]
       [CONSUMER INVOKES
       [SUPPLIER INVOKES
                             &Consumer]
       IID
                             &id]
```

- **8.4.2** The &Both field specifies a set of OPERATIONs which both objects shall be capable of performing. This field may be omitted.
- **8.4.3** The &Consumer field specifies a set of OPERATIONS which one of the objects, known as the consumer, shall be capable of performing. This field may be omitted, in which case the consumer shall only be capable of performing the operations specified by the &Both field.
- **8.4.4** The &Supplier field specifies a set of OPERATIONs which one of the objects, known as the supplier, shall be capable of performing. This field may be omitted, in which case the supplier shall only be capable of performing the operations specified by the &Both field.

NOTE-A parameterized operation package, switch $\{\}$, is provided (see 10.12) to allow one operation package to be derived by switching the roles of some other.

- **8.4.5** The &id field, if present, specifies the OBJECT IDENTIFIER value which is used to identify this package e.g. if it is being announced or negotiated.
 - NOTE A package which does not have an &id cannot be announced or negotiated.
- **8.4.6** All operations included (directly or indirectly) by the &Both, &Consumer, and &Supplier fields shall have distinct &operationCode values.
- **8.4.7** All errors included in the &Errors field of all of the operations included (see 8.4.6), shall have distinct &errorCode values.

8.5 Connection package

8.5.1 A connection package is a specification of the operations and QOS involved in dynamic establishment and release of an association. The connection package shall be specified only if the bind and the unbind operations are used to, respectively, dynamically establish and release an association. The information object class CONNECTION—

PACKAGE, to which all such connection packages belong, is specified as follows, the various fields being described in 8.5.2 to 8.5.6:

```
CONNECTION-PACKAGE ::= CLASS
       &hind
                              OPERATION DEFAULT emptyBind,
       &unbind
                              OPERATION DEFAULT emptyUnbind,
       &responderCanUnbind
                              BOOLEAN DEFAULT FALSE,
       &unbindCanFail
                              BOOLEAN DEFAULT FALSE,
                              OBJECT IDENTIFIER UNIQUE OPTIONAL
       &id
WITH SYNTAX
       [BIND
                              &bind]
                              &unbind]
       [UNBIND
       [RESPONDER UNBIND
                              &responderCanUnbind]
                              &unbindCanFail]
       FAILURE TO UNBIND
                              &id]
       IID
```

- **8.5.2** The &bind field specifies an OPERATION which is to be performed as part of the establishment of an association. Such an operation must have its &returnResult and &alwaysReturns fields set to TRUE, and have a single error, present in the &Errors field. If the association is successfully established, the bind operation will return a result. If the association is not successfully established, the bind operation will report its error. If the &bind field is not explicitly included, the connection package will include the emptyBind operation (see 10.2).
- **8.5.3** The &unbind field specifies an OPERATION which is to be performed as part of the release of an association. Such an operation must have its &returnResult and &alwaysReturns fields set to TRUE, and must have a single error, defined by the &Errors field. If the association is successfully released, the unbind operation will return a result. If the association is not successfully released, the unbind operation will not return a result, and will report its error. If the &unbind field is not explicitly included, the connection package will include the emptyUnbind operation (see 10.3).
- **8.5.4** The &responderCanUnbind field indicates whether or not the association responder (as well as the initiator) can invoke the &unbind operation.
- **8.5.5** The &unbindCanFail field indicates whether or not it is possible for the association to still exist after the &unbind operation has signalled an error.
- 8.5.6 The &id field, if present, specifies the OBJECT IDENTIFIER value which is used to identify this connection package e.g. if it is being announced or negotiated.

NOTE - A connection package which does not have an &id cannot be announced or negotiated.

8.6 Association contract

8.6.1 An association contract is a specification of the roles of a pair of communicating objects who may establish an association with each other. The information object class CONTRACT, to which all such contracts belong, is specified as follows, the various fields being described in 8.6.2 to 8.6.6:

```
CONTRACT ::= CLASS
       &connection
                                   CONNECTION-PACKAGE OPTIONAL,
       &OperationsOf
                                   OPERATION-PACKAGE OPTIONAL,
                                   OPERATION-PACKAGE OPTIONAL,
       &InitiatorConsumerOf
       &InitiatorSupplierOf
                                   OPERATION-PACKAGE OPTIONAL,
       &id
                                   OBJECT IDENTIFIER UNIQUE OPTIONAL
WITH SYNTAX
      [CONNECTION
                                   &connection]
       [OPERATIONS OF
                                   &OperationsOf]
       [INITIATOR CONSUMER OF
                                   &InitiatorConsumerOf]
      [RESPONDER CONSUMER OF
                                   &InitiatorSupplierOf]
      [ID
                                   &id]
```

ISO/IEC 13712-1:1995 (E)

- **8.6.2** The presence of the &connection field indicates that the associations governed by this association contract are dynamically established and released by means of, respectively, the bind and the unbind operations specified as a part of a connection package, and the contents of the field specify the connection package involved.
- **8.6.3** The &OperationsOf field, if present, specifies one or more operation packages applicable while the association exists, and which are either symmetrical or in which the initiator of the association can play both consumer and supplier roles.
- **8.6.4** The &InitiatorConsumerOf field, if present, specifies one or more operation packages applicable while the association exists and in which the initiator of the association shall be considered to play the role of consumer.
- NOTE-A parameterized operation package, switch $\{\}$, is provided (see 10.12) to allow one operation package to be derived by switching the roles of some other.
- **8.6.5** The &InitiatorSupplierOf field, if present, specifies one or more operation packages applicable while the association exists and in which the initiator of the association shall be considered to play the role of supplier.
- **8.6.6** The &id field, if present, specifies the OBJECT IDENTIFIER value which is used to identify this association contract, e.g. if it is being announced or negotiated.

NOTE - An association contract which does not have an &id cannot be announced or negotiated.

8.7 ROS-object class

8.7.1 A ROS-object class defines the capabilities of a set of ROS-objects which have in common their ability to interact with other ROS-objects using a particular set of contracts. The information object class ROS-OBJECT-CLASS is specified as follows, the various fields being described in 8.7.2 to 8.7.6:

```
ROS-OBJECT-CLASS ::= CLASS
       &Is
                               ROS-OBJECT-CLASS OPTIONAL,
       &Initiates
                               CONTRACT OPTIONAL,
       &Responds
                               CONTRACT OPTIONAL,
       &InitiatesAndResponds
                               CONTRACT OPTIONAL,
                               OBJECT IDENTIFIER UNIQUE
       &id
WITH SYNTAX
       [IS
                               &Is]
                               &InitiatesAndResponds]
       [BOTH
       [INITIATES]
                               &Initiates]
       [RESPONDS
                               &Responds]]
                               &id
```

- **8.7.2** The &Is field, if present, specifies a set of ROS-object classes which are superclasses of the class being defined. ROS-objects of the latter class are capable of supporting all of the contracts implied by their membership of each of the specified superclasses, as well as those explicitly present in the fields defined in 8.7.3 to 8.7.5 below.
- **8.7.3** The &InitiatesAndResponds field specifies a set of CONTRACTs for which ROS-objects of the class shall be capable of acting as initiator and responder. This field may be omitted.
- **8.7.4** The &Initiates field specifies a set of CONTRACTs for which ROS-objects of the class shall be capable of playing the initiator. This field may be omitted, in which case the ROS-objects shall only be capable of initiating the association contracts specified by the &InitiatesAndResponds field.
- **8.7.5** The &Responds field specifies a set of CONTRACTs for which object of the class shall be capable of playing the responder. This field may be omitted, in which case the object shall only be capable of responding to the association contracts specified by the &InitiatesAndResponds field.
- **8.7.6** The &id field specifies the OBJECT IDENTIFIER value which is used to identify this object class, e.g. if it is being announced or negotiated.

8.8 Code

The Code type provides the values for the &operationCode fields of operations and the &errorCode fields of errors. It is specified as follows:

8.9 Priority

The Priority type is specified as follows:

```
Priority ::= INTEGER (0..MAX)
```

This parameter defines the priority assigned to the transfer of the corresponding invocation (of an operation) or its return with respect to the other invocations (and their returns) to be exchanged between the two ROS-objects.

The lower the value, the higher the priority.

9 Generic ROS protocol

9.1 Introduction

This clause provides a collection of definitions which can be used to specify protocols realizing the ROS concepts. The primary definitions are:

- a) a parameterized set of PDUs for invocations and returns of operations (ROS{});
- b) a parameterized PDU for the invocation and return of a bind operation (Bind{});
- c) a parameterized PDU for the invocation and return of an unbind operation (Unbind{).

In addition, there are a number of secondary definitions which these rely on.

9.2 **ROS**

9.2.1 The parameterized type ROS{} provides a basis for the definition of an abstract syntax containing PDUs for the invocation of operations, for the returning of results and errors, and for the rejection of invalid PDUs. It is specified as follows:

NOTE – In an actual realization, the use of encoding rules which are not self-identifying and self-delimiting may not permit the distinction between the outer-level and the inner-level constraint violations.

- **9.2.2** The ASN.1 parameters which must be supplied to produce a fully-defined type are as follows:
 - a) InvokeIdSet This value set of type InvokeId defines the available values for identification of invocations and thus for correlation of later reports. If in some realization the correlation function can be carried out by other means, then it can be set to the value set NoInvokeId (see 9.9).

NOTES

- 1 The application designer may choose to leave this parameter as an unconstrained INTEGER, or provide the exact range, or propagate it as one of the parameters of the abstract syntax (see 10.14, 10.15 and 10.16).
- 2 An OSI realization does not support the value noInvokeId (see 9.9.1) for the Invoke, ReturnResult, and ReturnError PDUs.
- b) The Invokable parameter specifies an object set that describes those operations which may be invoked;

ISO/IEC 13712-1: 1995 (E)

c) The Returnable parameter specifies an object set that describes those operations for which responses may need to be generated.

NOTE – This parameter is provided to highlight the asymmetry of the abstract syntax (see 10.15 and 10.16). It can be derived from the Invokable information object set. Operations in the Invokable information object set whose &alwaysReturns field is not FALSE shall be included in this parameter.

9.2.3 If the receiver of a PDU does not recognize it as one of those defined, a Reject { } PDU is generated whose problem component takes the exception value: general-unrecognizedPDU.

9.3 Invoke

9.3.1 The parameterized type Invoke { } provides a PDU for the invocation of operations. It is specified as follows:

```
Invoke {InvokeId:InvokeIdSet, OPERATION:Operations} ::= SEQUENCE
    invokeId
                 InvokeId
                            (InvokeIdSet)
                            (CONSTRAINED BY {-- must be unambiguous --}
                            ! RejectProblem
                                                 : invoke-duplicateInvocation),
    linkedId
                 CHOICE
                                                  IMPLICIT present < InvokeId,
                                 present
                                 absent
                                                  IMPLICIT NULL
                            (CONSTRAINED BY {-- must identify an outstanding operation --}
                             ! RejectProblem
                                                 : invoke-unrecognizedLinkedId)
                             (CONSTRAINED BY
                                                 {-- which has one or more linked operations--}
                             ! RejectProblem
                                                 : invoke-linkedResponseUnexpected)
                                 OPTIONAL,
    opcode
                 OPERATION.&operationCode
                            ({Operations}
                             ! RejectProblem
                                                 : invoke-unrecognizedOperation)
                 OPERATION.&ArgumentType
    argument
                             ({Operations} {@opcode}
                             ! RejectProblem
                                                 : invoke-mistypedArgument)
                                 OPTIONAL
(CONSTRAINED BY {-- must conform to the above definition --}
! RejectProblem
                    : general-mistypedPDU)
    WITH COMPONENTS
        linkedId ABSENT
    WITH COMPONENTS
        linkedId PRESENT,
        opcode
        (CONSTRAINED BY {-- must be in the &Linked field of the associated operation --}
        ! RejectProblem
                            : invoke-unexpectedLinkedOperation)
    }
```

NOTE – In an actual realization, the use of encoding rules which are not self-identifying and self-delimiting may not permit the distinction between the outer-level and the inner-level constraint violations.

- **9.3.2** The ASN.1 parameters which must be supplied to produce a fully-defined type are as follows:
 - a) InvokeIdSet This value set of type InvokeId defines the available values for identification of invocations and thus for correlation of later reports [see 9.2.2 a)].
 - b) Operations Those which may be invoked.
- **9.3.3** The resulting PDU has up to four components, as follows:
 - a) invokeId This component identifies the particular invocation. It shall be one of those allowed by the InvokeIdSet parameter. The invokeId shall not be one which is already in use (the rule for determining this is a characteristic of the specific mapping); otherwise, a Reject{} PDU (see 9.6) shall be generated, whose problem component takes the exception value: invokeduplicateInvocation.

b) linkedId - This component, if present, indicates that this invocation is linked to a previous invocation in the opposite direction. It shall be the InvokeId of a previous invocation for which no outcome has been reported; if it is not, then a Reject{} PDU shall be generated, whose problem component takes the exception value:invoke-unrecognizedLinkedID. The previous invocation shall be of an operation which allows linked operations; if not, a Reject{}PDU shall be generated, whose problem component will take the exception value: invoke-linkedResponseUnexpected.

NOTE - For an OSI realization, the value absent: NULL for the linkedID is not used.

- c) opcode This component shall identify, by means of its &operationCode, one of the Operations; if not, then a Reject{} PDU shall be generated, whose problem component takes the exception value: invoke-unrecognizedOperation. If the linkedId component is present, then the previous invocation shall be of an operation which allowed this particular operation to be linked to it; if not, a Reject{} PDU shall be generated, whose problem component takes the exception value: invoke-unexpectedLinkedOperation.
- d) argument This component shall be present and of the type forming the &ArgumentType field of the operation identified by the opcode component, unless that field is omitted or the &argumentTypeOptional field omitted. If this condition is not met, then a Reject {} PDU shall be generated, whose problem component takes the exception value: invokemistypedArgument.
- **9.3.4** If the receiver of such a PDU finds it to be mistyped, a Reject{} PDU is generated whose problem component takes the exception value: general-mistypedPDU.

9.4 Return result

9.4.1 The parameterized type ReturnResult{} provides a PDU for reporting the successful performance of operations. It is specified as follows:

```
ReturnResult {OPERATION:Operations}::= SEQUENCE
        invokeId
                      InvokeId
                                    (CONSTRAINED BY {-- must be that for an outstanding operation --}
                                    ! RejectProblem
                                                         : returnResult-unrecognizedInvocation)
                                    (CONSTRAINED BY {-- which returns a result --}
                                    ! RejectProblem
                                                         : returnResult-resultResponseUnexpected),
                      SEQUENCE
        result
        opcode
                      OPERATION.&operationCode
                                    ({Operations})(CONSTRAINED BY {-- identified by invokeId --}
                                    ! RejectProblem
                                                         : returnResult-unrecognizedInvocation),
                      OPERATION.&ResultType ({Operations} {@opcode}
        result
                                   ! RejectProblem
                                                         : returnResult-mistypedResult)
        }
                      OPTIONAL
(CONSTRAINED BY {-- must conform to the above definition --}
                     : general-mistypedPDU)
! RejectProblem
```

NOTE – In an actual realization, the use of encoding rules which are not self-identifying and self-delimiting may not permit the distinction between the outer-level and the inner-level constraint violations.

- **9.4.2** A single ASN.1 parameter must be supplied to produce a fully-defined type, namely Operations, those whose result may be returned.
- **9.4.3** The resulting PDU has up to three components, as follows:
 - a) invokeId This component identifies the particular invocation whose successful performance is being reported. It shall be the InvokeId of a previous invocation for which no outcome has yet been reported; if it is not, then a Reject{} PDU shall be generated, whose problem component takes the exception value: returnResult-unrecognizedInvocation. The previous invocation shall be of an operation which returns a result; if not, then a Reject{} PDU shall be generated, whose problem component takes the exception value: returnResult-resultResponseUnexpected.

ISO/IEC 13712-1:1995 (E)

- b) opcode This component, present if and only if the result component is present, shall identify, by means of its &operationCode, one of the Operations, specifically, that indicated by the invokeId; if not, then a Reject{} PDU shall be generated, whose problem component takes the exception value: returnResult-unrecognizedInvocation.
- c) result This component shall be present and of the type forming the &ResultType field of the operation identified by the opcode component, unless that field is omitted, in which case this component shall itself be omitted. If this condition is not met, then a Reject{} PDU shall be generated, whose problem component takes the exception value: returnResult-mistypedResult.
- **9.4.4** If the receiver of such a PDU finds it to be mistyped, a Reject{} PDU is generated whose problem component takes the exception value: general-mistypedPDU.

9.5 Return error

9.5.1 The parameterized type ReturnError{} provides a PDU for reporting the unsuccessful performance of operations. It is specified as follows:

```
ReturnError {ERROR:Errors} ::= SEQUENCE
        invokeId
                      InvokeId
                                    (CONSTRAINED BY {-- must be that for an outstanding operation --}
                                    ! RejectProblem
                                                          : returnError-unrecognizedInvocation)
                                    (CONSTRAINED BY {-- which returns an error --}
                                    ! RejectProblem
                                                          : returnError-errorResponseUnexpected),
        errcode
                      ERROR.&errorCode
                                    ({Errors}
                                    ! RejectProblem
                                                          : returnError-unrecognizedError)
                                    (CONSTRAINED BY {-- must be in the &Errors field of the associated operation --}
                                    ! RejectProblem
                                                          : returnError-unexpectedError),
        parameter
                      ERROR.&ParameterType
                                    ({Errors}{@errcode})
                                    ! RejectProblem
                                                          : returnError-mistypedParameter)
                      OPTIONAL
(CONSTRAINED BY { -- must conform to the above definition -- }
! RejectProblem
                    : general-mistypedPDU)
```

NOTE-In an actual realization, the use of encoding rules which are not self-identifying and self-delimiting may not permit the distinction between the outer-level and the inner-level constraint violations.

- **9.5.2** A single ASN.1 parameter must be supplied to produce a fully-defined type, namely Errors, which is the set of errors for those operations whose errors may be returned (see 9.10).
- **9.5.3** The resulting PDU has up to three components, as follows:
 - a) invokeId This component identifies the particular invocation whose unsuccessful performance is being reported. It shall be the InvokeId of a previous invocation for which no outcome has yet been reported; if it is not, then a Reject{} PDU shall be generated, whose problem component takes the exception value: returnError-unrecognizedInvocation. The previous invocation shall be of an operation which returns an error; if not, then a Reject{} PDU shall be generated, whose problem component takes the exception value: returnError-errorResponseUnexpected.
 - b) errcode This component shall identify, by means of its &errorCode, one of the errors of the Errors; if not, then a Reject{} PDU shall be generated, whose problem component takes the exception value: returnError-unrecognizedError. The error shall be one of those appearing in the &Errors field of the operation identified by the invokeId; if not, then a Reject{} PDU shall be generated, whose problem component takes the exception value: returnError-unexpectedError.
 - c) parameter This component shall be present and of the type forming the &ParameterType field of the error identified by the errorde component, unless that field is omitted, in which case this component shall itself be omitted. If this condition is not met, then a Reject{} PDU shall be generated, whose problem component takes the exception value: returnError-mistypedParameter.
- **9.5.4** If the receiver of such a PDU finds it to be mistyped a Reject{} PDU is generated whose problem component takes the exception value: general-mistypedPDU.

9.6 Reject

9.6.1 The type Reject provides a PDU for reporting erroneous use of the other ROS{} PDUs. It is specified as follows:

```
Reject ::= SEQUENCE
                       InvokeId,
        invokeId
                       CHOICE
        problem
                       general
                                        [0]
                                              GeneralProblem.
                       invoke
                                        [1]
                                              InvokeProblem.
                       returnResult
                                              ReturnResultProblem,
                                        [2]
                       returnError
                                              ReturnErrorProblem
                                        [3]
             }
(CONSTRAINED BY {-- must conform to the above definition --}
! RejectProblem
                    : general-mistypedPDU)
```

NOTE – In an actual realization, the use of encoding rules which are not self-identifying and self-delimiting may not permit the distinction between the outer-level and the inner-level constraint violations.

- **9.6.2** The resulting PDU has two components, as follows:
 - a) invokeId This component is the InvokeId appearing in the PDU being rejected, except that if the invokeId cannot be determined, then the value noInvokeId (see 9.9) is sent instead.
 - b) problem This component identifies the particular problem with the rejected PDU. There are four possible categories, as specified in 9.6.3 to 9.6.6.
- 9.6.3 A GeneralProblem is a fundamental problem with the form or structure of a ROS $\{\}$ PDU. The possibilities are specified as follows:

```
GeneralProblem ::= INTEGER
{
         unrecognizedPDU (0),
         mistypedPDU (1),
         badlyStructuredPDU (2)
}
```

and indicate the following:

- a) unrecognized PDU The tag of the PDU indicates that it is not one of the alternatives allowed by 9.2;
- b) mistypedPDU The structure of the PDU does conform to the appropriate definition;
- c) badlyStructuredPDU The structure of the PDU cannot be determined based on the expected abstract syntax.

NOTE - In some mappings, these problems will be identified and handled within the communications infrastructure.

9.6.4 An InvokeProblem indicates that some component of an Invoke{} PDU was erroneous. The possibilities are specified as follows:

ISO/IEC 13712-1: 1995 (E)

and indicate the following:

- a) duplicateInvocation [see 9.3.3 a)];
- b) unrecognizedOperation [see 9.3.3 c)];
- c) mistypedArgument [see 9.3.3 d)];
- d) resourceLimitation The intended performer is not willing to perform the operation due to a resource limitation;
- e) releaseInProgress The intended performer is not willing to perform the operation because it is about to release the association;
- f) unrecognizedLinkedId [see 9.3.3 b)];
- g) linkedResponseUnexpected [see 9.3.3 b)];
- h) unexpectedLinkedOperation [see 9.3.3 c)].
- **9.6.5** A ReturnResultProblem indicates that some component of a ReturnResult{} PDU was erroneous. The possibilities are specified as follows:

```
ReturnResultProblem ::= INTEGER
{
          unrecognizedInvocation (0),
          resultResponseUnexpected (1),
          mistypedResult (2)
}
```

and indicate the following:

- a) unrecognizedInvocation[see 9.4.3 a)];
- b) resultResponseUnexpected [see 9.4.3 a)];
- c) mistypedResult [see 9.4.3 b) and 9.4.3 c)].
- **9.6.6** A ReturnErrorProblem indicates that some component of a ReturnError{} PDU was erroneous. The possibilities are specified as follows:

```
ReturnErrorProblem ::= INTEGER

{
          unrecognizedInvocation (0),
          errorResponseUnexpected (1),
          unrecognizedError (2),
          unexpectedError (3),
          mistypedParameter (4)
}
```

and indicate the following:

- a) unrecognizedInvocation [see 9.5.3 a)];
- b) errorResponseUnexpected [see 9.5.3 a)];
- c) unrecognizedError [see 9.5.3 b)];
- d) unexpectedError [see 9.5.3 b)];
- c) mistypedParameter [see 9.5.3 c)].
- **9.6.7** If the receiver of such a PDU finds it to be mistyped, no new Reject {} PDU shall be generated.

9.7 Reject Problem

The integer RejectProblem describes the error code value generated in the event of some type or constraint in a PDU definition being violated.

```
RejectProblem ::= INTEGER
         general-unrecognizedPDU (0),
        general-mistypedPDU (1),
         general-badlyStructuredPDU (2),
         invoke-duplicateInvocation (10),
        invoke-unrecognizedOperation (11),
        invoke-mistypedArgument (12),
        invoke-resourceLimitation (13),
        invoke-releaseInProgress (14),
        invoke-unrecognizedLinkedId (15),
        invoke-linkedResponseUnexpected (16),
        invoke-unexpectedLinkedOperation (17),
        returnResult-unrecognizedInvocation (20),
        returnResult-resultResponseUnexpected (21),
        returnResult-mistypedResult (22),
        returnError-unrecognizedInvocation (30),
         returnError-errorResponseUnexpected (31),
         returnError-unrecognizedError (32),
         returnError-unexpectedError (33),
         returnError-mistypedParameter (34)
```

9.7.1 The reaction to the signalling of an error is the sending of a Reject $\{\}$ PDU. Where the error signalled is denoted by the RejectProblem identifier " α - β " for some strings α and β , the problem component of the Reject $\{\}$ PDU shall take the value " α : β ".

9.8 Invoke id

9.8.1 The InvokeId type defines the values that may be used to identify a particular invocation of an operation. It is specified as follows:

```
InvokeId ::= CHOICE
{
          present INTEGER,
          absent NULL
}
```

9.8.2 Where the InvokeId is present, it is a value of type INTEGER. When it is absent, a NULL value is used in its place.

9.9 No invoke id

9.9.1 noInvokeId is the value of InvokeId used when an INTEGER value is either not needed or not available. It is specified as follows:

```
noInvokeId InvokeId ::= absent:NULL
```

9.9.2 NoInvokeId is a value set of type InvokeId consisting only of the value noInvokeId. It is specified as follows:

```
NoInvokeId InvokeId ::= {noInvokeId}
```

9.10 Errors

The parameterized error set Errors {}, given a set of Operations as its ASN.1 parameter, is the set of all errors in the &Errors fields of those Operations. It is specified as follows:

```
Errors {OPERATION:Operations} ERROR ::= {Operations.&Errors}
```

9.11 Bind

The parameterized type Bind{}, given a single bind operation as its ASN.1 parameter, provides PDUs for the invocation of that operation, for the returning of the result of that operation, and for the reporting of an error. It is specified as follows:

```
Bind {OPERATION:operation} ::= CHOICE {
    bind-invoke [16] OPERATION.&ArgumentType({operation}),
    bind-result [17] OPERATION.&ResultType({operation}),
    bind-error [18] OPERATION.&Errors.&ParameterType({operation})
}
```

9.12 Unbind

The parameterized type Unbind{}, given a single unbind operation as its ASN.1 parameter, provides PDUs for the invocation of that operation for the returning of the result of that operation, and for the reporting of an error. It is specified as follows:

```
Unbind {OPERATION:operation} ::= CHOICE {
    unbind-invoke [19] OPERATION.&ArgumentType({operation}),
    unbind-result [20] OPERATION.&ResultType({operation}),
    unbind-error [21] OPERATION.&Errors.&ParameterType({operation})
}
```

10 Useful definitions

10.1 Introduction

This clause provides a collection of definitions which may prove useful to designers of ROS-based applications. They include:

- a) generally useful operations, (emptyBind, emptyUnbind, no-op), and their associated errors;
- b) parameterized definitions which deliver the sets of operations involved in some operation package (ConsumerPerforms{}, SupplierPerforms{}, AllOperations{}) and some auxiliary definitions;
- a parameterized definition which allows one operation to be derived from another by changing the operation code (recode { });
- d) parameterized definitions which allow operation packages to be defined either by switching the roles of another, or by combining several others (switch{}, combine{});
- e) parameterized types which can be used to define abstract syntaxes corresponding to an operation package (ROS-SingleAS{}, ROS-ConsumerAS{}, ROS-SupplierAS{}).

10.2 Empty bind

The emptyBind operation provides the simplest bind operation, which stands as the default should a bind operation not be explicitly specified for some connection package. This operation has no argument or result values, and has a single possible error, refuse (see 10.4), corresponding to refusal of the association. The operation is synchronous, meaning that no synchronous operations can be invoked until the result of the bind operation has been returned. The emptyBind operation is specified as follows:

```
emptyBind OPERATION ::= {ERRORS {refuse} SYNCHRONOUS TRUE}
```

10.3 Empty unbind

The emptyUnbind operation provides the simplest unbind operation, which stands as the default should an unbind operation not be explicitly specified for some connection package. This operation has no argument, result or error values. The operation is synchronous, meaning that the unbind operation can not be invoked until the result of any outstanding synchronous operation has been returned. The emptyUnbind operation is specified as follows:

```
emptyUnbind OPERATION ::= {SYNCHRONOUS TRUE}
```

10.4 Refuse

The refuse error provides for a refusal of some request, without any reason being provided. It is specified as follows:

```
refuse ERROR ::= {CODE local:-1}
```

10.5 No-op

10.5.1 The no-op operation does nothing. It is specified as follows:

10.5.2 The operation does not return.

10.6 Forward

The parameterized operation set Forward{}, given an OperationSet as its ASN.1 parameter, is the expanded operation set formed by adding any operations indirectly linked to operations in the set, and with the same directionality. It is specified as follows:

It is assumed that there are no operations in the fifth or later level of linkage which are not also present at earlier levels. If for some OperationSet this assumption is not valid, then some other method of identifying the full set of implied operations would be required.

10.7 Reverse

The parameterized operation set Reverse{}, given an OperationSet as its ASN.1 parameter is that consisting of all operations directly or indirectly linked to operations in the set, and with opposite directionality. It is specified as follows:

```
Reverse {OPERATION:OperationSet} OPERATION ::= {Forward{{OperationSet.&Linked}}}
```

It is assumed that there are no operations in the sixth or later level of linkage which are not also present at earlier levels. If for some OperationSet this assumption is not valid, then some other method of identifying the full set of implied operations would be required.

10.8 Consumer performs

The parameterized operation set ConsumerPerforms{}, given an operation package package as its ASN.1 parameter, is that which contains all operations which the consumer needs to be capable of performing. It is specified as follows:

```
ConsumerPerforms {OPERATION-PACKAGE:package} OPERATION ::=

{

    Forward{{package.&Consumer}} |

    Forward{{package.&Both}} |

    Reverse{{package.&Supplier}} |

    Reverse{{package.&Both}}

}
```

This can only be used if the assumptions associated with Forward{} and Reverse{} concerning the linked operations are valid.

10.9 Supplier performs

The parameterized operation set SupplierPerforms{}, given an operation package package as its ASN.1 parameter, is that which contains all operations which the supplier needs to be capable of performing. It is specified as follows:

```
SupplierPerforms {OPERATION-PACKAGE:package} OPERATION ::=

{

    Forward{{package.&Supplier}} |

    Forward{{package.&Both}} |

    Reverse{{package.&Consumer}} |

    Reverse{{package.&Both}}
}
```

This can only be used if the assumptions associated with Forward{} and Reverse{} concerning the linked operations are valid.

10.10 All operations

The parameterized operation set AllOperations {}, given an operation package package as its ASN.1 parameter, is that which contains all operations involved in the package. It is specified as follows:

This can only be used if the assumptions associated with Forward{} and Reverse{} concerning the linked operations are valid.

10.11 recode

The parameterized operation recode{}, given an operation as its first ASN.1 parameter, is identical in all respects to that operation, except that its &code field has the value of the second ASN.1 parameter, code. It is specified as follows:

```
recode {OPERATION:operation, Code:code} OPERATION ::=
       ARGUMENT
                                 operation.&ArgumentType
                OPTIONAL
                                            operation.&argumentTypeOptional
       RETURN RESULT
                                 operation.&returnResult
       RESULT
                                 operation.&ResultType,
                OPTIONAL
                                            operation.&resultTypeOptional
       ERRORS
                                 {operation.&Errors}
       ALWAYS RESPONDS
                                 operation.&alwaysReturns
       LINKED
                                 {operation.&Linked}
       SYNCHRONOUS
                                 operation.&synchronous
       INVOKE PRIORITY
                                 {operation.&InvokePriority}
       RESULT-PRIORITY
                                 {operation.&ResultPriority}
       CODE
                                 code
```

10.12 switch

The parameterized package switch{}, given a package as its first ASN.1 parameter, is identical in all respects to that package, except that the consumer and supplier roles are reversed and its &id field has the value of the second ASN.1 parameter, id. It is specified as follows:

10.13 combine

10.13.1 The parameterized operation package combine {}, combines a number of operation packages into one. It is specified as follows:

10.13.2 The ASN.1 parameters which must be supplied to produce a fully-defined operation package are as follows:

- a) ConsumerConsumes The set of operation packages in which the consumer of the resulting operation package will play the consumer role.
- b) ConsumerSupplies The set of operation packages in which the consumer of the resulting operation package will play the supplier role.
- c) base An operation package, typically incompletely defined, whose &id field is used in defining the resulting operation package.

NOTE – The base package will not normally have any operations defined; even if it does, they will not appear in the resulting operation package unless they also appear in ConsumerConsumes or SupplierSupplies.

10.14 ROS single abstract syntax

The parameterized type ROS-SingleAS{} is the basis of an abstract syntax which allows the invocation and reporting of all of the operations in some package, using invoke ids from InvokeIdSet. It is specified as follows:

```
ROS-SingleAS {InvokeId:InvokeIdSet, OPERATION-PACKAGE:package} ::=
ROS {{InvokeIdSet}, {AllOperations{package}}}
```

10.15 ROS consumer abstract syntax

The parameterized type ROS-ConsumerAS{} is the basis of an abstract syntax which allows the invocation of all of the consumer-performed operations, and reporting of all supplier-performed operations in some package, using invoke ids from InvokeIdSet. It is specified as follows:

```
ROS-ConsumerAS {InvokeIdSet, OPERATION-PACKAGE:package} ::=
ROS {{InvokeIdSet}, {ConsumerPerforms{package}}}, {SupplierPerforms{package}}}
```

10.16 ROS supplier abstract syntax

The parameterized type ROS-SupplierAS{} is the basis of an abstract syntax which allows the invocation of all of the supplier-performed operations, and reporting of all consumer-performed operations in some package, using invoke ids from InvokeIdSet. It is specified as follows:

```
ROS-SupplierAS \ \{InvokeIdSet, OPERATION-PACKAGE:package\} ::= \\ ROS \ \{\{InvokeIdSet\}, \{SupplierPerforms\{package\}\}, \{ConsumerPerforms\{package\}\}\} \\
```

Annex A

ASN.1 modules

(This annex forms an integral part of this Recommendation | International Standard)

```
Remote-Operations-Information-Objects {joint-iso-itu-t remote-operations(4) informationObjects(5) version1(0)}
DEFINITIONS ::=
BEGIN
-- exports everything
IMPORTS emptyBind, emptyUnbind FROM Remote-Operations-Useful-Definitions {joint-iso-itu-t remote-operations(4)
useful-definitions(7) version1(0)}:
OPERATION ::= CLASS
        &ArgumentType
                                OPTIONAL,
        &argumentTypeOptional
                                BOOLEAN OPTIONAL,
        &returnResult
                                BOOLEAN DEFAULT TRUE,
        &ResultType
                                OPTIONAL,
        &resultTypeOptional
                                BOOLEAN OPTIONAL,
        &Errors
                                ERROR OPTIONAL,
        &Linked
                                OPERATION OPTIONAL,
        &synchronous
                                BOOLEAN DEFAULT FALSE,
        &alwaysReturns
                                BOOLEAN DEFAULT TRUE,
        &InvokePriority
                                Priority OPTIONAL,
        &ResultPriority
                                Priority OPTIONAL,
        &operationCode
                                Code UNIQUE OPTIONAL
WITH SYNTAX
                                                 [OPTIONAL &argumentTypeOptional]]
       [ARGUMENT
                                &ArgumentType
                                &ResultType
                                                 [OPTIONAL &resultTypeOptional]]
       IRESULT
       [RETURN RESULT
                                &returnResult]
        [ERRORS
                                &Errors]
                                &Linked1
        ILINKED
       [SYNCHRONOUS
                                &synchronous]
       [ALWAYS RESPONDS
                                &alwaysReturns]
                                &InvokePriority]
        [INVOKE PRIORITY
       [RESULT-PRIORITY
                                &ResultPriority]
       [CODE
                                &operationCode]
ERROR ::= CLASS
                                OPTIONAL,
        &ParameterType
        &parameterTypeOptional
                                BOOLEAN OPTIONAL,
        &ErrorPriority
                                Priority OPTIONAL,
                                Code UNIQUE OPTIONAL
        &errorCode
WITH SYNTAX
                                \& Parameter Type \quad [OPTIONAL \quad \& parameter Type Optional]]
       [PARAMETER
       [PRIORITY
                                &ErrorPriority]
       [CODE
                                &errorCode]
OPERATION-PACKAGE ::= CLASS
        &Both
                                OPERATION OPTIONAL.
        &Consumer
                                OPERATION OPTIONAL,
                                OPERATION OPTIONAL,
        &Supplier
                                OBJECT IDENTIFIER UNIQUE OPTIONAL
        &id
-- continued on the next page
```

```
WITH SYNTAX
       [OPERATIONS
                                    &Both]
       [CONSUMER INVOKES
                                    &Supplier]
       [SUPPLIER INVOKES
                                    &Consumer]
       [ID
                                    &id]
CONNECTION-PACKAGE ::= CLASS
       &bind
                                    OPERATION DEFAULT emptyBind,
       &unbind
                                    OPERATION DEFAULT emptyUnbind,
       &responderCanUnbind
                                    BOOLEAN DEFAULT FALSE,
       &unbindCanFail
                                    BOOLEAN DEFAULT FALSE,
       &id
                                    OBJECT IDENTIFIER UNIQUE OPTIONAL
WITH SYNTAX
       [BIND
                                    &bind]
                                    &unbind]
       [UNBIND
                                    &responderCanUnbind]
       [RESPONDER UNBIND
                                    &unbindCanFail]
       [FAILURE TO UNBIND
       IID
                                    &id]
CONTRACT ::= CLASS
                                    CONNECTION-PACKAGE OPTIONAL,
       &connection
       &OperationsOf
                                    OPERATION-PACKAGE OPTIONAL,
       &InitiatorConsumerOf
                                    OPERATION-PACKAGE OPTIONAL,
       &InitiatorSupplierOf
                                    OPERATION-PACKAGE OPTIONAL,
                                    OBJECT IDENTIFIER UNIQUE OPTIONAL
       &id
WITH SYNTAX
       [CONNECTION
                                    &connection]
       [OPERATIONS OF
                                    &OperationsOf]
       [INITIATOR CONSUMER OF
                                    &InitiatorConsumerOf]
                                    &InitiatorSupplierOf]
       [RESPONDER CONSUMER OF
                                    &id]
       IID
ROS-OBJECT-CLASS ::= CLASS
                                    ROS-OBJECT-CLASS OPTIONAL,
       &Is
       &Initiates
                                    CONTRACT OPTIONAL,
       &Responds
                                    CONTRACT OPTIONAL,
       &InitiatesAndResponds
                                    CONTRACT OPTIONAL,
                                    OBJECT IDENTIFIER UNIQUE
WITH SYNTAX
       IS
                                    &Is]
                                    &InitiatesAndResponds]
       [BOTH
       [INITIATES
                                    &Initiates]
       [RESPONDS
                                    &Responds]
       ID
                                    &id
Code ::= CHOICE
                                    INTEGER,
       local
                                    OBJECT IDENTIFIER
       global
Priority ::= INTEGER (0..MAX)
END -- end of Information Object specifications
```

```
Remote-Operations-Generic-ROS-PDUs (joint-iso-itu-t remote-operations(4) generic-ROS-PDUs(6) version1(0)}
DEFINITIONS IMPLICIT TAGS ::=
BEGIN
-- exports everything
IMPORTS OPERATION, ERROR FROM Remote-Operations-Information-Objects {joint-iso-itu-t remote-operations(4)
informationObjects(5) version1(0)};
ROS {InvokeId:InvokeIdSet, OPERATION:Invokable, OPERATION:Returnable} ::= CHOICE
                           Invoke {{InvokeIdSet}, {Invokable}},
        invoke
        returnResult
                       [2]
                           ReturnResult {{Returnable}},
        returnError
                      [3]
                           ReturnError {{Errors{{Returnable}}}},
        reject
                       [4]
                           Reject
(CONSTRAINED BY {-- must conform to the above definition --}
                     : general-unrecognizedPDU)
! RejectProblem
Invoke {InvokeId:InvokeIdSet, OPERATION:Operations} ::= SEQUENCE
        invokeId
                       InvokeId
                                  (InvokeIdSet)
                                  (CONSTRAINED BY {-- must be unambiguous --}
                                  ! RejectProblem
                                                       : invoke-duplicateInvocation),
        linkedId
                       CHOICE {
                                       present
                                                [0] IMPLICIT present < InvokeId,
                                       absent
                                                [1] IMPLICIT NULL
                                  (CONSTRAINED BY {-- must identify an outstanding operation --}
                                                       : invoke-unrecognizedLinkedId)
                                  ! RejectProblem
                                  (CONSTRAINED BY {-- which has one or more linked operations--}
                                  ! RejectProblem
                                                       : invoke-linkedResponseUnexpected)
                                       OPTIONAL,
        opcode
                       OPERATION.&operationCode
                                  ({Operations}
                                  ! RejectProblem
                                                       : invoke-unrecognizedOperation),
        argument
                       OPERATION.&ArgumentType
                                  ({Operations} {@opcode}
                                  ! RejectProblem
                                                       : invoke-mistypedArgument)
                                       OPTIONAL
(CONSTRAINED BY {-- must conform to the above definition --}
                     : general-mistypedPDU)
! RejectProblem
        WITH COMPONENTS
           linkedId ABSENT
        WITH COMPONENTS
           linkedId PRESENT,
           opcode
           (CONSTRAINED BY {-- must be in the &Linked field of the associated operation --}
           ! RejectProblem
                                : invoke-unexpectedLinkedOperation)
 continued on the next page
```

```
ReturnResult {OPERATION:Operations}::= SEQUENCE
        invokeId
                     InvokeId
                             (CONSTRAINED BY {-- must be that for an outstanding operation --}
                             ! RejectProblem
                                                  : returnResult-unrecognizedInvocation)
                             (CONSTRAINED BY {-- which returns a result --}
                             ! RejectProblem
                                                  : returnResult-resultResponseUnexpected),
        result
                     SEQUENCE
                     OPERATION.&operationCode
        opcode
                             ({Operations})(CONSTRAINED BY {-- identified by invokeId --}
                             ! RejectProblem
                                                  : returnResult-unrecognizedInvocation),
                     OPERATION.&ResultType
        result
                             ({Operations} {@opcode}
                             ! RejectProblem
                                                  : returnResult-mistypedResult)
        }
                     OPTIONAL
(CONSTRAINED BY {-- must conform to the above definition --}
! RejectProblem
                     : general-mistypedPDU)
ReturnError {ERROR:Errors} ::= SEQUENCE
        invokeId
                     InvokeId
                             (CONSTRAINED BY {-- must be that for an outstanding operation --}
                                                  : returnError-unrecognizedInvocation)
                             ! RejectProblem
                             (CONSTRAINED BY {-- which returns an error --}
                             ! RejectProblem
                                                  : returnError-errorResponseUnexpected),
                     ERROR.&errorCode
        errcode
                             ({Errors}
                             ! RejectProblem : returnError-unrecognizedError)
                             (CONSTRAINED BY {-- must be in the &Errors field of the associated operation --}
                             ! RejectProblem : returnError-unexpectedError),
                     ERROR.&ParameterType
        parameter
                             ({Errors}{@errcode}
                             ! RejectProblem : returnError-mistypedParameter) OPTIONAL
(CONSTRAINED BY {-- must conform to the above definition --}
! RejectProblem
                     : general-mistypedPDU)
Reject ::= SEQUENCE
        invokeId
                     InvokeId.
        problem
                     CHOICE
                     general
                                   [0] GeneralProblem,
                                   [1] InvokeProblem.
                     invoke
                     returnResult
                                   [2] ReturnResultProblem,
                     returnError
                                   [3] ReturnErrorProblem
            }
(CONSTRAINED BY {-- must conform to the above definition --}
! RejectProblem
                     : general-mistypedPDU)
GeneralProblem ::= INTEGER
        unrecognizedPDU (0),
        mistypedPDU (1),
        badlyStructuredPDU (2)
 - continued on the next page
```

```
InvokeProblem ::= INTEGER
        duplicateInvocation (0),
        unrecognizedOperation (1),
        mistypedArgument (2),
        resourceLimitation (3),
        releaseInProgress (4),
        unrecognizedLinkedId (5),
        linkedResponseUnexpected (6),
        unexpectedLinkedOperation (7)
ReturnResultProblem ::= INTEGER
        unrecognizedInvocation (0),
        resultResponseUnexpected (1),
        mistypedResult (2)
ReturnErrorProblem ::= INTEGER
        unrecognizedInvocation (0),
        errorResponseUnexpected (1),
        unrecognizedError (2),
        unexpectedError (3),
        mistypedParameter (4)
RejectProblem ::= INTEGER
        general-unrecognizedPDU (0),
        general-mistypedPDU (1),
        general-badlyStructuredPDU (2),
        invoke-duplicateInvocation (10),
        invoke-unrecognizedOperation (11),
        invoke-mistypedArgument (12),
        invoke-resourceLimitation (13),
        invoke-releaseInProgress (14),
        invoke-unrecognizedLinkedId (15),
        invoke-linkedResponseUnexpected (16),
        invoke-unexpectedLinkedOperation (17),
        returnResult-unrecognizedInvocation (20),
        returnResult-resultResponseUnexpected (21),
        returnResult-mistypedResult (22),
        returnError-unrecognizedInvocation (30),
        returnError-errorResponseUnexpected (31),
        returnError-unrecognizedError (32),
        returnError-unexpectedError (33),
        returnError-mistypedParameter (34)
InvokeId ::= CHOICE
{
        present INTEGER,
         absent
                  NULL
noInvokeId InvokeId ::= absent:NULL
NoInvokeId InvokeId ::= {noInvokeId}
Errors {OPERATION:Operations} ERROR ::= {Operations.&Errors}
-- continued on the next page
```

```
Bind {OPERATION:operation} ::= CHOICE
        bind-invoke
                    [16]
                          OPERATION.&ArgumentType({operation}),
                          OPERATION.&ResultType ({operation}),
        bind-result
                     [17]
        bind-error
                          OPERATION.&Errors.&ParameterType ({operation})
                     [18]
Unbind {OPERATION:operation} ::= CHOICE
                            OPERATION.&ArgumentType({operation}),
        unbind-invoke [19]
        unbind-result
                      [20]
                            OPERATION.&ResultType ({operation}),
        unbind-error
                      [21]
                            OPERATION.&Errors.&ParameterType ({operation})
END -- end of generic ROS PDU definitions
```

```
Remote-Operations-Useful-Definitions {joint-iso-itu-t remote-operations(4) useful-definitions(7) version1(0)}
DEFINITIONS IMPLICIT TAGS ::=
BEGIN
-- exports everything
IMPORTS OPERATION, ERROR, OPERATION-PACKAGE, Code FROM Remote-Operations-Information-Objects
{ioint-iso-itu-t remote-operations(4) informationObjects(5) version1(0)}
InvokeId, ROS{}, FROM Remote-Operations-Generic-ROS-PDUs {joint-iso-itu-t remote-operations(4)
generic-ROS-PDUs(6) version1(0)};
emptyBind OPERATION ::= {ERRORS {refuse} SYNCHRONOUS TRUE}
emptyUnbind OPERATION ::= { SYNCHRONOUS TRUE }
refuse ERROR ::= {CODE local:-1}
no-op OPERATION ::=
        ALWAYS RESPONDS FALSE
        CODE local:-1
Forward {OPERATION:OperationSet} OPERATION ::=
        OperationSet |
        OperationSet.&Linked.&Linked |
        OperationSet.&Linked.&Linked.&Linked
Reverse {OPERATION:OperationSet} OPERATION ::=
        {Forward{{OperationSet.&Linked}}}
ConsumerPerforms {OPERATION-PACKAGE:package} OPERATION ::=
        Forward{{package.&Consumer}} |
        Forward{{package.&Both}} |
        Reverse{{package.&Supplier}} |
        Reverse{{package.&Both}}
SupplierPerforms {OPERATION-PACKAGE:package} OPERATION ::=
        Forward{{package.&Supplier}} |
        Forward{{package.&Both}} |
        Reverse{{package.&Consumer}} |
        Reverse{{package.&Both}}
AllOperations {OPERATION-PACKAGE:package} OPERATION ::=
        ConsumerPerforms {package} |
        SupplierPerforms {package}
 - continued on the next page
```

```
recode {OPERATION:operation, Code:code} OPERATION ::=
        ARGUMENT
                                operation.&ArgumentType
                   OPTIONAL
                                            operation.&argumentTypeOptional
        RETURN RESULT
                                operation.&returnResult
        RESULT
                                operation.&ResultType
                   OPTIONAL
                                             operation.&resultTypeOptional
        ERRORS
                                {operation.&Errors}
        ALWAYS RESPONDS
                                operation.&alwaysReturns
        LINKED
                                {operation.&Linked}
        SYNCHRONOUS
                                operation.&synchronous
        INVOKE PRIORITY
                                {operation.&InvokePriority}
                                {operation.&ResultPriority}
        RESULT-PRIORITY
        CODE
                                code
switch {OPERATION-PACKAGE:package, OBJECT IDENTIFIER:id} OPERATION-PACKAGE ::=
                                {package.&Both}
        OPERATIONS
        SUPPLIER INVOKES
                                {package.&Supplier}
        CONSUMER INVOKES
                                {package.&Consumer}
        ID
                                Ьi
combine {OPERATION-PACKAGE:ConsumerConsumes, OPERATION-PACKAGE:ConsumerSupplies,
OPERATION-PACKAGE:base} OPERATION-PACKAGE ::=
        OPERATIONS
                                {ConsumerConsumes.&Both | ConsumerSupplies.&Both}
        SUPPLIER INVOKES
                                \{Consumer Consumers. \& Supplier \quad | \ Consumer Supplies. \& Consumer\}
                                {ConsumerConsumes.&Consumer | ConsumerSupplies.&Supplier}
        CONSUMER INVOKES
                                base.&id
ROS-SingleAS {InvokeId:InvokeIdSet, OPERATION-PACKAGE:package} ::=
        ROS {{InvokeIdSet}, {AllOperations{package}}}, {AllOperations{package}}}
ROS-ConsumerAS {InvokeId:InvokeIdSet, OPERATION-PACKAGE:package} ::=
        ROS {{InvokeIdSet}, {ConsumerPerforms{package}}}, {SupplierPerforms{package}}}}
ROS-SupplierAS {InvokeId:InvokeIdSet, OPERATION-PACKAGE:package} ::=
        ROS {{InvokeIdSet}, {SupplierPerforms{package}}}, {ConsumerPerforms{package}}}
END -- end of useful definitions.
```

Annex B

Guidelines for the use of the notation

(This annex does not form an integral part of this Recommendation | International Standard)

This annex provides examples and guidelines for application protocol designers on the use of the information object classes corresponding to the basic concepts of ROS, and on the application of the set of parameterized useful definitions.

B.1 Examples of Operations and their Errors

This subclause provides some examples of information objects belonging to the class OPERATION and ERROR.

```
operationExample1 OPERATION ::=
  ARGUMENT
                         ArgumentType1
 RESULT
                         ResultType1
 ERRORS
                         {errorExample1 | errorExample2}
 LINKED
                         {operationExample2}
 CODE
                         local:1
operationExample2 OPERATION ::=
 ARGUMENT
                         ArgumentType2
 RESULT
                         ResultType2 OPTIONAL TRUE
 LINKED
                         {operationExample4}
 ALWAYS RESPONDS
                         FALSE
 CODE
                         local·2
operationExample3 OPERATION ::=
 ARGUMENT
                         ArgumentTvpe3
 ERRORS
                         {errorExample3}
 SYNCHRONOUS
                         TRUE
                         local:3
 CODE
operationExample4 OPERATION ::=
  ARGUMENT
                         ArgumentType4
 RETURN RESULT
                         FALSE
 ALWAYS RESPONDS
                         FALSE
  CODE
                         local:4
```

The asynchronous remote operation operationExample1, which carries an argument of type ArgumentType1, always responds (as implied by the absence of the key words ALWAYS RESPONDS), returning, in the case of the successful performance of the operation, a result value of type ResultType1, or, if the operation is unsuccessful, one of the errors errorExample1 or errorExample2 depending on the circumstances of the failure. The operation operationExample2 is "linked" to this operation, which means that operationExample2 can be invoked in response to this operation at any time prior to the completion of this operation. This operationExample1 is identified by its code, the integer 1.

The asynchronous remote operation operationExample2 carries an argument ArgumentType2. It is an operation which either never fails or, should it fail, the failure is not reported. When the result of successfully performing this operation is reported, the result value of type ResultType2 may optionally be omitted by the performer. The operation operationExample4 is "linked" to this operation, which means that operationExample4 can be invoked in response to operationExample2 at any time before the completion of the latter. This operation is identified by the integer value 2.

The synchronous remote operation operationExample3, identified by the integer value 3 and carrying an argument of type ArgumentType3, always reports its outcome. Should the operation be performed successfully, an indication is returned but no value of the result is returned. If the operation fails, an error errorExample3 is returned.

NOTE – As this is a synchronous operation, the application designer must ensure that this operation always returns, particularly if further *synchronous* operations are expected to be invoked by the invoker.

ISO/IEC 13712-1:1995 (E)

The asynchronous operation operation Example 4, identified by the integer value 4, and whose invocation is accompanied by an argument of type Argument Type 4, does not return.

The following are instances of the (information object) class ERROR which are used to report the unsuccessful performance of (some of) the operations defined just above:

errorExample1, which can be used to report the unsuccessful performance of either operationExample1 or operationExample2, is identified by the integer value 1. An error diagnostic parameter value of type ParameterType1 accompanies this error.

errorExample2, which can be used to report the unsuccessful completion of operationExample1, is accompanied by a value of type ParameterType2. At the discretion of the performer, this value may sometimes be omitted. It is identified by the integer 2.

errorExample3, which is identified by the integer value 3, is used to report the unsuccessful performance of operationExample3. No parameter value (i.e. error diagnostic) is returned with this error.

B.2 Examples of Operation Packages and the use of switch{}

The operations and errors defined in section B.1 can be grouped into an operation package, package1 as follows:

```
package1 OPERATION-PACKAGE ::=
{
    CONSUMER INVOKES {operationExample1 | operationExample3} }
    SUPPLIER INVOKES {operationExample2}
    ID objectIdentifierOfPackage1
}
```

Of the two ROS-objects that interact, one of them, arbitrarly called the "consumer", can invoke operationExample1 and operationExample3. The other ROS-object, designated the "supplier", may only invoke operationExample2. This particular combination is identified globally by the value objectIdentifierOfPackage1.

NOTE- The terms "consumer" and "supplier", which distinguish the two interacting ROS objects, have to be defined with reference to something outside remote operations. The simplest case is to define them with respect to their roles in forming an association contract (see B.5).

A different combination of the same collection of operations forms package2, defined as follows:

In package2, either object may invoke operationExample3, the consumer may invoke operationExample1, while neither side may invoke operationExample2.

A third operation package, package3, can be derived from package1 by using the parameterized definition switch{}.

```
package3 OPERATION-PACKAGE ::= switch{OPERATION:package1, objectIdentifierOfPackage3}
```

The use of switch{} reverses the operations that can be invoked by the "consumer" and "supplier" in package1 and allocate a new object identifier value to this combination. Thus, package3 written out in full is as follows:

```
package3 OPERATION-PACKAGE ::=

{
    CONSUMER INVOKES {operationExample2}
    SUPPLIER INVOKES {operationExample1 | operationExample3}
    ID objectIdentifierOfPackage3
}
```

B.3 Examples of Bind and Unbind operations

An association can be established dynamically by invoking a bind operation, an example of which is:

The synchronous operation bindExample1 is used to establish an association between two ROS-objects. The invocation of the operation is accompanied by an argument value of type BindArgumentType1 and the successful establishment of the establishment of the binding is accompanied by a result value of type BindResultType1. In case the association is not successfully established, an error bindError1 will be returned with the accompanying diagnostic parameter BindErrorType1 optionally present.

The release of the association is accomplished by the invocation of another synchronous operation unBindExample1 defined as follows.

B.4 Examples of Connection Packages

The examples bindExample1 and unBindExample1 can be used to define a connection package connectionPackage1, which may be used to dynamically establish or release an association between two ROS-objects.

ISO/IEC 13712-1: 1995 (E)

connectionPackage1, which is identified globally by the value objectIdentifierOfConnection-Package1 when the association between the two ROS-objects is dynamically established or announced, uses the operations bindExample1 and unBindExample1 to, respectively, establish and terminate the association. It allows the association establishment responder to unbind and permits the association to remain even if the unBindExample1 operation fails.

An example of a very simple connection package which defaults to the use of the operations emptyBind and emptyUnbind (see 10.2 and 10.3) to, respectively, establish and terminate an association is given below.

```
simpleConnectionPackage CONNECTION-PACKAGE ::=
{
    ID         objectIdentifierOfSimpleConnectionPackage
}
```

For this connection package, only the association establishment initiator may invoke the binding and the association is released even if the attempt at unbinding fails.

B.5 Example of an Association Contract

The association contract contract1 defined as

shows that the connection package connectionPackage1 is used to establish and terminate the association and that the ROS-object initiating the association establishment plays the role of the "consumer" in the operation package package1. This contract is identified by the value objectIdentifierOfContract1.

B.6 Examples of ROS-objects

One may define a ROS-object, object1,

```
object1 ROS-OBJECT-CLASS ::=
{
    INITIATES {contract1}
    ID objectIdentifierofROSObject1
}
```

object1, which is identified by objectIdentifierOfROSObject1, is one of a set of objects that can interact with other ROS-objects by initiating the interaction using the association contract contract1.

Similarly, object2, defined as

```
object2 ROS-OBJECT-CLASS ::=
{
    RESPONDS {contract1}
    ID objectIdentifierOf ROSObject2
}
```

is one of a set of objects which can interact with other ROS-objects by responding to initiation of the interactions offered by the association contract contractl.

B.7 Example of the use of Forward{} and Reverse{}

The information object set ConsumerInvokes, derived from package1. & Supplier defined in B.2 as follows:

```
ConsumerInvokes OPERATION ::= {package1.&Supplier}
```

gives rise to the set $\{operationExample1 \mid operationExample2\}$ which lists the operations that may be invoked by the "consumer." In turn,

SupplierLinkedInvokes OPERATION ::= {ConsumerInvokes.&Linked}

produces {operationExample2} which is the set of operations which may be invoked in the "reverse" direction, i.e. by the "supplier", while

ConsumerLinkedInvokes OPERATION ::= {SupplierLinkedInvokes.&Linked}

produces {operationExample4} which is the operation set indirectly linked to the set formed by package1. &Consumer and is invoked by the "consumer".

The operation set Forward {OPERATION: ConsumerInvokes} is the set of operations which include the original operation set ConsumerInvokes together with any indirectly-linked operations with the same "directionality", i.e. in our example, the ones that may be invoked by the "consumer". Thus:

Forward {OPERATION:ConsumerInvokes} OPERATION ::= {operationExample1 | operationExample3 | operationExample4}

On the other hand, the operation set Reverse{OPERATION: ConsumerInvokes} is the collection of operations that are a part of the set formed by package1. &Consumer. &Linked, which are the operations that can be invoked by the "supplier" in response to those in the set of operations given by ConsumerInvokes, together with those indirectly linked to it and with the same "directionality", i.e., from "consumer" to "supplier". That is,

Reverse{OPERATION:ConsumerInvokes} OPERATION ::= Forward{OPERATION:SupplierLinkedInvokes}

which, when written out explicitly, is

Reverse{OPERATION:ConsumerInvokes} OPERATION ::= {operationExample2}

On the other hand, for the operation set SupplierInvokes derived as follows

SupplierInvokes OPERATION ::= {package1.&Consumer}

we obtain {operationExample2}.

Thus, we have

Forward{OPERATION:SupplierInvokes} OPERATION ::= {operationExample2}

Reverse{OPERATION:SupplierInvokes} OPERATION ::= {operationExample4}

B.8 Examples of ConsumerPerforms{}, SupplierPerforms{} and AllOperations{}

With the help of the examples in B.7, given the operation package package1, the "consumer" can perform all the operations in the set

ConsumerPerforms{OPERATION-PACKAGE:package1} OPERATION ::= {Forward{OPERATION:ConsumerInvokes} |

{Reverse{OPERATION:SupplierInvokes}}

which produces the operation set {operationExample1 | operationExample3 | operationExample4}.

Similarly, in package1, all the operations that the "supplier" should be capable of performing are

SupplierPerforms{OPERATION-PACKAGE:package1} OPERATION ::= {{Forward{OPERATION:SupplierInvokes} | {Reverse{OPERATION:ConsumerInvokes}}

which is the set {operationExample2}.

The usefulness of the ConsumerPerforms{} and SupplierPerforms{} constructs is that it permits an application designer to see, in a complex situation consisting many nested linkages between the operations in that package, those with the same "directionality", i.e. those that can be invoked by the consumer and those by the supplier, without regard to the nature of their linkages.

ISO/IEC 13712-1:1995 (E)

The set AllOperations {OPERATION-PACKAGE: package1} lists all the operations both implicitly (i.e. via linkages) and explicitly cited by package1 that can be invoked by either side in some instance of the use of this package.

AllOperations{OPERATION-PACKAGE:package1} OPERATION ::=
{ConsumerPerforms{package1} |
{SupplierPerforms{package1}}

which produces the operation set {operationExample1 | operationExample2 | operationExample3 | operationExample4}.

Annex C

Migrating from the ROS macros

(This annex does not form an integral part of this Recommendation | International Standard)

In previous versions of ROS, ASN.1 macros were provided to allow ROS application designers to specify their operations, errors, bind-operations, application-service-elements, etc. In addition, and closely affiliated to ROS, CCITT Recommendation X.407, provided further macros which designers could use in the object-based specification of distributed applications. The macro capability is being phased out from ASN.1, and accordingly, the ROS notation provided by the present Specification makes use instead of the ASN.1 "macro replacement" notation, including information object classes and parameterization.

C.1 Introduction

However, there are a significant number of specifications in existence which use the macro approach. Accordingly, this annex shows how the use of these macros could be transformed into the use of the replacement notation. In many cases the replacement notation is more comprehensive than the macro it replaces; however, such features are not generally pointed out in this annex, which is concerned only with understanding existing macro usage. The macros should not be used for new specifications.

This annex is organized with one subclause devoted to each existing macro. The subclause describes the purpose of the macro, gives an example of its use together with the equivalent in the newer notation, and then explains any aspects not clear from the example. In the examples using the macro notation, symbols <u>underlined</u> are to be deleted to form the new notation, while symbols in **BOLD ITALICS** are to be inserted.

One particular approach to using macros, "two-stage definition" has been widely employed in the existing specifications. In this approach, the "identifiers" for various kinds of information object (e.g. the operation or error code) is assigned in the second stage. However the interpretation of such specifications by the reader sometimes requires taking into account such normally irrelevant factors as the similarity of spelling of distinct ASN.1 references, and the proximity of ASN.1 definitions. This is not acceptable with the replacement notation. Accordingly, this annex describes the mapping only of the second or only stage of the definition using macros.

C.2 Operation

The OPERATION macro was used to specify operations (except for bind and unbind operations). The changes as we go from defining an instance, called get, of the OPERATION macro to a member of the OPERATION information object class is shown below as we go, respectively, from right to left. Looking at the macro notation on the left hand side, symbols underlined twice are to be deleted from the old notation while symbols in bold italics are to be inserted into the old notation to form the new notation (as seen on the right hand side).

```
get OPERATION ::=
get OPERATION ::=
         ARGUMENT Descriptor
         RESULT
                      Information
                                                                   ARGUMENT
                                                                                Descriptor
         ERRORS {unknown 1/2 noAccess}
                                                                   RESULT
                                                                                Information
         LINKED {getPassword}
                                                                   ERRORS
                                                                                 {unknown | noAccess}
                                                                   LINKED
         ::= CODE  local:73
                                                                                 {getPassword}
                                                                   CODE
                                                                                local:73
```

NOTES

- 1 Omission of the RESULT clause in the macro notation ⇒ RETURN RESULT FALSE in the new notation.
- 2 Presence of RESULT without data type in the macro notation ⇒ omission of RESULT clause in the new notation (the keywords RETURN RESULT TRUE is the default and hence omitted).
- 3 As a result of the above assumption concerning 2-stage definition, the names of individual errors and linked operations start with lower-case letters.
- 4 The following operation fields permitted by the information object class definition could not be specified with the macro, but, if needed, would have to be specified in text: &synchronous, &InvokePriority, &ResultPriority.
- 5 It is possible to state in the new notation, through the use of the &argumentTypeOptional and &resultTypeOptional fields, if, respectively, the argument or result value may, as a user option, be omitted.

C.3 Error

The ERROR macro was used to specify errors (except for those of bind and unbind operations).

```
unknown ERROR ::=
{
unknown ERROR ::=

{
PARAMETER Descriptor

::= CODE local:14
PARAMETER Descriptor

CODE local:14
```

NOTES

- 1 The &ErrorPriority field could not be specified with the macro, but, if needed, would be specified in text.
- 2 It is possible to state in the new notation, through the use of the ¶meterTypeOptional field, if the parameter value, if any, defined to accompany the report of an error may, as a user option, be omitted.

C.4 Bind

The BIND macro was used to specify bind operations.

```
      Hallohallo ::= BIND OPERATION::= {
      hallo OPERATION::= {

      ARGUMENT HowAreYou
      ARGUMENT HowAreYou

      BIND-ERRORS { GgoAway} }
      RESULT Fine-AndYou

      BIND-ERRORS { GgoAway} }
      ERRORS { goAway} }
```

NOTE – The absence of the key word CODE in the new notation indicates that this is a special operation which cannot be invoked using the Invoke() PDU.

C.5 Unbind

The UNBIND macro was used to specify unbind operations.

```
Byebye ::= UNBIND OPERATION ::= {
    ARGUMENT SeeYouSoon
    RESULT LetsDoLunch
    BIND-ERRORS ( DdontGo) }
}
bye OPERATION ::= {
    ARGUMENT SeeYouSoon
    RESULT LetsDoLunch
    ERRORS {dontGo}
}
```

NOTE – The absence of the key word CODE in the new notation indicates that this is a special operation which cannot be invoked using the $Invoke\{\}$ PDU.

Annex D

Assignment of object identifier values

(This annex does not form an integral part of this Recommendation | International Standard)

The following object identifier values are assigned in this Recommendation | International Standard:

Clause	Object Identifier Value
Annex A	{joint-iso-itu-t remote-operations(4) informationObjects(5) version1(0)}
	$\{joint\text{-}iso\text{-}itu\text{-}tremote\text{-}operations (4)generic\text{-}ROS\text{-}PDUs (6)version 1 (0)\}$
	$\{joint-iso\text{-}itu\text{-}tremote\text{-}operations (4)useful\text{-}definitions (7)version 1 (0)\}$