

INTERNATIONAL TELECOMMUNICATION UNION



THE INTERNATIONAL TELEGRAPH AND TELEPHONE CONSULTATIVE COMMITTEE



SERIES X: DATA COMMUNICATION NETWORKS: MESSAGE HANDLING SYSTEMS

MESSAGE HANDLING SYSTEMS: PROTOCOL SPECIFICATIONS

Reedition of CCITT Recommendation X.419 published in the Blue Book, Fascicle VIII.7 (1988)

NOTES

1 CCITT Recommendation X.419 was published in Fascicle VIII.7 of the *Blue Book*. This file is an extract from the *Blue Book*. While the presentation and layout of the text might be slightly different from the *Blue Book* version, the contents of the file are identical to the *Blue Book* version and copyright conditions remain unchanged (see below).

2 In this Recommendation, the expression "Administration" is used for conciseness to indicate both a telecommunication administration and a recognized operating agency.

© ITU 1988, 2008

MESSAGE HANDLING SYSTEMS: PROTOCOL SPECIFICATIONS¹)

(Melbourne, 1988)

The establishment in various countries of telematic services and computer-based store-and-forward message services in association with public data networks creates a need to produce standards to facilitate international message exchange between subscribers to such services.

The CCITT,

considering

- (a) the need for message handling systems;
- (b) the need to transfer and store messages of different types;

(c) that Recommendation X.200 defines the reference model of open systems interconnection for CCITT applications;

- (d) that Recommendations X.208, X.217, X.218 and X.219 provide the foundation for CCITT applications;
- (e) that the X.500-series Recommendations define directory systems;

(f) that message handling systems are defined in a series of Recommendations: X.400, X.402, X.403, X.407, X.408, X.411, X.413 and X.419; and

(g) that interpersonal messaging is defined in Recommendations X.420 and T.330;

unanimously declares

(1) that the protocol for accessing the message transfer system (the MTS access protocol – P3) is defined in Section 2;

(2) that the protocol for accessing a message store (the MS access protocol – P7) is also defined in Section 2;

(3) that the protocol used between message transfer agents (MTAs) to provide for the distributed operation of the message transfer system (the MTS transfer protocol - P1) is defined in Section 3.

Recommendation X.419 and ISO 10021—6 [Information Processing Systems — Text Communication — MOTIS — Protocol Specifications] were developed in close collaboration and are technically aligned, except for the differences noted in Annex D.

TABLE OF CONTENTS

Section 1 – Introduction

- 0 Introduction
- 1 Scope
- 2 References
- 3 Definitions
- 4 Abbreviations
- 5 Conventions

Section 2 – Message handling system access protocol specifications

- 6 Overview of the MHS access protocols
- 7 MTS access protocol abstract syntax definition
- 8 MS access protocol abstract syntax definition
- 9 Mapping onto used services
- 10 Conformance

Section 3 – Message transfer system transfer protocol specification

- 11 Overview of the MTS transfer protocol
- 12 MTS transfer protocol abstract syntax definition
- 13 Mapping onto used services
- 14 Conformance
- Annex A Reference definition of MHS protocol object identifiers
- Annex B Interworking with 1984 systems
- Annex C Differences between 1984 and 1988 MHS protocols
- Annex D Differences between ISO and CCITT versions

SECTION 1 - INTRODUCTION

0 Introduction

This Recommendation is one of a set of Recommendations defining message handling in a distributed open systems environment.

Message handling provides for the exchange of messages between users on a store-and-forward basis. A message submitted by one user (the *originator*) is transferred through the message transfer system (MTS) and delivered to one or more other users (the *recipients*). A user may interact directly with the MTS, or indirectly via a message store (MS).

The MTS comprises a number of message-transfer-agents (MTAs), which transfer messages and deliver them to their intended recipients.

This Recommendation was developed jointly by CCITT and ISO. The equivalent ISO document is ISO 10021-6.

1 Scope

This Recommendation specifies the MTS access protocol (P3) used between a remote user-agent and the MTS to provide access to the MTS abstract service defined in Recommendation X.411.

This Recommendation also specifies the MS access protocol (P7) used between a remote user-agent and a message-store (MS) to provide access to the MS abstract service defined in Recommendation X.413.

This Recommendation also specifies the MTS transfer protocol (P1) used between MTASs to provide the distributed operation of the MTS as defined in Recommendation X.411.

Recommendation X.402 identifies the other Recommendations which define other aspects of message handling systems.

Section 2 of this Recommendation specifies the MHS access protocols (P3 and P7). Paragraph 6 provides an overview of the MHS access protocols. Paragraph 7 defines the abstract-syntax of the MTS access protocol (P3). Paragraph 8 defines the abstract-syntax of the MS access protocol (P7). Paragraph 9 defines the mapping of the MHS access protocols onto used services. Paragraph 10 specifies conformance requirements for systems implementing the MHS access protocols.

Section 3 of this Recommendation specifies the MTS transfer protocol (P1). Paragraph 11 provides an overview of the MTS transfer protocol (P1). Paragraph 12 defines the abstract-syntax of the MTS transfer protocol (P1). Paragraph 13 defines the mapping of the MTS transfer protocol (P1) onto used services. Paragraph 14 specifies conformance requirements for systems implementing the MTS transfer protocol (P1).

Annex A provides a reference definition of the MHS protocol object identifiers cited in the ASN.1 modules in the body of this Recommendation.

Annex B describes protocol rules for interworking with implementations of the Recommendation X.411 (1984) using the MTS Transfer Protocol (P1).

Annex C identifies the differences between the Recommendation X.411 (1984) and this Recommendation.

Annex D identifies the technical differences between the ISO and CCITT versions of CCITT Recommendations X.419 and ISO 10021-6.

2 References

References are listed in Recommendation X.402.

3 Definitions

Definitions are given in Recommendation X.402.

4 Abbreviations

Abbreviations are listed in Recommendation X.402.

3

5 Conventions

This Recommendation uses the descriptive conventions described below.

5.1 Terms

Throughout this Recommendation the words of defined terms, and the names and values of service parameters and protocol fields, unless they are proper names, begin with a lower-case letter and are linked by a hyphen thus: defined-terms. Proper names begin with an upper-case letter and are not linked by a hyphen thus: Proper Name.

5.2 *Abstract syntax definitions*

This Recommendation defines the abstract-syntax of the MHS protocols using the abstract syntax notation (ASN.1) defined in Recommendation X.208 and the remote operations notation defined in Recommendation X.219.

SECTION 2 - MESSAGE HANDLING SYSTEM ACCESS PROTOCOL SPECIFICATIONS

6 Overview of the MHS access protocols

6.1 *MHS access protocol model*

Paragraph 6 of Recommendation X.411 describes an abstract model of the message transfer system (MTS), and the MTS abstract service which it provides to its MTS-users.

Paragraph 6 of Recommendation X.413 describes an abstract model of a message store (MS), and the MTS abstract service which it provides to its MS-users.

This paragraph describes how the MTS abstract service and the MS abstract service are supported by instances of OSI communication when an abstract-service user and an abstract-service provider are realized as application-processes located in different open systems.

In the OSI environment, communication between application-processes is represented in terms of communication between a pair of application-entities (AEs) using the presentation-service. The functionality of an application-entity is factored into a set of one or more application-service-elements (ASEs). The interaction between AEs is described in terms of their use of the services provided by the ASEs.

Access to the MTS abstract service is supported by three application-service-elements, each supporting a type of port paired between an MTS-user and the MTS in the abstract model. The message submission service element (MSSE) supports the services of the submission-port; the message delivery service element (MDSE) supports the services of the delivery-port; and the message administration service element (MASE) supports the services of the administration-port. The MSSE, MDSE and MASE are asymmetric-ASEs; that is, the MTS-user ASEs act as the consumer, and the MTS ASEs act as the supplier, of the MTS abstract service.

Similarly, access to the MS abstract service is supported by three application-service-elements: the message submission service element (MSSE) supports the indirect-submission-port; the message retrieval service element (MRSE) supports the services of the retrieval-port; and the message administration service element (MASE) supports the services of the administration-port. The MS-user ASEs act as the consumer, and the MS ASEs act as the supplier, of the MS abstract service.

These application-service-elements are in turn supported by other application-service-elements.

The remote operations service element (ROSE) supports the request/reply paradigm of the abstract operations that occur at the ports in the abstract model. The MSSE, MDSE, MRSE and MASE provide the mapping function of the abstract-syntax notation of an abstract-service onto the services provided by the ROSE.

Optionally, the reliable transfer service element (RTSE) may be used to reliably transfer the application-protocol-data-units (APDUs) that contain the parameters of the operations between AEs.

The association control service element (ACSE) supports the establishment and release of an applicationassociation between a pair of AEs. Associations between an MTS-user and the MTS may be established by either the MTS-user or the MTS. Associations between an MS-user and an MS may be established only by the MS-user. Only the initiator of an established association can release it. The combination of one or more of the MSSE, MDSE, MRSE and MASE, together with their supporting ASEs, defines the application-context of an application-association. Note that a single application-association may be used to support one or more types paired between two objects in the abstract model.

Table 1/X.419 identifies the application-contexts defined in this Recommendation for the MTS access protocol and MS access protocol.

If the MTS access protocol (P3) is supported, then support for the **mts-access** and **mts-forced-access** application-contexts is mandatory for an **MTA**. If an MTA supports the **mts-reliable-access** application-context, it shall also support the **mts-forced-reliable-access**, and vice versa. Support for each of the MTS access protocol (P3) application-context is optional for an MTS-user.

If the MS access protocol (P7) is supported, then support for the **ms-access** application-context is mandatory for an MS, and support for the **ms-reliable-access** application-context is optional. Support for each of the MS access protocol (P7) application-contexts is optional for an MS-user.

Figure 1/X.419 models an application-context between an MTS-user and the MTS. The consumer role of the MTS-user ASEs, and the supplier role of the MTS ASEs, is indicated by a subscripted "c" or "s", respectively.

Similarly, Figure 2/X.419 models an application-context between an MS-user and the MS.

TABLE 1/X.419

MHS access protocol application contexts

Application contast	М	Message Handling ASEs			Supporting ASEs		
Application context	MSSE	MDSE	MRSE	MASE	ROSE	RTSE	ACSE
MTS access protocol							
mts-access	С	С	_	С	Х	_	Х
mts-forced-access	S	S	_	S	Х	_	Х
mts-reliable-access	С	С	_	С	Х	Х	Х
mts-forced-reliable-access	S	S	_	S	Х	Х	Х
MS access protocol							
ms-access	С	_	С	С	Х	_	Х
ms-reliable-access	С	-	С	С	Х	Х	Х

X present

- absent

C present with initiator the consumer

S present with initiator the supplier

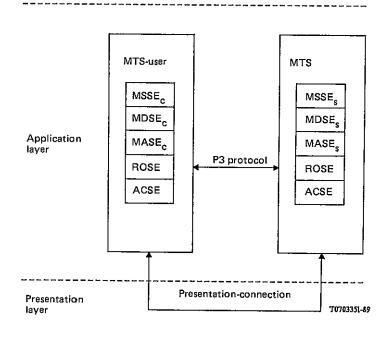


FIGURE 1/X.419

MTS access protocol model

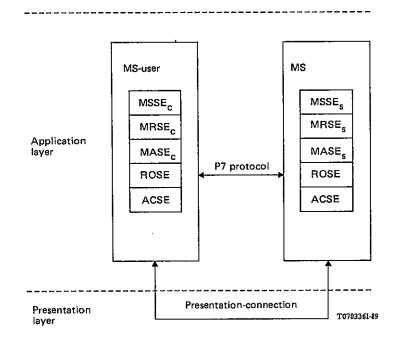


FIGURE 2/X.419 An MS access protocol model

6.2 Services provided by the MTS access protocol

The MTS access protocol (P3) comprises the following operations which provide the services defined in Recommendation X.411:

MTS-bind and MTS-unbind

- a) MTS-bind
- b) MTS-unbind

Message submission service element (MSSE)

- c) message-submission
- d) probe-submission
- e) cancel-deferred-delivery
- f) submission-control

Message delivery service element (MDSE)

- g) message-delivery
- h) report-delivery
- i) delivery-control

Message administration service element (MASE)

- j) register
- k) change-credentials.

6.3 Services provided by the MS access protocol

The MS access protocol (P7) comprises the following operations which provide the services defined in Recommendation X.413:

MS-bind and MS-unbind

- a) MS-bind
- b) MS-unbind

Message submission service element (MSSE)

- c) message-submission
- d) probe-submission
- e) cancel-deferred-delivery
- f) submission-control

Message retrieval service element (MRSE)

- g) summarize
- h) list
- i) fetch
- j) delete
- k) register-MS
- l) alert

Message administration service element (MASE)

- m) register
- n) change-credentials.

7

6.4 Use of underlying services

The MHS access protocols make use of underlying services as described below.

6.4.1 Use of ROSE services

The remote operations service element (ROSE) is defined in Recommendation X.219.

The ROSE supports the request/reply paradigm of remote operations.

The MSSE, MDSE, MRSE and MASE are the sole users of the RO-INVOKE, RO-RESULT, RO-ERROR, RO-REJECT-U and RO-REJECT-P services of the ROSE.

The remote operations of the MTS access protocol (P3) and the MS access protocol (P7) are Class 2 (asynchronous) operations.

6.4.2 Use of RTSE services

The reliable transfer service element (RTSE) is defined in Recommendation X.218.

The RTSE provides for the reliable transfer of application-protocol-data units (APDUs). The RTSE ensures that each APDU is completely transferred exactly once, or that the sender is warned of an exception. The RTSE recovers from communication and end-system failure and minimizes the amount of retransmission needed for recovery.

Alternative application-contexts with and without RTSE are defined to support the MHS access protocols.

The RTSE is used in the normal mode. The use of the normal mode of the RTSE implies the use of the normal mode of the ACSE and the normal mode of the presentation-service.

If the RTSE is included in an application-context, the MHS access protocol MTS-bind and MTS-unbind (or MS-bind and MS-unbind) are the sole users of the RT-OPEN and RT-CLOSE services of the RTSE. The ROSE is the sole user of the RT-TRANSFER, RT-TURN-PLEASE, RT-TURN-GIVE, RT-P-ABORT and RT-U-ABORT services of the RTSE.

6.4.3 Use of ACSE services

The association control service element (ACSE) is defined in Recommendation X.217.

The ACSE provides for the control (establishment, release, abort) of application-associations between AEs.

If the RTSE is not included in an application-context, the MHS access protocol MTS-bind and MTS-unbind (or MS-bind and MS-unbind) are the sole users of the A-ASSOCIATE and A-RELEASE services of the ACSE in normal mode. The ROSE is the user of the A-ABORT and A-P-ABORT services of the ACSE.

If the RTSE is included in an application-context, the RTSE is the sole user of the A-ASSOCIATE, A-RELEASE, A-ABORT and A-P-ABORT services of the ACSE. The use of the normal mode of the RTSE implies the use of the normal mode of the ACSE and the normal mode of the presentation-service.

6.4.4 Use of the presentation-service

The presentation-service is defined in Recommendation X.216.

The presentation layer coordinates the representation (syntax) of the application layer semantics that are to be exchanged.

In normal mode, a different presentation-context is used for each abstract-syntax included in the application-context.

The ACSE is the sole user of the P-CONNECT, P-RELEASE, P-U-ABORT and P-P-ABORT services of the presentation-service.

If the RTSE is not included in the application-context, the ROSE is the sole user of the P-DATA service of the presentation-service.

If the RTSE is included in the application-context, the RTSE is the sole user of the P-ACTIVITY-START, P-DATA, P-MINOR-SYNCHRONIZE, P-ACTIVITY-END, P-ACTIVITY-INTERRUPT, P-ACTIVITY-DISCARD, P-U-EXCEPTION-REPORT, P-ACTIVITY-RESUME, P-P-EXCEPTION-REPORT, P-TOKEN-PLEASE and P-CONTROL-GIVE services of the presentation-service. The use of the normal mode of the RTSE implies the use of the normal mode of the presentation-service.

6.4.5 Use of lower layer services

The session-service is defined in Recommendation X.215. The session layer structures the dialogue of the flow of information between the end-systems.

If the RTSE is included in the application-association, the kernel, half-duplex, exceptions, minor-synchronize and activity-management functional units of the session-service are used by the presentation layer.

If the RTSE is not included in the application-association, the kernal and duplex functional units of the session-service are used by the presentation layer.

The transport-service is defined in Recommendation X.214. The transport layer provides for the end-to-end transparent transfer of data over the underlying network connection.

The choice of the class of transport-service used by the session layer depends on the requiements for multiplexing and error recovery. Support for transport class 0 (non-multiplexing) is mandatory. Transport expedited service is not used.

Support for other classes is optional. A multiplexing class may be used to multiplex an MHS access protocol and other access protocols (e.g. the directory access protocol (DAP) defined in Recommendation X.519) over the same network connection. An error recovery class may be chosen if the RTSE is omitted from an application-context over a network connection with an unacceptable residual error rate.

An underlying network supporting the OSI network-service defined in Recommendation X.213 is assumed.

A network-address is as defined in Recommendation X.121, Recommendations E.163/E.164, or Recommendation X.200 (OSI NSAP-address).

7 MTS access protocol abstract syntax definition

The abstract-syntax of the MTS access protocol (P3) is defined in Figure 3/X.419.

The abstract-syntax of the MTS access protocol (P3) is defined using the abstract-syntax notation (ASN.1) defined in Recommendation X.208, and the remote operations notation defined in Recommendation X.219.

The abstract-syntax definition of the MTS access protocol (P3) has the following major parts:

- *Prologue:* declarations of the exports from, and imports to, the MTS Access Protocol (P3) module (Figure 3/X.419, Part 1).
- *Application contexts:* definitions of application-contexts that may be used between an MTS-user and the MTS (Figure 3/X.419, Parts 2 and 3).
- *Message submission service element:* definitions of the message submission service element (MSSE) and its remote operations and errors (Figure 3/X.419, Part 4).
- *Message delivery service element:* definitions of the message delivery service element (MDSE) and its remote operations and errors (Figure 3/X.419, Part 5).
- *Message administration service element:* definitions of the message administration service element (MSSE) and its remote operations and errors (Figure 3/X.419, Part 6).

9

MTSAccessProtocol { joint-iso-ccitt mhs-motis(6) protocols(0) modules(0) mts-access-protocol(1) }

DEFINITIONS IMPLICIT TAGS ::=

BEGIN

-- Prologue

EXPORTS

-- Application service elements

mSSE, mDSE, mASE;

IMPORTS

-- Application service elements and application contexts APPLICATION-SERVICE-ELEMENT, APPLICATION-CONTEXT, aCSE FROM Remote-Operations-Notation-extension { joint-iso-ccitt remote-operations(4) notation-extension(2) }

rTSE

FROM Reliable-Transfer-APDUs { joint-iso-ccitt reliable-transfer(3) apdus(0) }

-- MTS abstract service parameters

MTSBind, MTSUnbind, MessageSubmission, ProbeSubmission, CancelDeferredDelivery, SubmissionControl, MessageDelivery, ReportDelivery, DeliveryControl, Register, ChangeCredentials, SubmissionControlViolated, ElementOfServiceNotSubscribed, DeferredDeliveryCancellationRejected, OriginatorInvalid, RecipientImproperlySpecified, MessageSubmissionIdentifierInvalid, InconsistentRequest, SecurityError, UnsupportedCriticalFunction, RemoteBindError, DeliveryControlViolated, ControlViolatesRegistration, RegisterRejected, NewCredentialsUnacceptable, OldCredentialsIncorrectlySpecified FROM MTSAbstractService { joint-iso-ccitt mhs-motis(6) mts(3) modules(0)

mts-abstract-service(1) }

-- Object identifiers

id-ac-mts-access, id-ac-mts-forced-access, id-ac-mts-reliable-access, id-ac-mts-forced-reliable-access, id-as-acse, id-as-msse, id-as-mdse, id-as-mrse, id-as-mase, id-as-mts, id-as-mts-rtse, id-ase-msse, id-ase-mase

FROM MHSProtocolObjectIdentifiers { joint-iso-ccitt mhs-motis(6) protocols(0) modules(0) object-identifiers(0) };

FIGURE 3/X.419 (Part 1 of 6)

-- Application contexts omitting RTSE

-- MTS-user initiated

```
mts-access APPLICATION-CONTEXT
        APPLICATION SERVICE ELEMENTS { aCSE }
        BIND MTSBind
        UNBIND MTSUnbind
        REMOTE OPERATIONS { rOSE }
        INITIATOR CONSUMER OF { mSSE, mDSE, mASE }
        ABSTRACT SYNTAXES {
                             -- of ACSE
                id-as-acse,
                id-as-msse,
                            -- of MSSE, including ROSE
                id-as-mdse,
                            -- of MDSE, including ROSE
                id-as-mase,
                            -- of MASE, including ROSE
                id-as-mts
                             -- of MTSBind and MTSUnbind -- }
        ::= id-ac-mts-access
```

```
-- MTS initiated
```

```
mts-forced-access APPLICATION-CONTEXT
        APPLICATION SERVICE ELEMENTS { aCSE }
        BIND MTSBind
        UNBIND MTSUnbind
        REMOTE OPERATIONS { rOSE }
        RESPONDER CONSUMER OF { mSSE, mDSE, mASE }
        ABSTRACT SYNTAXES {
               id-as-acse,
                              -- of ACSE
               id-as-msse,
                             -- of MSSE, including ROSE
               id-as-mdse,
                            -- of MDSE, including ROSE
               id-as-mase,
                             -- of MASE, including ROSE
               id-as-mts
                              -- of MTSBind and MTSUnbind -- }
        ::= id-ac-mts-forced-access
```

FIGURE 3/X.419 (Part 2 to 6)

-- Application contexts including RTSE in normal mode

-- MTS-user initiated

mts-reliable-access APPLICATION-CONTEXT APPLICATION SERVICE ELEMENTS { aCSE, rTSE } BIND MTSBind UNBIND MTSUnbind REMOTE OPERATIONS { rOSE } INITIATOR CONSUMER OF { mSSE, mDSE, mASE } ABSTRACT SYNTAXES { id-as-acse, -- of ACSE id-as-msse, -- of MSSE, including ROSE id-as-mase, -- of MDSE, including ROSE id-as-mase, -- of MASE, including ROSE id-as-mts-rtse -- of MTSBind and MTSUnbind, including RTSE -- } ::= id-ac-mts-reliable-access

-- MTS initiated

mts-forced-reliable-access APPLICATION-CONTEXT APPLICATION SERVICE ELEMENTS { aCSE, rTSE } **BIND MTSBind UNBIND MTSUnbind** REMOTE OPERATIONS { rOSE } RESPONDER CONSUMER OF { mSSE, mDSE, mASE } ABSTRACT SYNTAXES { id-as-acse, -- of ACSE -- of MSSE, including ROSE id-as-msse, id-as-mdse, -- of MDSE, including ROSE id-as-mase, -- of MASE, including ROSE -- of MTSBind and MTSUnbind, including RTSE -- } id-as-mts-rtse ::= id-ac-mts-forced-reliable-access

FIGURE 3/X.419 (Part 3 of 6)

-- Message submission service element

```
mSSE APPLICATION-SERVICE-ELEMENT
CONSUMER INVOKES {
message-submission,
probe-submission,
cancel-deferred-delivery }
SUPPLIER INVOKES {
submission-control }
::= id-ase-msse
```

-- Remote operations

message-submission MessageSubmission ::= 3 probe-submission ProbeSubmission ::= 4 cancel-deferred-delivery CancelDeferredDelivery ::= 7 submission-control SubmissionControl ::= 2

-- Remote errors

submission-control-violated SubmissionControlViolated ::= 1 element-of-service-not-subscribed ElementOfServiceNotSubscribed ::= 4 deferred-delivery-cancellation-rejected DeferredDeliveryCancellationRejected ::= 8 originator-invalid OriginatorInvalid ::= 2 recipient-improperly-specified RecipientImproperlySpecified ::= 3 message-submission-identifier-invalid MessageSubmissionIdentifierInvalid ::= 7 inconsistent-request InconsistentRequest ::= 11 security-error SecurityError ::= 12 unsupported-critical-function UnsupportedCriticalFunction ::= 13 remote-bind-error RemoteBindError ::= 15

FIGURE 3/X.419 (Part 4 of 6)

-- Message delivery service element

```
mDSE APPLICATION-SERVICE-ELEMENT
CONSUMER INVOKES {
delivery-control}
SUPPLIER INVOKES {
message-delivery,
report-delivery }
::= id-ase-mdse
```

-- Remote operations

message-delivery MessageDelivery ::= 5 report-delivery ReportDelivery ::= 6 delivery-control DeliveryControl ::= 2

-- Remote errors

delivery-control-violated DeliveryControlViolated ::= 1 control-violates-registration ControlViolatesRegistration ::= 14

-- security-error ::= 12, defined in Part 4

-- unsupported-critical-function ::= 13, defined in Part 4

FIGURE 3/X.419 (Part 5 of 6)

-- Message administration service element

mASE APPLICATION-SERVICE-ELEMENT CONSUMER INVOKES { register, change-credentials } SUPPLIER INVOKES { change-credentials } ::= id-ase-mase

-- Remote operations

register Register ::= 1

change-credentials ChangeCredentials ::= 8

-- Remote errors

register-rejected RegisterRejected ::= 10 new-credentials-unacceptable NewCredentialsUnacceptable ::= 6 old-credentials-incorrectly-specified OldCredentialsIncorrectlySpecified ::= 5

END -- of MTSAccessProtocol

FIGURE 3/X.419 (Part 6 of 6)

Abstract syntax definition of the MTS access protocol (P3)

8 MS access protocol abstract syntax definition

The abstract-syntax of the MS access protocol (P7) is defined in Figure 4/X.419.

The abstract-syntax of the MS access protocol (P7) is defined using the abstract syntax notation (ASN.1) defined in Recommendation X.208, and the remote operations notation defined in Recommendation X.219.

The abstract-syntax definition of the MS access protocol (P7) has the following major parts:

- *Prologue:* declarations of the exports from, and imports to, the MTS access protocol (P3) module (Figure 4/X.419, Part 1).
- Application contexts: definitions of application-contexts that may be used between an MS-user and the MS (Figure 4/X.419, Part 2).
- *Message retrieval service element:* definitions of the message retrieval service element (MRSE) and its remote operations and errors (Figure 4/X.419, Parts 3 and 4).

MSAccessProtocol { joint-iso-ccitt mhs-motis(6) protocols(0) modules(0) ms-access-protocol(2) }

DEFINITIONS IMPLICIT TAGS ::=

BEGIN

-- Prologue

EXPORTS

mRSE;

IMPORTS

-- Application service elements and application contexts APPLICATION-SERVICE-ELEMENT, APPLICATION-CONTEXT, aCSE FROM Remote-Operations-Notation-extension { joint-iso-ccitt remote-operations(4) notation-extension(2) }

rTSE

FROM Reliable-Transfer-APDUs { joint-iso-ccitt reliable-transfer(3) apdus(0) }

mSSE, mASE

FROM MTSAccessProtocol { joint-iso-ccitt mhs-motis(6) protocols(0) modules(0) mts-access-protocol(1)}

-- MS abstract service parameters

MSBind, MSUnbind, Summarize, List, Fetch, Delete, Register-MS, Alert, AttributeError, AutoActionRequestError, DeleteError, FetchRestrictionError, RangeError, SecurityError, ServiceError, SequenceNumberError

FROM MSAbstractService { joint-iso-ccitt mhs-motis(6) ms(4) modules(0) abstract-service(1)}

-- Object identifiers

id-ac-ms-access, id-ac-ms-reliable-access, id-as-acse, id-as-msse, id-as-mrse, id-as-mase, id-as-ms, id-as-msrtse, id-ase-mrse

FROM MHSProtocolObjectIdentifiers { joint-iso-ccitt mhs-motis(6) protocols(0) modules(0) object-identifiers(0) };

FIGURE 4/X.419 (Part 1 of 4)

-- Application context omitting RTSE

```
ms-access APPLICATION-CONTEXT
        APPLICATION SERVICE ELEMENTS { aCSE }
        BIND MSBind
        UNBIND MSUnbind
        REMOTE OPERATIONS { rOSE }
        INITIATOR CONSUMER OF { mSSE, mRSE, mASE }
        ABSTRACT SYNTAXES {
                             -- of ACSE
                id-as-acse,
                            -- of MSSE, including ROSE
                id-as-msse,
                           -- of MRSE, including ROSE
                id-as-mrse,
                id-as-mase, -- of MASE, including ROSE
                id-as-ms
                             -- of MSBind and MSUnbind -- }
        ::= id-ac-ms-access
```

-- App;ication context including RTSE

```
ms-reliable-access APPLICATION-CONTEXT

APPLICATION SERVICE ELEMENTS { aCSE, rTSE }

BIND MSBind

UNBIND MSUnbind

REMOTE OPERATIONS { rOSE }

INITIATOR CONSUMER OF { mSSE, mRSE, mASE }

ABSTRACT SYNTAXES {

id-as-acse, -- of ACSE

id-as-msse, -- of MSSE, including ROSE

id-as-mse, -- of MRSE, including ROSE

id-as-mse, -- of MASE, including ROSE

id-as-mse, -- of MASE, including ROSE

id-as-ms-rtse -- of MSBind and MSUnbind, including RTSE -- }

::= id-ac-ms-reliable-access
```

FIGURE 4/X.419 (Part 2 of 4)

-- Message retrieval service element

```
mRSE APPLICATION-SERVICE-ELEMENT
CONSUMER INVOKES {
summarize,
list,
fetch,
delete,
register-MS, }
SUPPLIER INVOKES {
alert }
::= id-ase-mrse
```

-- Remote operations summarize Summarize ::= 20 list List ::= 21 fetch Fetch ::= 22 delete Delete ::= 23 register-ms Register-MS::= 24 alert Alert ::= 25

-- Remote errors attribute-error AttributeError ::= 21 auto-action-request-error AutoActionRequestError ::= 22 delete-error DeleteError ::= 23 fetch-restriction-error FetchRestrictionError ::= 24 range-error RangeError ::= 25 security-error SecurityError ::= 26 service-error ServiceError ::= 27

FIGURE 4/X.419 (Part 3 of 4)

Abstract syntax definition of the MS access protocol (P7)

sequence-number-error SequenceNumberError ::= 28

END -- of MSAccessProtocol

FIGURE 4/X.419 (Part 4 of 4)

9 Mapping onto used services

This paragraph defines the mapping of the MHS access protocols onto the used services.

Paragraph 9.1 defines the mapping onto used services for application-contexts that omit the RTSE. Paragraph 9.2 defines the mapping onto used services for application contexts that include the RTSE.

9.1 *Application-contexts omitting RTSE*

This paragraph defines the mapping of the MHS access protocols onto the used services for applicationcontexts that omit the RTSE. Support for this mapping is optional for conformance to this Recommendation.

9.1.1 Mapping onto ACSE

This paragraph defines the mapping of the abstract-bind (MTS-bind or MS-bind) and abstract-unbind (MTS-unbind or MS-unbind) services onto the services of the ACSE in normal mode for application-contexts that omit the RTSE. The ACSE is defined in Recommendation X.217.

9.1.1.1 Abstract-bind onto A-ASSOCIATE

The abstract-bind service is mapped onto the A-ASSOCIATE service of the ACSE. The use of the parameters of the A-ASSOCIATE service is qualified in the following paragraphs.

9.1.1.1.1 Mode

This parameter shall be supplied by the initiator of the association in the A-ASSOCIATE request primitive, and shall have the value "normal mode".

9.1.1.1.2 Application context name

The initiator of the association shall propose one of the application-contexts defined in this Recommendation that omit the RTSE in the A-ASSOCIATE request primitive (see Table 1/X.419).

9.1.1.1.3 User information

The mapping of the bind-operation of the abstract-bind service onto the user information parameter of the A-ASSOCIATE request primitive is defined in Recommendation X.219.

9.1.1.1.4 Presentation context definition list

The initiator of the association shall supply the presentation context definition list in the A-ASSOCIATE request primitive.

The presentation context definition list comprises a presentation-context-definition for each abstract-syntax included in the application-context. A presentation-context-definition comprises a presentation-context-identifier and an abstract-syntax-name for the ASE. Each named abstract syntax for the MSSE, MDSE, MRSE and MASE includes the ROSE APDUs.

Paragraphs 7 and 8 define the abstract-syntaxes included in the application-contexts.

9.1.1.1.5 Quality of service

This parameter shall be supplied by the initiator of the association in the A-ASSOCIATE request primitive, and by the responder of the association in the A-ASSOCIATE response primitive. The parameters "extended control" and "optimized dialogue transfer" shall be set to not required. The remaining parameters shall be such that default values are used.

9.1.1.1.6 Session requirements

This parameter shall be set by the initiator of the association in the A-ASSOCIATE request primitive, and by the responder of the association in the A-ASSOCIATE response primitive. The parameter shall be set to specify the following functional units:

- a) kernel
- b) duplex.

9.1.1.2 Abstract-unbind onto A-RELEASE

The abstract-unbind service is mapped onto the A-RELEASE service of the ACSE. The use of the parameters of the A-RELEASE service is qualified in the following paragraphs.

9.1.1.2.1 Result

This parameter shall have the value "affirmative".

9.1.1.3 Use of A-ABORT and A-P-ABORT services

The ROSE is the user of the A-ABORT and A-P-ABORT services of the ACSE.

9.1.2 Mapping onto ROSE

The MSSE, MDSE, MRSE and MASE services are mapped onto the RO-INVOKE, RO-RESULT, RO-ERROR, RO-REJECT-U and RO-REJECT-P services of the ROSE. The mapping of the abstract-syntax notation of the MSSE, MDSE, MRSE and MASE onto the ROSE services is as defined in Recommendation X.219.

9.2 *Application-contexts including RTSE*

This paragraph defines the mapping of the MHS access protocols onto the used services for applicationcontexts that include the RTSE in normal mode. Support for this mapping is optional for conformance to this Recommendation. No mappings are defined onto the RTSE in X.410-1984 mode. The RTSE is defined in Recommendation X.218.

9.2.1 Mappint onto RT-OPEN and RT-CLOSE

This paragraph defines the mapping of the abstract-bind (MTS-bind or MS-bind) and abstract-unbind (MTSunbind or MS-unbind) services onto the RT-OPEN and RT-CLOSE services of the RTSE in normal mode.

9.2.1.1 Abstract-bind onto RT-OPEN

The abstract-bind service is mapped onto the RT-OPEN service of the RTSE. The use of the parameters of the RT-OPEN service is qualified in the following paragraphs.

9.2.1.1.1 Mode

This parameter shall be supplied by the initiator of the association in the RT-OPEN request primitive, and shall have the value "normal mode".

9.2.1.1.2 Application context name

The initiator of the association shall propose one of the application-contexts defined in this Recommendation that include the RTSE in normal mode in the RT-OPEN request primitive (see Table 1/X.419).

9.2.1.1.3 User-data

The mapping of the bind-operation of the abstract-bind service onto the user-data parameter of the RT-OPEN request primitive is defined in Recommendation X.219.

9.2.1.1.4 Presentation context definition list

The initiator of the association shall supply the presentation context definition list in the RT-OPEN request primitive.

The presentation context definition list comprises a presentation-context-definition for each abstract-syntax included in the application context. A presentation-context-definition comprises a presentation-context-identifier and an abstract-syntax-name for the ASE. Each named abstract-syntax for the MSSE, MDSE, MRSE and MASE includes the ROSE APDUs. The named abstract-syntax for the RTSE includes the abstract-syntax for the bind-operation of the abstract-bind service.

Paragraphs 7 and 8 define the abstract-syntaxes included in the application-contexts.

9.2.1.2 Abstract-unbind onto RT-CLOSE

The abstract-unbind service is mapped onto the RT-CLOSE service of the RTSE.

9.2.2 Mapping onto ROSE

The MSSE, MDSE and MASE services are mapped onto the RO-INVOKE, RO-RESULT, RO-ERROR, RO-REJECT-U and RO-REJECT-P services of the ROSE. The mapping of the abstract-syntax notation of the MSSE, MDSE, MRSE and MASE onto the ROSE services is performed as defined in Recommendation X.219.

ROSE is the user of the RT-TRANSFER, RT-TURN-PLEASE, RT-TURN-GIVE, RT-P-ABORT and RT-U-ABORT services of the RTSE. The use of the RTSE services by the ROSE is defined in Recommenda-tion X.229.

9.2.2.1 *Managing the turn*

Recommendation X.229 defines the use by the ROSE of the RT-TURN-PLEASE and RT-TURN-GIVE services of the RTSE to manage the turn.

Table 2/X.419 defines the values of the priority parameter of the RT-TURN-PLEASE service used by the ROSE to request the turn.

Priority zero is the highest priority, and is reserved for the action of releasing the association by the initiator.

Priority one is used by the ROSE for the RORJ APDU and ROER APDU to provide the RO-REJECT-U and RO-ERROR services of the ROSE.

Priority two is used by the ROSE for the RORS APDU to provide the RO-RESULT services of the ROSE.

Priority three to seven shall be used for the ROIV APDU to provide the RO-INVOKE service for the MHS access protocol remote operations. In the case of a remote operation whose arguments include a message, the ROIV APDU is prioritized as a function of the **priority** of the message – **urgent**, **normal** or **non-urgent**.

Remote operation priorities				
Priority	MSSE	MDSE	MRSE	MASE
0	Association release			
1	RO-REJECT-U RO-ERROR			
2	RO-RESULT			
3	Submission-control	Delivery-control		
4	Message-submission (urgent)	Message-delivery (urgent)	Alert	
5	Probe-submission	Report-delivery	Register-MS Summarize List Fetch Delete	Register Change-credentials
6	Message-submission (normal)	Message-delivery (normal)		
7	Message-submission (non-urgent)	Message-delivery		

TABLE 2/X.419

Remote operation priorities

10 Conformance

A system (UA, MS or MTA) claiming conformance to the MHS access protocols specified in this Recommendation shall comply with the requirements in §§ 10.1, 10.2 and 10.3.

10.1 Statement requirements

The following shall be stated:

- a) the type of system for which conformance is claimed (UA, MS, MTA or MTA/MS);
- b) the application-contexts defined in Section 2 of this Recommendation for which conformance is claimed.

Conformance can be claimed to the MTS access protocol (P3), or the MS access protocol (P7), or both. Table 3/X.419 classifies the support for application-contexts required for conformance to the MTS access protocol (P3). Table 4/X.419 classifies the support for application-contexts required for conformance to the MS access protocol (P7).

TABLE 3/X.419

Application context	MTA	MTS-user
MTS access protocol		
mts-access	Mandatory	Optional
mts-forced-access	Mandatory	Optional
mts-reliable-access	Optional (see note)	Optional
mts-forced-reliable-access	Optional (see note)	Optional

MTS access protocol conformance requirements

Note – If an MTA claims conformance to the mts-reliable-access application-context, it shall also claim conformance to the mts-forced-reliable-access application-context, and vice versa.

TABLE 4/X.419

MS access protocol conformance requirements

Application context	MS	MS-user
MS access protocol		
ms-access	Mandatory	Optional
ms-reliable-access	Optional	Optional

10.2 *Static requirements*

The system shall:

a) conform to the abstract-syntax definition(s) of the MHS access protocols defined in §§ 7 and 8 of this Recommendation, required by the application-contexts for which conformance is claimed.

10.3 Dynamic requirements

The system shall:

- a) conform to the mapping onto used services defined in § 9 of this Recommendation, required by the application-contexts for which conformance is claimed;
- b) conform to the use of underlying services defined in § 6.4 of this Recommendation.

SECTION 3 - MESSAGE TRANSFER SYSTEM TRANSFER PROTOCOL SPECIFICATION

11 Overview of the MTS transfer protocol

11.1 Model

Paragraph 10 of Recommendation X.411 refines the abstract model of the message transfer system (MTS), first presented in § 6 of that Recommendation, to reveal that the MTS object comprises a collection of message-transfer-agent (MTA) objects, which cooperate together to form the MTS and offer the MTS abstract service to its users.

In the refined abstract model, interactions between MTAs are modelled as a set of abstract operations which occur at the transfer-port paired between MTAs.

This paragraph describes how the MTA abstract service is supported by instances of OSI communication when the MTAs are realised as application-processes located in different open systems.

In the OSI environment, communication between application-processes is represented in terms of communication between a pair of application-entities (AEs) using the presentation-service. The functionality of an AE is factored into a set of one or more application-service-elements (ASEs). The interaction between AEs is described in terms of their use of the services provided by the ASEs.

The transfer-port services of the abstract model are supported by an application-service-element – the message transfer service element (MTSE), which in turn is supported by two other application-service-elements – the reliable transfer service element (RTSE) and the association control service element (ACSE).

The reliable transfer service element (RTSE) is used to reliably transfer application-protocol-data-units (APDUs) that contain the message, probes and reports between AEs.

The association control service element (ACSE) supports the establishment and release of an applicationassociation between a pair of AEs. Associations between MTAs can be established by either MTA. Only the initiator of an established association can release it.

The combination of the MTSE, the RTSE and the ACSE defines the application-context of an application-association.

Figure 4/X.419 models the application-context between MTAs.

Three application-contexts are defined for the MTS transfer protocol as identified in Table 5/X.419.

TABLE 5/X.419

Application context	P1	RTSE mode
mts-transfer-protocol-1984	P1 1984	X.410-1984
mts-transfer-protocol	P1 1988	X.410-1984
mts-transfer	P1 1988	normal

MTS transfer protocol application contexts

The **mts-transfer-protocol-1984** is defined for interworking with implementations of the 1984 Recommendation X.411. In this application-context, the abstract-syntax of the MTSE is constrained to that defined in the 1984 Recommendation X.411. These constraints are identified by <u>underlining</u> of the 1988 extensions to the abstract syntax of the MTSE in the defining ASN.1 module in Recommendation X.411. The changes are also listed in Annex C of this Recommendation for reference. The **mts-transfer-protocol-1984** is supported by the RTSE in X.410-1984 mode. Support for the **mts-transfer-protocol-1984** is mandatory for conformance to this Recommendation.

The **mts-transfer-protocol** is defined to enable interworking between implementations which support the 1988 extended functionality via systems which have had a minimal upgrade from conformance to the 1984 Recommendation X.411. The **mts-transfer-protocol** provides for controlled transparency of the upgraded system to the 1988 extensions. The **mts-transfer-protocol** is supported by the RTSE in X.410-1984 mode. Support for the **mts-transfer-protocol** is mandatory for conformance to this Recommendation.

The **mts-transfer** application-context is supported by the RTSE in normal mode. It is envisaged that, over time, most systems will migrate to support the **mts-transfer** application-context. Support for the **mts-transfer** application-context is optional for conformance to this Recommendation. Note that in ISO 10021-6 support for the **mts-transfer** application-context is mandatory. A future version of this Recommendation is likely to make support for the **mts-transfer** application-context mandatory as part of a migration strategy to enable support for extended functionality and to maximise interworking.

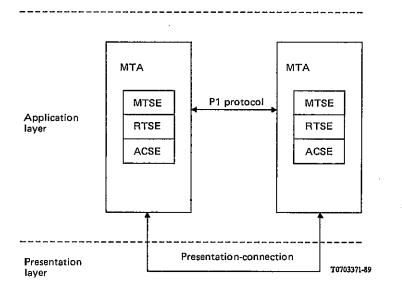


FIGURE 4/X.419

MTS transfer protocol model

11.2 Services provided by the MTS transfer protocol

The MTS transfer protocol (P1) provides the following services defined in Recommendation X.411:

MTA-bind and MTA-unbind

- a) MTA-bind
- b) MTA-unbind

Message transfer service element (MTSE)

- c) message-transfer
- d) probe-transfer
- e) report-transfer
- 11.3 Use of underlying services

The MTS transfer protocol (P1) makes use of underlying services as described below.

11.3.1 Use of the RTSE services

The reliable transfer service element (RTSE) is defined in Recommendation X.218.

The RTSE provides for the reliable transfer of application-protocol-data-units (APDUs). The RTSE ensures that each APDU is completely transferred once, or that the sender is warned of an exception. The RTSE recovers from communication and end-system failure and minimises the amount of retransmission needed for recovery.

The RTSE services are used to support the MTS transfer protocol (P1). Support for RTSE in X.410-1984 mode is mandatory. Support for the RTSE in normal mode is optional. Note that in ISO 10021-6, support for the RTSE in normal mode is mandatory, and support for the RTSE in X.410-1984 is optional.

The use of the X.410-1984 mode of the RTSE implies the use of the X.410-1984 mode of the ACSE and the X.410-1984 mode of the presentation-service. The use of the normal mode of the RTSE implies the use of the normal mode of the ACSE and the normal mode of the presentation-service.

The MTS transfer protocol (P1) is the sole user of the RT-OPEN, RT-CLOSE, RT-TRANSFER, RT-TURN-PLEASE, RT-TURN-GIVE, RT-P-ABORT and RT-U-ABORT services of the RTSE.

11.3.2 Use of the ACSE services

The association control service element (ACSE) is defined in Recommendation X.217.

The ACSE provides for the control (establishment, release, abort) of application-associations between AEs.

The RTSE is the sole user of the A-ASSOCIATE, A-RELEASE, A-ABORT and A-P-ABORT services of the ACSE. The use of the X.410-1984 mode of the RTSE implies the use of the X.410-1984 mode of the ACSE and the X.410-1984 mode of the presentation-service. The use of the normal mode of the RTSE implies the use of the normal mode of the ACSE and the normal mode of the presentation-service.

11.3.3 Use of the presentation-service

The presentation-service is defined in Recommendation X.216.

The presentation layer coordinates the representation (syntax) of the application layer semantics that are to be exchanged.

In X.410-1984 mode, a single default presentation-context is used for the underlying presentation-connection. This presentation-context includes a single abstract-syntax for all of the ASEs included in the application-context (i.e. MTSE, RTSE and ACSE).

In normal mode, a different presentation-context is used for each abstract-syntax included in the application-context.

Presentation layer addressing is not used for the message transfer protocol (P1) in X.410-1984 mode.

The ACSE is the sole user of the P-CONNECT, P-RELEASE, P-U-ABORT and P-P-ABORT services of the presentation-service.

The RTSE is the sole user of the P-ACTIVITY-START, P-DATA, P-MINOR-SYNCHRONIZE, P-ACTIVITY-END, P-ACTIVITY-INTERRUPT, P-ACTIVITY-DISCARD, P-U-EXCEPTION-REPORT, P-ACTIVITY-RESUME, P-P-EXCEPTION-REPORT, P-TOKEN-PLEASE, and P-CONTROL-GIVE services of the presentation service. The use of the X.410-1984 mode of the RTSE implies the use of the X.410-1984 mode of the ACSE and the X.410-1984 mode of the presentation-service. The use of the normal mode of the RTSE implies the use of the normal mode of the normal mode of the presentation-service.

11.3.4 Use of lower layer services

The session-service is defined in Recommendation X.215. The session layer structures the dialogue of the flow of information between the end-systems.

The use of the RTSE requires the use of the kernel, half-duplex, exceptions, minor-synchronize and activitymanagement functional units by the presentation layer.

Session layer addressing is not used for the MTS transfer protocol (P1) when the RTSE is used in X.410-1984 mode. That is, a session-address shall not be passed in the Connect SPDU of the session layer.

The transport-service is defined in Recommendation X.214. The transport layer provides for the end-to-end transparent transfer of data over the underlying network connection.

The choice of the class of transport-service used by the session layer depends on the requirements for multiplexing and error recovery. Support for Class 0 is mandatory. Transport expedited services is not used.

Support for other classes is optional. The use of an error recovery class together with the RTSE duplicates mechanisms for error recovery.

The transport-address comprises a network-address and a transport-service-access-point identifier (TSAPidentifier). The TSAO-identifier is carried in the transport layer protocol. When the RTSE is used in X.410-1984 mode, it consists of up to sixteen IA5 digits.

An underlying network supporting the OSI network-service defined in Recommendation X.213 is assumed.

A network-address is as defined in Recommendation X.121, Recommendations E.163/E.164, or Recommendation X.200 (OSI NSAP-address).

11.4 Establishing and releasing associations

Associations between two MTAs are created in accordance with bilateral agreements covering the following:

- a) the maximum number of associations that may exist simultaneously;
- b) whether monologue or two-way-alternate associations are used;
- c) which application-context is used;
- d) which MTA has responsibility for establishing the associations;
- e) whether associations are permanently established or established and released as required.

12 MTS transfer protocol abstract syntax definition

The abstract-syntax of the MTS transfer protocol (P1) is defined in Figure 5/X.419.

The abstract-syntax of the MTS transfer protocol (P1) is defined using the abstract-syntax notation (ASN.1) defined in Recommendation X.208, and the remote operations notation defined in Recommendation X.219.

The abstract-syntax definition of the MTS transfer protocol (P1) has the following major parts:

- *Prologue:* declarations of the exports from, and imports to, the MTS transfer protocol (P1) module (Figure 5/X.419, Part 1).
- Application contexts: definitions of the application-contexts used between MTAs (Figure 5/X.419, Part).
- Message transfer service element: definitions of the message transfer service element (MTSE) (Figure /X.419, Part 3).
- *MTS application protocol data units:* definition of the MTS application-protocol-data-units (APDUs): message, probe and report (Figure 5/X.419, Part 3).

MTSTransferProtocol { joint-iso-ccitt mhs-motis(6) protocols(0) modules(0) transfer-protocol(3) }

DEFINITIONS IMPLICIT TAGS ::=

BEGIN

-- Prologue

EXPORTS:

IMPORTS

-- Application service elements and application contexts

APPLICATION-SERVICE-ELEMENT, APPLICATION-CONTEXT, aCSE

FROM Remote-Operations-Notation-extension { joint-iso-ccitt remote-operations(4) notation-extension(2) }

rTSE

FROM Reliable-Transfer-APDUs { joint-iso-ccitt reliable-transfer(3) apdus(0) }

-- MTA transfer port abstract service parameters MTABind, MTAUnbind, Message, Probe, Report,

FROM MTAAbstractService { joint-iso-ccitt mhs-motis(6) mts(3) modules (0) mta-abstract-service(2) }

-- Object identifiers

id-ac-mts-transfer, id-as-acse, id-as-mta-rtse, id-as-mtse, id-ase-mtse

FROM MHSProtocolObjectIdentifiers { joint-iso-ccitt mhs-motis(6) protocols(0) modules(0) object-identifiers(0) }

FIGURE 5/X.419 (Part 1 of 3)

Abstract syntax definition of the MTS transfer protocol (P1)

-- Application context including RTSE in normal mode mts-transfer APPLICATION-CONTEXT APPLICATION SERVICE ELEMENTS { aCSE, rTSE, mTSE } BIND MTABind UNBIND MTAUnbind ABSTRACT SYNTAXES { id-as-acse, -- of ACSE id-as-mts-rtse, -- of MTABind and MTAUnbind, including RTSE id-as-mtse -- of MTSE-- } ::= id-ac-mts-transfer

-- Application context including RTSE in X.410-1984 mode mts-transfer-protocol INTEGER ::= 12

-- Application context for interworking with 1984 P1 mts-transfer-protocol-1984 INTEGER ::= 1

FIGURE 5/X.419 (Part 2 of 3)

Abstract syntax definition of the MTS transfer protocol (P1)

-- Message transfer service element mTSE APPLICATION-SERVICE-ELEMENT ::= id-ase-mtse

-- MTS application protocol data units MTS-APDU ::= CHOICE { message [0] Message, probe [2] Probe, report [1] Report }

END -- of MTSTransferProtocol

FIGURE 5/X.419 (Part 3 of 3)

Abstract syntax definition of the MTS transfer protocol (P1)

13 Mapping onto used services

This paragraph defines the mapping of the MTS transfer protocol (P1) onto the used services.

Paragraph 13.1 defines the mapping of the MTS transfer protocol (P1) onto used services for applicationcontexts that include the RTSE in X.410-1984 mode. Paragraph 13.2 defines the mapping of the MTS transfer protocol (P1) onto used services for application-contexts that include the RTSE in normal mode.

13.1 Mapping onto RTSE X.410-1984 mode

This paragraph defines the mapping of the MTS transfer protocol (P1) onto used services for application-contexts that include the RTSE in X.410-1984 mode. Support for this mapping is mandatory for conformance to this Recommendation.

Paragraph 13.1.1 defines the mapping of the MTA-bind and MTA-unbind services onto the RT-OPEN and RT-CLOSE services of the RTSE in X.410-1984 mode. Paragraph 13.1.2 defines the mapping of the message-transfer, probe-transfer and report-transfer services onto the RT-TRANSFER service of the RTSE. Paragraph 13.1.3 describes managing the turn using the RT-TURN-PLEASE and RT-TURN-GIVE services of the RTSE. Paragraph 13.1.4 defines the use of the RT-P-ABORT service of the RTSE. Paragraph 13.1.5 defines the use of the RT-U-ABORT service of the RTSE. Paragraph 13.1.5 defines the use of the RT-U-ABORT service of the RTSE. Paragraph 13.1.5 defines the use of the RT-U-ABORT service of the RTSE.

13.1.1 Mapping onto RT-OPEN and RT-CLOSE

This paragraph defines the mapping of the MTA-bind and MTA-unbind services onto the RT-OPEN and RT-CLOSE services of the RTSE in X.410-1984 mode.

13.1.1.1 MTA-bind onto RT-OPEN

The MTA-bind service is mapped onto the RT-OPEN service of the RTSE. The use of the parameters of the RT-OPEN service is qualified in the following clauses.

13.1.1.1.1 Application-protocol

This parameter shall be supplied by the initiator of the association of the RT-OPEN request primitive, and shall have the value **mts-transfer-protocol** (an integer value of "12") or **mts-transfer-protocol-1984** (an integer value of "1").

13.1.1.1.2 User-data

The value of the type defined in the ARGUMENT clause of the MTA-bind service is mapped onto the userdata parameter of the RT-OPEN request primitive by the initiator of the association.

If the responder of the association supplies the result parameter of the RT-OPEN response primitive with the value "accepted", the value of the type defined in the RESULT clause of the MTA-bind service is mapped onto the userdata parameter of the RT-OPEN response primitive.

In the case of error the responder of the association supplies the result parameter of the RT-OPEN response primitive with the "rejected (permanent)" or "rejected (transient)". In the case of "rejected (permanent)", the user-data parameter of the RT-OPEN response primitive shall be either authentication-error or unacceptable-dialogue-mode.

13.1.1.1.3 Mode

This parameter shall be supplied by the initiator of the association in the RT-OPEN request primitive, and shall have the value "X.410-1984 mode".

13.1.1.2 MTA-unbind onto RT-CLOSE

The MTA-unbind is mapped onto the RT-CLOSE service of the RTSE. In the X.410-1984 mode, the RT-CLOSE service has no parameters.

13.1.2 Mapping onto RT-TRANSFER

The message-transfer, probe-transfer and report-transfer services are mapped onto the RT-TRANSFER service of the RTSE.

An MTSE may issue an RT-TRANSFER request primitive only if it possesses the turn (see § 13.1.3) and if there is no outstanding RT-TRANSFER confirm primitive.

The use of the parameters of the RT-TRANSFER service is qualified in the following paragraphs.

13.1.2.1 APDU

The value of the MTS-APDU shall be mapped onto the APDU parameter of the RT-TRANSFER request primitive by the sender.

For the message-transfer service, the MTS-APDU is a message. For the probe-transfer service, the MTS-APDU is a probe. For the report-transfer service, the MTS-APDU is a report.

13.1.2.2 Transfer-time

The value of this parameter is specified by a local rule of the sender. It may be related to the priority of the APDU (see § 13.1.3.1.1).

13.1.3 *Managing the turn*

This paragraph describes managing the turn using the RT-TURN-PLEASE and RT-TURN-GIVE services of the RTSE.

The MTSE must possess the turn before it can use the RT-TRANSFER service to transfer a message, probe or report.

The MTSE without the turn may issue an RT-TURN-PLEASE request primitive, the priority parameter of which reflects the highest priority APDU awaiting transfer.

The MTSE with the turn may issue an RT-TURN-GIVE request primitive when it has no further APDUs to transfer. It shall issue an RT-TURN-GIVE request primitive in response to an RT-TURN-PLEASE indication primitive when it has no further APDUs to transfer of priority equal to, or higher than, that indicated in the RT-TURN-PLEASE indication primitive. If it has APDUs of lower priority still to transfer, it may then issue an RT-TURN-PLEASE request primitive, the priority parameter of which reflects the highest priority APDU awaiting transfer.

13.1.3.1 Use of the RT-TURN-PLEASE service

An MTSE issues the RT-TURN-PLEASE request primitive to request the turn. It may do so only if it does not already possess the turn.

If the initiator of the association supplied a dialogue-mode parameter value of "monologue" and an initial-turn parameter value of "association-initiator", the RT-TURN-PLEASE service shall not be used.

The use of the parameter of the RT-TURN-PLEASE service is qualified in the following paragraph.

13.1.3.1.1 Priority

The value of the priority parameter is supplied by the MTSE requesting the turn, and reflects the highest priority APDU awaiting transfer.

Priority zero is the highest priority, and is reserved for the action of releasing the asociation by the initiator.

Priority one shall be assigned to messages whose priority field (defined in § 8.2.1.1.1.8 of Recommendation X.411) has the value urgent. Priority one shall also be assigned to probes and reports.

Priority two shall be assigned to messages whose priority field is normal.

Priority three shall be assigned to messages whose priority field is non-urgent.

If more than one association is established between two MTAs, MTS-APDUs may be assigned to associations in accordance with their priorities. Several associations may be used to carry MTS-APDUs of the same priority. On any one association, higher priority MTS-APDUs are sent before lower priority MTS-APDUs; MTS-APDUs of the same priority are sent "first-in-first-out".

13.1.3.2 Use of the RT-TURN-GIVE service

An MTSE issues the RT-TURN-GIVE request primitive to relinquish the turn to its peer. It may do so only if it possesses the turn.

If the initiator of the association supplied a Dialogue-mode parameter value of "monologue" and an Initial-turn parameter value of "association-initiator", the RT-TURN-GIVE service shall not be used.

The RT-TURN-GIVE service has no parameters.

13.1.4 Use of the RT-P-ABORT service

The application-process is the user of the RT-P-ABORT service of the RTSE.

The RT-P-ABORT service provides an indication to the application-process that the application-association cannot be maintained (e.g., because recovery not possible).

The RT-P-ABORT service has no parameters.

13.1.5 Use of the RT-U-ABORT service

The RT-U-ABORT service of the RTSE is not available in X.410-1984 mode.

13.2 Mapping onto RTSE normal mode

This paragraph defines the mapping of the MTS transfer protocol (P1) onto used services for applicationcontexts that include the RTSE in normal mode. Support for this mapping is optional for conformance to this Recommendation. Note that ISO 10021-6, support for the RTSE in normal mode is mandatory.

Paragraph 13.2.1 defines the mapping of the MTA-bind and MTA-unbind services onto the RT-OPEN and RT-CLOSE services of the RTSE in normal mode. Paragraph 13.2.2 defines the mapping of the message-transfer, probetransfer and report-transfer services onto the RT-TRANSFER service of the RTSE. Paragraph 13.2.3 describes managing the turn using the RT-TURN-PLEASE and RT-TURN-GIVE services of the RTSE. Paragraph 13.2.4 defines the use of the RT-P-ABORT service of the RTSE. Paragraph 13.2.5 defines the use of the RT-U-ABORT service of the RTSE.

13.2.1 Mapping onto RT-OPEN and RT-CLOSE

This paragraph defines the mapping of the MTA-bine and MTA-unbind services onto the RT-OPEN and RT-CLOSE services of the RTSE in normal mode.

13.2.1.1 MTA-bind onto RT-OPEN

The MTA-bind service is mapped onto the RT-OPEN service of the RTSE. The use of the parameters of the RT-OPEN service is qualified in the following paragraphs.

13.2.1.1.1 Mode

This parameter shall be supplied by the initiator of the association in the RT-OPEN request primitive, and shall have the value "normal mode".

13.2.1.1.2 *Application context name*

The initiator of the association shall propose the **mts-transfer** application-context defined in this Recommendation in the RT-OPEN request primitive.

13.2.1.1.3 User-data

The mapping of the bind-operation of the MTA-bind service onto the user-data parameter of the RT-OPEN request primitive is defined in Recommendation X.219.

13.2.1.1.4 Presentation context definition list

The initiator of the association supplies the presentation context definition list in the RT-OPEN request primitive.

The presentation context definition list comprises a presentation-context-definition for each abstract-syntax included in the application-context. A presentation-context-definition comprises a presentation-context-identifier and an abstract-syntax-name for the ASE. The named abstract-syntax for the RTSE includes the abstract-syntax for the bind-operation.

Paragraph 12 defines the abstract-syntaxes included in the application-context.

13.2.1.2 MTA-unbind onto RT-CLOSE

The MTA-unbind is maped onto the RT-CLOSE service of the RTSE.

No parameters of the RT-CLOSE service are used in normal mode.

13.2.2 Mapping onto RT-TRANSFER

The message-transfer, probe-transfer and report-transfer services are mapped onto the RT-TRANSFER service of the RTSE.

The mapping of these services onto the RT-TRANSFER service in normal mode is identical to the mapping X.410-1984 mode, defined in § 13.1.2.

13.2.3 Managing the turn

The MTSE must possess the turn before it can use the RT-TRANSFER service to transfer a message, probe or report.

Managing the turn in normal mode is identical to managing the turn in X.410-1984 mode, defined in § 13.1.3.

13.2.4 Use of the RT-P-ABORT service

The application-process is the user of the RT-P-ABORT service of the RTSE.

The RT-P-ABORT service provides an indication to the application-process that the application-association cannot be maintained (e.g. because recovery not possible).

The RT-P-ABORT service has no parameters.

Note that the use of the RT-P-ABORT service in normal mode is identical to the use of the RT-P-ABORT service in X.410-1984 mode.

13.2.5 Use of the RT-U-ABORT service

The application-process is the user of the RT-U-ABORT service of the RTSE.

The RT-U-ABORT service enables the application-process to abort the application-association. The RT-U-ABORT service may be requested by either the initiator or the responder of the association.

No parameters of the RT-U-ABORT service are used in normal mode.

Note that the RT-U-ABORT service is not available in X.410-1984 mode.

14 Conformance

An MD claiming conformance to the MTS transfer protocol (P1) specified in this Recommendation shall comply with the requirements in §§ 14.1, 14.2 and 14.3.

14.1 *Statement requirements*

The following shall be stated:

- a) the application-contexts defined in Section 3 of this Recommendation for which conformance is claimed;
- b) whether monologue, two-way alternate, or both monologue and two-way alternate dialogue-modes are supported;
- c) whether the MD can act as the initiator, or the responder, or either the initiator or the responder, of an association.

Table 6/X.419 classifies the support for application-contexts required for conformance to the MTS transfer protocol (P1).

TABLE 6/X.419

MTS transfer protocol conformance requirements

Application context	MD
MTS transfer protocol	
mts-transfer-protocol-1984	Mandatory
mts-transfer-protocol	Mandatory
mts-transfer	Optional

14.2 Static requirements

The MD shall:

a) conform to the abstract-syntax definition of the MTS transfer protocol (P1) defined in § 12 of this Recommendation.

14.3 Dynamic requirements

The MD shall:

- a) conform to the procedures for distributed operation of the MTS defined in Recommendation X.411;
- b) conform to the mapping onto used services defined in § 13 of this Recommendation, required by the application-contexts for which conformance is claimed; support for the mapping onto the RTSE in X.410-1984 mode is mandatory, and support for the mapping onto the RTSE in normal mode is optional;
- c) conform to the rules for interworking with MDs conforming to Recommendation X.411 (1984) defined in Annex B of this Recommendation;
- d) conform to the use of underlying services defined in § 11.3 of this Recommendation.

ANNEX A

(to Recommendation X.419)

Reference definition of MHS protocol object identifiers

This Annex defines for reference purposes various object identifiers cited in the ASN.1 modules in the body of this Recommendation. The object identifiers are assigned in Figure 6/X.419.

All object identifiers that this Recommendation assigns are assigned in this Annex. However, this Annex is not definitive for all assignments. Other definitive assignments occur in the modules in the body of this Recommendation and are referred to in this Annex.

MHSProtocolObjectIdentifiers { joint-iso-ccitt mhs-motis(6) protocols(0) modules(0) object-identifiers(0) }

DEFINITIONS IMPLICIT TAGS ::= BEGIN

-- Prologue -- Exports everything IMPORTS -- nothing -- ;

-- MHS protocols

id-mhs-protocols OBJECT IDENTIFIER ::= { joint-iso-ccitt mhs-motis(6) protocols(0) } -- not definitive

Categories of object identifiers	
id-mod OBJECT IDENTIFIER ::= { id-mhs-protocols 0 }	modules
id-ac OBJECT IDENTIFIER ::= { id-mhs-protocols 1 }	application contexts
id-as OBJECT IDENTIFIER ::= { id-mhs-protocols 2 }	abstract syntaxes
id-ase OBJECT IDENTIFIER ::= { id-mhs-protocols 3 }	application service elements

-- Modules

id-mod-object-identifiers OBJECT IDENTIFIER ::= { id-mod 0 } not definitive			
id-mod-mts-access-protocol OBJECT IDENTIFIER ::= { id-mod 1 }	not definitive		
id-mod-ms-access-protocol OBJECT IDENTIFIER::= { id-mod 2 }	not definitive		
id-mod-mts-transfer-protocol OBJECT IDENTIFIER ::= { id-mod 3 }	not definitive		

Figure 6/X.419 (Part 1 of 3)

Abstract syntax definition of MHS protocol object identifiers

-- Application contexts

-- MTS access protocol

id-ac-mts-access OBJECT IDENTIFIER ::= { id-ac 0 } id-ac-mts-forced-access OBJECT IDENTIFIER ::= { id-ac 1 } id-ac-mts-reliable-access OBJECT IDENTIFIER ::= { id-ac 2 } id-ac-mts-forced-reliable-access OBJECT IDENTIFIER ::= { id-ac 3 }

-- *MS* access protocol id-ac-ms-access OBJECT IDENTIFIER ::= { id-ac 4 } id-ac-ms-reliable-access OBJECT IDENTIFIER ::= { id-ac 5 }

--*MTS transfer protocol* id-ac-mts-transfer OBJECT IDENTIFIER ::= { id-ac 6 }

-- Abstract syntaxes

id-as-acse OBJECT IDENTIFIER ::= { joint-iso-ccitt association-control (2) abstract-syntax (1) opdus (0) version1 (1) } id-as-msse OBJECT IDENTIFIER ::= { id-as 1 } id-as-mdse OBJECT IDENTIFIER ::= { id-as 2 } id-as-mrse OBJECT IDENTIFIER ::= { id-as 5 } id-as-mase OBJECT IDENTIFIER ::= { id-as 6 } id-as-mtse OBJECT IDENTIFIER ::= { id-as 6 } id-as-mts-rtse OBJECT IDENTIFIER ::= { id-as 7 } id-as-mts-rtse OBJECT IDENTIFIER ::= { id-as 8 } id-as-ms OBJECT IDENTIFIER ::= { id-as 9 }

Figure 6/X.419 (Part 2 of 3)

Abstract syntax definition of MHS protocol object identifiers

id-as-ms-rtse OBJECT IDENTIFIER ::= { id-as 10 } id-as-mts OBJECT IDENTIFIER ::= { id-as 11 }

-- Application service elements

id-ase-msse OBJECT IDENTIFIER ::= { id-ase 0 } id-ase-mdse OBJECT IDENTIFIER ::= { id-ase 1 } id-ase-mrse OBJECT IDENTIFIER ::= { id-ase 2 } id-ase-mase OBJECT IDENTIFIER ::= { id-ase 3 }

id-ase-mtse OBJECT IDENTIFIER ::= { id-ase 4 }

END -- of MHSProtocolObjectIdentifiers

Figure 6/X.419 (Part 3 of 3)

Abstract syntax definition of MHS protocol object identifiers

ANNEX B

(to Recommendation X.419)

INTERWORKING WITH 1984 SYSTEMS

This Annex defines the rules to be obeyed by MDs claiming conformance to this Recommendation (hereafter referred to as "1988 systems") when interworking with implementations conforming to Recommendation X.411 (1984) (hereafter referred to as "1984 systems") using the MTS transfer protocol (P1).

Paragraph B.1 defines the rules for establishing associations that a 1988 system shall obey when interworking with a 1984 system.

Paragraph B.2 defines the rules that a 1988 system shall obey when transferring an MTS-APDU to a 1984 system.

Paragraph B.3 defines the rules that a 1988 system shall obey when receiving an MTS-APDU from a 1984 system.

Note – As Recommendation X.411 (1984) only defines the interactions at the boundary of an ADMD, the interworking rules in this Annex only apply at such a boundary.

Additional types have been added to the universal class of ASN.1 types compared to those defined in Recommendation X.409 (1984). The valid replacement specifications for an ANY type are therefore extended. Note that 1984 systems may be unable to handle the extended universal types. It is likely that a 1984 system may correctly handle these fields even if they contain the extended types. However, such fields intended for a 1984 system should be restricted to the universal types defined in Recommendation X.409 (1984).

The basic encoding rules for ASN.1 give more flexibility than Recommendation X.409 (1984) for the long form of the length octets. The former permits the use of more length octets than the minimum necessary, whereas the latter does not. Therefore, when interworking with a 1984 system, it is necessary to obey this restriction, and use the fewest possible number of octets, with no leading octets having the value 0.

B.1 Association establishment

This paragraph defines the restrictions that a 1988 system shall observe with the MTA-bind when establishing an association with a 1984 system. There are no restrictions with the MTA-unbind.

The mts-transfer-protocol-1984, as defined in § 12, shall be used for compatibility with the 1984 system.

B.1.1 Initiator-credentials/responder-credentials

There are no restrictions placed on these elements as the corresponding elements in Recommendation X.411 (1984) were each defined to be ANY type. Note, however, that a 1984 system will be restricted in its use of these elements when interworking with 1988 systems as described above.

B.1.2 Security-context

This optional element shall not be generated by a 1988 system when interworking with a 1984 system. Note that a 1984 system is not capable of generating this element.

B.1.3 Bind-error

The bind-error value unacceptable-security-context shall not be generated by a 1988 system.

B.2 *Rules for transferring to 1984 systems*

This paragraph defines the interworking rules that a 1988 system shall obey when transferring an MTS-APDU to a 1984 system. The transformation of an MTS-APDU conforming to Recommendation X.411 to one conforming to Recommendation X.411 (1984) is called *downgrading*. The rules are expressed in terms of the actions to be taken on each protocol element of the MTS transfer protocol (P1) by the 1988 system.

For a given MTS-APDU, if none of the rules deem that downgrading would fail, then the MTS-APDU shall be downgraded in accordance with all applicable rules before being transferred to the 1984 system.

If one or more of the rules deem that downgrading has failed, then the action taken by the MTA is the same as if the transfer had failed (see § 14 of Recommendation X.411).

Note – The potential or actual loss of information caused by applying these rules may affect an MTA's routing strategy.

The remainder of this paragraph specifies the rules for each of the protocol elements. Protocol elements not specifically mentioned shall be transferred unchanged. Unless otherwise specified, the rules specified apply in whichever MTS-APDU the protocol elements appear.

B.2.1 Extensions

If any per-message **extensions** elements are present, and no **extension-field** is marked **critical-for-transfer** or **critical-for-delivery**, the **extensions** elements shall be deleted.

If any per-message **extensions** elements are present, and any **extension-field** is marked **critical-for-transfer** or **critical-for-delivery**, downgrading shall fail.

These rules shall be applied before any of the rules described in the following paragraphs.

B.2.2 Per-domain-bilateral-information

If a **private-domain-identifier** is present in an element of **per-domain-bilateral-information**, then that element of **per-domain-bilateral-information** shall be deleted.

Otherwise, the per-domain-bilateral-information shall be unchanged.

B.2.3 Trace-information/subject-intermediate-trace-information

If an other-actions element is present in any trace-information-elements or subject-intermediate-trace-information-elements, the other-actions element shall be deleted.

Otherwise, the trace-information or subject-intermediate-trace-information shall be unchanged.

B.2.4 Originator-name/report-destination-name

If the **originator-name** in a **message-transfer-envelope** or a **probe-transfer-envelope**, or if the **report-destination-name** in a **report-transfer-envelope**, cannot be downgraded according to the rules given for **OR-name** (see § B.2.7), then downgrading shall fail.

Otherwise the element shall be unchanged.

B.2.5 Per-recipient-fields of message- or probe-transfer

If a recipient-name in the per-receipient-fields of a message-transfer-envelope or a probe-transferenvelope cannot be downgraded according to the rules given for **OR-name** (see § B.2.7), or any per-recipient extension-field exists and is marked critical-for-transfer or critical-for-delivery, then:

- a) if the corresponding **responsibility** element has the value **responsible**, then downgrading shall fail;
- b) if the corresponding **responsibility** element has the value **not-responsible**, the the element for that recipient shall be deleted from **per-recipient-fields**.

Note – The downgrading rules imply that **disclosure-of-recipients** is neither critical-for-transfer nor critical-for-delivery.

B.2.6 Per-recipient-fields of report-transfer

If an **actual-recipient-name** or an **intended-recipient-name** in the **per-recipient-fields** of a **report-transfercontent** cannot be downgraded according to the rules given for **OR-name** (see § B.2.7), then the corresponding element of **per-recipient-fields** shall be deleted. If all the elements of **per-recipient-fields** are so deleted, downgrading shall fail.

B.2.7 OR-name

The **OR-name** shall be downgraded by deleting the **directory-name**, if present, and by downgrading the **OR-address** (see § B.2.8).

B.2.8 OR-address

If the **OR-address** contains any attributes encoded both as teletext strings and as printable strings, the teletex strings shall be deleted.

If the **OR-address** is a **numeric-OR-address** or a **terminal-OR-address** containing a **private-domain-name**, the **OR-address** cannot be downgraded.

If the **OR-address** is a **telematic-OR-address**:

- a) that contains a **country-name**, an **administration-domain-name**, a **network-address**, optionally **domain-defined-attributes**, and no others, the **OR-address** shall be unchanged;
- b) that contains a **network-address**, optionally a **terminal-identifier**, and no others, the **OR-address** shall be unchanged;
- c) that contains combinations of attributes other than the above, all attributes except the **network-address** and the **terminal identifier**, if present, shall be deleted.

If the **OR-address** contains any attributes encoded as teletex strings and the corresponding printable strings are absent, the **OR-address** cannot be downgraded.

If after applying all the above rules the **OR-address** still contains any **extension-attributes**, the **OR-address** cannot be downgraded.

B.2.9 Encoded-information-types

Basic **encoded-information-types** indicated by object identifiers shall be mapped to the corresponding bit in **basic-encoded-information-types**, and the object identifiers shall be deleted.

Other **encoded-information-types** indicated by object identifiers shall be mapped to the **undefined** bit in **basic-encoded-information-types**, and the object identifiers shall be deleted.

Any **non-basic-parameters** other than for **g4-class-1** and **mixed-mode** types shall not be altered. Those for **g4-class-1** and **mixed-mode** may be transformed according to rules deduced from Recommendations T.73 (1984), T.400, T.501 and T.503; if this is not possible, downgrading shall fail.

Notwithstanding the above rules, encoded-information-types in a report-transfer-content shall be deleted.

B.2.10 Content-type and content

If the **content-type** in a message or probe is indicated by integer, it shall be unchanged. The **content** in the message shall also be unchanged.

If the **content-type** in a message is indicated by an object identifier, it shall be mapped to the integer value **external** in place of the object identifier. The object identifier and the **content** shall be combined together into a value of the EXTERNAL type, and this value shall be the contents of the new **content**. The object identifier shall be the EXTERNAL's direct-reference and the contents of the **content** OCTET STRING shall be its octet-aligned encoding. The encoding of the **content** OCTET STRING shall be the Basic Encoding Rules of ASN.1

If the content-type in a probe is indicated by an object identifier, downgrading shall fail.

The content-type in a report shall be deleted. The returned-content shall be unchanged.

B.3 Rules for receiving from 1984 systems

This paragraph defines the interworking rules which a 1988 system shall obey upon receiving an MTS-APDU from a 1984 system.

Size constraints have been defined for a number of MTS transfer protocol (P1) elements. Providing that a 1984 system observes these constraints, a correctly encoded MTS-APDU received from a 1984 sytem also conforms to 1988 MTS protocol (P1). Therefore, a 1988 system need take no special action.

B.4 *Service irregularities*

The use of redirection and distribution lists in the presence of 1988/1984 domain boundaries may lead to some irregularities which are listed below:

- recipients may not be able to notice that they received a message because of DL expansion or redirection;
- when a message traverses a 1984 domain, the expansion history and the redirection history are lost. This
 mat cause premature routing hop detection and result in redirection or expansion failure. Note that only a
 DL with a 1984 compatible O/R address may encounter this problem;
- 1984 MTAs will return notifications to the message originator rather than redirecting them back along the DL expansion path;
- 1984 systems may see new distinguished values for integer protocol elements which are unknown to them.

ANNEX C

(to Recommendation X.419)

Differences between 1984 and 1988 MHS protocols

This Annex identifies the differences between the MTS access protocol (P3) and MTS transfer protocol (P1) defined in this Recommendation and the P3 and P1 protocols defined in Recommendation X.411 (1984). Differences of a purely editorial nature are not included here.

The differences are identified in terms of the additions or other changes made to protocol elements present in P3 and P1 are defined in Recommendation X.411 (1984). The differences are more precisely indicated in the abstract syntax definitions in Recommendation X.411, in which every data type that has been changed is highlighted by means of <u>underlining</u>.

Paragraph C.1 identifies the differences in the MTS access protocol (P3). Paragraph C.2 identifies the additional differences in the MTS transfer protocol (P1).

C.1 MTS access protocol (P3) differences

This paragraph identifies the differences between the MTS access protocol (P3) defined in this Recommendation and the P3 protocol defined in Recommendation X.411 (1984).

C.1.1 Size constraints

Constraints to limit the length of string types, the number of items in a SET OF or SEQUENCE OF type, and the value range of INTEGER types have been placed on all parameters defined in Recommendation X.411 (1984) with the exception of the message **content**.

C.1.2 Changes to fundamental types

The parameters **OR-name**, **content-type**, **encoded-information-types** and **content**, which occur in various places in the operation arguments and results, have been extended, as described below.

C.1.2.1 OR-name

Two new optional parameters have been added to **OR-name**.

The first of these is a set of **extension-attributes** that provide the means of using the teletex character set for the **standard-** and **domain-defined-attributes**, of specifying a **postal-OR-address** for physical delivery, and of specifying a **terminal-address** from an **extended-network-address**.

The second of these is a **directory-name**, as defined in Recommendation X.501.

If only **standard-**, **domain-defined-** or **extension-attributes** are present, then the **OR-name** constitutes an **OR-address**. Otherwise, a **directory-name** is also present. If a **directory-name** alone is present, it may be necessary to map the **directory-name** to an **OR-address** (e.g., using the directory).

C.1.2.2 Content-type

The option of identifying the **content-type** with an object ifentifier instead of an integer has been added. It is the preferred method of identifying new **content-types**, and the assignment of new integer values is discouraged. Three new values have been defined for the integer choice: **undefined**, **external** and **interpersonal-messaging-1988**.

C.1.2.3 Encoded-information-types

The option of specifying a set of external **encoded-information-types** has been added. All new **encoded-information-types** will be added as an object identified.

The definition of the **non-basic-parameters** for the **g4-class-1** and **mixed-mode** types has been amended in that the definition referenced in Recommendations T.400, T.501 and T.503 has changed from that previously referenced in Recommendation T.73 (1984), and in that it now uses explicit instead of implicit tagging.

C.1.2.4 Content

The **content** of a message is still of type OCTET STRING. If the **content-type** is identified by the integer value **external**, the **content** is termed an **external-content**. The value of the OCTET STRING for an **external-content** shall be the ASN.1 encoding of an EXTERNAL.

C.1.3 Extensions

Most of the extensions to the MTS abstract service definied in Recommendation X.411 are accomodated in the protocol by the addition of a single new parameter **extensions** into the operation envelopes and results. The parameter is absent when no extensions are required. It may be present in the:

- Message-submission-envelope, on a per-message and per-recipient basis;
- Message-submission-result;
- **Probe-submission-envelope**, on a per-probe and per-recipient basis;
- Probe-submission-result;
- Message-delivery-envelope; and
- **Report-delivery-envelope**, on a per-report and per-recipient basis.

C.1.4 Bind

In Recommendation X.411 (1984), credentials of type ANY are exchanged using the bind argument and result. The type of the ANY is restricted in this Recommendation to a choice of **simple-credentials** (either an IA5String or an OCTET STRING), or **strong-credentials** based on cryptographic techniques.

An optional parameter to specify a **security-context** has been added to the argument. A new error has been added to indicate an **unacceptable-security-context**.

C.1.5 Message-submission

The original-encoded-information-types and explicit-conversion parameters in the message-submissionenvelope have been made optional.

Two new errors have been added: inconsistent-request and security-error.

C.1.6 Probe-submission

As for message-submission, see § C.1.5.

C.1.7 *Cancel-deferred-delivery*

This operation is virtually unchanged with the exception of the size constraints described in § C.1.1 and the removal of the message transferred error (subsumed by deferred-delivery-cancellation-rejected).

C.1.8 Submission-control

An optional parameter permissible-security-context has been added to the argument.

An optional parameter **waiting-context-types** has been added to the result to specify the **content-types** of any waiting messages held due to prevailing controls. The indicator **other-security-labels** has been added to the **waiting-messages** parameter of the result.

An error has been added: security-error.

C.1.9 Message-delivery

The original-encoded-information-types and delivery-flags parameters have been made optional in the message-delivery-envelope, and an optional parameter content-identifier has been added to it.

The operation has been made confirmed by adding a RESULT clause, which contains two optional security parameters: **recipient-certificate** and **proof-of-delivery**.

One new error has been added: security-error.

C.1.10 Report-delivery

Two new optional parameters have been added to the **report-delivery-envelope**: the **content-type** and the **original-encoded-information-types** of the original message.

Five new non-delivery-reason-codes and 35 new non-delivery-diagnostic-codes have been defined.

Five new values of the **type-of-MTS-user** parameter havebeen added: **message-store**, **distribution-list**, **physical-delivery-access-unit**, **physical-recipient** and **other**.

The operation has been made confirmed by adding a RESULT clause (which conveys no parameters).

One new error has been added: security-error.

C.1.11 Delivery-control

Two new optional control parameters have been added to the argument: **permissible-content-types** and **permissible-security-context**.

An optional waiting-content-types parameter has been added to the result.

Two new errors have been added: control-violates-registration and security-error.

C.1.12 Register

Two new optional parameters have been added to the argument: **deliverable-content-types** and **labels-and-redirections**.

The tags on the restrict, **permissible-operations** and **permissible-maximum-content-length** parameters of the **default-delivery-controls** have been altered. The **permissible-content-types** parameter has been added.

C.1.13 Change-credentials

This possible types supplied for the credentials in this operation have been restricted, as described in § C.1.4. The relationship between the types supplied for the **old-credentials** and **new-credentials** has also been restricted (to be of the same type).

C.2 MTS transfer protocol (P1) differences

This paragraph identifies the differences between the MTS transfer protocol (P1) defined in this Recommendation and the P1 protocol defined in Recommendation X.411 (1984).

The following changes to the MTS transfer protocol (P1) are the same as those defined for the MTS access protocol (P3): size constraints (see § C.1.1), changes to fundamental types (see § C.1.2) and bind (see § C.1.4).

The following paragraphs detail other changes to the MTS transfer protocol (P1).

C.2.1 External-fields

The new parameter **extensions** is used to include most of the abstract-service extensions to the MTS transfer protocol (P1) (see C.1.3). The parameter is absent when no extensions are required. It may be present in the:

- **Message-transfer-envelope**, on a per-message and per-recipient basis.
- **Probe-transfer-envelope**, on a per-probe and per-recipient basis.
- Report-transfer-envelope.
- **Report-transfer-content**, on a per-report and per-recipient basis.

C.2.2 Others differences

Two optional parameters have been added to the per-report transfer fields of the **report-transfer-envelope**: **original-encoded-information-types** and **content-type**.

An optional **private-domain-identifier** has been added to the **per-domain-bilateral-information** parameter of the message- and **probe-transfer-envelopes**. This permits **per-domain-bilateral-information** to be sent to PRMDs as well as ADMDs.

An optional **other-actions** parameter has been added to the elements of **trace-information**. The new parameter conveys two flags: **redirected** to indicate that the message was redirected by that MD, and **expanded** to indicate that the MD expanded a distribution-list.

ANNEX D

(to Recommendation X.419)

Differences between ISO and CCITT versions

This Annex identifies the technical differences between the ISO and CCITT versions of the text of CCITT Recommendations X.419 and ISO 10021-6 as they relate to the support of the MTS transfer protocol (P1).

They are:

- In CCITT Recommendation X.419, it is a mandatory conformance requirement to have the capability to interwork with implementations of the CCITT Recommendation X.411 (1984) using the MTS Transfer Protocol (P1) (for ADMD – ADMD and ADMD – PRMD). In ISO 10021-6, the capability to interwork with 1984 systems is optional (for PRMD – PRMD and intra-domain).
- 2) In CCITT Recommendation X.419, support for the mapping of the MTS transfer protocol (P1) onto the RTSE in X.410-1984 mode is a mandatory conformance requirement; support for the mapping onto the RTSE in normal mode is optional. In ISO 10021-6, support for the mapping onto the RTSE in normal mode is mandatory, support for the mapping onto the RTSE in X.410-1984 mode is optional.

Note – An implementation conformant only to the mandatory mapping of ISO 10021-6 would not be capable of interworking with implementations of the CCITT Recommendation X.411 (1984), nor implementations conformant only to the mandatory mapping of CCITT Recommendation X.419 (1988), and vice versa.

3) In CCITT Recommendation X.419, requirements are made for the support of lower layer services (§ 11.3.4). In ISO 10021-6, these requirements are omitted.

ITU-T	RECOMMENDATIONS SERIES
Series A	Organization of the work of the ITU-T
Series B	Means of expression: definitions, symbols, classification
Series C	General telecommunication statistics
Series D	General tariff principles
Series E	Overall network operation, telephone service, service operation and human factors
Series F	Non-telephone telecommunication services
Series G	Transmission systems and media, digital systems and networks
Series H	Audiovisual and multimedia systems
Series I	Integrated services digital network
Series J	Transmission of television, sound programme and other multimedia signals
Series K	Protection against interference
Series L	Construction, installation and protection of cables and other elements of outside plant
Series M	TMN and network maintenance: international transmission systems, telephone circuits, telegraphy, facsimile and leased circuits
Series N	Maintenance: international sound programme and television transmission circuits
Series O	Specifications of measuring equipment
Series P	Telephone transmission quality, telephone installations, local line networks
Series Q	Switching and signalling
Series R	Telegraph transmission
Series S	Telegraph services terminal equipment
Series T	Terminals for telematic services
Series U	Telegraph switching
Series V	Data communication over the telephone network
Series X	Data networks and open system communications
Series Y	Global information infrastructure and Internet protocol aspects
Series Z	Languages and general software aspects for telecommunication systems