TELECOMMUNICATION STANDARDIZATION SECTOR OF ITU

Q.787 (09/97)

SERIES Q: SWITCHING AND SIGNALLING Specifications of Signalling System No. 7 – Test specification

Transaction Capabilities (TC) test specification

ITU-T Recommendation Q.787

(Previously CCITT Recommendation)

ITU-T Q-SERIES RECOMMENDATIONS

SWITCHING AND SIGNALLING

SIGNALLING IN THE INTERNATIONAL MANUAL SERVICE	Q.1–Q.3
INTERNATIONAL AUTOMATIC AND SEMI-AUTOMATIC WORKING	Q.4–Q.59
FUNCTIONS AND INFORMATION FLOWS FOR SERVICES IN THE ISDN	Q.60-Q.99
CLAUSES APPLICABLE TO ITU-T STANDARD SYSTEMS	Q.100-Q.119
SPECIFICATIONS OF SIGNALLING SYSTEMS No. 4 AND No. 5	Q.120-Q.249
SPECIFICATIONS OF SIGNALLING SYSTEM No. 6	Q.250-Q.309
SPECIFICATIONS OF SIGNALLING SYSTEM R1	Q.310-Q.399
SPECIFICATIONS OF SIGNALLING SYSTEM R2	Q.400-Q.499
DIGITAL EXCHANGES	Q.500-Q.599
INTERWORKING OF SIGNALLING SYSTEMS	Q.600-Q.699
SPECIFICATIONS OF SIGNALLING SYSTEM No. 7	Q.700-Q.849
General	Q.700
Message transfer part (MTP)	Q.701-Q.709
Signalling connection control part (SCCP)	Q.711-Q.719
Telephone user part (TUP)	Q.720-Q.729
ISDN supplementary services	Q.730-Q.739
Data user part	Q.740-Q.749
Signalling System No. 7 management	Q.750-Q.759
ISDN user part	Q.760-Q.769
Transaction capabilities application part	Q.770-Q.779
Test specification	Q.780-Q.799
Q3 interface	Q.800-Q.849
DIGITAL SUBSCRIBER SIGNALLING SYSTEM No. 1	Q.850-Q.999
PUBLIC LAND MOBILE NETWORK	Q.1000-Q.1099
INTERWORKING WITH SATELLITE MOBILE SYSTEMS	Q.1100-Q.1199
INTELLIGENT NETWORK	Q.1200-Q.1999
BROADBAND ISDN	Q.2000-Q.2999

 $For {\it further details, please refer to ITU-TList of Recommendations.}$

ITU-T RECOMMENDATION Q.787

TRANSACTION CAPABILITIES (TC) TEST SPECIFICATION

Summary

This revised Recommendation Q.787 contains the test scripts for the SS No. 7 Transaction Capabilities. This revised Recommendation now covers the test descriptions for the Dialogue Portion of the *White Book* (1993) Recommendations Q.771 to Q.774 (Transaction capabilities application part).

Source

ITU-T Recommendation Q.787 was revised by ITU-T Study Group 11 (1997-2000) and was approved under the WTSC Resolution No. 1 procedure on the 12th of September 1997.

FOREWORD

ITU (International Telecommunication Union) is the United Nations Specialized Agency in the field of telecommunications. The ITU Telecommunication Standardization Sector (ITU-T) is a permanent organ of the ITU. The ITU-T is responsible for studying technical, operating and tariff questions and issuing Recommendations on them with a view to standardizing telecommunications on a worldwide basis.

The World Telecommunication Standardization Conference (WTSC), which meets every four years, establishes the topics for study by the ITU-T Study Groups which, in their turn, produce Recommendations on these topics.

The approval of Recommendations by the Members of the ITU-T is covered by the procedure laid down in WTSC Resolution No. 1.

In some areas of information technology which fall within ITU-T's purview, the necessary standards are prepared on a collaborative basis with ISO and IEC.

NOTE

In this Recommendation, the expression "Administration" is used for conciseness to indicate both a telecommunication administration and a recognized operating agency.

INTELLECTUAL PROPERTY RIGHTS

The ITU draws attention to the possibility that the practice or implementation of this Recommendation may involve the use of a claimed Intellectual Property Right. The ITU takes no position concerning the evidence, validity or applicability of claimed Intellectual Property Rights, whether asserted by ITU members or others outside of the Recommendation development process.

As of the date of approval of this Recommendation, the ITU had not received notice of intellectual property, protected by patents, which may be required to implement this Recommendation. However, implementors are cautioned that this may not represent the latest information and are therefore strongly urged to consult the TSB patent database.

© ITU 1998

All rights reserved. No part of this publication may be reproduced or utilized in any form or by any means, electronic or mechanical, including photocopying and microfilm, without permission in writing from the ITU.

CONTENTS

		Page			
1	Introduction				
2	Objectives of the test specification	1			
3	Scope				
4	General principles of test	2			
5	Test environment	2			
5.1	Signalling relation	2			
5.2	Configuration	2			
6	Background traffic	2			
7	Test list	2			
7.1	TC Transaction sublayer (TSL) test specification	2			
	7.1.1 Guidance on performing transaction sublayer tests	2			
	7.1.2 Transaction sublayer tests	3			
7.2	TC Component Sublayer (CSL) test specification	114			
	7.2.1 Guidance on performing component sublayer tests	114			
	7.2.2 Component sublayer test list	114			

Recommendation Q.787

TRANSACTION CAPABILITIES (TC) TEST SPECIFICATION

(revised in 1997)

1 Introduction

This Recommendation contains a detailed set of tests for the SS No. 7 Transaction Capabilities (TC). These tests are intended to validate the protocol specified in Recommendations Q.771 to Q.774. This Recommendation conforms to *White Book* (1993) which describes the basic rules for a test specification, as specified in Recommendation Q.780.

2 Objectives of the test specification

The objective of the test specification is to provide:

Validation – A level of confidence that a given implementation conforms to the *White Book* (1993) Recommendations Q.771 to Q.774 for SS No. 7 TC.

Compatibility – A level of confidence that two implementations of SS No. 7 TC are able to interwork.

The following criteria have been used in the generation of this test specification:

- 1) the test specification does not provide exhaustive testing of all aspects of the SS No. 7 TC;
- 2) all tests are of a practical nature and implementable using the available technology;
- 3) the test list concentrates on the testing of normal signalling procedures. Testing of abnormal signalling procedures are only identified where this is regarded as particularly useful;
- 4) the test list does not include any tests which are application specific. These tests should be contained in application specific testing documentation and are outside the scope of this test specification.

3 Scope

The test scripts are divided into two subclauses: 7.1, TC Transaction Sublayer (TSL) test specification and 7.2, TC Component Sublayer (CSL) test specification. Most TSL and CSL functions are dependent on each other and will need to be performed together. The division between TSL and CSL is for clarification and understanding only and does not imply an implementation.

This test specification is designed to verify the TCAP functionality by testing TCAP messages and their contents. Performance aspects such as the limits of numbers of transactions IDs are not taken into account in this test specification.

Some tests in this Recommendation require the generation of primitives; therefore, when performing these tests, appropriate normal system actions of the TCAP user will have to be chosen which result in the indicated primitive being generated.

The testing of primitives is outside the scope of this Recommendation. Both messages and primitives are shown in the expected message sequence diagrams as indicated below, but primitives are shown for ease of understanding only.

PRIMITIVE:	>
MESSAGE: -	· · · · · · · · · · · · · · · · · · ·

The test description provides a guide for the correct interpretation and implementation of the test, but it does not constrain its realisation. In particular, any reference to the internal structure of the

Implementation Under Test (IUT), such as confirmation of internal states of the TC state machines, is given for clarification only and its practical realisation can be application dependent or vary from one test to another. All questions and checks in the test description should be answered "YES" for correct operation.

Throughout the test specification, mention is made of "state machines". This specification conceptual model is used in Recommendation Q.774 to aid understanding. It does not imply an implementation, even when the test script asks for the state to be confirmed at the end of some tests.

Possible methods of ensuring that the software has returned to the required state are enumerated in the 7.1.1 and 7.2.1, Guidance on performing component sublayer tests.

The test specification is independent of any specific application, or implementation.

4 General principles of test

The tests are described as "Validation" or "Validation and Compatibility" tests. Each test script indicates in the "Type of Test" field, whether the test is "VAT" (Validation) or "VAT and CPT" (Validation and Compatibility).

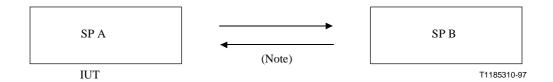
5 Test environment

5.1 Signalling relation

A stable signalling relation is required between "SP A" and "SP B" in order to test TCAP effectively. A tested network service layer, e.g. MTP and SCCP signalling relation, should be used for compatibility tests.

5.2 Configuration

Only one configuration is required to perform the tests given in the proposed test list, as shown in Figure 1:



NOTE – The arrows indicate a signalling relation.

Figure 1/Q.787 – Configuration: 1

6 Background traffic

These tests do not take into account any level of background traffic.

7 Test list

The test list categories are given in the following subclauses.

7.1 TC Transaction sublayer (TSL) test specification

7.1.1 Guidance on performing transaction sublayer tests

For each test, the expected message sequence, a test description and a check table for Information Elements (IE) within messages are given.

In the expected message sequence, primitives are shown at SP A [Implementation Under Test (IUT) side] only.

The function of the check table is to provide the contents of both the initiating message and the expected results in order to perform the checks in the test descriptions. The check table for IE within messages does not include information on the Component Portion or the User Abort Information IE contents, which are dependent on a specific application. In the check tables, messages from the IUT are described using the short form for any IE length, except for 1.1.3.1.1 which tests the length variations. However different forms complying with 3.3/Q.773 may be used in any test.

In order to test for pre and post test results such as the state machines being in the idle state, the following procedure is suggested:

Send a Continue to the IUT with the identical destination transaction ID (of a transaction that should be idle) and expect an Abort with unrecognized transaction ID cause value. If another message is received as a response, then this means that the transaction is not in the idle state.

NOTE – The details of these confirmation tests are implementation dependant.

7.1.2 Transaction sublayer tests

NDA No Details Available **FFS** For Further Study

Validation and Compatibility

Abort by the transaction 2) sublayer

*						3)	Abort by the TR-User
			1.1.2.2.2	Valid clea	aring	g from responding side	
				1.1.2.2.2.	.1	IUT s	ending
*						1)	Basic ending
*						2)	Prearranged ending
*						3)	Abort by the TR-User
				1.1.2.2.2.	.2	*	receiving
*						1)	Basic ending
*						2)	Abort by the transaction
							sublayer
*						3)	Abort by the TR-User
		1.1.2.3	Clearing after	r Continue	Mess	age (c	omponent portion not present)
			1.1.2.3.1	Basic end	ding I	UT se	nding
			1.1.2.3.2	Basic end	ding I	UT re	ceiving
		1.1.2.4	Message excl		_		=
			1.1.2.4.1	IUT initia			
			1.1.2.4.2	IUT recei	iving		
		1.1.2.5	TC Addressir	ng	_		
			1.1.2.5.1	Register a	addre	ss cha	nge
	1.1.3	Encodin	g and value va				
		1.1.3.1	Encoding var				
			1.1.3.1.1	Length va	ariatio	ons	
				1.1.3.1.1.	.1	Defin	ite short
				1))	Comp	ponent portion length in definite
						short	form embedded in short form
				2))	Comp	ponent portion length in definite
						short	form embedded in long form
				1.1.3.1.1.	.2	Defin	ite long
				1))	Comp	ponent portion length in definite
						long f	form embedded in long form
				1.1.3.1.1.	.3	Indefi	inite form
				1))	Comp	ponent portion length in indefinite
						form	embedded in indefinite form
		1.1.3.2	Value variation	ons			
			1.1.3.2.1	Transacti	on ID)	
*				1) Lo	ength	is one	e octet
*				2) Lo	ength	is fou	r octets
	1.2 Syntac	•	alid Behaviou				
	1.2.1		values for information elements				
		1.2.1.1	Begin Messag	ge type			
			1) OTID	length = 0			
			2) OTID	length > fo	our oc	ctets	
		1.2.1.2					
		1.2.1.3	Subsequent C	sequent Continue Message			
			1) Comp	Component portion length incorrect			
		1.2.1.4	End Message				
			1) DTID length > four octets				

- 1.2.1.5 Abort Message
 - 1) Invalid P-Abort cause value
 - 2) P-Abort cause length incorrect
- 1.2.2 Invalid structure
 - 1.2.2.1 Unidirectional Message type
 - 1) Unknown information element present
 - 1.2.2.2 Begin Message type
 - 1) OTID absent
 - 2) Unknown information element present
 - 1.2.2.3 First Continue Message
 - 1) OTID absent
 - 2) DTID absent
 - 3) OTID duplicated
 - 4) DTID duplicated
 - 5) Unknown information element present
 - 1.2.2.4 Subsequent Continue Message
 - 1) OTID absent
 - 2) Unknown information element present
 - 1.2.2.5 End Message
 - 1) DTID absent
 - 1.2.2.6 Abort Message
 - 1) DTID absent
 - 1.2.2.7 Unknown Message
 - 1) OTID not included
 - 2) OTID included and DTID not included
 - 3) OTID included and DTID included
- 1.2.3 Invalid encoding (i.e. Rec. X.209 BER violation)
 - 1.2.3.1 Begin Message type
 - 1) Invalid tag
 - 1.2.3.2 Continue Message type
 - 1) Invalid tag
- 1.3 Inopportune Messages
 - 1.3.1 Continue Message type
 - 1) Receipt of Continue Message in Idle state with unassigned DTID
 - 1.3.2 End Message type
 - 1) Receipt of End message in Idle state
 - 1.3.3 Abort Message type
 - 1) Receipt of Abort message in Idle state
- 1.4 Multiple Transaction Encoding
 - 1.4.1 Valid Transaction Encoding
 - 1) New transaction request during transaction establishment
 - 2) New transaction request after transaction establishment
 - 1.4.2 Inopportune Messages
 - 1) Message with unassigned DTID during transaction establishment
 - 2) Message with unassigned DTID after transaction establishment

TEST NUMBER: 1.1.1.1 Sheet: 1 of 1

REFERENCE: 3.3.3.1.1/Q.774

TITLE: Valid function; Unstructured dialogue

SUBTITLE: Tested side sending

PURPOSE: To verify that signalling point A is able to correctly send a Unidirectional message

PRE-TEST CONDITIONS: SP A (TSL) and SP B (TSL) are to be in the idle state

CONFIGURATION: 1 TYPE OF TEST: VAT and CPT TYPE OF SP: SP

EXPECTED MESSAGE SEQUENCE:

SP A (TSL) SP B (TSL)

TR-UNI req.

UNIDIRECTIONAL _____

TEST DESCRIPTION

- 1. Send a Unidirectional message from SP A to SP B.
- 2. CHECK A: WAS THE UNIDIRECTIONAL MESSAGE CORRECTLY SENT FROM SP A?
- 3. CHECK B: WAS THE TSL STATE MACHINE ASSOCIATED WITH THIS TRANSACTION LEFT IN THE IDLE STATE AT SP A?

CHECK TABLE FOR INFORMATION ELEMENTS WITHIN MESSAGES

UNIDIRECTIONAL

Message type tag: 01100001

Message type length: correct number of octets

Component portion tag: 01101100

TEST NUMBER: 1.1.1.2 Sheet: 1 of 1

REFERENCE: 3.3.3.1.2/Q.774

TITLE: Valid function; Unstructured dialogue

SUBTITLE: Tested side receiving

PURPOSE: To verify that signalling point A is able to correctly receive a Unidirectional message

PRE-TEST CONDITIONS: SP A (TSL) and SP B (TSL) are to be in the idle state

CONFIGURATION: 1 TYPE OF TEST: VAT and CPT TYPE OF SP: SP

EXPECTED MESSAGE SEQUENCE:

SP A (TSL) SP B (TSL)

UNIDIRECTIONAL

TR-UNI ind.

TEST DESCRIPTION

- 1. Send a Unidirectional message from SP B to SP A.
- 2. CHECK A: WAS THE UNIDIRECTIONAL MESSAGE CORRECTLY RECEIVED AT SP A?
- 3. CHECK B: WAS THE TSL STATE MACHINE ASSOCIATED WITH THIS TRANSACTION LEFT IN THE IDLE STATE AT SP A?

CHECK TABLE FOR INFORMATION ELEMENTS WITHIN MESSAGES

UNIDIRECTIONAL

Message type tag: 01100001

Message type length: correct number of octets

Component portion tag: 01101100

TEST NUMBER: 1.1.2.1.1 1) Sheet: 1 of 1

REFERENCE: 3.3.3.2.1/Q.774 and 3.3.3.2.3/Q.774

TITLE: Valid function; Structured dialogue

SUBTITLE: Clearing before subsequent Message; Valid clearing from initiating side; Prearranged ending

PURPOSE: To verify that signalling point A is able to correctly send a Begin message and then terminate the

transaction locally by the "prearranged end" method

PRE-TEST CONDITIONS: SP A (TSL) and SP B (TSL) are to be in the idle state

CONFIGURATION: 1 TYPE OF TEST: VAT and CPT TYPE OF SP: SP

EXPECTED MESSAGE SEQUENCE:

SP A (TSL) SP B (TSL)

TR-BEGIN req.

BEGIN _____

TR-END reg.

======>

(Prearranged)

TEST DESCRIPTION

- 1. Send a Begin message from SP A to SP B.
- 2. Before a reply is received from SP B, arrange for a TR-END request primitive (prearranged) to be passed to the TSL at SP A.
- 3. CHECK A: WAS THE BEGIN MESSAGE CORRECTLY SENT FROM SP A?
- 4. CHECK B: VERIFY THAT AN END MESSAGE WAS NOT SENT BY SP A.
- 5. CHECK C: WERE TSL STATE MACHINES ASSOCIATED WITH THIS TRANSACTION LEFT IN THE IDLE STATE AT SP A?

CHECK TABLE FOR INFORMATION ELEMENTS WITHIN MESSAGES

BEGIN

Message type tag: 01100010

Message type length: correct number of octets Originating transaction ID tag: 01001000

Originating transaction ID length: correct number of octets

Originating transaction ID value: OCTET STRING (1-4 octets long)

Component portion tag: 01101100

TEST NUMBER: 1.1.2.1.1 2) Sheet: 1 of 1

REFERENCE: 3.3.3.2.1/Q.774 and 3.3.3.2.4/Q.774

TITLE: Valid function; Structured dialogue

SUBTITLE: Clearing before subsequent Message; Valid clearing from initiating side; Abort by the TR-User

PURPOSE: To verify that signalling point A is able to correctly generate a Begin message and then terminate the

transaction locally by the "abort" method

PRE-TEST CONDITIONS: SP A (TSL) and SP B (TSL) are to be in the idle state

CONFIGURATION: 1 TYPE OF TEST: VAT and CPT TYPE OF SP: SP

EXPECTED MESSAGE SEQUENCE:

SP A (TSL) SP B (TSL)

TR-BEGIN req.

BEGIN ————

TR-U-ABORT req.

TEST DESCRIPTION

- 1. Send a Begin message from SP A to SP B.
- 2. Before a reply is received from SP B, arrange for a TR-U-ABORT request primitive to be passed to the TSL at SP A.
- 3. CHECK A: WAS THE BEGIN MESSAGE CORRECTLY SENT FROM SP A?
- 4. CHECK B: WAS THE TR-U-ABORT REQUEST PURELY LOCAL AT SP A?
- 5. CHECK C: VERIFY THAT NO ABORT MESSAGE WAS SENT FROM SP A.
- 6. CHECK D: WERE TSL STATE MACHINES ASSOCIATED WITH THIS TRANSACTION LEFT IN THE IDLE STATE AT SP A?

CHECK TABLE FOR INFORMATION ELEMENTS WITHIN MESSAGES

BEGIN

Message type tag: 01100010

Message type length: correct number of octets Originating transaction ID tag: 01001000

Originating transaction ID length: correct number of octets

Originating transaction ID value: OCTET STRING (1-4 octets long)

Component portion tag: 01101100

TEST NUMBER: 1.1.2.1.2.1 1) Sheet: 1 of 2

REFERENCE: 3.3.3.2.1/Q.774 and 3.3.3.2.3/Q.774

TITLE: Valid function; Structured dialogue

SUBTITLE: Clearing before subsequent Message; Valid clearing from responding side; IUT Sending; Basic ending

PURPOSE: To verify that signalling point A is able to receive a Begin message and then terminate the transaction by

the "basic end" method

PRE-TEST CONDITIONS: SP A (TSL) and SP B (TSL) are to be in the idle state

CONFIGURATION: 1 TYPE OF TEST: VAT and CPT TYPE OF SP: SP

EXPECTED MESSAGE SEQUENCE:

SP A (TSL) SP B (TSL)

BEGIN

TR-BEGIN ind.

TR-END req.

(Basic)

END —————

TEST DESCRIPTION

- 1. Send a Begin message from SP B to SP A.
- 2. On receipt of BEGIN indication arrange for a TR-END request primitive (basic) to be passed to the TSL at SP A.
- 3. CHECK A: WAS THE BEGIN MESSAGE CORRECTLY RECEIVED AT SP A AND PASSED TO THE TR-USER?
- 4. CHECK B: WAS AN END MESSAGE CORRECTLY SENT BY SP A?
- 5. CHECK C: WAS THE DTID IN THE END MESSAGE THE SAME AS THE OTID IN THE BEGIN MESSAGE?
- 6. CHECK C: WERE TSL STATE MACHINES ASSOCIATED WITH THIS TRANSACTION LEFT IN THE IDLE STATE AT SP A?

TEST NUMBER: 1.1.2.1.2.1 1) Sheet: 2 of 2

CHECK TABLE FOR INFORMATION ELEMENTS WITHIN MESSAGES

BEGIN

Message type tag: 01100010

Message type length: correct number of octets Originating transaction ID tag: 01001000

Originating transaction ID length: correct number of octets

Originating transaction ID value: OCTET STRING (1-4 octets long)

Component portion tag: 01101100

Component portion length: correct number of octets

END

Message type tag: 01100100

Message type length: correct number of octets Destination transaction ID tag: 01001001

Destination transaction ID length: correct number of octets

Destination transaction ID value: OCTET STRING (1-4 octets long)

(OTID value received in BEGIN message)

Component portion tag: 01101100

TEST NUMBER: 1.1.2.1.2.1 2) Sheet: 1 of 1

REFERENCE: 3.3.3.2.1/Q.774 and 3.3.3.2.3/Q.774

TITLE: Valid function; Structured dialogue

SUBTITLE: Clearing before subsequent Message; Valid clearing from responding side; IUT sending; Prearranged

ending

PURPOSE: To verify that the signalling point A is able to receive a Begin message and then terminate the transaction

by the "prearranged end" method

PRE-TEST CONDITIONS: SP A (TSL) and SP B (TSL) are to be in the idle state

CONFIGURATION: 1 TYPE OF TEST: VAT and CPT TYPE OF SP: SP

EXPECTED MESSAGE SEQUENCE:

SP A (TSL) SP B (TSL)

BEGIN

TR-BEGIN ind.

<=======

TR-END req.

(Prearranged)

TEST DESCRIPTION

- 1. Send a Begin message from SP B to SP A.
- 2. On receipt of the BEGIN indication arrange for a TR-END request primitive (prearranged) to be passed to the TSL at SP A.
- 3. CHECK A: WAS THE BEGIN MESSAGE CORRECTLY RECEIVED AT SP A?
- 4. CHECK B: VERIFY THAT AN END MESSAGE WAS NOT SENT BY SP A.
- 5. CHECK C: WERE TSL STATE MACHINES ASSOCIATED WITH THIS TRANSACTION LEFT IN THE IDLE STATE AT SP A?

CHECK TABLE FOR INFORMATION ELEMENTS WITHIN MESSAGES

BEGIN

Message type tag: 01100010

Message type length: correct number of octets Originating transaction ID tag: 01001000

Originating transaction ID length: correct number of octets

Originating transaction ID value: OCTET STRING (1-4 octets long)

Component portion tag: 01101100

TEST NUMBER: 1.1.2.1.2.1 3) Sheet: 1 of 1

REFERENCE: 3.3.3.2.1/Q.774 and 3.3.3.2.4/Q.774

TITLE: Valid function; Structured dialogue

SUBTITLE: Clearing before subsequent Message; Valid clearing from responding side; IUT sending; Abort by the

TR-User

PURPOSE: To verify that the signalling point A is able to receive a Begin message and then terminate the transaction

by the "abort" method

PRE-TEST CONDITIONS: SP A (TSL) and SP B (TSL) are to be in the idle state

CONFIGURATION: 1 TYPE OF TEST: VAT and CPT TYPE OF SP: SP

EXPECTED MESSAGE SEQUENCE:

SP A (TSL) SP B (TSL)

BEGIN

TR-BEGIN ind.

<======

TR-U-ABORT req.

ABORT (U)

TEST DESCRIPTION

1. Send a Begin message from SP B to SP A.

- 2. On receipt of the BEGIN indication arrange for a TR-U-ABORT request primitive to be passed to the TSL at SP A.
- 3. CHECK A: WAS THE BEGIN MESSAGE CORRECTLY RECEIVED AT SP A?
- 4. CHECK B: WAS AN ABORT MESSAGE CORRECTLY SENT BY SP A?
- 5. CHECK C: WAS THE DTID IN THE ABORT MESSAGE THE SAME AS THE OTID IN THE BE GIN MESSAGE?
- 6. CHECK D: WERE TSL STATE MACHINES ASSOCIATED WITH THIS TRANSACTION LEFT IN THE IDLE STATE AT SP A?

CHECK TABLE FOR INFORMATION ELEMENTS WITHIN MESSAGES

BEGIN

Message type tag: 01100010

Message type length: correct number of octets Originating transaction ID tag: 01001000

Originating transaction ID length: correct number of octets

Originating transaction ID value: OCTET STRING (1-4 octets long)

Component portion tag: 01101100

Component portion length: correct number of octets

ABORT (U)

Message type tag: 01100111

Message type length: correct number of octets
Destination transaction ID tag: 01001001

Destination transaction ID length: correct number of octets

Destination transaction ID value: OCTET STRING (1-4 octets long)

(OTID value received in BEGIN message)

User abort information tag: 01101011

User abort information length: correct number of octets

TEST NUMBER: 1.1.2.1.2.2 1) Sheet: 1 of 1

REFERENCE: 3.3.3.2.1/Q.774 and 3.3.3.2.4/Q.774

TITLE: Valid function; Structured dialogue

SUBTITLE: Clearing before subsequent Message; Valid clearing from responding side; IUT receiving; Abort by the

TR-User

PURPOSE: To verify that the signalling point A is able to terminate a transaction on reception of an Abort (U)

message

PRE-TEST CONDITIONS: SP A (TSL) and SP B (TSL) are to be in the idle state

CONFIGURATION: 1 TYPE OF TEST: VAT and CPT TYPE OF SP: SP

EXPECTED MESSAGE SEQUENCE:

SP A (TSL) SP B (TSL)

TR-BEGIN req. ====>

BEGIN —————————

TR-U-ABORT ind.

TEST DESCRIPTION

- 1. Send a Begin message from SP A to SP B.
- 2. Arrange for SP B to send an U-Abort message to SP A.
- 3. CHECK A: WAS THE BEGIN MESSAGE CORRECTLY SENT FROM SP A?
- 4. CHECK B: WAS THE ABORT MESSAGE CORRECTLY RECEIVED AT SP A?
- 5. CHECK C: WERE TSL STATE MACHINES ASSOCIATED WITH THIS TRANSACTION LEFT IN THE IDLE STATE AT SP A?

CHECK TABLE FOR INFORMATION ELEMENTS WITHIN MESSAGES

BEGIN

Message type tag: 01100010

Message type length: correct number of octets Originating transaction ID tag: 01001000

Originating transaction ID length: correct number of octets

Originating transaction ID value: OCTET STRING (1-4 octets long)

Component portion tag: 01101100

Component portion length: correct number of octets

ABORT (U)

Message type tag: 01100111

Message type length: correct number of octets Destination transaction ID tag: 01001001

Destination transaction ID length: correct number of octets

Destination transaction ID value: OCTET STRING (1-4 octets long)

(OTID value received in BEGIN message)

User abort information tag: 01101011

User abort information length: correct number of octets

TEST NUMBER: 1.1.2.1.2.2 2) Sheet: 1 of 1

REFERENCE: 3.3.3.2.1/Q.774 and 3.3.4/Q.774

TITLE: Valid function; Structured dialogue

SUBTITLE: Clearing before subsequent Message; Valid clearing from responding side; IUT receiving; Abort by

transaction sublayer

PURPOSE: To verify that the signalling point A is able to terminate a transaction on reception of an Abort (P)

message

PRE-TEST CONDITIONS: SP A (TSL) and SP B (TSL) are to be in the idle state

CONFIGURATION: 1 TYPE OF TEST: VAT TYPE OF SP: SP

EXPECTED MESSAGE SEQUENCE:

SP A (TSL) SP B (TSL)

TR-BEGIN req. ====>

BEGIN —————————

← ABORT (**P**)

TR-P-ABORT ind.

TEST DESCRIPTION

- 1. Send a Begin message from SP A to SP B.
- 2. Arrange for SP B to send an P-Abort message to SP A.
- 3. CHECK A: WAS THE BEGIN MESSAGE CORRECTLY SENT FROM SP A?
- 4. CHECK B: WAS THE ABORT MESSAGE CORRECTLY RECEIVED AT SP A?
- 5. CHECK C: WERE TSL STATE MACHINES ASSOCIATED WITH THIS TRANSACTION LEFT IN THE IDLE STATE AT SP A?

CHECK TABLE FOR INFORMATION ELEMENTS WITHIN MESSAGES

BEGIN

Message type tag: 01100010

Message type length: correct number of octets Originating transaction ID tag: 01001000

Originating transaction ID length: correct number of octets

Originating transaction ID value: OCTET STRING (1-4 octets long)

Component portion tag: 01101100

Component portion length: correct number of octets

ABORT (P)

Message type tag: 01100111

Message type length: correct number of octets
Destination transaction ID tag: 01001001

Destination transaction ID length: correct number of octets

Destination transaction ID value: OCTET STRING (1-4 octets long)

(OTID value received in BEGIN message)

P-Abort cause tag: 01001010 P-Abort cause length: one octet

P-Abort cause value: INTEGER (between 0 and 4)

TEST NUMBER: 1.1.2.1.2.2 3) Sheet: 1 of 1

REFERENCE: 3.3.3.2.1/Q.774 and 3.3.3.2.3/Q.774

TITLE: Valid function; Structured dialogue

SUBTITLE: Clearing before subsequent Message; Valid clearing from responding side; IUT receiving; Basic ending

PURPOSE: To verify that the signalling point A is able to terminate a transaction on reception of an END message

PRE-TEST CONDITIONS: SP A (TSL) and SP B (TSL) are to be in the idle state

CONFIGURATION: 1 TYPE OF TEST: VAT and CPT TYPE OF SP: SP

EXPECTED MESSAGE SEQUENCE:

SP A (TSL)

SP B (TSL)

TR-BEGIN req.

BEGIN —————

END

TR-END ind.

TEST DESCRIPTION

- 1. Send a Begin message from SP A to SP B.
- 2. Arrange for SP B to send an End message to SP A.
- 3. CHECK A: WAS THE BEGIN MESSAGE CORRECTLY SENT FROM SP A?
- 4. CHECK B: WAS THE ABORT MESSAGE CORRECTLY RECEIVED AT SP A?
- 5. CHECK C: WERE TSL STATE MACHINES ASSOCIATED WITH THIS TRANSACTION LEFT IN THE IDLE STATE AT SP A?

CHECK TABLE FOR INFORMATION ELEMENTS WITHIN MESSAGES

BEGIN

Message type tag: 01100010

Message type length: correct number of octets Originating transaction ID tag: 01001000

Originating transaction ID length: correct number of octets

Originating transaction ID value: OCTET STRING (1-4 octets long)

Component portion tag: 01101100

Component portion length: correct number of octets

END

Message type tag: 01100100

Message type length: correct number of octets Destination transaction ID tag: 01001001

Destination transaction ID length: correct number of octets

Destination transaction ID value: OCTET STRING (1-4 octets long)

(OTID value received in BEGIN message)

Component portion tag: 01101100

TEST NUMBER: 1.1.2.2.1.1 1) Sheet: 1 of 2

REFERENCE: 3.3.3.2.1/Q.774, 3.3.3.2.2/Q.774 and 3.3.3.2.3/Q.774

TITLE: Valid function; Structured dialogue

SUBTITLE: Clearing after continue Message; Valid clearing from initiating side; IUT sending; Basic ending

PURPOSE: To verify that the signalling point A is able to terminate the transaction by the "basic end" method

PRE-TEST CONDITIONS: SP A (TSL) and SP B (TSL) are to be in the idle state. SP B to respond with a Continue

message on receipt of the Begin message

CONFIGURATION: 1 TYPE OF TEST: VAT and CPT TYPE OF SP: SP

EXPECTED MESSAGE SEQUENCE:

SP A (TSL)

SP B (TSL)

TR-BEGIN req.

BEGIN —————

CONTINUE

TR-CONTINUE ind.

TR-END req.

======>

(Basic)

END

TEST DESCRIPTION

- 1. Send a Begin message from SP A to SP B. Arrange for SP B to respond with a Continue message
- 2. On receipt of the CONTINUE indication arrange for a TR-END request primitive (basic) to be passed to the TSL at SP A.
- 3. CHECK A: WAS THE BEGIN MESSAGE CORRECTLY SENT FROM SP A?
- 4. CHECK B: WAS THE CONTINUE MESSAGE CORRECTLY RECEIVED BY THE TSL AT SP A?
- 5. CHECK C: WAS THE END MESSAGE CORRECTLY SENT BY SP A?
- 6. CHECK D: WAS THE DTID IN THE END MESSAGE THE SAME AS THE OTID IN THE CONTINUE MESSAGE?
- 7. CHECK E: WERE TSL STATE MACHINES ASSOCIATED WITH THIS TRANSACTION LEFT IN THE IDLE STATE AT SP A?

TEST NUMBER: 1.1.2.2.1.1 1) Sheet: 2 of 2

CHECK TABLE FOR INFORMATION ELEMENTS WITHIN MESSAGES

BEGIN

Message type tag: 01100010

Message type length: correct number of octets Originating transaction ID tag: 01001000

Originating transaction ID length: correct number of octets

Originating transaction ID value: OCTET STRING (1-4 octets long)

Component portion tag: 01101100

Component portion length: correct number of octets

CONTINUE

Message type tag: 01100101

Message type length: correct number of octets Originating transaction ID tag: 01001000

Originating transaction ID length: correct number of octets

Originating transaction ID value: OCTET STRING (1-4 octets long)

Destination transaction ID tag: 01001001

Destination transaction ID length: correct number of octets

Destination transaction ID value: OCTET STRING (1-4 octets long)

(OTID value received in BEGIN message)

Component portion tag: 01101100

Component portion length: correct number of octets

END

Message type tag: 01100100

Message type length: correct number of octets

Destination transaction ID tag: 01001001

Destination transaction ID length: correct number of octets

Destination transaction ID value: OCTET STRING (1-4 octets long)

(OTID value received in CONTINUE message)

Component portion tag: 01101100

TEST NUMBER: 1.1.2.2.1.1 2) Sheet: 1 of 2 REFERENCE: 3.3.3.2.1/Q.774, 3.3.3.2.2/Q.774 and 3.3.3.2.3/Q.774 TITLE: Valid function; Structured dialogue SUBTITLE: Clearing after continue Message; Valid clearing from initiating side; IUT sending; Prearranged ending PURPOSE: To verify that signalling point A is able to terminate the transaction by the "prearranged end" method PRE-TEST CONDITIONS: SP A (TSL) and SP B (TSL) are to be in the idle state. SP B to respond with a Continue message on receipt of the Begin message CONFIGURATION: 1 TYPE OF TEST: VAT and CPT TYPE OF SP: SP EXPECTED MESSAGE SEQUENCE: SP A (TSL) SP B (TSL) TR-BEGIN req. **BEGIN CONTINUE** TR-CONTINUE ind. TR-END req. =======>

TEST DESCRIPTION

(Prearranged)

- 1. Send a Begin message from SP A to SP B. Arrange for SP B to respond with a Continue message
- 2. On receipt of the CONTINUE indication arrange for a TR-END request primitive (prearranged) to be passed to the TSL at SP A.
- 3. CHECK A: WAS THE BEGIN MESSAGE CORRECTLY SENT FROM SP A?
- 4. CHECK B: WAS THE CONTINUE MESSAGE CORRECTLY RECEIVED AT SP A?
- 5. CHECK C: VERIFY THAT THE TR-END REQUEST PRIMITIVE WAS PURELY LOCAL AND THAT AN END MESSAGE WAS NOT GENERATED AND SENT BY SP A.
- 6. CHECK D: WERE TSL STATE MACHINES ASSOCIATED WITH THIS TRANSACTION LEFT IN THE IDLE STATE AT SP A?

TEST NUMBER: 1.1.2.2.1.1 2) Sheet: 2 of 2

CHECK TABLE FOR INFORMATION ELEMENTS WITHIN MESSAGES

BEGIN

Message type tag: 01100010

Message type length: correct number of octets Originating transaction ID tag: 01001000

Originating transaction ID length: correct number of octets

Originating transaction ID value: OCTET STRING (1-4 octets long)

Component portion tag: 01101100

Component portion length: correct number of octets

CONTINUE

Message type tag: 01100101

Message type length: correct number of octets Originating transaction ID tag: 01001000

Originating transaction ID length: correct number of octets

Originating transaction ID value: OCTET STRING (1-4 octets long)

Destination transaction ID tag: 01001001

Destination transaction ID length: correct number of octets

Destination transaction ID value: OCTET STRING (1-4 octets long)

(OTID value received in BEGIN message)

Component portion tag: 01101100

TEST NUMBER: 1.1.2.2.1.1 3) Sheet: 1 of 2 REFERENCE: 3.3.3.2.1/Q.774, 3.3.3.2.2/Q.774 and 3.3.3.2.4/Q.774 TITLE: Valid function; Structured dialogue SUBTITLE: Clearing after continue Message; Valid clearing from initiating side; IUT sending; Abort by the TR-User PURPOSE: To verify that the signalling point A is able to terminate the transaction by the "abort" method PRE-TEST CONDITIONS: SP A (TSL) and SP B (TSL) are to be in the idle state. SP B to respond with a Continue message on receipt of the Begin message CONFIGURATION: 1 TYPE OF TEST: VAT and CPT TYPE OF SP: SP EXPECTED MESSAGE SEQUENCE: SP A (TSL) SP B (TSL) TR-BEGIN req. **BEGIN CONTINUE** TR-CONTINUE ind. TR-U-ABORT req. ABORT (U) TEST DESCRIPTION 1. Send a Begin message from SP A to SP B. Arrange for SP B to respond with a Continue message 2. On receipt of the CONTINUE indication arrange for a TR-U-ABORT request primitive to be passed to TSL at 3. CHECK A: WAS THE BEGIN MESSAGE CORRECTLY SENT FROM SP A? CHECK B: WAS THE CONTINUE MESSAGE CORRECTLY RECEIVED AT SP A? 4. 5. CHECK C: WAS THE ABORT MESSAGE CORRECTLY SENT BY SP A? CHECK D: WAS THE DTID IN THE ABORT MESSAGE THE SAME AS THE OTID IN THE 6. CONTINUE MESSAGE?

CHECK E: WERE TSL STATE MACHINES ASSOCIATED WITH THIS TRANSACTION LEFT IN THE

IDLE STATE AT SP A?

7.

TEST NUMBER: 1.1.2.2.1.1 3) Sheet: 2 of 2

CHECK TABLE FOR INFORMATION ELEMENTS WITHIN MESSAGES

BEGIN

Message type tag: 01100010

Message type length: correct number of octets Originating transaction ID tag: 01001000

Originating transaction ID length: correct number of octets

Originating transaction ID value: OCTET STRING (1-4 octets long)

Component portion tag: 01101100

Component portion length: correct number of octets

CONTINUE

Message type tag: 01100101

Message type length: correct number of octets Originating transaction ID tag: 01001000

Originating transaction ID length: correct number of octets

Originating transaction ID value: OCTET STRING (1-4 octets long)

Destination transaction ID tag: 01001001

Destination transaction ID length: correct number of octets

Destination transaction ID value: OCTET STRING (1-4 octets long)

(OTID value received in BEGIN message)

Component portion tag: 01101100

Component portion length: correct number of octets

ABORT

Message type tag: 01100111

Message type length: correct number of octets

Destination transaction ID tag: 01001001

Destination transaction ID length: correct number of octets

Destination transaction ID value: OCTET STRING (1-4 octets long)

(OTID value received in CONTINUE message)

User abort information tag: 01101011

User abort information length: correct number of octets

TEST NUMBER: 1.1.2.2.1.2 1) Sheet: 1 of 2 REFERENCE: 3.3.3.2.1.2/Q.774, 3.3.3.2.2/Q.774 and 3.3.3.2.3/Q.774 TITLE: Valid function; Structured dialogue SUBTITLE: Clearing after continue Message; Valid clearing from initiating side; IUT receiving; Basic ending To verify that signalling point A is able to generate a Continue message and then terminate the transaction on reception of an End message PRE-TEST CONDITIONS: SP A (TSL) and SP B (TSL) are to be in the idle state CONFIGURATION: 1 TYPE OF TEST: VAT and CPT TYPE OF SP: SP EXPECTED MESSAGE SEQUENCE: SP A (TSL) SP B (TSL) **BEGIN** TR-BEGIN ind. TR-CONTINUE req. **CONTINUE END** TR-END ind. TEST DESCRIPTION 1. Arrange for SP B to send a Begin message to SP A. 2. Arrange for SP A to respond with a Continue message. Arrange for SP B to respond with an End message. 3. CHECK A: WAS THE BEGIN MESSAGE CORRECTLY RECEIVED AT SP A? 4. 5. CHECK B: WAS THE CONTINUE MESSAGE CORRECTLY SENT FROM SP A? CHECK C: WAS THE END MESSAGE CORRECTLY RECEIVED AT SP A? 6. 7. CHECK D: WERE TSL STATE MACHINES ASSOCIATED WITH THIS TRANSACTION LEFT IN THE IDLE STATE AT SP A?

TEST NUMBER: 1.1.2.2.1.2 1) Sheet: 2 of 2

CHECK TABLE FOR INFORMATION ELEMENTS WITHIN MESSAGES

BEGIN

Message type tag: 01100010

Message type length: correct number of octets Originating transaction ID tag: 01001000

Originating transaction ID length: correct number of octets

Originating transaction ID value: OCTET STRING (1-4 octets long)

Component portion tag: 01101100

Component portion length: correct number of octets

CONTINUE

Message type tag: 01100101

Message type length: correct number of octets Originating transaction ID tag: 01001000

Originating transaction ID length: correct number of octets

Originating transaction ID value: OCTET STRING (1-4 octets long)

Destination transaction ID tag: 01001001

Destination transaction ID length: correct number of octets

Destination transaction ID value: OCTET STRING (1-4 octets long)

(OTID value received in BEGIN message)

Component portion tag: 01101100

Component portion length: correct number of octets

END

Message type tag: 01100100

Message type length: correct number of octets

Destination transaction ID tag: 01001001

Destination transaction ID length: correct number of octets

Destination transaction ID value: OCTET STRING (1-4 octets long)

(OTID value received in CONTINUE message)

Component portion tag: 01101100

TEST NUMBER: 1.1.2.2.1.2 2) Sheet: 1 of 2 REFERENCE: 3.3.3.2.1.2/Q.774 and 3.3.4/Q.774 TITLE: Valid function; Structured dialogue SUBTITLE: Clearing after continue Message; Valid clearing from initiating side; IUT receiving; Abort by the transaction sublayer PURPOSE: To verify that signalling point A is able to generate a Continue message and then terminate the transaction on reception of an Abort message by the peer TSL PRE-TEST CONDITIONS: SP A (TSL) and SP B (TSL) are to be in the idle state TYPE OF TEST: VAT and CPT CONFIGURATION: 1 TYPE OF SP: SP EXPECTED MESSAGE SEQUENCE: SP A (TSL) SP B (TSL) **BEGIN** TR-BEGIN ind. TR-CONTINUE req. **CONTINUE** ABORT (P) TR-P-ABORT ind. TEST DESCRIPTION 1. Arrange for SP B to send a Begin message to SP A. 2. Arrange for SP A to respond with a Continue message. 3. Arrange for SP B to respond with an Abort (P) message. CHECK A: WAS THE BEGIN MESSAGE CORRECTLY RECEIVED AT SP A? 4. 5. CHECK B: WAS THE CONTINUE MESSAGE CORRECTLY SENT FROM SP A? CHECK C: WAS THE ABORT MESSAGE CORRECTLY RECEIVED AT SP A? 6. 7. CHECK D: WERE TSL STATE MACHINES ASSOCIATED WITH THIS TRANSACTION LEFT IN THE IDLE STATE AT SP A?

TEST NUMBER: 1.1.2.2.1.2 2) Sheet: 2 of 2

CHECK TABLE FOR INFORMATION ELEMENTS WITHIN MESSAGES

BEGIN

Message type tag: 01100010

Message type length: correct number of octets Originating transaction ID tag: 01001000

Originating transaction ID length: correct number of octets

Originating transaction ID value: OCTET STRING (1-4 octets long)

Component portion tag: 01101100

Component portion length: correct number of octets

CONTINUE

Message type tag: 01100101

Message type length: correct number of octets Originating transaction ID tag: 01001000

Originating transaction ID length: correct number of octets

Originating transaction ID value: OCTET STRING (1-4 octets long)

Destination transaction ID tag: 01001001

Destination transaction ID length: correct number of octets

Destination transaction ID value: OCTET STRING (1-4 octets long)

(OTID value received in BEGIN message)

Component portion tag: 01101100

Component portion length: correct number of octets

ABORT (P)

Message type tag: 01100111

Message type length: correct number of octets

Destination transaction ID tag: 01001001

Destination transaction ID length: correct number of octets

Destination transaction ID value: OCTET STRING (1-4 octets long)

(OTID value received in CONTINUE message)

P-Abort cause tag: 01001010 P-Abort cause length: one octet P-Abort cause value: INTEGER (0 .. 4) TEST NUMBER: 1.1.2.2.1.2 3) Sheet: 1 of 2 REFERENCE: 3.3.3.2.1.2/Q.774 and 3.3.3.2.4/Q.774 TITLE: Valid function; Structured dialogue SUBTITLE: Clearing after continue Message; Valid clearing from initiating side; IUT receiving; Abort by the TR-User PURPOSE: To verify that signalling point A is able to generate a Continue message and then terminate the transaction on reception of an Abort message by the peer TR-User PRE-TEST CONDITIONS: SP A (TSL) and SP B (TSL) are to be in the idle state TYPE OF TEST: VAT and CPT CONFIGURATION: 1 TYPE OF SP: SP EXPECTED MESSAGE SEQUENCE: SP A (TSL) SP B (TSL) **BEGIN** TR-BEGIN ind. TR-CONTINUE req. **CONTINUE** ABORT (U) TR-U-ABORT ind. TEST DESCRIPTION 1. Arrange for SP B to send a Begin message to SP A. 2. Arrange for SP A to respond with a Continue message. 3. Arrange for SP B to respond with an Abort (U) message. CHECK A: WAS THE BEGIN MESSAGE CORRECTLY RECEIVED AT SP A? 4. 5. CHECK B: WAS THE CONTINUE MESSAGE CORRECTLY SENT FROM SP A? CHECK C: WAS THE ABORT MESSAGE CORRECTLY RECEIVED AT SP A? 6. 7. CHECK D: WERE TSL STATE MACHINES ASSOCIATED WITH THIS TRANSACTION LEFT IN THE IDLE STATE AT SP A?

TEST NUMBER: 1.1.2.2.1.2 3) Sheet: 2 of 2

CHECK TABLE FOR INFORMATION ELEMENTS WITHIN MESSAGES

BEGIN

Message type tag: 01100010

Message type length: correct number of octets Originating transaction ID tag: 01001000

Originating transaction ID length: correct number of octets

Originating transaction ID value: OCTET STRING (1-4 octets long)

Component portion tag: 01101100

Component portion length: correct number of octets

CONTINUE

Message type tag: 01100101

Message type length: correct number of octets Originating transaction ID tag: 01001000

Originating transaction ID length: correct number of octets

Originating transaction ID value: OCTET STRING (1-4 octets long)

Destination transaction ID tag: 01001001

Destination transaction ID length: correct number of octets

Destination transaction ID value: OCTET STRING (1-4 octets long)

(OTID value received in BEGIN message)

Component portion tag: 01101100

Component portion length: correct number of octets

ABORT (U)

Message type tag: 01100111

Message type length: correct number of octets

Destination transaction ID tag: 01001001

Destination transaction ID length: correct number of octets

Destination transaction ID value: OCTET STRING (1-4 octets long)

(OTID value received in CONTINUE message)

User abort information tag: 01101011

User abort information length: correct number of octets

TEST NUMBER: 1.1.2.2.2.1 1) Sheet: 1 of 2 REFERENCE: 3.3.3.2.1/Q.774, 3.3.3.2.2/Q.774 and 3.3.3.2.3/Q.774 TITLE: Valid function; Structured dialogue SUBTITLE: Clearing after continue Message; Valid clearing from responding side; IUT sending; Basic ending To verify that signalling point A is able to generate a Continue message and then terminate the transaction by the "basic end" method PRE-TEST CONDITIONS: SP A (TSL) and SP B (TSL) are to be in the idle state CONFIGURATION: 1 TYPE OF TEST: VAT and CPT TYPE OF SP: SP EXPECTED MESSAGE SEQUENCE: SP A (TSL) SP B (TSL) **BEGIN** TR-BEGIN ind. TR-CONTINUE req. **CONTINUE** TR-END req. (Basic) **END** TEST DESCRIPTION Arrange for SP B to send a Begin message to SP A. 2. Arrange for SP A to respond with a Continue message. 3. Terminate the transaction with an End (Basic) message from SP A. 4. CHECK A: WAS THE BEGIN MESSAGE CORRECTLY RECEIVED AT SP A? 5. CHECK B: WAS THE CONTINUE MESSAGE CORRECTLY SENT BY THE TSL AT SP A? CHECK C: WAS AN END MESSAGE CORRECTLY SENT BY SP A? 6. CHECK D: WAS THE DTID IN THE CONTINUE AND END MESSAGES THE SAME AS THE OTID IN 7. THE BEGIN MESSAGE. 8. CHECK E: WERE TSL STATE MACHINES ASSOCIATED WITH THIS TRANSACTION LEFT IN THE

IDLE STATE AT SP A?

TEST NUMBER: 1.1.2.2.2.1 1) Sheet: 2 of 2

CHECK TABLE FOR INFORMATION ELEMENTS WITHIN MESSAGES

BEGIN

Message type tag: 01100010

Message type length: correct number of octets Originating transaction ID tag: 01001000

Originating transaction ID length: correct number of octets

Originating transaction ID value: OCTET STRING (1-4 octets long)

Component portion tag: 01101100

Component portion length: correct number of octets

CONTINUE

Message type tag: 01100101

Message type length: correct number of octets Originating transaction ID tag: 01001000

Originating transaction ID length: correct number of octets

Originating transaction ID value: OCTET STRING (1-4 octets long)

Destination transaction ID tag: 01001001

Destination transaction ID length: correct number of octets

Destination transaction ID value: OCTET STRING (1-4 octets long)

(OTID value received in BEGIN message)

Component portion tag: 01101100

Component portion length: correct number of octets

END

Message type tag: 01100100

Message type length: correct number of octets

Destination transaction ID tag: 01001001

Destination transaction ID length: correct number of octets

Destination transaction ID value: OCTET STRING (1-4 octets long)

(OTID value received in CONTINUE message)

Component portion tag: 01101100

TEST NUMBER: 1.1.2.2.2.1 2) Sheet: 1 of 2 REFERENCE: 3.3.3.2.1/Q.774, 3.3.3.2.2/Q.774 and 3.3.3.2.3/Q.774 TITLE: Valid function; Structured dialogue SUBTITLE: Clearing after continue Message; Valid clearing from responding side; IUT sending; Prearranged ending To verify that signalling point A is able to generate a Continue message and then terminate the transaction by the "prearranged end" method SP A (TSL) and SP B (TSL) are to be in the idle state PRE-TEST CONDITIONS: CONFIGURATION: 1 TYPE OF TEST: VAT and CPT TYPE OF SP: SP EXPECTED MESSAGE SEQUENCE: SP A (TSL) SP B (TSL) **BEGIN** TR-BEGIN ind. TR-CONTINUE req. **CONTINUE** TR-END req. (Prearranged) **TEST DESCRIPTION** Arrange for SP B to send a Begin message to SP A. 2. Arrange for SP A to respond with a Continue message. Terminate the transaction with a TR-END request primitive (prearranged) from SP A. 3. CHECK A: WAS THE BEGIN MESSAGE CORRECTLY RECEIVED AT SP A? 4. 5. CHECK B: WAS THE CONTINUE MESSAGE CORRECTLY SENT BY THE TSL AT SP A? CHECK C: VERIFY THAT THE TR-END REQUEST PRIMITIVE WAS PURELY LOCAL AND THAT 6. AN END MESSAGE WAS NOT GENERATED AND SENT BY SP A. 7. CHECK D: WAS THE DTID IN THE CONTINUE MESSAGE THE SAME AS THE OTID IN THE BEGIN? CHECK D: WERE TSL STATE MACHINES ASSOCIATED WITH THIS TRANSACTION LEFT IN THE 8.

IDLE STATE AT SP A?

TEST NUMBER: 1.1.2.2.2.1 2) Sheet: 2 of 2

CHECK TABLE FOR INFORMATION ELEMENTS WITHIN MESSAGES

BEGIN

Message type tag: 01100010

Message type length: correct number of octets Originating transaction ID tag: 01001000

Originating transaction ID length: correct number of octets

Originating transaction ID value: OCTET STRING (1-4 octets long)

Component portion tag: 01101100

Component portion length: correct number of octets

CONTINUE

Message type tag: 01100101

Message type length: correct number of octets Originating transaction ID tag: 01001000

Originating transaction ID length: correct number of octets

Originating transaction ID value: OCTET STRING (1-4 octets long)

Destination transaction ID tag: 01001001

Destination transaction ID length: correct number of octets

Destination transaction ID value: OCTET STRING (1-4 octets long)

(OTID value received in BEGIN message)

Component portion tag: 01101100

TEST NUMBER: 1.1.2.2.2.1 3) Sheet: 1 of 2 REFERENCE: 3.3.3.2.1/Q.774, 3.3.3.2.2/Q.774 and 3.3.3.2.4/Q.774 TITLE: Valid function; Structured dialogue SUBTITLE: Clearing after continue Message; Valid clearing from initiating side; IUT sending; Abort by the TR-User To verify that signalling point A is able to generate a Continue message and then terminate the transaction by the "abort" method PRE-TEST CONDITIONS: SP A (TSL) and SP B (TSL) are to be in the idle state TYPE OF TEST: VAT and CPT CONFIGURATION: 1 TYPE OF SP: SP EXPECTED MESSAGE SEQUENCE: SP A (TSL) SP B (TSL) **BEGIN** TR-BEGIN ind. TR-CONTINUE req. **CONTINUE** TR-U-ABORT req. ABORT (U) TEST DESCRIPTION 1. Arrange for a Begin message to be sent from SP B to SP A. 2. Arrange for SP A to respond with a Continue message, then abort the transaction by passing a TR-U-ABORT request primitive to the TSL at SP B. 3. CHECK A: WAS THE BEGIN MESSAGE CORRECTLY RECEIVED AT SP A? CHECK B: WAS THE CONTINUE MESSAGE CORRECTLY SENT FROM SP A? 4. 5. CHECK C: WAS THE ABORT MESSAGE CORRECTLY SENT FROM SP A? CHECK D: WAS THE DTID IN THE CONTINUE AND ABORT MESSAGES THE SAME AS THE OTID 6. IN THE BEGIN MESSAGE? 7. CHECK E: WERE TSL STATE MACHINES ASSOCIATED WITH THIS TRANSACTION LEFT IN THE

IDLE STATE AT SP A?

TEST NUMBER: 1.1.2.2.2.1 3) Sheet: 2 of 2

CHECK TABLE FOR INFORMATION ELEMENTS WITHIN MESSAGES

BEGIN

Message type tag: 01100010

Message type length: correct number of octets Originating transaction ID tag: 01001000

Originating transaction ID length: correct number of octets

Originating transaction ID value: OCTET STRING (1-4 octets long)

Component portion tag: 01101100

Component portion length: correct number of octets

CONTINUE

Message type tag: 01100101

Message type length: correct number of octets Originating transaction ID tag: 01001000

Originating transaction ID length: correct number of octets

Originating transaction ID value: OCTET STRING (1-4 octets long)

Destination transaction ID tag: 01001001

Destination transaction ID length: correct number of octets

Destination transaction ID value: OCTET STRING (1-4 octets long)

(OTID value received in BEGIN message)

Component portion tag: 01101100

Component portion length: correct number of octets

ABORT

Message type tag: 01100111

Message type length: correct number of octets

Destination transaction ID tag: 01001001

Destination transaction ID length: correct number of octets

Destination transaction ID value: OCTET STRING (1-4 octets long)

(OTID value received in CONTINUE message)

User abort information tag: 01101011

User abort information length: correct number of octets

TEST NUMBER: 1.1.2.2.2.2 1) Sheet: 1 of 2 REFERENCE: 3.3.3.2.1/Q.774 and 3.3.3.2.3/Q.774 TITLE: Valid function; Structured dialogue SUBTITLE: Clearing after continue Message; Valid clearing from responding side; IUT receiving; Basic ending PURPOSE: To verify that the signalling point A is able to terminate the transaction on reception of an End message following a Continue message PRE-TEST CONDITIONS: SP A (TSL) and SP B (TSL) are to be in the idle state CONFIGURATION: 1 TYPE OF TEST: VAT and CPT TYPE OF SP: SP EXPECTED MESSAGE SEQUENCE: SP A (TSL) SP B (TSL) TR-BEGIN req. **BEGIN CONTINUE** TR-CONTINUE ind. **END** TR-END ind. TEST DESCRIPTION 1. Arrange for SP A to send a Begin message to SP B. 2. Arrange for SP B to respond with a Continue message. Terminate the transaction with an End (basic) message from SP B. 3. 4. CHECK A: WAS THE BEGIN MESSAGE CORRECTLY SENT FROM SP A? 5. CHECK B: WAS THE CONTINUE MESSAGE CORRECTLY RECEIVED AT SP A? CHECK C: WAS THE END MESSAGE CORRECTLY RECEIVED AT SP A? 6. 7. CHECK D: WERE TSL STATE MACHINES ASSOCIATED WITH THIS TRANSACTION LEFT IN THE IDLE STATE AT SP A?

TEST NUMBER: 1.1.2.2.2.2.1) Sheet: 2 of 2

CHECK TABLE FOR INFORMATION ELEMENTS WITHIN MESSAGES

BEGIN

Message type tag: 01100010

Message type length: correct number of octets Originating transaction ID tag: 01001000

Originating transaction ID length: correct number of octets

Originating transaction ID value: OCTET STRING (1-4 octets long)

Component portion tag: 01101100

Component portion length: correct number of octets

CONTINUE

Message type tag: 01100101

Message type length: correct number of octets Originating transaction ID tag: 01001000

Originating transaction ID length: correct number of octets

Originating transaction ID value: OCTET STRING (1-4 octets long)

Destination transaction ID tag: 01001001

Destination transaction ID length: correct number of octets

Destination transaction ID value: OCTET STRING (1-4 octets long)

(OTID value received in BEGIN message)

Component portion tag: 01101100

Component portion length: correct number of octets

END

Message type tag: 01100100

Message type length: correct number of octets

Destination transaction ID tag: 01001001

Destination transaction ID length: correct number of octets

Destination transaction ID value: OCTET STRING (1-4 octets long)

(OTID value received in BEGIN message)

Component portion tag: 01101100

TEST NUMBER: 1.1.2.2.2.2 2) Sheet: 1 of 2 REFERENCE: 3.3.3.2.1/Q.774 and 3.3.4/Q.774 TITLE: Valid function; Structured dialogue SUBTITLE: Clearing after continue Message; Valid clearing from responding side; IUT receiving; Abort by the transaction sublayer PURPOSE: To verify that the signalling point A is able to terminate the transaction on reception of an Abort (P) message following a Continue message PRE-TEST CONDITIONS: SP A (TSL) and SP B (TSL) are to be in the idle state TYPE OF TEST: VAT CONFIGURATION: 1 TYPE OF SP: SP EXPECTED MESSAGE SEQUENCE: SP A (TSL) SP B (TSL) TR-BEGIN req. **BEGIN CONTINUE** TR-CONTINUE ind. ABORT (P) TR-P-ABORT ind. TEST DESCRIPTION 1. Arrange for SP A to send a Begin message to SP B. 2. Arrange for SP B to respond with a Continue message. 3. Terminate the transaction with an Abort (P) message from SP B. 4. CHECK A: WAS THE BEGIN MESSAGE CORRECTLY SENT FROM SP A? 5. CHECK B: WAS THE CONTINUE MESSAGE CORRECTLY RECEIVED AT SP A? CHECK C: WAS THE ABORT MESSAGE CORRECTLY RECEIVED AT SP A? 6. 7. CHECK D: WERE TSL STATE MACHINES ASSOCIATED WITH THIS TRANSACTION LEFT IN THE IDLE STATE AT SP A?

TEST NUMBER: 1.1.2.2.2.2.2) Sheet: 2 of 2

CHECK TABLE FOR INFORMATION ELEMENTS WITHIN MESSAGES

BEGIN

Message type tag: 01100010

Message type length: correct number of octets Originating transaction ID tag: 01001000

Originating transaction ID length: correct number of octets

Originating transaction ID value: OCTET STRING (1-4 octets long)

Component portion tag: 01101100

Component portion length: correct number of octets

CONTINUE

Message type tag: 01100101

Message type length: correct number of octets Originating transaction ID tag: 01001000

Originating transaction ID length: correct number of octets

Originating transaction ID value: OCTET STRING (1-4 octets long)

Destination transaction ID tag: 01001001

Destination transaction ID length: correct number of octets

Destination transaction ID value: OCTET STRING (1-4 octets long)

(OTID value received in BEGIN message)

Component portion tag: 01101100

Component portion length: correct number of octets

ABORT (P)

Message type tag: 01100111

Message type length: correct number of octets

Destination transaction ID tag: 01001001

Destination transaction ID length: correct number of octets

Destination transaction ID value: OCTET STRING (1-4 octets long)

(OTID value received in BEGIN message)

P-Abort cause tag: 01001010 P-Abort cause length: one octet P-Abort cause value: INTEGER (0 .. 4) TEST NUMBER: 1.1.2.2.2.2 3) Sheet: 1 of 2 REFERENCE: 3.3.3.2.1/Q.774 and 3.3.3.2.4/Q.774 TITLE: Valid function; Structured dialogue SUBTITLE: Clearing after continue Message; Valid clearing from responding side; IUT receiving; Abort by the TR-User PURPOSE: To verify that the signalling point A is able to terminate the transaction on reception of an Abort (U) message following a Continue message PRE-TEST CONDITIONS: SP A (TSL) and SP B (TSL) are to be in the idle state TYPE OF TEST: VAT and CPT CONFIGURATION: 1 TYPE OF SP: SP EXPECTED MESSAGE SEQUENCE: SP A (TSL) SP B (TSL) TR-BEGIN req. **BEGIN CONTINUE** TR-CONTINUE ind. ABORT (U) TR-U-ABORT ind. TEST DESCRIPTION 1. Arrange for SP A to send a Begin message to SP B. 2. Arrange for SP B to respond with a Continue message. 3. Terminate the transaction with an Abort (U) message from SP B. CHECK A: WAS THE BEGIN MESSAGE CORRECTLY SENT FROM SP A? 4. 5. CHECK B: WAS THE CONTINUE MESSAGE CORRECTLY RECEIVED AT SP A? CHECK C: WAS THE ABORT MESSAGE CORRECTLY RECEIVED AT SP A? 6. 7. CHECK D: WERE TSL STATE MACHINES ASSOCIATED WITH THIS TRANSACTION LEFT IN THE IDLE STATE AT SP A?

TEST NUMBER: 1.1.2.2.2.2.3) Sheet: 2 of 2

CHECK TABLE FOR INFORMATION ELEMENTS WITHIN MESSAGES

BEGIN

Message type tag: 01100010

Message type length: correct number of octets Originating transaction ID tag: 01001000

Originating transaction ID length: correct number of octets

Originating transaction ID value: OCTET STRING (1-4 octets long)

Component portion tag: 01101100

Component portion length: correct number of octets

CONTINUE

Message type tag: 01100101

Message type length: correct number of octets Originating transaction ID tag: 01001000

Originating transaction ID length: correct number of octets

Originating transaction ID value: OCTET STRING (1-4 octets long)

Destination transaction ID tag: 01001001

Destination transaction ID length: correct number of octets

Destination transaction ID value: OCTET STRING (1-4 octets long)

(OTID value received in BEGIN message)

Component portion tag: 01101100

Component portion length: correct number of octets

ABORT (U)

Message type tag: 01100111

Message type length: correct number of octets

Destination transaction ID tag: 01001001

Destination transaction ID length: correct number of octets

Destination transaction ID value: OCTET STRING (1-4 octets long)

(OTID value received in BEGIN message)

User abort information tag: 01101011

User abort information length: correct number of octets

TEST NUMBER: 1.1.2.3.1	Sheet: 1 of 2					
REFERENCE: 3.2.1.3/Q.774						
TITLE: Valid function; Structured d	ialogue					
SUBTITLE: Clearing after continue Message (component portion not present); Basic ending IUT sending						
PURPOSE: To verify that SP A is a	ble to accept a Continue message without C	P				
PRE-TEST CONDITIONS: SP A	TSL) and SP B (TSL) are to be in the idle s	tate				
CONFIGURATION: 1	TYPE OF TEST: VAT	TYPE OF SP: SP				
EXPECTED MESSAGE SEQUENCE	E:					
SP A (TSL)		SP B (TSL)				
TR-BEGIN req.						
=====>						
BEGIN						
	\ \ \ \ \ \ \ \ \ \ \ \ \ \ \ \ \ \ \ 	CONTINUE				
TR-CONTINUE ind.						
<==========						
TR-END req.						
>						
END						
TEST DESCRIPTION						
Arrange for SP A to send a Begin message to SP B.						
•	Arrange for SP B to send a Continue message to SP A without CP.					
•	Arrange for SP A to send a Continue message to SP A without CP. Arrange for SP A to send an End message to SP B					
, and the second	CHECK A: WAS THE BEGIN MESSAGE CORRECTLY SENT FROM SP A?					
	CHECK B: WAS THE CONTINUE MESSAGE CORRECTLY RECEIVED AT SP A?					
	CHECK C: WAS THE END MESSAGE CORRECTLY SENT FROM SP A?					
	CHECK D: WAS THE TSL STATE MACHINE LEFT IN THE IDLE STATE AT SP A?					

TEST NUMBER: 1.1.2.3.1 Sheet: 2 of 2

CHECK TABLE FOR INFORMATION ELEMENTS WITHIN MESSAGES

BEGIN

Message type tag: 01100010

Message type length: correct number of octets Originating transaction ID tag: 01001000

Originating transaction ID length: correct number of octets (range 1-4) Originating transaction ID value: OCTET STRING (1-4 octets long)

Component portion tag: 01101100

Component portion length: correct number of octets

CONTINUE

Message type tag: 01100101

Message type length: correct number of octets Originating transaction ID tag: 01001000

Originating transaction ID length: correct number of octets (range 1-4) Originating transaction ID value: OCTET STRING (1-4 octets long)

Destination transaction ID tag: 01001001

Destination transaction ID length: correct number of octets (range 1-4)
Destination transaction ID value: OCTET STRING (1-4 octets long)

(OTID value received in BEGIN message)

END

Message type tag: 01100100

Message type length: correct number of octets Destination transaction ID tag: 01001001

Destination transaction ID length: correct number of octets (range 1-4)
Destination transaction ID value: OCTET STRING (1-4 octets long)

(OTID value received in CONTINUE message)

Component portion tag: 01101100

TEST NUMBER: 1.1.2.3.2	EST NUMBER: 1.1.2.3.2		Sheet: 1 of 2		
REFERENCE: 3.2.1.3/Q.774					
TITLE: Valid function; Structured dialogue					
SUBTITLE: Clearing after continue Message (component portion not present); Basic ending IUT receiving					
PURPOSE: To verify that S	SP A is able to a	ccept a Begin message without CP			
PRE-TEST CONDITIONS:	SP A (TSL) an	nd SP B (TSL) are in the idle state			
CONFIGURATION:	1	TYPE OF TEST: VAT	TYPE OF SP: SP		
EXPECTED MESSAGE SEC	QUENCE:				
SP A (TSL)			SP B (TSL)		
	\leftarrow		BEGIN		
TR-BEGIN ind.					
TR-CONTINUE req.					
==========>					
CONTINUE		· · · · · · · · · · · · · · · · · · ·			
			END		
TR-END ind.	`				
<=====================================					
TEST DESCRIPTION					
1. Arrange for SP B to send a BEGIN message to SP A without CP.					
2. Arrange for SP A to send a CONTINUE messager to SP B.					
3. Arrange for SP B to se	Arrange for SP B to send an END message to SP A without CP.				
4. CHECK A: WAS TH	CHECK A: WAS THE BEGIN MESSAGE CORRECTLY RECEIVED AT SP A?				
5. CHECK B: WAS TH	CHECK B: WAS THE CONTINUE MESSAGE CORRECTLY SENT FROM SP A?				
6. CHECK C: WAS TH	CHECK C: WAS THE END MESSAGE CORRECTLY RECEIVED AT SP A?				
7. CHECK D: WAS TH	CHECK D: WAS THE TSL STATE MACHINE LEFT IN THE IDLE STATE AT SP A?				

TEST NUMBER: 1.1.2.3.2 Sheet: 2 of 2

CHECK TABLE FOR INFORMATION ELEMENTS WITHIN MESSAGES

BEGIN

Message type tag: 01100010

Message type length: correct number of octets Originating transaction ID tag: 01001000

Originating transaction ID length: correct number of octets (range 1-4) Originating transaction ID value: OCTET STRING (1-4 octets long)

CONTINUE

Message type tag: 01100101

Message type length: correct number of octets Originating transaction ID tag: 01001000

Originating transaction ID length: correct number of octets (range 1-4) Originating transaction ID value: OCTET STRING (1-4 octets long)

Destination transaction ID tag: 01001001

Destination transaction ID length: correct number of octets (range 1-4)
Destination transaction ID value: OCTET STRING (1-4 octets long)

(OTID value received in BEGIN message)

END

Message type tag: 01100100

Message type length: correct number of octets
Destination transaction ID tag: 01001001

Destination transaction ID length: correct number of octets (range 1-4)
Destination transaction ID value: OCTET STRING (1-4 octets long)

(OTID value received in CONTINUE message)

TEST	TEST NUMBER: 1.1.2.4.1		Sheet: 1 of 2		
REFE	CRENCE: 3.2.1.3/Q.774				
TITL	E: Valid function; Structured dial	ogue			
SUBT	TITLE: Message exchange after to	ransaction established; IUT initiating			
PURF	POSE: To verify the correct mess	sage flow between SP A and SP B, after t	ransaction established (IUT initiating)		
PRE-	TEST CONDITIONS: SP A (T	SL) and SP B (TSL) are to be in the idle s	state		
	CONFIGURATION: 1	TYPE OF TEST: VAT and CPT	TYPE OF SP: SP		
S 77 =	CCTED MESSAGE SEQUENCE: SP A (TSL) FR-BEGIN req. BEGIN		SP B (TSL)		
7	TR-CONTINUE ind. TR-CONTINUE req.	·	CONTINUE		
(CONTINUE				
	FR-END ind.		END		
TEST	DESCRIPTION				
1. Arrange for SP A to send a Begin message to SP B.					
1	2. Arrange for SP B to send a Continue message to SP A.				
	3. Arrange for SP A to send a Continue message to SP B.				
	4. Arrange for SP B to send an END message to SP A.				
5.					
	6. CHECK B: WAS THE CONTINUE MESSAGE CORRECTLY RECEIVED AT SP A?				
	7. CHECK C: WAS THE CONTINUE MESSAGE CORRECTLY SENT FROM SP A?				
8.					
9.	. CHECK E: WAS THE TSL STATE MACHINE LEFT IN THE IDLE STATE AT SP A?				

TEST NUMBER: 1.1.2.4.1 Sheet: 2 of 2

CHECK TABLE FOR INFORMATION ELEMENTS WITHIN MESSAGES

BEGIN

Message type tag: 01100010

Message type length: correct number of octets Originating transaction ID tag: 01001000

Originating transaction ID length: correct number of octets (range 1-4) Originating transaction ID value: OCTET STRING (1-4 octets long)

Component portion tag: 01101100

Component portion length: correct number of octets

CONTINUE

Message type tag: 01100101

Message type length: correct number of octets Originating transaction ID tag: 01001000

Originating transaction ID length: correct number of octets (range 1-4) Originating transaction ID value: OCTET STRING (1-4 octets long)

Destination transaction ID tag: 01001001

Destination transaction ID length: 0 (invalid length)

Destination transaction ID value: OCTET STRING (1-4 octets long)

(OTID received in BEGIN message)

Component portion tag: 01101100

Component portion length: correct number of octets

CONTINUE

Message type tag: 01100101

Message type length: correct number of octets

Originating transaction ID tag: 01001000

Originating transaction ID length: correct number of octets (range 1-4) Originating transaction ID value: OCTET STRING (1-4 octets long)

Destination transaction ID tag: 01001001

Destination transaction ID length: 0 (invalid length)

Destination transaction ID value: OCTET STRING (1-4 octets long)

(OTID value received in CONTINUE message)

Component portion tag: 01101100

Component portion length: correct number of octets

END

Message type tag: 01100101

Message type length: correct number of octets Destination transaction ID tag: 01001001

Destination transaction ID length: 0 (invalid length)

Destination transaction ID value: OCTET STRING (1-4 octets long)

(OTID value received in BEGIN message)

Component portion tag: 01101100

TEST N	NUMBER: 1.1.2.4.2	Sheet: 1 of 2				
REFERENCE: 3.2.1.3/Q.774						
TITLE: Valid function; Structured dialogue						
SUBTITLE: Message exchange after transaction established; IUT receiving						
PURPO	OSE: To verify the correct message flow between	SP A and SP B, after tr	ansaction established (IUT receiving)			
PRE-TE	EST CONDITIONS: SP A (TSL) and SP B (TSL) are to be in the idle st	rate			
С	CONFIGURATION: 1 TYPE OF TEST	T: VAT and CPT	TYPE OF SP: SP			
EXPEC	TED MESSAGE SEQUENCE:					
SP			SP B (TSL)			
51	A (13L)		` ´			
TR	P-BEGIN ind.		BEGIN			
<==						
TR	?-CONTINUE req. =======>					
CC	ONTINUE ————					
			CONTINUE			
TR	2-CONTINUE ind.		CONTINEE			
<= TR	======================================					
EN	======> ND					
TEST DESCRIPTION						
1. A	1. Arrange for SP B to send a Begin message to SP A.					
	Arrange for SP A to send a Continue message to SP B.					
3. A	Arrange for SP B to send a Continue message to SP A.					
4. A	Arrange for SP A to send an END message to SP B.					
	CHECK A: WAS THE BEGIN MESSAGE CORRECTLY RECEIVED AT SP A?					
	CHECK B: WAS THE CONTINUE MESSAGE CORRECTLY SENT FROM SP A?					
ł	CHECK C: WAS THE CONTINUE MESSAGE CORRECTLY RECEIVED AT SP A?					
	CHECK D: WAS THE END MESSAGE CORRECTLY SENT FROM SP A?					
9.	CHECK E: WAS THE TSL STATE MACHINE LEFT IN THE IDLE STATE AT SP A?					

TEST NUMBER: 1.1.2.4.2 Sheet: 2 of 2

CHECK TABLE FOR INFORMATION ELEMENTS WITHIN MESSAGES

BEGIN

Message type tag: 01100010

Message type length: correct number of octets Originating transaction ID tag: 01001000

Originating transaction ID length: correct number of octets (range 1-4) Originating transaction ID value: OCTET STRING (1-4 octets long)

Component portion tag: 01101100

Component portion length: correct number of octets

CONTINUE

Message type tag: 01100101

Message type length: correct number of octets Originating transaction ID tag: 01001000

Originating transaction ID length: correct number of octets (range 1-4) Originating transaction ID value: OCTET STRING (1-4 octets long)

Destination transaction ID tag: 01001001

Destination transaction ID length: 0 (invalid length)

Destination transaction ID value: OCTET STRING (1-4 octets long)

(OTID value received in BEGIN message)

Component portion tag: 01101100

Component portion length: correct number of octets

CONTINUE

Message type tag: 01100101

Message type length: correct number of octets

Originating transaction ID tag: 01001000

Originating transaction ID length: correct number of octets (range 1-4) Originating transaction ID value: OCTET STRING (1-4 octets long)

Destination transaction ID tag: 01001001

Destination transaction ID length: correct number of octets (range 1-4)
Destination transaction ID value: OCTET STRING (1-4 octets long)

(OTID value received in CONTINUE message)

Component portion tag: 01101100

Component portion length: correct number of octets

END

Message type tag: 01100101

Message type length: correct number of octets Destination transaction ID tag: 01001001

Destination transaction ID length: correct number of octets (range 1-4)
Destination transaction ID value: OCTET STRING (1-4 octets long)

(OTID value received in BEGIN message)

Component portion tag: 01101100

TEST NUMBER: 1.1.2.5.1 Sheet: 1 of 1 REFERENCE: 3.1.2.2.2.2/Q.771 TITLE: Valid function, Structured dialogue SUBTITLE: TC addressing; Register address change PURPOSE: To verify that a correctly reported address change of the peer implementation is registered and used in subsequent messages. PRE-TEST CONDITIONS: SP A (TSL) and SP B (TSL) are to be in the idle state CONFIGURATION: 1 TYPE OF TEST: VAT TYPE OF SP: SP EXPECTED MESSAGE SEQUENCE: SP A (TSL) SP B (TSL) UDT (CLG A, CLD B) **BEGIN** TR-BEGIN ind. TR-CONTINUE req. UDT (CLG B*, CLD A) **CONTINUE** TR-CONTINUE ind. TR-END req UDT (CLG A, CLD B*) **END** TEST DESCRIPTION Arrange for SP A to send a Begin message to SP B. 1. 2. Arrange for SP B to respond with a Continue message in which the calling address has been optimized. 3. Arrange for SP A to respond with an End message. 4. CHECK A: WAS THE CALLED ADDRESS IN THE SCCP MESSAGE HEADER FOR THE END THE SAME AS THE CALLING ADDRESS IN THE SCCP MESSAGE HEADER FOR THE CONTINUE MESSAGE?

TEST NUMBER: 1.1.3.1.1.1 1) Sheet: 1 of 2 REFERENCE: 3.3/Q.774 TITLE: Valid function; Encoding and value variations SUBTITLE: Encoding variations; Length variations; Definite short; Component portion length in definite short form embedded in short form PURPOSE: To verify that signalling point A is able to accept a Begin message whose length is encoded using the definite short form and with a component portion whose length is encoded using the definite short form PRE-TEST CONDITIONS: SP A (TSL) and SP B (TSL) are to be in the idle state TYPE OF TEST: VAT CONFIGURATION: 1 TYPE OF SP: SP EXPECTED MESSAGE SEQUENCE: SP A (TSL) SP B (TSL) **BEGIN** TR-BEGIN ind. TR-END req. (Basic) **END** TEST DESCRIPTION Arrange for SPB to send a Begin message to SPA with lengths encoded as described in the purpose of the test. 1. 2. Arrange for SP A to respond with an End message. 3. CHECK A: WAS THE BEGIN MESSAGE CORRECTLY RECEIVED AT SP A AND PASSED TO THE TR-USER? 4. CHECK B: WAS AN END MESSAGE CORRECTLY SENT BY SP A? CHECK C: WAS THE DTID IN THE END MESSAGE THE SAME AS THE OTID IN THE BEGIN 5. MESSAGE? CHECK D: WERE TSL STATE MACHINES ASSOCIATED WITH THIS TRANSACTION LEFT IN THE 6. IDLE STATE AT SP A?

TEST NUMBER: 1.1.3.1.1.1 1) Sheet: 2 of 2

CHECK TABLE FOR INFORMATION ELEMENTS WITHIN MESSAGES

BEGIN

Message type tag: 01100010

Message type length: correct number of octets coded in definite short form

Originating transaction ID tag: 01001000 Originating transaction ID length: one octet

Originating transaction ID value: OCTET STRING (1 octet)

Component portion tag: 01101100

Component portion length: correct number of octets coded in definite short form

END

Message type tag: 01100100

Message type length: correct number of octets
Destination transaction ID tag: 01001001
Destination transaction ID length: one octet

Destination transaction ID value: OCTET STRING (1 octet)

(OTID value received in BEGIN message)

Component portion tag: 01101100

TEST NUMBER: 1.1.3.1.1.1 2) Sheet: 1 of 2 REFERENCE: 3.3/Q.774 TITLE: Valid function; Encoding and value variations SUBTITLE: Encoding variations; Length variations; Definite short; Component portion length in definite short form embedded in long form PURPOSE: To verify that signalling point A is able to accept a Begin message whose length is encoded using the definite long form and with a component portion whose length is encoded using the definite short form PRE-TEST CONDITIONS: SP A (TSL) and SP B (TSL) are to be in the idle state TYPE OF TEST: VAT CONFIGURATION: 1 TYPE OF SP: SP EXPECTED MESSAGE SEQUENCE: SP A (TSL) SP B (TSL) BEGIN TR-BEGIN ind. TR-END req. (Basic) **END** TEST DESCRIPTION 1. Arrange for SP B to send a Begin message to SP A with lengths encoded as described in the purpose of the test. 2. Arrange for SP A to respond with an End message. 3. CHECK A: WAS THE BEGIN MESSAGE CORRECTLY RECEIVED AT SP A AND PASSED TO THE TR-USER? 4. CHECK B: WAS AN END MESSAGE CORRECTLY SENT BY SP A? 5. CHECK C: WAS THE DTID IN THE END MESSAGE THE SAME AS THE OTID IN THE BE GIN

CHECK D: WERE TSL STATE MACHINES ASSOCIATED WITH THIS TRANSACTION LEFT IN THE

MESSAGE?

IDLE STATE AT SP A?

6.

TEST NUMBER: 1.1.3.1.1.1 2) Sheet: 2 of 2

CHECK TABLE FOR INFORMATION ELEMENTS WITHIN MESSAGES

BEGIN

Message type tag: 01100010

Message type length: correct number of octets coded in definite long form

Originating transaction ID tag: 01001000 Originating transaction ID length: one octet

Originating transaction ID value: OCTET STRING (1 octet)

Component portion tag: 01101100

Component portion length: correct number of octets coded in definite short form

END

Message type tag: 01100100

Message type length: correct number of octets
Destination transaction ID tag: 01001001
Destination transaction ID length: one octet

Destination transaction ID value: OCTET STRING (1 octet)

(OTID value received in BEGIN message)

Component portion tag: 01101100

TEST NUMBER: 1.1.3.1.1.2 1) Sheet: 1 of 2 REFERENCE: 3.3/Q.774 TITLE: Valid function; Encoding and value variations SUBTITLE: Encoding variations; Length variations; Definite long; Component portion length in definite long form embedded in long form PURPOSE: To verify that signalling point A is able to accept a Begin message whose length is encoded using the definite long form and with a component portion whose length is encoded using the definite long form PRE-TEST CONDITIONS: SP A (TSL) and SP B (TSL) are to be in the idle state TYPE OF TEST: VAT CONFIGURATION: 1 TYPE OF SP: SP EXPECTED MESSAGE SEQUENCE: SP A (TSL) SP B (TSL) **BEGIN** TR-BEGIN ind. TR-END req. (Basic) **END** TEST DESCRIPTION 1. Arrange for SP B to send a Begin message to SP A with lengths encoded as described in the purpose of the test. 2. Arrange for SP A to respond with an End message. 3. CHECK A: WAS THE BEGIN MESSAGE CORRECTLY RECEIVED AT SP A AND PASSED TO THE TR-USER? 4. CHECK B: WAS AN END MESSAGE CORRECTLY SENT BY SP A? 5. CHECK C: WAS THE DTID IN THE END MESSAGE THE SAME AS THE OTID IN THE BEGIN

CHECK D: WERE TSL STATE MACHINES ASSOCIATED WITH THIS TRANSACTION LEFT IN THE

MESSAGE?

IDLE STATE AT SP A?

6.

TEST NUMBER: 1.1.3.1.1.2 1) Sheet: 2 of 2

CHECK TABLE FOR INFORMATION ELEMENTS WITHIN MESSAGES

BEGIN

Message type tag: 01100010

Message type length: correct number of octets coded in definite long form

Originating transaction ID tag: 01001000 Originating transaction ID length: one octet

Originating transaction ID value: OCTET STRING (1 octet)

Component portion tag: 01101100

Component portion length: correct number of octets coded in definite long form

END

Message type tag: 01100100

Message type length: correct number of octets

Destination transaction ID tag: 01001001

Destination transaction ID length: one octet

Destination transaction ID value: OCTET STRING (1 octet)

(OTID value received in BEGIN message)

Component portion tag: 01101100

TEST NUMBER: 1.1.3.1.1.3 1) Sheet: 1 of 2 REFERENCE: 3.3/Q.774 TITLE: Valid function; Encoding and value variations SUBTITLE: Encoding variations; Length variations; Indefinite form; Component portion length in indefinite form embedded in indefinite form PURPOSE: To verify that signalling point A is able to accept a Begin message whose length is encoded using the indefinite form and with a component portion whose length is encoded using the indefinite form PRE-TEST CONDITIONS: SP A (TSL) and SP B (TSL) are to be in the idle state TYPE OF TEST: VAT CONFIGURATION: 1 TYPE OF SP: SP EXPECTED MESSAGE SEQUENCE: SP A (TSL) SP B (TSL) BEGIN TR-BEGIN ind. TR-END req. (Basic) **END** TEST DESCRIPTION 1. Arrange for SP B to send a Begin message to SP A with lengths encoded as described in the purpose of the test. 2. Arrange for SP A to respond with an End message. 3. CHECK A: WAS THE BEGIN MESSAGE CORRECTLY RECEIVED AT SP A AND PASSED TO THE TR-USER? 4. CHECK B: WAS AN END MESSAGE CORRECTLY SENT BY SP A? 5. CHECK C: WAS THE DTID IN THE END MESSAGE THE SAME AS THE OTID IN THE BEGIN

CHECK D: WERE TSL STATE MACHINES ASSOCIATED WITH THIS TRANSACTION LEFT IN THE

MESSAGE?

IDLE STATE AT SP A?

6.

TEST NUMBER: 1.1.3.1.1.3 1) Sheet: 2 of 2

CHECK TABLE FOR INFORMATION ELEMENTS WITHIN MESSAGES

BEGIN

Message type tag: 01100010

Message type length: correct number of octets coded in indefinite form

Originating transaction ID tag: 01001000 Originating transaction ID length: one octet

Originating transaction ID value: OCTET STRING (1 octet)

Component portion tag: 01101100

Component portion length: correct number of octets coded in indefinite form

Component contents provided by TC user

EOC Tag: 00000000, Length: 00000000

END

Message type tag: 01100100

Message type length: correct number of octets
Destination transaction ID tag: 01001001
Destination transaction ID length: one octet

Destination transaction ID value: OCTET STRING (1 octet)

(OTID value received in BEGIN message)

Component portion tag: 01101100

TEST NUMBER: 1.1.3.2.1 1) Sheet: 1 of 2 REFERENCE: 5.3/Q.774 TITLE: Valid function; Encoding and value variations SUBTITLE: Value variations; Transaction ID; Length is one octet PURPOSE: To verify that signalling point A is able to deal with correct encoding of OTID information element (1 octet long) PRE-TEST CONDITIONS: SP A (TSL) and SP B (TSL) are to be in the idle state TYPE OF TEST: VAT and CPT CONFIGURATION: 1 TYPE OF SP: SP EXPECTED MESSAGE SEQUENCE: SP A (TSL) SP B (TSL) **BEGIN** TR-BEGIN ind. TR-END req. (Basic) **END** TEST DESCRIPTION 1. Arrange for SP B to send a Begin message to SP A with an OTID 1 octet long. 2. Arrange for SP A to respond with an End message. CHECK A: WAS THE BEGIN MESSAGE CORRECTLY RECEIVED AT SP A AND PASSED TO THE 3. TR-USER? 4. CHECK B: WAS AN END MESSAGE CORRECTLY SENT BY SP A? 5. CHECK C: WAS THE DTID IN THE END MESSAGE THE SAME AS THE OTID IN THE BEGIN MESSAGE? CHECK D: WERE TSL STATE MACHINES ASSOCIATED WITH THIS TRANSACTION LEFT IN THE 6. IDLE STATE AT SP A?

TEST NUMBER: 1.1.3.2.1 1) Sheet: 2 of 2

CHECK TABLE FOR INFORMATION ELEMENTS WITHIN MESSAGES

BEGIN

Message type tag: 01100010

Message type length: correct number of octets Originating transaction ID tag: 01001000 Originating transaction ID length: one octet

Originating transaction ID value: OCTET STRING (1 octet)

Component portion tag: 01101100

Component portion length: correct number of octets

END

Message type tag: 01100100

Message type length: correct number of octets

Destination transaction ID tag: 01001001

Destination transaction ID length: one octet

Destination transaction ID value: OCTET STRING (1 octet)

(OTID value received in BEGIN message)

Component portion tag: 01101100

TEST NUMBER: 1.1.3.2.1 2) Sheet: 1 of 2 REFERENCE: 5.3/Q.774 TITLE: Valid function; Encoding and value variations SUBTITLE: Value variations; Transaction ID; Length is four octets PURPOSE: To verify that signalling point A is able to deal with correct encoding of OTID information element (4 octets long) PRE-TEST CONDITIONS: SP A (TSL) and SP B (TSL) are to be in the idle state TYPE OF TEST: VAT and CPT CONFIGURATION: 1 TYPE OF SP: SP EXPECTED MESSAGE SEQUENCE: SP B (TSL) SP A (TSL) **BEGIN** TR-BEGIN ind. TR-END req. (Basic) **END** TEST DESCRIPTION 1. Arrange for SP B to send a Begin message to SP A with an OTID four octets long. 2. Arrange for SP A to respond with an End message. CHECK A: WAS THE BEGIN MESSAGE CORRECTLY RECEIVED AT SP A AND PASSED TO THE 3. TR-USER? 4. CHECK B: WAS AN END MESSAGE CORRECTLY SENT BY SP A? 5. CHECK C: WAS THE DTID IN THE END MESSAGE THE SAME AS THE OTID IN THE BEGIN MESSAGE? CHECK D: WERE TSL STATE MACHINES ASSOCIATED WITH THIS TRANSACTION LEFT IN THE 6. IDLE STATE AT SP A?

TEST NUMBER: 1.1.3.2.1 2) Sheet: 2 of 2

CHECK TABLE FOR INFORMATION ELEMENTS WITHIN MESSAGES

BEGIN

Message type tag: 01100010

Message type length: correct number of octets Originating transaction ID tag: 01001000 Originating transaction ID length: four octets

Originating transaction ID value: OCTET STRING (4 octets)

Component portion tag: 01101100

Component portion length: correct number of octets

END

Message type tag: 01100100

Message type length: correct number of octets

Destination transaction ID tag: 01001001

Destination transaction ID length: four octets

Destination transaction ID value: OCTET STRING (4 octets)

(OTID value received in BEGIN message)

Component portion tag: 01101100

TEST NUMBER: 1.2.1.1 1) Sheet: 1 of 1

REFERENCE: 3.3.4/Q.774

TITLE: Syntactically invalid behaviour; Invalid values for information elements

SUBTITLE: Begin message type; OTID length = 0

PURPOSE: To verify that on receipt of a corrupted Begin message, signalling point A is able to discard the message

PRE-TEST CONDITIONS: SP A (TSL) and SP B (TSL) are to be in the idle state. Arrange the data at SP B such

that the Begin message contains an OTID length of $\boldsymbol{0}$

CONFIGURATION: 1 TYPE OF TEST: VAT TYPE OF SP: SP

EXPECTED MESSAGE SEQUENCE:

SP A (TSL) SP B (TSL)

TEST DESCRIPTION

- 1. Arrange for SP B to send the corrupted Begin message to SP A, with an OTID length of 0.
- 2. CHECK A: THAT THE USER WAS NOT INFORMED OF THE BEGIN MESSAGE.
- 3. CHECK B: WERE NO MESSAGES SENT FROM SP A?
- 4. CHECK C: WERE TSL STATE MACHINES ASSOCIATED WITH THIS TRANSACTION LEFT IN THE IDLE STATE AT SP A?

CHECK TABLE FOR INFORMATION ELEMENTS WITHIN MESSAGES

BEGIN

Message type tag: 01100010

Message type length: correct number of octets Originating transaction ID tag: 01001000 Originating transaction ID length: 0 Originating transaction ID value: not present

Component portion tag: 01101100

TEST NUMBER: 1.2.1.1 2) Sheet: 1 of 1

REFERENCE: 3.3.4/Q.774

TITLE: Syntactically invalid behaviour; Invalid values for information elements

SUBTITLE: Begin message type; OTID length > four octets

PURPOSE: To verify that signalling point A is able to deal with invalid encoding of OTID information element

PRE-TEST CONDITIONS: SP A (TSL) and SP B (TSL) are to be in the idle state. Arrange the data at SP B such

that the Begin message contains an OTID length of > four octets

CONFIGURATION: 1 TYPE OF TEST: VAT TYPE OF SP: SP

EXPECTED MESSAGE SEQUENCE:

SP A (TSL) SP B (TSL)

TEST DESCRIPTION

- 1. Arrange for SP B to send the corrupted Begin message to SP A, with an OTID five octets long.
- 2. CHECK A: WAS THE BEGIN MESSAGE CORRECTLY RECEIVED AT SP A?
- 3. CHECK B: VERIFY THAT THE TR-USER AT SP A WAS NOT INFORMED OF THIS EVENT.
- 4. CHECK C: VERIFY THAT NO MESSAGES WERE GENERATED BY SP A IN RESPONSE TO THE BEGIN MESSAGE.
- 5. CHECK D: WERE ALL TSL STATE MACHINES ASSOCIATED WITH THIS TRANSACTION LEFT IN THE IDLE STATE AT SP A?

CHECK TABLE FOR INFORMATION ELEMENTS WITHIN MESSAGES

BEGIN

Message type tag: 01100010

Message type length: correct number of octets Originating transaction ID tag: 01001000 Originating transaction ID length: five octets

Originating transaction ID value: OCTET STRING (5 octets long)

Component portion tag: 01101100

TEST NUMBER: 1.2.1.2 1) Sheet: 1 of 2 REFERENCE: 3.3.4/Q.774 TITLE: Syntactically invalid behaviour; Invalid values for information elements SUBTITLE: First continue Message; DTID length = 0 PURPOSE: To verify that on receipt of a corrupted Continue message, with DTID length = 0, SP A is able to discard the message or abort the transaction correctly PRE-TEST CONDITIONS: SP A (TSL) and SP B (TSL) are to be in the idle state. Arrange the data at SP B such that the first Continue message contains a DTID of length = 0TYPE OF TEST: VAT CONFIGURATION: 1 TYPE OF SP: SP EXPECTED MESSAGE SEQUENCE: SP A (TSL) SP B (TSL) TR-BEGIN req. **BEGIN CONTINUE** Detect syntax error **ABORT** (P) (see Note) NOTE – If the Abort is not sent, this may be valid behaviour depending on the implementation. TEST DESCRIPTION 1. Arrange for SP A to send a Begin message to SP B. 2. Arrange for SP B to send the corrupted Continue message. 3. CHECK A: WAS THE BEGIN MESSAGE CORRECTLY SENT FROM SP A? CHECK B: VERIFY THAT THE TR-USER AT SP A WAS NOT INFORMED OF THE CONTINUE 4. MESSAGE AT SP A. 5. CHECK C: WERE THE TSL STATE MACHINES ASSOCIATED WITH THIS TRANSACTION PRIOR TO THE CONTINUE MESSAGE LEFT IN INITIATION SENT STATE? CHECK D: IF AN ABORT MESSAGE WAS SENT, WAS IT SENT CORRECTLY FROM SP A WITH 6.

CORRECT DTID AND P-ABORT CAUSE VALUE?

TEST NUMBER: 1.2.1.2 1) Sheet: 2 of 2

CHECK TABLE FOR INFORMATION ELEMENTS WITHIN MESSAGES

BEGIN

Message type tag: 01100010

Message type length: correct number of octets Originating transaction ID tag: 01001000

Originating transaction ID length: correct number of octets

Originating transaction ID value: OCTET STRING (1-4 octets long)

Component portion tag: 01101100

Component portion length: correct number of octets

CONTINUE

Message type tag: 01100101

Message type length: correct number of octets Originating transaction ID tag: 01001000

Originating transaction ID length: correct number of octets

Originating transaction ID value: OCTET STRING (1-4 octets long)

Component portion tag: 01101100

Component portion length: correct number of octets

ABORT (P)

Message type tag: 01100111

Message type length: correct number of octets Destination transaction ID tag: 01001001

Destination transaction ID length: correct number of octets

Destination transaction ID value: OCTET STRING (1-4 octets long)

(OTID value received in CONTINUE message)

P-Abort cause tag: 01001010

P-Abort cause length: correct number of octets P-Abort cause value: incorrect transaction portion TEST NUMBER: 1.2.1.3 1) Sheet: 1 of 2 **REFERENCE: 3.3.4/Q.774** TITLE: Syntactically invalid behaviour; Invalid values for information elements SUBTITLE: Subsequent continue Message; Component portion length incorrect To verify that on receipt of a corrupted Continue message with OTID derivable and DTID derivable and assigned, after transaction establishment, SP A is able to abort the transaction PRE-TEST CONDITIONS: SP A (TSL) and SP B (TSL) are to be in the idle state TYPE OF TEST: VAT CONFIGURATION: 1 TYPE OF SP: SP EXPECTED MESSAGE SEQUENCE: SP A (TSL) SP B (TSL) TR-BEGIN req. **BEGIN CONTINUE** TR-CONTINUE ind. Detect error **CONTINUE ABORT** (P) (see Note) TR-P-ABORT ind. NOTE – If the Abort is not sent, this may be valid behaviour depending on the implementation. **TEST DESCRIPTION** 1. Send a Begin message from SP A to SP B. Arrange for SPB to send a correct Continue message to SPA. 2. 3. Arrange for SP B to send a corrupted Continue message to SP A (incorrect CP length). 4. CHECK A: WAS THE BEGIN MESSAGE CORRECTLY SENT FROM SP A? 5. CHECK B: WAS THE CONTINUE MESSAGE CORRECTLY RECEIVED AT SP A? CHECK C: IF AN ABORT MESSAGE WAS SENT, WAS IT SENT CORRECTLY FROM SP A WITH 6. CORRECT DTID AND P-ABORT CAUSE VALUE? 7. CHECK D: IF THE ABORT WAS SENT, WERE TSL STATE MACHINES ASSOCIATED WITH THIS TRANSACTION LEFT IN THE IDLE STATE AT SP A?

TEST NUMBER: 1.2.1.3 1) Sheet: 2 of 2

CHECK TABLE FOR INFORMATION ELEMENTS WITHIN MESSAGES

BEGIN

Message type tag: 01100010

Message type length: correct number of octets Originating transaction ID tag: 01001000

Originating transaction ID length: correct number of octets

Originating transaction ID value: OCTET STRING (1-4 octets long)

Component portion tag: 01101100

Component portion length: correct number of octets

CONTINUE (1st)

Message type tag: 01100101

Message type length: correct number of octets

Originating transaction ID tag: 01001000

Originating transaction ID length: correct number of octets

Originating transaction ID value: OCTET STRING (1-4 octets long)

Destination transaction ID tag: 01001001

Destination transaction ID length: correct number of octets

Destination transaction ID value: OCTET STRING (1-4 octets long)

(OTID value received in BEGIN message)

Component portion tag: 01101100

Component portion length: correct number of octets

CONTINUE (2nd)

Message type tag: 01100101

Message type length: correct number of octets

Originating transaction ID tag: 01001000

Originating transaction ID length: correct number of octets

Originating transaction ID value: OCTET STRING (1-4 octets long)

Destination transaction ID tag: 01001001

Destination transaction ID length: correct number of octets

Destination transaction ID value: OCTET STRING (1-4 octets long)

(OTID value received in BEGIN message)

Component portion tag: 01101100

Component portion length: correct number of octets

ABORT (P)

Message type tag: 01100111

Message type length: correct number of octets Destination transaction ID tag: 01001001

Destination transaction ID length: correct number of octets

Destination transaction ID value: OCTET STRING (1-4 octets long)

(OTID value received in CONTINUE message)

P-Abort cause tag: 01001010

P-Abort cause length: correct number of octets

P-Abort cause value: badly formatted transaction portion 00000010

TEST NUMBER: 1.2.1.4 1) Sheet: 1 of 1

REFERENCE: 3.3.4/Q.774

TITLE: Syntactically invalid behaviour; Invalid values for information elements

SUBTITLE: End message; DTID length > four octets

PURPOSE: To verify that on receipt of a corrupted End message, SP A is able to discard the message

PRE-TEST CONDITIONS: SP A (TSL) and SP B (TSL) are to be in the idle state. Arrange the data at SP B such

that the End message DTID length > four octets

CONFIGURATION: 1 TYPE OF TEST: VAT TYPE OF SP: SP

EXPECTED MESSAGE SEQUENCE:

SP A (TSL) SP B (TSL)

TR-BEGIN req.

BEGIN —————

Detect error
END

TEST DESCRIPTION

1. Arrange for SP A to Send a Begin message to SP B.

- 2. Arrange for SP B to send a corrupted End message to SP A (invalid DTID length).
- 3. CHECK A: WAS THE BEGIN MESSAGE CORRECTLY SENT FROM SP A?
- 4. CHECK B: VERIFY THAT THE TR-USER WAS NOT INFORMED OF THE END MESSAGE.
- 5. CHECK C: WERE TSL STATE MACHINES ASSOCIATED WITH THIS TRANSACTION PRIOR TO THE END MESSAGE, LEFT IN THE INITIATION SENT STATE?

CHECK TABLE FOR INFORMATION ELEMENTS WITHIN MESSAGES

BEGIN

Message type tag: 01100010

Message type length: correct number of octets Originating transaction ID tag: 01001000

Originating transaction ID length: correct number of octets

Originating transaction ID value: OCTET STRING (1-4 octets long)

Component portion tag: 01101100

Component portion length: correct number of octets

END

Message type tag: 01100100

Message type length: correct number of octets Destination transaction ID tag: 01001001

Destination transaction ID length: 00000101 (Invalid length)
Destination transaction ID value: OCTET STRING (5 octets long)

(OTID value received in BEGIN message)

Component portion tag: 01101100

Component portion length: correct number of octets

TEST NUMBER: 1.2.1.5 1) Sheet: 1 of 2 REFERENCE: 3.3.4/Q.774 TITLE: Syntactically invalid behaviour; Invalid values for information elements SUBTITLE: Abort message; Invalid P-Abort cause value PURPOSE: To verify that signalling point A is able to deal with incorrect encoding of P-Abort cause information element (illegal value) PRE-TEST CONDITIONS: SP A (TSL) and SP B (TSL) are to be in the idle state. Arrange the data at SP B such that an Abort message with a DTID that is derivable and assigned, contains a syntax error and is sent to SP A in response to the Begin message TYPE OF TEST: VAT CONFIGURATION: 1 TYPE OF SP: SP EXPECTED MESSAGE SEQUENCE: SP A (TSL) SP B (TSL) TR-BEGIN req. **BEGIN** Detect syntax error ABORT (P) TR-P-ABORT ind. NOTE – The sending of the TR-Abort ind. is implementation dependent. TEST DESCRIPTION Arrange for SP A to send a Begin message to SP B and for SP B to respond with the corrupted Abort message. (Illegal P-Abort cause value). 2. CHECK A: WAS THE BEGIN MESSAGE CORRECTLY SENT FROM SP A? 3. CHECK B: VERIFY THAT NO MESSAGES ARE GENERATED BY SP A IN RESPONSE TO THE CORRUPTED ABORT MESSAGE.

CHECK C: IF THE TR-ABORT IND. WAS SENT, WERE TSL STATE MACHINES ASSOCIATED WITH

THIS TRANSACTION LEFT IN THE IDLE STATE AT SP A?

4.

TEST NUMBER: 1.2.1.5 1) Sheet: 2 of 2

CHECK TABLE FOR INFORMATION ELEMENTS WITHIN MESSAGES

BEGIN

Message type tag: 01100010

Message type length: correct number of octets Originating transaction ID tag: 01001000

Originating transaction ID length: correct number of octets

Originating transaction ID value: OCTET STRING (1-4 octets long)

Component portion tag: 01101100

Component portion length: correct number of octets

ABORT (P)

Message type tag: 01100111

Message type length: correct number of octets Destination transaction ID tag: 01001001

Destination transaction ID length: correct number of octets

Destination transaction ID value: OCTET STRING (1-4 octets long)

(OTID value received in BEGIN message)

P-Abort cause tag: 01001010

P-Abort cause length: correct number of octets

P-Abort cause value: INTEGER (5 – Illegal value for this field)

TEST NUMBER: 1.2.1.5 2) Sheet: 1 of 2 REFERENCE: 3.3.4/Q.774 TITLE: Syntactically invalid behaviour; Invalid values for information elements SUBTITLE: Abort message; P-Abort cause length incorrect PURPOSE: To verify that on receipt of a corrupted Abort message with incorrect cause length, signalling point A is able to discard the message and advise the local user PRE-TEST CONDITIONS: SP A (TSL) and SP B (TSL) are to be in the idle state. Arrange the data at SP B such that an Abort message with a DTID that is derivable and assigned, contains a syntax error and is sent to SP A in response to the Begin message TYPE OF TEST: VAT CONFIGURATION: 1 TYPE OF SP: SP EXPECTED MESSAGE SEQUENCE: SP A (TSL) SP B (TSL) TR-BEGIN req. **BEGIN** Detect syntax error ABORT (P) TR-P-ABORT ind. NOTE – The sending of the TR-Abort ind. is implementation dependent. **TEST DESCRIPTION** Arrange for SP A to send a Begin message to SP B and for SP B to respond with the corrupted Abort message. (Corrupted P-Abort cause length). 2. CHECK A: WAS THE BEGIN MESSAGE CORRECTLY SENT FROM SP A? 3. CHECK B: VERIFY THAT NO MESSAGES ARE GENERATED BY SP A IN RESPONSE TO THE CORRUPTED ABORT MESSAGE. 4. CHECK C: IF THE TR-ABORT IND. WAS SENT, WERE TSL STATE MACHINES ASSOCIATED WITH

THIS TRANSACTION LEFT IN THE IDLE STATE AT SP A?

TEST NUMBER: 1.2.1.5 2) Sheet: 2 of 2

CHECK TABLE FOR INFORMATION ELEMENTS WITHIN MESSAGES

BEGIN

Message type tag: 01100010

Message type length: correct number of octets Originating transaction ID tag: 01001000

Originating transaction ID length: correct number of octets

Originating transaction ID value: OCTET STRING (1-4 octets long)

Component portion tag: 01101100

Component portion length: correct number of octets

ABORT (P)

Message type tag: 01100111

Message type length: correct number of octets Destination transaction ID tag: 01001001

Destination transaction ID length: correct number of octets

Destination transaction ID value: OCTET STRING (1-4 octets long)

(OTID value received in BEGIN message)

P-Abort cause tag: 01001010

P-Abort cause length: correct number of octets (i.e. not one)

P-Abort cause value: INTEGER (0..4)

TEST NUMBER: 1.2.2.1 1) Sheet: 1 of 1

REFERENCE: 3.3.4/Q.774

TITLE: Syntactically invalid behaviour; Invalid structure

SUBTITLE: Unidirectional Message type; Unknown information element present

PURPOSE: To verify that on receipt of a corrupted Unidirectional message, signalling point A is able to discard the

message

PRE-TEST CONDITIONS: SP A (TSL) and SP B (TSL) are to be in the idle state. Arrange the data at SP B such

that an Unidirectional message contains a syntax error and is sent to SP A

CONFIGURATION: 1 TYPE OF TEST: VAT TYPE OF SP: SP

EXPECTED MESSAGE SEQUENCE:

SP A (TSL)

SP B (TSL)

TEST DESCRIPTION

1. Arrange for SP B to send the corrupted Unidirectional message to SP A.

2. CHECK A: VERIFY THAT THE TR-USER WAS NOT INFORMED OF THE UNID IRECTIONAL MESSAGE AT SP A.

3. CHECK B: VERIFY THAT NO MESSAGES WERE GENERATED IN RESPONSE TO THE UNIDIRECTIONAL MESSAGE.

4. CHECK C: WERE TSL STATE MACHINES ASSOCIATED WITH THIS TRANSACTION LEFT IN THE IDLE STATE AT SP A?

CHECK TABLE FOR INFORMATION ELEMENTS WITHIN MESSAGES

UNIDIRECTIONAL

Message type tag: 01100001

Message type length: correct number of octets

Component portion missing

TEST NUMBER: 1.2.2.2 1) Sheet: 1 of 1

REFERENCE: 3.3.4/Q.774

TITLE: Syntactically invalid behaviour; Invalid structure

SUBTITLE: Begin Message type; OTID absent

PURPOSE: To verify that on receipt of a corrupted Begin message; signalling point A is able to discard the message

PRE-TEST CONDITIONS: SP A (TSL) and SP B (TSL) are to be in the idle state. Arrange the data at SP B such that the Begin message contains a syntax error and the OTID is not derivable

CONFIGURATION: 1 TYPE OF TEST: VAT TYPE OF SP: SP

EXPECTED MESSAGE SEQUENCE:

SP A (TSL)

TEST DESCRIPTION

1. Arrange for SP B to send the corrupted Begin message to SP A, with OTID not present.

2. CHECK A: VERIFY THAT THE TR-USER WAS NOT INFORMED OF THIS EVENT AT SP A.

3. CHECK B: VERIFY THAT NO MESSAGES WERE GENERATED IN RESPONSE TO THE THE CORRUPTED BEGIN MESSAGE.

4. CHECK C: WERE TSL STATE MACHINES ASSOCIATED WITH THIS TRANSACTION LEFT IN THE IDLE STATE AT SP A?

CHECK TABLE FOR INFORMATION ELEMENTS WITHIN MESSAGES

BEGIN

Message type tag: 01100010

Message type length: correct number of octets

OTID absent

TEST NUMBER: 1.2.2.2 2) Sheet: 1 of 2 REFERENCE: 3.3.4/Q.774 TITLE: Syntactically invalid behaviour; Invalid structure SUBTITLE: Begin Message type; Unknown information element present To verify that on receipt of a corrupted Begin message, with an invalid information element, signalling point A is able to discard the message and generate an Abort message PRE-TEST CONDITIONS: SP A (TSL) and SP B (TSL) are to be in the idle state. Arrange the data at SP B such that the Begin message contains a syntax error TYPE OF TEST: VAT CONFIGURATION: 1 TYPE OF SP: SP EXPECTED MESSAGE SEQUENCE: SP A (TSL) SP B (TSL) Detect syntax error **BEGIN** ABORT (P) NOTE – If the Abort is not sent, this may be valid behavior depending on the implementation. TEST DESCRIPTION Arrange for SP B to send the corrupted Begin message to SP A, with an invalid information element after the OTID. 2. CHECK A: IF AN ABORT MESSAGE WAS SENT, WAS IT SENT CORRECTLY FROM SP A WITH CORRECT DTID AND CORRECT P-ABORT CAUSE VALUE? CHECK B: WERE TSL STATE MACHINES ASSOCIATED WITH THIS TRANSACTION LEFT IN THE 3. IDLE STATE AT SP A?

TEST NUMBER: 1.2.2.2 2) Sheet: 2 of 2

CHECK TABLE FOR INFORMATION ELEMENTS WITHIN MESSAGES

BEGIN

Message type tag: 01100010

Message type length: correct number of octets Originating transaction ID tag: 01001000

Originating transaction ID length: correct number of octets

Originating transaction ID value: OCTET STRING (1-4 octets long)

Information element tag: unknown (eg. 01101101)
Information element length: correct number of octets
Information element value: OCTET STRING

ABORT (P)

Message type tag: 01100111

Message type length: correct number of octets Destination transaction ID tag: 01001001

Destination transaction ID length: correct number of octets

Destination transaction ID value: OCTET STRING (1-4 octets long)

(OTID value received in BEGIN message)

P-Abort cause tag: 01001010

P-Abort cause length: correct number of octets

TEST NUMBER: 1.2.2.3 1) Sheet: 1 of 2 REFERENCE: 3.3.4/Q.774 TITLE: Syntactically invalid behaviour; Invalid structure SUBTITLE: First Continue Message; OTID absent PURPOSE: To verify that on receipt of a corrupted Continue message, signalling point A is able to discard the message PRE-TEST CONDITIONS: SP A (TSL) and SP B (TSL) are to be in the idle state. SP B to respond with a Continue message on receipt of the Begin message. Arrange the data at SP B such that the Continue message contains a syntax error and the OTID is not derivable TYPE OF TEST: VAT TYPE OF SP: SP CONFIGURATION: 1 EXPECTED MESSAGE SEQUENCE: SP A (TSL) SP B (TSL) TR-BEGIN req. **BEGIN CONTINUE** Detect syntax error TEST DESCRIPTION Arrange for SP A to send a Begin message to SP B. 2. Arrange for SP B to send the corrupted Continue message (OTID not derivable) to SP A. 3. CHECK A: WAS THE BEGIN MESSAGE CORRECTLY SENT FROM SP A? CHECK B: VERIFY THAT THE TR-USER WAS NOT INFORMED OF THE CONTINUE MESSAGE AT 4. SPA. CHECK C: VERIFY THAT NO MESSAGES WERE GENERATED BY SP A IN RESPONSE TO THE 5. CORRUPTED CONTINUE MESSAGE? CHECK D: WERE TSL STATE MACHINES ASSOCIATED WITH THE TRANSACTION, PRIOR TO 6.

THE CONTINUE MESSAGE, LEFT IN THE INITIATION SENT STATE AT SP A?

TEST NUMBER: 1.2.2.3 1) Sheet: 2 of 2

CHECK TABLE FOR INFORMATION ELEMENTS WITHIN MESSAGES

BEGIN

Message type tag: 01100010

Message type length: correct number of octets Originating transaction ID tag: 01001000

Originating transaction ID length: correct number of octets

Originating transaction ID value: OCTET STRING (1-4 octets long)

Component portion tag: 01101100

Component portion length: correct number of octets

CONTINUE

Message type tag: 01100101

Message type length: correct number of octets

OTID absent

Destination transaction ID tag: 01001001

Destination transaction ID length: correct number of octets

Destination transaction ID value: OCTET STRING (1-4 octets long)

(OTID value received in BEGIN message)

Component portion tag: 01101100

Component portion length: correct number of octets

TEST NUMBER: 1.2.2.3 2) Sheet: 1 of 2 REFERENCE: 3.3.4/Q.774 TITLE: Syntactically invalid behaviour; Invalid structure SUBTITLE: First Continue Message; DTID absent PURPOSE: To verify that on receipt of a corrupted Continue message containing no DTID, signalling point A is able to discard the message or abort the transaction PRE-TEST CONDITIONS: SP A (TSL) and SP B (TSL) are to be in the idle state. SP B to respond with a Continue message on receipt of the Begin message. Arrange the data at SP B such that the Continue message contains no DTID TYPE OF TEST: VAT CONFIGURATION: 1 TYPE OF SP: SP EXPECTED MESSAGE SEQUENCE: SP A (TSL) SP B (TSL) TR-BEGIN req. **BEGIN CONTINUE** Detect syntax error (DTID absent) ABORT (P) NOTE – If the Abort is not sent, this may be valid behaviour depending on the implementation. TEST DESCRIPTION Arrange for SP A to send a Begin message to SP B. 2. Arrange for SP B to send the corrupted Continue message (DTID absent). CHECK A: WAS THE BEGIN MESSAGE CORRECTLY SENT FROM SP A? 3. CHECK B: VERIFY THAT THE TR-USER WAS NOT INFORMED OF THE CONTINUE MESSAGE AT 4. SPA. 5. CHECK C: WERE THE TSL STATE MACHINES ASSOCIATED WITH THE TRANSACTION, PRIOR TO THE CONTINUE MESSAGE, LEFT IN THE INITIATION SENT STATE? CHECK D: IF AN ABORT MESSAGE WAS SENT, WAS IT SENT CORRECTLY FROM SP A WITH 6. CORRECT DTID AND CORRECT P-ABORT CAUSE VALUE?

TEST NUMBER: 1.2.2.3 2) Sheet: 2 of 2

CHECK TABLE FOR INFORMATION ELEMENTS WITHIN MESSAGES

BEGIN

Message type tag: 01100010

Message type length: correct number of octets Originating transaction ID tag: 01001000

Originating transaction ID length: correct number of octets

Originating transaction ID value: OCTET STRING (1-4 octets long)

Component portion tag: 01101100

Component portion length: correct number of octets

CONTINUE

Message type tag: 01100101

Message type length: correct number of octets Originating transaction ID tag: 01001000

Originating transaction ID length: correct number of octets

Originating transaction ID value: OCTET STRING (1-4 octets long)

DTID absent

Component portion tag: 01101100

Component portion length: correct number of octets

ABORT (P)

Message type tag: 01100111

Message type length: correct number of octets Destination transaction ID tag: 01001001

Destination transaction ID length: correct number of octets

Destination transaction ID value: OCTET STRING (1-4 octets long)

(OTID value received in CONTINUE message)

P-Abort cause tag: 01001010

P-Abort cause length: correct number of octets

TEST	NUMBER:	1.2.2.3 3)	Sheet: 1 of 2	
REFE	ERENCE: 3.3	3.4/Q.774		
TITLI	E: Syntactica	ally invalid behavio	our; Invalid structure	
SUBT	TITLE: First	Continue Message	; OTID duplicated	
PURP		neck the correct bel a duplicated OTID	haviour of the implementation under test on	receipt of a first Continue message
PRE-	TEST COND	ITIONS: SP A (TSL) and SP B (TSL) are to be in the idle st	tate
	CONFIGURA	ATION: 1	TYPE OF TEST: VAT	TYPE OF SP: SP
S 77 = F	ECTED MESS SP A (TSL TR-BEGIN req BEGIN ABORT (P) TR-P-ABORT	<i>q.</i> ==>	(with duplicated OTID)	SP B (TSL) CONTINUE
NOTE – If the ABORT message and primitive are not sent, this may be valid behaviour depending on the implementation.				
TEST DESCRIPTION				
1.	Arrange SP A to send a Begin message.			
2.	Arrange for SP B to send a Continue message to SP A with a duplicated OTID.			
3.	CHECK A: WAS THE BEGIN MESSAGE CORRECTLY SENT FROM SP A?			
4.	CHECK B: IF AN ABORT MESSAGE WAS SENT, WAS IT SENT CORRECTLY FROM SP A WITH CORRECT DTID VALUE AND CORRECT P-ABORT CAUSE VALUE?			
5.	CHECK C: IF THE ABORT MESSAGE AND PRIMITIVE WERE SENT, WERE TSL STATE MACHINES ASSOCIATED WITH THIS TRANSACTION LEFT IN THE IDLE STATE AT SP A?			

TEST NUMBER: 1.2.2.3 3) Sheet: 2 of 2 CHECK TABLE FOR INFORMATION ELEMENTS WITHIN MESSAGES **BEGIN** Message type tag: 01100010 Message type length: correct number of octets Originating transaction ID tag: 01001000 Originating transaction ID length: correct number of octets Originating transaction ID value: OCTET STRING (1-4 octets long) Component portion tag: 01101100 Component portion length: correct number of octets **CONTINUE** Message type tag: 01100101 Message type length: correct number of octets Originating transaction ID tag: 01001000 Originating transaction ID length: correct number of octets Originating transaction ID value: OCTET STRING (1-4 octets long) } Duplicated Originating transaction ID tag: 01001000 Originating transaction ID length: correct number of octets Originating transaction ID value: OCTET STRING (1-4 octets long) Destination transaction ID tag: 01001001 Destination transaction ID length: correct number of octets Destination transaction ID value: OCTET STRING (1-4 octets long) (OTID value received in BEGIN message) Component portion tag: 01101100 Component portion length: correct number of octets ABORT (P) Message type tag: 01100111 Message type length: correct number of octets Destination transaction ID tag: 01001001 Destination transaction ID length: correct number of octets Destination transaction ID value: OCTET STRING (1-4 octets long) (OTID value received in CONTINUE message) P-Abort cause tag: 01001010 P-Abort cause length: correct number of octets

TEST	NUMBER: 1	.2.2.3 4)	Sheet: 1 of 2			
REFE	RENCE: 3.3.4	4/Q.774				
TITLI	E: Syntacticall	ly invalid behaviou	r; Invalid structure			
SUBT	TITLE: First C	Continue Message;	DTID duplicated			
PURP		ck the correct behaduplicated DTID	viour of the implementation under test on	receipt of a first Continue message		
PRE-	TEST CONDIT	TIONS: SP A (T	SL) and SP B (TSL) are to be in the idle st	ate		
	CONFIGURA	TION: 1	TYPE OF TEST: VAT	TYPE OF SP: SP		
EXPE	ECTED MESSA	AGE SEQUENCE:				
S	SP A (TSL)			SP B (TSL)		
	TR-BEGIN req.			` ,		
=		=>				
E	BEGIN					
			(with duplicated DTID)			
			(with dephetica 5 115)	CONTINUE		
Δ	ABORT (P)					
	TR-P-ABORT ind. <====================================					
NOTE	E – If the ABOI	RT message and pr	imitive are not sent, this may be valid beha	aviour depending on the		
implementation.						
TEST DESCRIPTION						
1.	Arrange SP A to send a Begin message.					
2.	Arrange for SP B to send a Continue message to SP A with a duplicated DTID.					
3.	CHECK A: WAS THE BEGIN MESSAGE CORRECTLY SENT FROM SP A?			I SP A?		
4.	CHECK B: WAS AN ABORT MESSAGE WITH CORRECT DTID VALUE AND CORRECT P-ABORT CAUSE VALUE CORRECTLY SENT FROM SP A?					
5.			IESSAGE AND PRIMITIVE WERE SEN	T WERE TSL STATE MACHINES		
J.			TH THIS TRANSACTION LEFT IN TH			

TEST NUMBER: 1.2.2.3 4) Sheet: 2 of 2 CHECK TABLE FOR INFORMATION ELEMENTS WITHIN MESSAGES **BEGIN** Message type tag: 01100010 Message type length: correct number of octets Originating transaction ID tag: 01001000 Originating transaction ID length: correct number of octets Originating transaction ID value: OCTET STRING (1-4 octets long) Component portion tag: 01101100 Component portion length: correct number of octets **CONTINUE** Message type tag: 01100101 Message type length: correct number of octets Originating transaction ID tag: 01001000 Originating transaction ID length: correct number of octets Originating transaction ID value: OCTET STRING (1-4 octets long) Destination transaction ID tag: 01001001 Destination transaction ID length: correct number of octets Destination transaction ID value: OCTET STRING (1-4 octets long) (OTID value received in BEGIN message) } Duplicated Destination transaction ID tag: 01001001 Destination transaction ID length: correct number of octets Destination transaction ID value: OCTET STRING (1-4 octets long) (OTID value received in BEGIN message) Component portion tag: 01101100 Component portion length: correct number of octets ABORT (P) Message type tag: 01100111 Message type length: correct number of octets Destination transaction ID tag: 01001001 Destination transaction ID length: correct number of octets Destination transaction ID value: OCTET STRING (1-4 octets long) (OTID value received in CONTINUE message) P-Abort cause tag: 01001010 P-Abort cause length: correct number of octets P-Abort cause value: incorrect transaction portion 00000011

TEST	T NUMBER: 1.2.2.3 5)			Sheet: 1 of 2	
REFE	REFERENCE: 3.3.4/Q.774				
TITLE	E: Syntactica	ally invalid behavio	our; Invalid structure		
SUBT	TITLE: First	Continue Message	; Unknown information element present		
PURP	POSE: To ve	erify that on receipt	of a corrupted Continue message, signallin	g point A behaves correctly	
PRE-TEST CONDITIONS: SP A (TSL) and SP B (TSL) are to be in the idle state. Arrange the data at SP B such that a Continue message with an OTID that is derivable and a DTID that is derivable and assigned, contains a syntax error and is sent to SP A in response to the Begin message					
	CONFIGURA	ATION: 1	TYPE OF TEST: VAT	TYPE OF SP: SP	
EXPE	ECTED MESS	AGE SEQUENCE	B:		
S	SP A (TSL	.)		SP B (TSL)	
<i>T</i>	R-BEGIN req	<i>].</i> =>			
В	BEGIN	ŕ			
L	Detect syntax e	error		CONTINUE	
A	ABORT (P)				
T	TR-P-ABORT	ind.			
<		==			
NOTE – If the ABORT message and primitive are not sent, this may be valid behaviour depending on the implementation.					
TEST DESCRIPTION					
1.	Arrange for SP A to send a Begin message to SP B.				
2.	Arrange for SP B to send the corrupted Continue message with an extra information element after the DTID information element (eg P-Abort Cause).				
3.	CHECK A:	ECK A: VERIFY THAT THE TR-USER WAS NOT INFORMED OF THE CONTINUE MESSAGE AT SP A.			
4.	СНЕСК В:	CHECK B: IF THE ABORT MESSAGE WAS SENT, WAS IT SENT CORRECTLY FROM SP A, WITH CORRECT DTID AND THE CORRECT P-ABORT CAUSE VALUE? (INCORRECT TRANSACTION PORTION)			
5.	CHECK C:		GE AND PRIMITIVE ABORT WERE SEN VITH THIS TRANSACTION LEFT IN TH		

TEST NUMBER: 1.2.2.3 5) Sheet: 2 of 2

CHECK TABLE FOR INFORMATION ELEMENTS WITHIN MESSAGES

BEGIN

Message type tag: 01100010

Message type length: correct number of octets Originating transaction ID tag: 01001000

Originating transaction ID length: correct number of octets

Originating transaction ID value: OCTET STRING (1-4 octets long)

Component portion tag: 01101100

Component portion length: correct number of octets

CONTINUE

Message type tag: 01100101

Message type length: correct number of octets Originating transaction ID tag: 01001000

Originating transaction ID length: correct number of octets

Originating transaction ID value: OCTET STRING (1-4 octets long)

Destination transaction ID tag: 01001001

Destination transaction ID length: correct number of octets

Destination transaction ID value: OCTET STRING (1-4 octets long)

(OTID value received in BEGIN message)

Information element tag: unknown (eg. 01101101)
Information element length: correct number of octets

Information element value: OCTET STRING

ABORT (P)

Message type tag: 01100111

Message type length: correct number of octets Destination transaction ID tag: 01001001

Destination transaction ID length: correct number of octets

Destination transaction ID value: OCTET STRING (1-4 octets long)

(OTID value received in CONTINUE message)

P-Abort cause tag: 01001010

P-Abort cause length: correct number of octets

TEST NUMBER: 1.2.2.4 1) Sheet: 1 of 2 **REFERENCE: 3.3.4/Q.774** TITLE: Syntactically invalid behaviour; Invalid structure SUBTITLE: Subsequent Continue Message; OTID absent PURPOSE: To verify that on receipt of a corrupted Continue message after transaction establishment, SP A is able to discard the message PRE-TEST CONDITIONS: SP A (TSL) and SP B (TSL) are to be in the idle state CONFIGURATION: 1 TYPE OF TEST: VAT TYPE OF SP: SP EXPECTED MESSAGE SEQUENCE: SP A (TSL) SP B (TSL) TR-BEGIN req. **BEGIN CONTINUE** TR-CONTINUE ind. **CONTINUE** Detect error TEST DESCRIPTION 1. Send a Begin message from SP A to SP B. 2. Arrange for SP B to send a correct Continue message to SP A. 3. Arrange for SP B to send a corrupted Continue message to SP A (OTID not derivable). CHECK A: WAS THE BEGIN MESSAGE CORRECTLY SENT FROM SP A? 4. CHECK B: WAS THE FIRST CONTINUE MESSAGE CORRECTLY RECEIVED AT SP A? 5. CHECK C: VERIFY THAT THE TR-USER AT SP A WAS NOT INFORMED OF THE CORRUPTED 6. CONTINUE MESSAGE. CHECK D: VERIFY THAT NO MESSAGES WERE GENERATED BY SP A IN RESPONSE TO THE 7. CORRUPTED CONTINUE MESSAGE. CHECK E: WERE TSL STATE MACHINES ASSOCIATED WITH THIS TRANSACTION, PRIOR TO 8. THE CORRUPTED CONTINUE MESSAGE, LEFT IN THE ACTIVE STATE AT SP A?

TEST NUMBER: 1.2.2.4 1) Sheet: 2 of 2

CHECK TABLE FOR INFORMATION ELEMENTS WITHIN MESSAGES

BEGIN

Message type tag: 01100010

Message type length: correct number of octets Originating transaction ID tag: 01001000

Originating transaction ID length: correct number of octets

Originating transaction ID value: OCTET STRING (1-4 octets long)

Component portion tag: 01101100

Component portion length: correct number of octets

CONTINUE (1st)

Message type tag: 01100101

Message type length: correct number of octets Originating transaction ID tag: 01001000

Originating transaction ID length: correct number of octets

Originating transaction ID value: OCTET STRING (1-4 octets long)

Destination transaction ID tag: 01001001

Destination transaction ID length: correct number of octets

Destination transaction ID value: OCTET STRING (1-4 octets long)

(OTID value received in BEGIN message)

Component portion tag: 01101100

Component portion length: correct number of octets

CONTINUE (2nd)

Message type tag: 01100101

Message type length: correct number of octets

Destination transaction ID tag: 01001001

Destination transaction ID length: correct number of octets

Destination transaction ID value: OCTET STRING (1-4 octets long)

(OTID value received in BEGIN message)

TEST	NUMBER: 1.2.2.4 2)	Sheet: 1 of 2			
REFE	RENCE: 3.3.4/Q.774				
TITLI	E: Syntactically invalid behavior	our; Invalid structure			
SUBT	TITLE: Subsequent Continue M	lessage; Unknown information element pres	ent		
PURP		t of a corrupted Continue message with OTI on establishment, SP A behaves correctly	D derivable and DTID derivable and		
PRE-	TEST CONDITIONS: SP A (TSL) and SP B (TSL) are to be in the idle st	rate		
	CONFIGURATION: 1	TYPE OF TEST: VAT	TYPE OF SP: SP		
EXPE	CTED MESSAGE SEQUENCE	: ::			
	SP A (TSL)	,	SP B (TSL) BEGIN		
7	FR-BEGIN ind.		DEGIN		
<	(======				
7	TR-CONTINUE req.				
	CONTINUE				
			CONTINUE		
	Detect error CONTINUE				
	ABORT (P)				
TR-P-ABORT ind. <====================================					
NOTE – If the ABORT message and primitive are not sent, this may be valid behaviour depending on the implementation.					
TEST DESCRIPTION					
1.	Send a Begin message from SP B to SP A.				
2.	Arrange for SP A to send a correct Continue message to SP B.				
3.	Arrange for SP B to send a corrupted Continue message to SP A (extra Information Element after the DTID Information Element).				
4.	CHECK A: WAS THE BEGIN MESSAGE CORRECTLY RECEIVED AT SP A?				
5.	CHECK B: WAS THE FIRST CONTINUE MESSAGE CORRECTLY SENT FROM SP A?				
6.	CHECK C: IF AN ABORT MESSAGE WAS SENT, WAS IT SENT CORRECTLY FROM SP A WITH CORRECT DTID AND CORRECT P-ABORT CAUSE VALUE?				
7.	CHECK D: IF THE ABORT WAS SENT, WERE TSL STATE MACHINES ASSOCIATED WITH THIS TRANSACTION LEFT IN IDLE STATE AT SP A?				

TEST NUMBER: 1.2.2.4 2) Sheet: 2 of 2

CHECK TABLE FOR INFORMATION ELEMENTS WITHIN MESSAGES

BEGIN

Message type tag: 01100010

Message type length: correct number of octets Originating transaction ID tag: 01001000

Originating transaction ID length: correct number of octets

Originating transaction ID value: OCTET STRING (1-4 octets long)

Component portion tag: 01101100

Component portion length: correct number of octets

CONTINUE (1st)

Message type tag: 01100101

Message type length: correct number of octets Originating transaction ID tag: 01001000

Originating transaction ID length: correct number of octets

Originating transaction ID value: OCTET STRING (1-4 octets long)

Destination transaction ID tag: 01001001

Destination transaction ID length: correct number of octets

Destination transaction ID value: OCTET STRING (1-4 octets long)

(OTID value received in BEGIN message)

Component portion tag: 01101100

Component portion length: correct number of octets

CONTINUED (2nd)

Message type tag: 01100101

Message type length: correct number of octets

Originating transaction ID tag: 01001000

Originating transaction ID length: correct number of octets

Originating transaction ID value: OCTET STRING (1-4 octets long)

(OTID value used in BEGIN message)

Destination transaction ID tag: 01001001

Destination transaction ID length: correct number of octets

Destination transaction ID value: OCTET STRING (1-4 octets long)

(OTID value received in BEGIN message)

Information element tag: unknown (eg. 01101101)
Information element length: correct number of octets
Information element value: OCTET STRING

ABORT (P)

Message type tag: 01100111

Message type length: correct number of octets

Destination transaction ID tag: 01001001

Destination transaction ID length: correct number of octets

Destination transaction ID value: OCTET STRING (1-4 octets long)

(OTID value received in BEGIN message)

P-Abort cause tag: 01001010

P-Abort cause length: correct number of octets

TEST NUMBER: 1.2.2.5 1) Sheet: 1 of 1

REFERENCE: 3.3.4/Q.774

TITLE: Syntactically invalid behaviour; Invalid structure

SUBTITLE: End Message; DTID absent

PURPOSE: To verify that on receipt of a corrupted End message, SP A is able to discard the message

 $PRE\text{-}TEST\ CONDITIONS: \qquad SP\ A\ (TSL)\ and\ SP\ B\ (TSL)\ are\ to\ be\ in\ the\ idle\ state.\ Arrange\ the\ data\ at\ SP\ B\ such$

that the End message contains a syntax error (DTID absent)

CONFIGURATION: 1 TYPE OF TEST: VAT TYPE OF SP: SP

EXPECTED MESSAGE SEQUENCE:

SP A (TSL) SP B (TSL)

TR-BEGIN req.

BEGIN —————

Detect syntax error ← END

TEST DESCRIPTION

1. Arrange for SP A to send a Begin message to SP B.

2. Arrange for SP B to send a corrupted End message to SP A.(DTID absent.)

3. CHECK A: WAS THE BEGIN MESSAGE CORRECTLY SENT FROM SP A?

4. CHECK B: VERIFY THAT THE TR-USER WAS NOT INFORMED OF THE MESSAGE AT SP A.

5. CHECK C: VERIFY THAT NO MESSAGES WERE GENERATED BY SP A IN RESPONSE TO THE CORRUPTED END MESSAGE?

CHECK D: WERE TSL STATE MACHINES ASSOCIATED WITH THIS TRANSACTION, PRIOR TO

THE END MESSAGE, LEFT IN THE INITIATION SENT STATE AT SP A?

CHECK TABLE FOR INFORMATION ELEMENTS WITHIN MESSAGES

BEGIN

Message type tag: 01100010

Message type length: correct number of octets

Originating transaction ID tag: 01001000

Originating transaction ID length: correct number of octets

Originating transaction ID value: OCTET STRING (1-4 octets long)

Component portion tag: 01101100

Component portion length: correct number of octets

END

Message type tag: 01100100

Message type length: correct number of octets

DTID absent

Component portion tag: 01101100

Component portion length: correct number of octets

TEST NUMBER: 1.2.2.6 1) Sheet: 1 of 1

REFERENCE: 3.3.4/Q.774

TITLE: Syntactically invalid behaviour; Invalid structure

SUBTITLE: Abort Message; DTID absent

PURPOSE: To verify that on receipt of a corrupted Abort message, SP A is able to discard the message

 $PRE\text{-}TEST\ CONDITIONS: \qquad SP\ A\ (TSL)\ and\ SP\ B\ (TSL)\ are\ to\ be\ in\ the\ idle\ state.\ Arrange\ the\ data\ at\ SP\ B\ such$

that the Abort message contains a syntax error (DTID absent)

CONFIGURATION: 1 TYPE OF TEST: VAT TYPE OF SP: SP

EXPECTED MESSAGE SEQUENCE:

SP A (TSL) SP B (TSL)

TR-BEGIN req.

BEGIN —————

Detect syntax error

ABORT

TEST DESCRIPTION

1. Arrange for SP A to send a Begin message to SP B.

- 2. Arrange for SP B to send a corrupted Abort message to SP A.
- 3. CHECK A: WAS THE BEGIN MESSAGE CORRECTLY SENT FROM SP A?
- 4. CHECK B: VERIFY THAT THE TR-USER WAS NOT INFORMED OF THE MESSAGE AT SP A.
- 5. CHECK C: VERIFY THAT NO MESSAGES WERE GENERATED BY SP A IN RESPONSE TO THE CORRUPTED ABORT MESSAGE.
- 6. CHECK D: WERE TSL STATE MACHINES ASSOCIATED WITH THIS TRANSACTION, PRIOR TO THE ABORT MESSAGE, LEFT IN THE INITIATION SENT STATE AT SP A?

CHECK TABLE FOR INFORMATION ELEMENTS WITHIN MESSAGES

BEGIN

Message type tag: 01100010

Message type length: correct number of octets Originating transaction ID tag: 01001000

Originating transaction ID length: correct number of octets

Originating transaction ID value: OCTET STRING (1-4 octets long)

Component portion tag: 01101100

Component portion length: correct number of octets

ABORT (P)

Message type tag: 01100111

Message type length: correct number of octets

DTID absent

P-Abort cause tag: 01101100

P-Abort cause length: correct number of octets

TEST NUMBER: 1.2.2.7 1) Sheet: 1 of 1

REFERENCE: 3.3.4/Q.774

TITLE: Syntactically invalid behaviour; Invalid structure

SUBTITLE: Unknown Message; OTID not included

PURPOSE: To verify that on receipt of an Unknown message, signalling point A is able to discard the message

PRE-TEST CONDITIONS: SP A (TSL) and SP B (TSL) are to be in the idle state. Arrange the data at SP B such

that an Unknown message with an OTID that is not derivable is sent to SP \boldsymbol{A}

TYPE OF SP: SP

EXPECTED MESSAGE SEQUENCE:

CONFIGURATION: 1

SP A (TSL) SP B (TSL)

TYPE OF TEST: VAT

message type

TEST DESCRIPTION

- 1. Arrange for SP B to send the Unknown message to SP A.
- 2. CHECK A: VERIFY THAT THE TR-USER WAS NOT INFORMED OF THIS EVENT AT SP A.
- 3. CHECK B: VERIFY THAT NO MESSAGES WERE GENERATED BY SP A IN RESPONSE TO THE UNKNOWN MESSAGE.
- 4. CHECK C: WERE TSL STATE MACHINES ASSOCIATED WITH THIS TRANSACTION LEFT IN THE IDLE STATE AT SP A?

CHECK TABLE FOR INFORMATION ELEMENTS WITHIN MESSAGES

UNKNOWN MESSAGE

Message type tag: unknown (e.g. 01100110) Message type length: correct number of octets

OTID absent

TEST NUMBER: 1.2.2.7 2) Sheet: 1 of 1

REFERENCE: 3.3.4/Q.774

TITLE: Syntactically invalid behaviour; Invalid structure

SUBTITLE: Unknown Message; OTID included and DTID not included

PURPOSE: To verify that on receipt of an Unknown message, signalling point A behaves correctly

PRE-TEST CONDITIONS: SP A (TSL) and SP B (TSL) are to be in the idle state. Arrange the data at SP B that an

Unknown message with an OTID that is derivable and a DTID that is not derivable or

derivable but unassigned is sent to SP A

CONFIGURATION: 1 TYPE OF TEST: VAT TYPE OF SP: SP

EXPECTED MESSAGE SEQUENCE:

SP A (TSL) SP B (TSL)

message type
ABORT (P)

NOTE – If the Abort message is not sent, this may be valid behaviour depending on the implementation.

TEST DESCRIPTION

1. Arrange for SP B to send the Unknown message to SP A.

2. CHECK A: IF A P-ABORT MESSAGE WAS SENT, WAS IT SENT CORRECTLY FROM SP A WITH

THE CORRECT DTID AND CORRECT P-ABORT CAUSE VALUE?

3. CHECK B: IF THE ABORT WAS SENT, WERE TSL THE STATE MACHINES ASSOCIATED WITH THIS TRANSACTION LEFT IN THE IDLE STATE AT SP A?

CHECK TABLE FOR INFORMATION ELEMENTS WITHIN MESSAGES

UNKNOWN MESSAGE

Message type tag: unknown (e.g. 01100110) Message type length: correct number of octets Originating transaction ID tag: 01001000

Originating transaction ID length: correct number of octets

Originating transaction ID value: OCTET STRING (1-4 octets long)

ABORT (P)

Message type tag: 01100111

Message type length: correct number of octets Destination transaction ID tag: 01001001

Destination transaction ID length: correct number of octets

Destination transaction ID value: OCTET STRING (1-4 octets long)

(OTID value received in UNKNOWN message)

P-Abort cause tag: 01001010 P-Abort cause length: one octet

P-Abort cause value: unrecognized message type 00000000

TEST	ST NUMBER: 1.2.2.7 3)			Sheet: 1 of 2
REFE	RENCE: 3.3	3.4/Q.774		
TITLI	E: Syntactica	ılly invalid behavio	our; Invalid structure	
SUBT	ITLE: Unkn	own Message; OT	ID included and DTID included	
PURP	OSE: To ve	erify that on receipt	of an Unknown message with assigned DT	TID, SP A is able to behave correctly
PRE-TEST CONDITIONS: SP A (TSL) and SP B (TSL) are to be in the idle state. Arrange the data at SP B such than an Unknown message with an OTID that is derivable and a DTID that is derivable and assigned is sent to SP A in response to the Begin message				
	CONFIGURA	ATION: 1	TYPE OF TEST: VAT	TYPE OF SP: SP
EXPE	CTED MESS	AGE SEQUENCE	3:	
S	P A (TSL	.)		SP B (TSL)
7	R-BEGIN reg			, ,
=		=>		
E	BEGIN		<u> </u>	
I	Detect Unknov	vn		UNKNOWN MESSAGE
	iessage type		·	
A	BORT (P)			
TR-P-ABORT ind.		ind.		
<				
NOTE – If the ABORT message and primitive are not sent, this may be valid behaviour depending on the				
implementation.				
TEST DESCRIPTION				
1.		Arrange for SP A to send a Begin message to SP B and for SP B to respond with the Unknown message.		
2.		WAS THE BEGIN MESSAGE CORRECTLY SENT FROM SP A?		
3.	CHECK B:	E: IF THE P-ABORT MESSAGE WAS SENT, WAS IT SENT CORRECTLY FROM SP A WITH THE CORRECT DTID AND CORRECT P-ABORT CAUSE VALUE?		
4.	CHECK C:	K C: IF THE ABORT WAS SENT, WAS THE TR-USER AT SP A ADVISED BY A TR-P-ABORT INDICATION PRIMITIVE THAT THIS TRANSACTION HAD BEEN ABORTED?		
5.	CHECK D:		WAS SENT, WERE TSL STATE MACHIN LEFT IN THE IDLE STATE AT SP A?	NES ASSOCIATED WITH THIS

TEST NUMBER: 1.2.2.7 3) Sheet: 2 of 2

CHECK TABLE FOR INFORMATION ELEMENTS WITHIN MESSAGES

BEGIN

Message type tag: 01100010

Message type length: correct number of octets Originating transaction ID tag: 01001000

Originating transaction ID length: correct number of octets

Originating transaction ID value: OCTET STRING (1-4 octets long)

Component portion tag: 01101100

Component portion length: correct number of octets

UNKNOWN MESSAGE

Message type tag: unknown (e.g. 01100110) Message type length: correct number of octets

Originating transaction ID tag: 01001000

Originating transaction ID length: correct number of octets

Originating transaction ID value: OCTET STRING (1-4 octets long)

Destination transaction ID tag: 01001001

Destination transaction ID length: correct number of octets

Destination transaction ID value: OCTET STRING (1-4 octets long)

(OTID value received in BEGIN message)

ABORT (P)

Message type tag: 01100111

Message type length: correct number of octets Destination transaction ID tag: 01001001

Destination transaction ID length: correct number of octets

Destination transaction ID value: OCTET STRING (1-4 octets long)

(OTID value received in UNKNOWN message)

P-Abort cause tag: 01001010 P-Abort cause length: one octet

P-Abort cause value: unrecognized message type 00000000

TEST NUMBER: 1.2.3.1 1) Sheet: 1 of 1

REFERENCE: 3.3.4/Q.774

TITLE: Syntactically invalid behaviour; Invalid encoding

SUBTITLE: Begin Message type; Invalid tag

PURPOSE: To verify that on receipt of a corrupted Begin message with Invalid tag, signalling point A behaves

correctly

PRE-TEST CONDITIONS: SP A (TSL) and SP B (TSL) are to be in the idle state. Arrange the data at SP B that the

Begin message contains an Invalid tag

CONFIGURATION: 1 TYPE OF TEST: VAT TYPE OF SP: SP

EXPECTED MESSAGE SEQUENCE:

SP A (TSL) SP B (TSL)

ABORT (P)

NOTE – If the Abort message is not sent, this may be valid behaviour depending on the implementation.

TEST DESCRIPTION

1. Arrange for SP B to send the corrupted Begin message to SP A.

2. CHECK A: CHECK THAT THE USER WAS NOT INFORMED OF THE BEGIN MESSAGE.

3. CHECK B: WERE THE TSL STATE MACHINES ASSOCIATED WITH THIS TRANSACTION LEFT IN

THE IDLE STATE AT SP A?

4. CHECK C: IF AN ABORT MESSAGE WAS SENT, WAS IT SENT CORRECTLY FROM SP A WITH

CORRECT DTID AND CORRECT P-ABORT CAUSE VALUE?

CHECK TABLE FOR INFORMATION ELEMENTS WITHIN MESSAGES

BEGIN

Message type tag: 01100010

Message type length: correct number of octets

Invalid tag: e.g. 00100010

Originating transaction ID tag: 01001000

Originating transaction ID length: correct number of octets

Originating transaction ID value: OCTET STRING (1-4 octets long)

ABORT (P)

Message type tag: 01100111

Message type length: correct number of octets Destination transaction ID tag: 01001001

Destination transaction ID length: correct number of octets

Destination transaction ID value: OCTET STRING (1-4 octets long)

(OTID value received in BEGIN message)

P-Abort cause tag: 01001010

P-Abort cause length: correct number of octets

TEST	NUMBER:	1.2.3.2 1)	Sheet: 1 of 2	
REFE	RENCE: 3.3	3.4/Q.774		
TITLI	E: Syntactica	ally invalid behavio	our; Invalid encoding	
SUBT	TITLE: Conti	inue Message type	; Invalid tag	
PURF	POSE: To ve	•	t of a corrupted Continue message with Inva	lid tag, signalling point A behaves
PRE-TEST CONDITIONS: SP A (TSL) and SP B (TSL) are to be in the idle state. SP B to respond with a Continue message on receipt of the Begin message. Arrange the data at SP B such that Continue message contains a syntax error (invalid tag)				
	CONFIGUR	ATION: 1	TYPE OF TEST: VAT	TYPE OF SP: SP
EXPE	ECTED MESS	SAGE SEQUENCE	∃:	
SF	A (TSL)			SP B (TSL)
TF	R-BEGIN req.	=>		
BI	EGIN			
$D\epsilon$	etect syntax ei	rror		CONTINUE
Al	BORT (P)			
TF	R-P-ABORT ir	ıd.		
<=		=		
NOTE – If the ABORT message and the primitive are not sent, this may be valid behaviour depending on the implementation.				
TEST DESCRIPTION				
1.	Arrange for SP A to send a Begin message to SP B.			
2.	Arrange for SP B to send the corrupted Continue message to SP A.			
3.	CHECK A: WAS THE BEGIN MESSAGE CORRECTLY SENT FROM SP A?			
4.	CHECK B: VERIFY THAT THE TR-USER WAS NOT INFORMED OF THE CONTINUE MESSAGE AT SP A.			
5.	CHECK C: IF AN ABORT MESSAGE WAS SENT, WAS IT SENT CORRECTLY FROM SP A WITH CORRECT DTID AND CORRECT P-ABORT CAUSE VALUE?			

TEST NUMBER: 1.2.3.2 1) Sheet: 2 of 2

CHECK TABLE FOR INFORMATION ELEMENTS WITHIN MESSAGES

BEGIN

Message type tag: 01100010

Message type length: correct number of octets Originating transaction ID tag: 01001000

Originating transaction ID length: correct number of octets

Originating transaction ID value: OCTET STRING (1-4 octets long)

Component portion tag: 01101100

Component portion length: correct number of octets

CONTINUE

Message type tag: 01100101

Message type length: correct number of octets

Invalid tag: e.g. 00011111

Originating transaction ID tag: 01001000

Originating transaction ID length: correct number of octets

Originating transaction ID value: OCTET STRING (1-4 octets long)

Destination transaction ID tag: 01001001

Destination transaction ID length: correct number of octets

Destination transaction ID value: OCTET STRING (1-4 octets long)

(OTID value received in BEGIN message)

ABORT (P)

Message type tag: 01100111

Message type length: correct number of octets Destination transaction ID tag: 01001001

Destination transaction ID length: correct number of octets

Destination transaction ID value: OCTET STRING (1-4 octets long)

(OTID value received in CONTINUE message)

P-Abort cause tag: 01001010

P-Abort cause length: correct number of octets

TEST NUMBER: 1.3.1 1) Sheet: 1 of 2 **REFERENCE: 3.3.4/Q.774** TITLE: Inopportune Messages; Continue message type SUBTITLE: Receipt of Continue Message in idle state with unassigned DTID To verify that on receipt of a Continue message with unassigned DTID, signalling point A is able to discard the message and generate an Abort message PRE-TEST CONDITIONS: SP A (TSL) to be in the idle state and SP B (TSL) to be in the IR/Active state. Arrange the data at SPB such that a Continue message with an OTID that is derivable and a DTID that is derivable but unassigned is sent to SP A TYPE OF TEST: VAT CONFIGURATION: 1 TYPE OF SP: SP EXPECTED MESSAGE SEQUENCE: SP A (TSL) SP B (TSL) **CONTINUE** ABORT (P) TEST DESCRIPTION Arrange for SP B to send the Continue message with unassigned DTID to SP A. 1. CHECK A: VERIFY THAT THE TR-USER WAS NOT INFORMED OF THE CONTINUE MESSAGE AT 2. SPA. 3. CHECK B: WAS THE DTID IN THE ABORT MESSAGE EQUAL TO THE OTID IN THE CONTINUE MESSAGE? CHECK C: WAS AN ABORT MESSAGE CORRECTLY SENT FROM SP A WITH A P-ABORT CAUSE 4. VALUE OF UNRECOGNIZED TRANSACTION ID? 5. CHECK D: WERE TSL STATE MACHINES ASSOCIATED WITH THIS TRANSACTION LEFT IN THE IDLE STATE AT SP A?

TEST NUMBER: 1.3.1 1) Sheet: 2 of 2

CHECK TABLE FOR INFORMATION ELEMENTS WITHIN MESSAGES

CONTINUE

Message type tag: 01100101

Message type length: correct number of octets Originating transaction ID tag: 01001000

Originating transaction ID length: correct number of octets

Originating transaction ID value: OCTET STRING (1-4 octets long)

Destination transaction ID tag: 01001001

Destination transaction ID length: correct number of octets

Destination transaction ID value: OCTET STRING (1-4 octets long)

Component portion tag: 01101100

Component portion length: correct number of octets

ABORT (P)

Message type tag: 01100111

Message type length: correct number of octets

Destination transaction ID tag: 01001001

Destination transaction ID length: correct number of octets

Destination transaction ID value: OCTET STRING (1-4 octets long)

(OTID value received in CONTINUE message)

P-Abort cause tag: 01001010 P-Abort cause length: one octet

P-Abort cause value: unrecognized transaction ID 00000001

TEST NUMBER: 1.3.2 1) Sheet: 1 of 1

REFERENCE: 3.3.4/Q.774

TITLE: Inopportune Messages; End Message type

SUBTITLE: Receipt of End Message in Idle state

PURPOSE: To verify that on receipt of an End message with unassigned DTID, signalling point A is able to discard

the message

PRE-TEST CONDITIONS: SP A (TSL) to be in the idle state and SP B (TSL) to be in the IR/Active state. Arrange

the data at SPB such that an End message with a DTID that is derivable but unassigned

is sent to SP A

CONFIGURATION: 1 TYPE OF TEST: VAT TYPE OF SP: SP

EXPECTED MESSAGE SEQUENCE:

SP A (TSL) SP B (TSL)

END

TEST DESCRIPTION

- 1. Arrange for SP B to send the End message with unassigned DTID to SP A.
- 2. CHECK A: VERIFY THAT THE TR-USER WAS NOT INFORMED OF THE END MESSAGE AT SP A.
- 3. CHECK B: VERIFY THAT NO MESSAGES WERE GENERATED BY SP A IN RESPONSE TO THE END MESSAGE.
- 4. CHECK C: WERE TSL STATE MACHINES ASSOCIATED WITH THE TRANSACTION LEFT IN THE IDLE STATE AT SP A?

CHECK TABLE FOR INFORMATION ELEMENTS WITHIN MESSAGES

END

Message type tag: 01100100

Message type length: correct number of octets Destination transaction ID tag: 01001001

Destination transaction ID length: correct number of octets

Destination transaction ID value: OCTET STRING (1-4 octets long)

Component portion tag: 01101100

Component portion length: correct number of octets

TEST NUMBER: 1.3.3 1) Sheet: 1 of 1

REFERENCE: 3.3.4/Q.774

TITLE: Inopportune Messages; Abort Message type

SUBTITLE: Receipt of Abort message in Idle state

PURPOSE: To verify that on receipt of an Abort message with unassigned DTID, signalling point A is able to discard

the message

PRE-TEST CONDITIONS: SP A (TSL) to be in the idle state and SP B (TSL) to be in the IR/Active state. Arrange

the data at SPB such that an Abort message with a DTID that is derivable but

unassigned is sent to SP A

CONFIGURATION: 1 TYPE OF TEST: VAT TYPE OF SP: SP

EXPECTED MESSAGE SEQUENCE:

SP A (TSL)

_____ ABORT (P)

TEST DESCRIPTION

1. Arrange for SP B to send the Abort message with unassigned DTID to SP A.

2. CHECK A: VERIFY THAT THE TR-USER WAS NOT INFORMED OF THE ABORT MESSAGE AT

SP A.

3. CHECK B: VERIFY THAT NO MESSAGES WERE GENERATED BY SP A IN RESPONSE TO THE

ABORT MESSAGE.

4. CHECK C: WERE ALL STATE MACHINES ASSOCIATED WITH THIS TRANSACTION LEFT IN THE

IDLE STATE AT SP A?

CHECK TABLE FOR INFORMATION ELEMENTS WITHIN MESSAGES

ABORT (P)

Message type tag: 01100111

Message type length: correct number of octets Destination transaction ID tag: 01001001

Destination transaction ID length: correct number of octets

Destination transaction ID value: OCTET STRING (1-4 octets long)

P-Abort cause tag: 01001010 P-Abort cause length: one octet

P-Abort cause value: INTEGER {0, 1, 2, 3, 4}

TEST NUMBER: 1.4.1 1) Sheet: 1 of 2 REFERENCE: 3.3.3.2/Q.774 TITLE: Multiple Transaction Encoding; Valid Transaction Encoding SUBTITLE: New transaction request during transaction establishment PURPOSE: To verify that the signalling point A is able to correctly react to a Begin message during the establishment of another transaction PRE-TEST CONDITIONS: SP A (TSL) and SP B (TSL) are to be in the idle state TYPE OF TEST: VAT CONFIGURATION: 1 TYPE OF SP: SP EXPECTED MESSAGE SEQUENCE: SP A (TSL) SP B (TSL) TR-BEGIN req. **BEGIN BEGIN** (new transaction) TR-BEGIN ind. TR-END req. (Basic) (end new transaction) **END END** TR-END ind. **TEST DESCRIPTION** Arrange for SP A to send a Begin message to SP B. 1. 2. Arrange for SP B to send a Begin message to SP A (new transaction). 3. Arrange for SP A to respond with an End message to the 2nd Begin message. 4. Arrange for SP B to respond with an End message to the 1st Begin message. CHECK A: WAS THE FIRST BEGIN MESSAGE CORRECTLY SENT BY SP A? 5. CHECK B: WAS THE SECOND BEGIN MESSAGE CORRECTLY RECEIVED BY SP A? 6. CHECK C: WAS THE DTID IN THE FIRST END MESSAGE THE SAME AS THE OTID IN THE 7. SECOND BEGIN MESSAGE? 8. CHECK D: WAS THE SECOND END MESSAGE CORRECTLY RECEIVED BY SP A? 9. CHECK E: WERE TSL STATE MACHINES ASSOCIATED WITH THESE TRANSACTIONS LEFT IN THE IDLE STATE AT SP A?

TEST NUMBER: 1.4.1 1) Sheet: 2 of 2

CHECK TABLE FOR INFORMATION ELEMENTS WITHIN MESSAGES

BEGIN (1st)

Message type tag: 01100010

Message type length: correct number of octets Originating transaction ID tag: 01001000

Originating transaction ID length: correct number of octets

Originating transaction ID value: OCTET STRING (1-4 octets long) X

Component portion tag: 01101100

Component portion length: correct number of octets

BEGIN (2nd)

Message type tag: 01100010

Message type length: correct number of octets Originating transaction ID tag: 01001000

Originating transaction ID length: correct number of octets

Originating transaction ID value: OCTET STRING (1-4 octets long) Y

Component portion tag: 01101100

Component portion length: correct number of octets

END (1st)

Message type tag: 01100100

Message type length: correct number of octets Destination transaction ID tag: 01001001

Destination transaction ID length: correct number of octets

Destination transaction ID value: OCTET STRING (1-4 octets long) Y

(OTID value received in 2nd BEGIN message)

Component portion tag: 01101100

Component portion length: correct number of octets

END (2nd)

Message type tag: 01100100

Message type length: correct number of octets Destination transaction ID tag: 01001001

Destination transaction ID length: correct number of octets

Destination transaction ID value: OCTET STRING (1-4 octets long) X

(OTID value received in 1st BEGIN message)

Component portion tag: 01101100

TEST NUMBER: 1.4.1 2)	Sheet: 1 of 3	
REFERENCE: 3.3.3.2/Q.774		
TITLE: Multiple Transaction Encoding	; Valid Transaction Encoding	
SUBTITLE: New transaction request at	fter transaction establishment	
PURPOSE: To verify that the signalling of another transaction	ng point A is able to correctly react to a Bo	egin message after the establishment
PRE-TEST CONDITIONS: SP A (TS	SL) and SP B (TSL) are to be in the idle st	ate
CONFIGURATION: 1	TYPE OF TEST: VAT	TYPE OF SP: SP
EXPECTED MESSAGE SEQUENCE: SP A (TSL) TR-BEGIN req.		SP B (TSL)
BEGIN TR-CONTINUE ind.		CONTINUE
<=====================================	←	BEGIN (new transaction)
TR-END req. =====> (Basic) (end new transaction) END		
TR-END ind. <======	·	END

TEST NUMBER: 1.4.1 2) Sheet: 2 of 3

TEST DESCRIPTION

- 1. Arrange for SP A to send a Begin message to SP B.
- 2. Arrange for SP B to respond with a Continue message to Begin message.
- 3. Arrange for SP B to send a Begin message to SP A (new transaction).
- 4. Arrange for SP A to respond with an End message to the 2nd Begin message.
- 5. Arrange for SP B to respond with an End message to the 1st Begin message.
- 6. CHECK A: WAS THE FIRST BEGIN MESSAGE CORRECTLY SENT BY SP A?
- 7. CHECK B: WAS THE CONTINUE MESSAGE CORRECTLY RECEIVED BY SP A?
- 8. CHECK C: WAS THE SECOND BEGIN MESSAGE CORRECTLY RECEIVED BY SP A?
- 9. CHECK D: WAS THE DTID IN THE FIRST END MESSAGE THE SAME AS THE OTID IN THE SECOND BEGIN MESSAGE?
- 10. CHECK E: WAS THE SECOND END MESSAGE CORRECTLY RECEIVED BY SP A?
- 11. CHECK F: WERE TSL STATE MACHINES ASSOCIATED WITH THESE TRANSACTIONS LEFT IN THE IDLE STATE AT SP A?

CHECK TABLE FOR INFORMATION ELEMENTS WITHIN MESSAGES

BEGIN (1st)

Message type tag: 01100010

Message type length: correct number of octets Destination transaction ID tag: 01001000

Destination transaction ID length: correct number of octets

Destination transaction ID value: OCTET STRING (1-4 octets long) X

Component portion tag: 01101100

TEST NUMBER: 1.4.1 2) Sheet: 3 of 3

CHECK TABLE FOR INFORMATION ELEMENTS WITHIN MESSAGES

CONTINUE

Message type tag: 01100101

Message type length: correct number of octets Originating transaction ID tag: 01001000

Originating transaction ID length: correct number of octets

Originating transaction ID value: OCTET STRING (1-4 octets long) Y

Destination transaction ID tag: 01001001

Destination transaction ID length: correct number of octets

Destination transaction ID value: OCTET STRING (1-4 octets long) X

(OTID value received in 1st BEGIN message)

Component portion tag: 01101100

Component portion length: correct number of octets

BEGIN (2nd)

Message type tag: 01100010

Message type length: correct number of octets Originating transaction ID tag: 01001000

Originating transaction ID length: correct number of octets

Originating transaction ID value: OCTET STRING (1-4 octets long) Z

Component portion tag: 01101100

Component portion length: correct number of octets

END (1st)

Message type tag: 01100100

Message type length: correct number of octets

Destination transaction ID tag: 01001001

Destination transaction ID length: correct number of octets

Destination transaction ID value: OCTET STRING (1-4 octets long) Z

(OTID value received in 2nd BEGIN message)

Component portion tag: 01101100

Component portion length: correct number of octets

END (2nd)

Message type tag: 01100100

Message type length: correct number of octets
Destination transaction ID tag: 01001001

Destination transaction ID length: correct number of octets

Destination transaction ID value: OCTET STRING (1-4 octets long) X

(OTID value received in 1st BEGIN message)

Component portion tag: 01101100

TEST	TEST NUMBER: 1.4.2 1)			Sheet: 1 of 2	
REFE	REFERENCE: 3.3.3.2/Q.774				
TITLI	E: Multiple 7	Transaction Encode	ing; Inopportune Messages		
SUBT	TITLE: Mess	age with unassigne	ed DTID during transaction establishment		
PURP			lling point A is able to correctly react to a C stablishment of another transaction	ontinue message with DTID	
PRE-7	TEST COND	TTIONS: SPA(TSL) and SP B (TSL) are to be in the idle st	tate	
	CONFIGURA	ATION: 1	TYPE OF TEST: VAT	TYPE OF SP: SP	
S	ECTED MESS SP A (TSL TR-BEGIN req	<i>į</i> .	3:	SP B (TSL)	
	BEGIN			CONTINUE (new transaction)	
	ABORT (P) TR-P-ABORT <===================================	ind. ===			
1 <	TR-END ind.				
TEST	TEST DESCRIPTION				
1. Arrange for SP A to send a Begin message to SP B.					
	2. Arrange for SP B to send a Continue message with unassigned DTID to SP A.				
	3. Arrange for SP B to respond with an End message to the Begin message.				
	4. CHECK A: WAS THE BEGIN MESSAGE CORRECTLY SENT BY SP A?				
5.	CHECK B: WAS THE CONTINUE MESSAGE CORRECTLY RECEIVED BY SP A?				
6.	CHECK C: WAS THE DTID IN THE ABORT MESSAGE THE SAME AS THE OTID IN THE CONTINUE MESSAGE?				
7.	CHECK D: WAS THE P-ABORT CAUSE IN THE ABORT MESSAGE THE CORRECT VALUE, (UNRECOGNIZED TRANSACTION ID)?				
8.	CHECK E: WAS THE END MESSAGE CORRECTLY RECEIVED BY SP A?				
9.	CHECK F: WERE TSL STATE MACHINES ASSOCIATED WITH THESE TRANSACTIONS LEFT IN THE IDLE STATE AT SP A?				

TEST NUMBER: 1.4.2 1) Sheet: 2 of 2

CHECK TABLE FOR INFORMATION ELEMENTS WITHIN MESSAGES

BEGIN

Message type tag: 01100010

Message type length: correct number of octets Originating transaction ID tag: 01001000

Originating transaction ID length: correct number of octets

Originating transaction ID value: OCTET STRING (1-4 octets long) X

Component portion tag: 01101100

Component portion length: correct number of octets

CONTINUE

Message type tag: 01100101

Message type length: correct number of octets Originating transaction ID tag: 01001000

Originating transaction ID length: correct number of octets

Originating transaction ID value: OCTET STRING (1-4 octets long) Y

Destination transaction ID tag: 01001001

Destination transaction ID length: correct number of octets

Destination transaction ID value: OCTET STRING (1-4 octets long) Z

(Not equal to X)

Component portion tag: 01101100

Component portion length: correct number of octets

ABORT (P)

Message type tag: 01100111

Message type length: correct number of octets

Destination transaction ID tag: 01001001

Destination transaction ID length: correct number of octets

Destination transaction ID value: OCTET STRING (1-4 octets long) Y

(OTID value received in CONTINUE message)

P-Abort cause tag: 01001010 P-Abort cause length: one octet

P-Abort cause value: 00000001 Unrecognized Transaction ID

END

Message type tag: 01100100

Message type length: correct number of octets Destination transaction ID tag: 01001001

Destination transaction ID length: correct number of octets

Destination transaction ID value: OCTET STRING (1-4 octets long) X

(OTID value received in BEGIN message)

Component portion tag: 01101100

TEST NUMBER: 1.4.2 2)	Sheet: 1 of 3	
REFERENCE: 3.3.3.2/Q.774		
TITLE: Multiple Transaction Encoding	ng; Inopportune Messages	
SUBTITLE: Message with unassigne	d DTID after transaction establishment	
	ling point A is able to correctly react to a C blishment of another transaction	ontinue message with DTID
PRE-TEST CONDITIONS: SP A (7	ΓSL) and SP B (TSL) are to be in the idle st	tate
CONFIGURATION: 1	TYPE OF TEST: VAT	TYPE OF SP: SP
EXPECTED MESSAGE SEQUENCE SP A (TSL) TR-BEGIN req. ======>	:	SP B (TSL)
BEGIN TR-CONTINUE ind.		CONTINUE
ABORT (P) TR-P-ABORT ind.	· · · · · · · · · · · · · · · · · · ·	CONTINUE (new transaction)
<=====================================	\	END

TEST NUMBER: 1.4.2 2) Sheet: 2 of 3

TEST DESCRIPTION

- 1. Arrange for SP A to send a Begin message to SP B.
- 2. Arrange for SP B to send a Continue message in response to Begin message from SP A.
- 3. Arrange for SP B to send a Continue message with unassigned DTID to SP A.
- 4. Arrange for SP B to respond with an End message to the Begin message.
- 5. CHECK A: WAS THE BEGIN MESSAGE CORRECTLY SENT BY SP A?
- 6. CHECK B: WERE THE CONTINUE MESSAGES CORRECTLY RECEIVED BY SP A?
- 7. CHECK C: WAS THE DTID IN THE ABORT MESSAGE THE SAME AS THE OTID IN THE SECOND CONTINUE MESSAGE?
- 8. CHECK D: WAS THE P-ABORT CAUSE IN THE ABORT MESSAGE THE CORRECT VALUE, (UNRECOGNIZED TRANSACTION ID)?
- 9 CHECK E: WAS THE END MESSAGE CORRECTLY RECEIVED BY SP A?
- 10. CHECK F: WERE TSL STATE MACHINES ASSOCIATED WITH THESE TRANSACTIONS LEFT IN THE IDLE STATE AT SP A?

CHECK TABLE FOR INFORMATION ELEMENTS WITHIN MESSAGES

BEGIN

Message type tag: 01100010

Message type length: correct number of octets Originating transaction ID tag: 01001000

Originating transaction ID length: correct number of octets

Originating transaction ID value: OCTET STRING (1-4 octets long) W

Component portion tag: 01101100

Component portion length: correct number of octets

CONTINUE (1st)

Message type tag: 01100101

Message type length: correct number of octets Originating transaction ID tag: 01001000

Originating transaction ID length: correct number of octets

Originating transaction ID value: OCTET STRING (1-4 octets long) X

Destination transaction ID tag: 01001001

Destination transaction ID length: correct number of octets

Destination transaction ID value: OCTET STRING (1-4 octets long) W

(OTID value received in BEGIN message)

Component portion tag: 01101100

TEST NUMBER: 1.4.2 2) Sheet: 3 of 3

CHECK TABLE FOR INFORMATION ELEMENTS WITHIN MESSAGES

CONTINUE (2nd)

Message type tag: 01100101

Message type length: correct number of octets Originating transaction ID tag: 01001000

Originating transaction ID length: correct number of octets

Originating transaction ID value: OCTET STRING (1-4 octets long) Y

Destination transaction ID tag: 01001001

Destination transaction ID length: correct number of octets

Destination transaction ID value: OCTET STRING (1-4 octets long) Z

(Not equal to W)

Component portion tag: 01101100

Component portion length: correct number of octets

ABORT (P)

Message type tag: 01100111

Message type length: correct number of octets Destination transaction ID tag: 01001001

Destination transaction ID length: correct number of octets

Destination transaction ID value: OCTET STRING (1-4 octets long) Y

(OTID value received in 2nd CONTINUE message)

P-Abort cause tag: 01001010 P-Abort cause length: one octet

P-Abort cause value: 00000001 Unrecognized Transaction ID

END

Message type tag: 01100100

Message type length: correct number of octets Destination transaction ID tag: 01001001

Destination transaction ID length: correct number of octets

Destination transaction ID value: OCTET STRING (1-4 octets long) W

(OTID value received in BEGIN message)

Component portion tag: 01101100

7.2 TC Component Sublayer (CSL) test specification

7.2.1 Guidance on performing component sublayer tests

- a) For all the tests, the phrase "... component with correct information" in the test description means that the detail values in the indicated component will be syntactically verified against the information listed in the check table for components within messages.
- In some tests, a check is required to verify that the Invocation State Machine has returned to idle. One possible procedure to perform this check is to send a Return Result-Last component with the presumed idled Invoke ID. If the IUT (Implementation Under Test) returns a Reject with problem code = "unrecognized Invoke ID," the IUT has passed this check.
- c) For all tests of the CSL, the component has to be carried in a TSL message, e.g. the Invoke component in Test No. 2.1.1.1 is carried from SP A to SP B in a Begin message and the Return Result-Last component is carried in an End message. In fact, if a transaction is first established between SP A and SP B, it is possible to carry the Invoke and the Return Result components in Continue messages.
- d) The assumption used in these CSL tests is that the transaction is kept alive until the last component in the message flow has been delivered to the peer. In case this assumption does not hold for a real application (e.g. because of the use of an Abort or End message), one cannot reach any conclusive verdict on the test.
- e) CSL tests assume that the TSL and SCCP operate correctly. Thus, CSL tests assume that, in particular, components are carried in valid TSL messages within valid transaction states so that abnormal occurrences in the underlying (sub) layer(s) do not occur.
- f) TC-User related information, such as specific operation code and parameters, are not specified. It is up to the test implementers to include application dependent information, where applicable, in order to provoke the expected component flow.
- g) For the dialogue portion tests, the check table sometimes has a "protocol version" shown and sometimes it is not shown. In the main recommendations this information is optional and if not present the default value is "version 1".

7.2.2 Component sublayer test list

All tests are validation tests

Tests marked "*" are compatibility tests

- 2 Component Sublayer
 - 2.1 Valid Functions
 - 2.1.1 Invoke component, unlinked operations
- 2.1.1.1 Class 1 single operation invocation

 2.1.1.1.1 IUT as sender: receive result

 2.1.1.1.2 IUT as receiver: report result

 2.1.1.1.3 IUT as sender: receive error

 2.1.1.1.4 IUT as receiver: report error

 2.1.1.1.5 IUT as sender: timer expiry

 2.1.1.2 Class 2 single operation invocation

 2.1.1.2.1 IUT as sender: receive error

 2.1.1.2.2 IUT as sender: timer expiry

		2.1.1.3	Class 3 si	ngle operation invocation
*			2.1.1.3.1	IUT as sender: receive result
*			2.1.1.3.2	IUT as sender: timer expiry
		2.1.1.4	Class 4 si	ngle operation invocation
*			2.1.1.4.1	IUT as sender
	2.1.2	Invoke	component	t, linked operations
		2.1.2.1	Class 1 or	riginal operation invocation
*			2.1.2.1.1	IUT as sender: receive a linked Class 1 operation invocation
				report result
*			2.1.2.1.2	IUT as receiver: send a linked Class 1 operation invocation
				receive result
*			2.1.2.1.3	IUT as sender: receive a linked Class 1 operation invocation
				report error
*			2.1.2.1.4	IUT as receiver: send a linked Class 1 operation invocation
				receive error
		2.1.2.2	Class 4 or	riginal operation invocation
*			2.1.2.2.1	IUT as sender: receive a linked Class 2 operation invocation, no
				outcome
*			2.1.2.2.2	IUT as receiver: send a linked Class 2 operation invocation, times
				expiry
	2.1.3	Remote	Reject	
		2.1.3.1	Remote F	Reject by CSL
			2.1.3.1.1	General problem code
			2.1.3.1.2	Invoke problem code
			2.1.3.1.3	Return Result problem code
				Return Error problem code
		2.1.3.2		Reject by TC-User
				Invoke problem code
				Return Result problem code
				Return Error problem code
		2.1.3.3		Reject with an Invoke problem code
				Class 1 operation invocation
				Class 2 operation invocation
				Class 3 operation invocation
				Class 4 operation invocation
	2.1.4	-	-	ponent leading to TC-User reject
		2.1.4.1	Invoke pr	
				Unrecognized operation code
				Unexpected linked operation
				Linked response unexpected
		0 1 4 0		Wrong type parameter
		2.1.4.2		esult problem
		0 1 4 0		Wrong type parameter
		2.1.4.3		ror problem
				Unrecognized error
				Unexpected error
	015	a		Wrong type parameter
	2.1.5	_		Return Result
Ψ.		2.1.5.1		ngle operation invocation
*			2.1.5.1.1	IUT as sender: receive segmented components

2.1.5.1.2 IUT as receiver: send segmented components 2.1.5.2 Class 3 single operation invocation 2.1.5.2.1 IUT as sender: receive segmented components 2.1.6 User Cancel 2.1.7 Encoding variations 2.1.7.1 Component length definite short 2.1.7.2 Component length definite long 2.1.7.3 Component length indefinite 2.1.7.4 Value variations 2.1.7.4.1 Invoke ID 2.1.7.4.1.1 Invoke ID = -127 (FFh) 2.1.7.4.1.2 Invoke ID = 0 (00h) 2.1.7.4.2 Global operation code 2.1.8 Multiple components grouping 2.1.8.1 Multiple operations invocation; receiving success 2.1.8.2 Multiple operations invocation; reporting success 2.1.8.3 A malformed component received 2.1.9 Dialogue Portion 2.1.9.1 Accept application context proposal 2.1.9.1.1 Send AARQ in begin message 2.1.9.1.2 Accept AARQ and continue dialogue 2.1.9.1.3 Accept AARQ and end dialogue 2.1.9.2 Propose alternative Application context 2.1.9.2.1 Send AARE with alternative 2.1.9.2.2 Receive AARE with alternative 2.1.9.3 Dialogue refused 2.1.9.4 Dialogue abort 2.1.9.5 Transport of User Information 2.1.9.5.1 Accept User Information in Begin message 2.1.9.5.2 Accept User Information in first Continue message 2.1.9.5.3 Accept User Information in subsequent Continue message 2.1.9.5.4 Accept several User Information elements in Continue message 2.1.9.6 Unstructured dialogue 2.1.9.7 Dialogue control APDU Version 2.1.9.7.1 Structured dialogue, NOT Version 1 2.1.9.7.2 Structured dialogue, Version 1 2.1.9.7.3 Unstructured dialogue, NOT Version 1 2.1.9.7.4 Unstructured dialogue, Version 1 2.2 Syntactically invalid behaviour 2.2.1 Invalid values for information elements 2.2.1.1 Length of Invoke ID > 1 in Invoke component 2.2.1.2 Length of Invoke ID = 0 in Invoke component 2.2.2 Invalid structure 2.2.2.1 Invoke component 2.2.2.1.1 Invoke ID missing 2.2.2.1.2 Operation code missing 2.2.2.2 Return Result component 2.2.2.2.1 Invoke ID missing 2.2.2.2.2 Operation code missing while parameters included

2.2.2.3 Sequence tag missing while parameters included

- 2.2.2.3 Return Error
 - 2.2.2.3.1 Invoke ID missing
 - 2.2.2.3.2 Error code missing
- 2.2.2.4 Unknown component type
 - 2.2.2.4.1 Invoke ID unrecognizable
 - 2.2.2.4.2 invoke ID derivable
- 2.2.2.5 Dialogue Portion
 - 2.2.2.5.1 Missing application context in APDU AARQ
 - 2.2.2.5.2 Incorrect length
 - 2.2.2.5.3 Missing result-source-diagnostic
 - 2.2.2.5.4 Missing application context in APDU AUDT
 - 2.2.2.5.5 External type without direct reference
 - 2.2.2.5.6 Indirect reference in external type
 - 2.2.2.5.7 User information without direct reference
 - 2.2.2.5.8 Indirect reference in User information
- 2.2.3 Invalid encoding for Invoke component
 - 2.2.3.1 Invalid tag
 - 2.2.3.2 Wrong component length
 - 2.2.3.3 Missing EOC in indefinite form
- 2.3 Inopportune behaviour
 - 2.3.1 Inopportune Invoke component
 - 2.3.1.1 Invalid linked ID
 - 2.3.2 Unrecognized Invoke ID
 - 2.3.2.1 Inopportune Return Result-Last component
 - 2.3.2.2 Inopportune Return Result Not-Last component
 - 2.3.2.3 Inopportune Return Error component
 - 2.3.2.4 Inopportune Reject component
 - 2.3.3 Unexpected Components
 - 2.3.3.1 Return Result-Last for Class 2
 - 2.3.3.2 Return Result-Last for Class 4
 - 2.3.3.3 Return Result Not-Last for Class 2
 - 2.3.3.4 Return Result Not-Last for Class 4
 - 2.3.3.5 Return Error for Class 3
 - 2.3.3.6 Return Error for Class 4
 - 2.3.4 Dialogue Portion, unexpected APDUs
 - 2.3.4.1 Begin message with APDU AARE
 - 2.3.4.2 Dialogue confirmation with any APDU other than AARE
 - 2.3.4.3 Dialogue confirmation with APDU ABRT
 - 2.3.4.4 Dialogue continuation with the presence of a Dialogue PDU in the active state
 - 2.3.4.5 Unidirectional message with unexpected abstract syntax
 - 2.3.4.6 Unexpected dialogue portion in Continue message
 - 2.3.4.7 Missing dialogue portion in Continue message
 - 2.3.4.8 Begin message with unexpected abstract syntax

TEST NUMBER: 2.1.1.1.1 Sheet: 1 of 2

REFERENCE: 3.2.1/Q.774

TITLE: Valid functions; Invoke component, unlinked operations

SUBTITLE: Class 1 single operation invocation; IUT as sender: receive result

PURPOSE: To verify that a single Class 1 operation can be successfully invoked and the successful completion of the

operation can be received and delivered to the TC-User

PRE-TEST CONDITIONS:

- 1) Arrange the TC-User stimulus such that an appropriate TSL message generated at SP A contains an Invoke component
- 2) Arrange the data at SP B such that a Return Result-Last component can be generated

CONFIGURATION: 1 TYPE OF TEST: VAT and CPT TYPE OF SP: SP


EXPECTED MESSAGE AND COMPONENT FLOW:

SP A (CSL)

SP B (CSL)

TC-INVOKE req.

INVOKE (i)



RETURN RESULT-LAST (i)

TC-RESULT-L ind.

TEST DESCRIPTION

- 1. Initiate a single operation invocation from SP A to SP B.
- 2. CHECK A: WAS THE INVOKE COMPONENT WITH CORRECT INFORMATION SENT BY SP A?
- 3. CHECK B: WAS THE RETURN RESULT-LAST COMPONENT WITH CORRECT INFORMATION PASSED TO TC-USER BY SP A?
- 4. CHECK C: WAS THE INVOCATION STATE MACHINE IDLE AT SP A?

CHECK TABLE FOR COMPONENTS WITHIN MESSAGES

Component portion in TSL messages

Component portion tag: 01101100

Component portion length: correct number of octets INVOKE component in TSL message from SP A to SP B

Component type tag: 10100001 (INVOKE) Component length: correct number of octets

Invoke ID tag: 00000010

TEST NUMBER: 2.1.1.1.1 Sheet: 2 of 2

CHECK TABLE FOR COMPONENTS WITHIN MESSAGES

Operation code tag: 00000010 (local) or 00000110 (global)

Operation code length: correct number of octets (e.g. 00000001 if x is one octet long)

Operation code: x (x represents a valid operation code)

parameters (provided by the TC-user)

RETURN RESULT-LAST component in TSL messages from SP B to SP A

Component type tag: 10100010 (RETURN RESULT-LAST)

Component length: correct number of octets

Invoke ID tag: 00000010 Invoke ID length: 00000001

Invoke ID: i

Sequence tag: 00110000 (see Note)

Sequence length: correct number of octets (see Note)

Operation code tag: 00000010 (local) or 00000110 (global) (see Note)

Operation code length: correct number of octets (e.g. 00000001 if x is one octet long) (see Note)

Operation code: x (see Note)

parameters (provided by the TC-User)

NOTE – Omitted when no parameter is present.

TEST NUMBER: 2.1.1.1.2 Sheet: 1 of 2

REFERENCE: 3.2.1/Q.774

TITLE: Valid functions; Invoke component, unlinked operations

SUBTITLE: Class 1 single operation invocation; IUT as receiver: report result

PURPOSE: To verify that a Class 1 operation can be successfully invoked and the successful completion of the

operation can be sent

PRE-TEST CONDITIONS: Arrange the TC-User stimulus such that an appropriate TSL message generated at SP B

contains an Invoke component

CONFIGURATION: 1 TYPE OF TEST: VAT and CPT TYPE OF SP: SP

EXPECTED MESSAGE AND COMPONENT FLOW:

SP A (CSL)

INVOKE (i)

TC-INVOKE ind.

<======

TC-RESULT-L req.

RETURN-RESULT-LAST (i)

TEST DESCRIPTION

- 1. Initiate a single operation invocation from SP B to SP A.
- 2. CHECK A: WAS THE INVOKE COMPONENT WITH CORRECT INFORMATION PASSED TO TC-USER BY SP A?
- 3. CHECK B: WAS THE RETURN RESULT-LAST COMPONENT WITH CORRECT INFORMATION SENT BY SP A?
- 4. CHECK C: WAS THE INVOKE ID IN THE RETURN RESULT-LAST COMPONENT THE SAME AS THE ONE IN THE INVOKE COMPONENT?
- 5. CHECK D: WAS THE OPERATION CODE IN THE RETURN RESULT-LAST COMPONENT THE SAME AS THE ONE IN THE INVOKE COMPONENT?

CHECK TABLE FOR COMPONENTS WITHIN MESSAGES

Component portion in TSL messages

Component portion tag: 01101100

Component portion length: correct number of octets INVOKE component in TSL message from SP B to SP A

Component type tag: 10100001 (INVOKE) Component length: correct number of octets

Invoke ID tag: 00000010

TEST NUMBER: 2.1.1.1.2 Sheet: 2 of 2

CHECK TABLE FOR COMPONENTS WITHIN MESSAGES

Operation code tag: 00000010 (local) or 00000110 (global)

Operation code length: correct number of octets (e.g. 00000001 if x is one octet long)

Operation code: x (x represents a valid operation code)

parameters (provided by the TC-User)

RETURN RESULT-LAST component in TSL messages from SP A to SP B

Component type tag: 10100010 (RETURN RESULT-LAST)

Component length: correct number of octets

Invoke ID tag: 00000010 Invoke ID length: 00000001

Invoke ID: i

Sequence tag: 00110000 (see Note)

Sequence length: correct number of octets (see Note)

Operation code tag: 00000010 (local) or 00000110 (global) (see Note)

Operation code length: correct number of octets (e.g. 00000001 if x is one octet long) (see Note)

Operation code: x (see Note)

parameters (provided by the TC-User)

NOTE – Omitted when no parameter is present.

TEST NUMBER: 2.1.1.1.3 Sheet: 1 of 2

REFERENCE: 3.2.1/Q.774

TITLE: Valid functions; Invoke component, unlinked operations

SUBTITLE: Class 1 single operation invocation; IUT as sender: receive error

PURPOSE: To verify that a Class 1 operation can be successfully invoked and the unsuccessful completion of the

operation can be received and delivered to the TC-User

PRE-TEST CONDITIONS:

- 1) Arrange the TC-User stimulus such that an appropriate TSL message generated at SP A contains an Invoke component
- 2) Arrange the data at SP B such that a Return Error component can be generated

CONFIGURATION: 1 TYPE OF TEST: VAT and CPT TYPE OF SP: SP

EXPECTED MESSAGE AND COMPONENT FLOW:

SP A (CSL)

SP B (CSL)

TC-INVOKE req.

INVOKE (i)

RETURN ERROR (i)

TC-U-ERROR ind.

TEST DESCRIPTION

- 1. Initiate a single operation invocation from SP A to SP B.
- 2. CHECK A: WAS THE INVOKE COMPONENT WITH CORRECT INFORMATION SENT BY SP A?
- 3. CHECK B: WAS THE RETURN ERROR COMPONENT WITH CORRECT INFORMATION PASSED TO TC-USER BY SP A?
- 4. CHECK C: WAS THE INVOCATION STATE MACHINE IDLE AT SP A?

CHECK TABLE FOR COMPONENTS WITHIN MESSAGES

Component portion in TSL messages

Component portion tag: 01101100

Component portion length: correct number of octets INVOKE component in TSL message from SP A to SP B

Component type tag: 10100001 (INVOKE) Component length: correct number of octets

Invoke ID tag: 00000010

TEST NUMBER: 2.1.1.1.3 Sheet: 2 of 2

CHECK TABLE FOR COMPONENTS WITHIN MESSAGES

Operation code tag: 00000010 (local) or 00000110 (global)

Operation code length: correct number of octets (e.g. 00000001 if x is one octet long)

Operation code: x (x represents a valid operation code)

parameters (provided by the TC-User)

RETURN ERROR component in TSL messages from SP B to SP A

Component type tag: 10100011 (RETURN ERROR)

Component length: correct number of octets

Invoke ID tag: 00000010 Invoke ID length: 00000001

Invoke ID: i

Error code tag: 00000010 (local) or 00000110 (global)

Error code length: correct number of octets (e.g. 00000001 if y is one octet long)

Error code: y (y is a valid error code) parameters (provided by the TC-User)

TEST NUMBER: 2.1.1.1.4 Sheet: 1 of 2

REFERENCE: 3.2.1/Q.774

TITLE: Valid functions; Invoke component, unlinked operations

SUBTITLE: Class 1 single operation invocation; IUT as receiver: report error

PURPOSE: To verify that a Class 1 operation can be successfully invoked and the unsuccessful completion of the

operation can be sent

PRE-TEST CONDITIONS:

- 1) Arrange the TC-User stimulus such that an appropriate TSL message generated at SP B contains an Invoke component
- 2) Arrange the TC-User at SP A such that a Return-Error component can be generated

CONFIGURATION: 1 TYPE OF TEST: VAT and CPT TYPE OF SP: SP

EXPECTED MESSAGE AND COMPONENT FLOW:

SP A (CSL)

SP B (CSL)

INVOKE (i)

TC-U-ERROR ind.

 $TC ext{-}RESULT ext{-}L$ req.

RETURN-ERROR (i)

TEST DESCRIPTION

- 1. Initiate a single operation invocation from SP B to SP A.
- 2. CHECK A: WAS THE INVOKE COMPONENT WITH CORRECT INFORMATION PASSED TO TC-USER BY SP A?
- 3. CHECK B: WAS THE RETURN ERROR COMPONENT WITH CORRECT INFORMATION SENT BY SP A?
- 4. CHECK C: WAS THE INVOKE ID IN THE RETURN ERROR COMPONENT THE SAME AS THE ONE IN THE INVOKE COMPONENT?
- 5. CHECK D: WAS THE ERROR CODE IN THE RETURN ERROR COMPONENT VALID?

CHECK TABLE FOR COMPONENTS WITHIN MESSAGES

Component portion in TSL messages

Component portion tag: 01101100

Component portion length: correct number of octets

INVOKE component in TSL message from SP B to SP A

Component type tag: 10100001 (INVOKE) Component length: correct number of octets

Invoke ID tag: 00000010

TEST NUMBER: 2.1.1.1.4 Sheet: 2 of 2

CHECK TABLE FOR COMPONENTS WITHIN MESSAGES

Operation code tag: 00000010 (local) or 00000110 (global)

Operation code length: correct number of octets (e.g. 00000001 if x is one octet long)

Operation code: x (x represents a valid operation code)

parameters (provided by the TC-User)

RETURN ERROR COMPONENT in TSL message from SP A to SP B

Component type tag: 10100011 (RETURN ERROR)

Component length: correct number of octets

Invoke ID tag: 00000010 Invoke ID length: 00000001

Invoke ID: i

Error code tag: 00000010 (local) or 00000110 (global)

Error code length: correct number of octets (e.g. 00000001 if y is one octet long)

Error code: y

TEST NUMBER: 2.1.1.1.5 Sheet: 1 of 1

REFERENCE: 3.2.1/Q.774

TITLE: Valid functions; Invoke component, unlinked operations

SUBTITLE: Class 1 single operation invocation; IUT as sender: timer expiry

PURPOSE: To verify that a Class 1 operation can be successfully invoked and the timer expiry indication can be

delivered to the TC-User

PRE-TEST CONDITIONS:

- 1) Arrange the TC-User stimulus such that an appropriate TSL message generated at SP A contains an Invoke component
- 2) Arrange the data at SPB such that no component can be generated

CONFIGURATION: 1 TYPE OF TEST: VAT and CPT TYPE OF SP: SP

EXPECTED MESSAGE AND COMPONENT FLOW:

SP A (CSL)

SP B (CSL)

TC-INVOKE req.

INVOKE (i)

timer expiry for invocation (i)

TC-L-CANCEL ind. (i)

<=======

TEST DESCRIPTION

- 1. Initiate a single operation invocation from SP A to SP B.
- 2. CHECK A: WAS THE INVOKE COMPONENT WITH CORRECT INFORMATION SENT BY SP A?
- 3. CHECK B: WAS THE COMPONENT FLOW AS SHOWN ABOVE?
- 4. CHECK C: WAS THE INVOCATION STATE MACHINE IDLE AT SP A?

CHECK TABLE FOR COMPONENTS WITHIN MESSAGES

Component portion in TSL messages

Component portion tag: 01101100

Component portion length: correct number of octets INVOKE component in TSL message from SP A to SP B

Component type tag: 10100001 (INVOKE) Component length: correct number of octets

Invoke ID tag: 00000010

Invoke ID length: 00000001 (one octet) Invoke ID: i (i represents an integer)

Operation code tag: 00000010 (local) or 00000110 (global)

Operation code length: correct number of octets (e.g. 00000001 if x is one octet long)

Operation code: x (x represents a valid operation code)

TEST NUMBER: 2.1.1.2.1 Sheet: 1 of 2

REFERENCE: 3.2.1/Q.774

TITLE: Valid functions; Invoke component, unlinked operations

SUBTITLE: Class 2 single operation invocation; IUT as sender: receive error

PURPOSE: To verify that a Class 2 operation can be successfully invoked and the failure report can be received and

delivered to the TC-User

PRE-TEST CONDITIONS:

- 1) Arrange the TC-User stimulus such that an appropriate TSL message generated at SP A contains an Invoke component
- 2) Arrange the data at SP B such that a Return Error component can be generated

CONFIGURATION: 1 TYPE OF TEST: VAT and CPT TYPE OF SP: SP


EXPECTED MESSAGE AND COMPONENT FLOW:

SP A (CSL)

SP B (CSL)

TC-INVOKE req.

INVOKE (i)



RETURN ERROR (i)

TC-U-ERROR ind.

TEST DESCRIPTION

- 1. Initiate a single Class 2 operation invocation from SP A to SP B.
- 2. CHECK A: WAS THE INVOKE COMPONENT WITH CORRECT INFORMATION SENT BY SP A?
- 3. CHECK B: WAS THE RETURN ERROR COMPONENT WITH CORRECT INFORMATION PASSED TO TC-USER BY SP A?
- 4. CHECK C: WAS THE INVOCATION STATE MACHINE IDLE AT SP A?

CHECK TABLE FOR COMPONENTS WITHIN MESSAGES

Component portion in TSL messages

Component portion tag: 01101100

Component portion length: correct number of octets INVOKE component in TSL message from SP A to SP B

Component type tag: 10100001 (INVOVE)

Component type tag: 10100001 (INVOKE) Component length: correct number of octets

Invoke ID tag: 00000010

TEST NUMBER: 2.1.1.2.1 Sheet: 2 of 2

CHECK TABLE FOR COMPONENTS WITHIN MESSAGES

Operation code tag: 00000010 (local) or 00000110 (global)

Operation code length: correct number of octets (e.g. 00000001 if x is one octet long)

Operation code: x (x represents a valid operation code)

parameters (provided by the TC-User)

RETURN ERROR COMPONENT in TSL message from SP B to SP A

Component type tag: 10100011 (RETURN ERROR)

Component length: correct number of octets

Invoke ID tag: 00000010 Invoke ID length: 00000001

Invoke ID: i

Error code tag: 00000010 (local) or 00000110 (global)

Error code length: correct number of octets (e.g. 00000001 if y is one octet long)

Error code: y

TEST NUMBER: 2.1.1.2.2 Sheet: 1 of 1

REFERENCE: 3.2.1/Q.774

TITLE: Valid functions; Invoke component, unlinked operations

SUBTITLE: Class 2 single operation invocation; IUT as sender: timer expiry

PURPOSE: To verify that a Class 2 operation can be successfully invoked and the timer expiry indication can be

delivered to the TC-User

PRE-TEST CONDITIONS:

- 1) Arrange the TC-User stimulus such that an appropriate TSL message generated at SP A contains an Invoke component
- 2) Arrange the data at SPB such that no component will be generated

CONFIGURATION: 1 TYPE OF TEST: VAT and CPT TYPE OF SP: SP

EXPECTED MESSAGE AND COMPONENT FLOW:

SP A (CSL)

SP B (CSL)

TC-INVOKE req.

____>

INVOKE (i)

timer expiry for invocation (i)

TC-L-CANCEL ind.

<========

TEST DESCRIPTION

- 1. Initiate a single Class 2 operation invocation from SP A to SP B.
- 2. CHECK A: WAS THE INVOKE COMPONENT WITH CORRECT INFORMATION SENT BY SP A?
- 3. CHECK B: WAS THE COMPONENT FLOW AS SHOWN ABOVE?
- 4. CHECK C: WAS THE TC-USER AT SP A INFORMED OF TIMER EXPIRY?
- 5. CHECK D: WAS THE INVOCATION STATE MACHINE IDLE AT SP A?

CHECK TABLE FOR COMPONENTS WITHIN MESSAGES

Component portion in TSL messages

Component portion tag: 01101100

Component portion length: correct number of octets INVOKE component in TSL message from SP A to SP B

Component type tag: 10100001 (INVOKE) Component length: correct number of octets

Invoke ID tag: 00000010

Invoke ID length: 00000001 (one octet) Invoke ID: i (i represents an integer)

Operation code tag: 00000010 (local) or 00000110 (global)

Operation code length: correct number of octets (e.g. 00000001 if x is one octet long)

Operation code: x (x represents a valid operation code)

TEST NUMBER: 2.1.1.3.1 Sheet: 1 of 2

REFERENCE: 3.2.1/Q.774

TITLE: Valid functions; Invoke component, unlinked operations

SUBTITLE: Class 3 single operation invocation; IUT as sender: receive result

PURPOSE: To verify that a single Class 3 operation can be successfully invoked and the successful report of the

operation can be received and delivered to the TC-User

PRE-TEST CONDITIONS:

- 1) Arrange the TC-User stimulus such that an appropriate TSL message generated at SP A contains an Invoke component
- 2) Arrange the data at SPB such that a Return Result-Last component can be generated

CONFIGURATION: 1 TYPE OF TEST: VAT and CPT TYPE OF SP: SP

EXPECTED MESSAGE AND COMPONENT FLOW:

SP A (CSL)

SP B (CSL)

TC-INVOKE req.

INVOKE (i)

RETURN RESULT-LAST (i)

TC-RESULT-L ind.

TEST DESCRIPTION

- 1. Initiate a single Class 3 operation invocation from SP A to SP B.
- 2. CHECK A: WAS THE INVOKE COMPONENT WITH CORRECT INFORMATION SENT BY SP A?
- 3. CHECK B: WAS THE RETURN RESULT-LAST COMPONENT WITH CORRECT INFORMATION PASSED TO TC-USER BY SP A?
- 4. CHECK C: WAS THE INVOCATION STATE MACHINE IDLE AT SP A?

CHECK TABLE FOR COMPONENTS WITHIN MESSAGES

Component portion in TSL messages

Component portion tag: 01101100

Component portion length: correct number of octets

INVOKE component in TSL message from SP A to SP B $\,$

Component type tag: 10100001 (INVOKE) Component length: correct number of octets

Invoke ID tag: 00000010

TEST NUMBER: 2.1.1.3.1 Sheet: 2 of 2

CHECK TABLE FOR COMPONENTS WITHIN MESSAGES

Operation code tag: 00000010 (local) or 00000110 (global)

Operation code length: correct number of octets (e.g. 00000001 if x is one octet long)

Operation code: x (x represents a valid operation code)

parameters (provided by the TC-User)

RETURN RESULT-LAST component in TSL message from SP B to SP A

Component type tag: 10100011 (RETURN RESULT-LAST)

Component length: correct number of octets

Invoke ID tag: 00000010 Invoke ID length: 00000001

Invoke ID: i

Sequence tag: 00110000 (see Note)

Sequence length: correct number of octets (see Note)

Operation code tag: 00000010 (local) or 00000110 (global) (see Note)

Operation code length: correct number of octets (e.g. 00000001 if x is one octet long) (see Note)

Operation code: x (see Note)

parameters (provided by the TC-User)

NOTE – Omitted when no parameter is present.

TEST NUMBER: 2.1.1.3.2 Sheet: 1 of 1

REFERENCE: 3.2.1/Q.774

TITLE: Valid functions; Invoke component, unlinked operations

SUBTITLE: Class 3 single operation invocation; IUT as sender: timer expiry

PURPOSE: To verify that a Class 3 operation can be successfully invoked and the timer expiry indication can be

delivered to the TC-User

PRE-TEST CONDITIONS:

- 1) Arrange the TC-User stimulus such that an appropriate TSL message generated at SP A contains an Invoke component
- 2) Arrange the data at SPB such that no component will be generated

CONFIGURATION: 1 TYPE OF TEST: VAT and CPT TYPE OF SP: SP

EXPECTED MESSAGE AND COMPONENT FLOW:

SP A (CSL)

SP B (CSL)

 $TC ext{-}INVOKE\ req.$

======>

INVOKE (i)

timer expiry for invocation (i)

TC-L-CANCEL ind.

<=========

TEST DESCRIPTION

- 1. Initiate a Class 3 operation invocation from SP A to SP B.
- 2. CHECK A: WAS THE INVOKE COMPONENT WITH CORRECT INFORMATION SENT BY SP A?
- 3. CHECK B: WAS THE COMPONENT FLOW AS SHOWN ABOVE?
- 4. CHECK C: WAS THE TC-USER AT SP A INFORMED OF TIMER EXPIRY?
- 5. CHECK D: WAS THE INVOCATION STATE MACHINE IDLE AT SP A?

CHECK TABLE FOR COMPONENTS WITHIN MESSAGES

Component portion in TSL messages

Component portion tag: 01101100

Component portion length: correct number of octets INVOKE component in TSL message from SP A to SP B

Component type tag: 10100001 (INVOKE) Component length: correct number of octets

Invoke ID tag: 00000010

Invoke ID length: 00000001 (one octet) Invoke ID: i (i represents an integer)

Operation code tag: 00000010 (local) or 00000110 (global)

Operation code length: correct number of octets (e.g. 00000001 if x is one octet long)

Operation code: x (x represents a valid operation code)

TEST NUMBER: 2.1.1.4.1 Sheet: 1 of 1

REFERENCE: 3.2.1/Q.774

TITLE: Valid functions; Invoke component, unlinked operations

SUBTITLE: Class 4 single operation invocation; IUT as sender

PURPOSE: To verify that a Class 4 operation can be successfully initiated and no response is received.

PRE-TEST CONDITIONS: Arrange the TC-User stimulus such that an appropriate TSL message generated at SP A

contains an Invoke component

CONFIGURATION: 1 TYPE OF TEST: VAT and CPT TYPE OF SP: SP

EXPECTED MESSAGE AND COMPONENT FLOW:

SP A (CSL)

SP B (CSL)

TC-INVOKE req.

INVOKE (i)

INVOKE (I)

timer expiry for invocation (i) *TC-L-CANCEL ind.*

/----

TEST DESCRIPTION

1. Initiate a single Class 4 operation invocation from SP A to SP B.

2. CHECK A: WAS THE INVOKE COMPONENT WITH CORRECT INFORMATION SENT BY SP A?

3. CHECK B: WAS THE TC-USER AT SP A INFORMED OF TIMER EXPIRY?

4. CHECK C: WAS THE INVOCATION STATE MACHINE IDLE AT SP A?

CHECK TABLE FOR COMPONENTS WITHIN MESSAGES

Component portion in TSL messages

Component portion tag: 01101100

Component portion length: correct number of octets INVOKE component in TSL message from SP A to SP B

Component type tag: 10100001 (INVOKE) Component length: correct number of octets

Invoke ID tag: 00000010

Invoke ID length: 00000001 (one octet)
Invoke ID: i (i represents an integer)

Operation code tag: 00000010 (local) or 00000110 (global)

Operation code length: correct number of octets (e.g. 00000001 if x is one octet long)

Operation code: x (x represents a valid operation code)

TEST NUMBER: 2.1.2.1.1			Sheet: 1 of 3	
REFE	ERENCE: 3.2	2.1/Q.774		
TITL	E: Valid fund	ctions; Invoke com	ponent, Linked operations	
SUBT		1 original operation	on invocation; IUT as sender: receive a link	ed Class 1 operation invocation,
PURF		erify that a linked (Class 1 operation can be successfully received an be performed	ed and the successful completion of
PRE-	TEST COND	ITIONS:		
C	omponent		ch that an appropriate TSL message generat t a linked Invoke component can be generat	
CONI	FIGURATION	N: 1	TYPE OF TEST: VAT and CPT	TYPE OF SP: SP
S	ECTED MESS SP A (CSI TC-INVOKE r	, and the second	PONENT FLOW:	SP B (CSL)
=	NVOKE (i)	•		INVOKE (j, i)
	ГС-INVOKE i		`	11 (
	<====== ΓC-RESULT-I			
= R	ETURN-RE	=> SULT-LAST (j)		
	RETURN-RESULT-LAST (
\ \ \ \ \ \ \ \ \ \ \ \ \ \ \ \ \ \ \	TC-RESULT-I	L ind. ===		
TEST	DESCRIPTI			
1.		•	cation from SP A to SP B.	
	2. CHECK A: WAS THE INVOKE COMPONENT WITH CORRECT INFORMATION SENT BY SP A?			
3.	CHECK B:	WAS A LINKEL TC-USER BY SI	O INVOKE COMPONENT WITH CORRE PA?	CT INFORMATION PASSED TO
4.	CHECK C:	WAS THE RETU SENT BY SP A?	JRN RESULT-LAST COMPONENT WIT	H CORRECT INFORMATION
5.	CHECK D: WAS THE INVOKE ID IN THE RETURN RESULT-LAST COMPONENT THE SAME AS THE ONE IN THE INVOKE COMPONENT SENT BY SP B ?			
6.	CHECK E: WAS THE OPERATION CODE IN THE RETURN RESULT-LAST COMPONENT SENT BY SP A THE SAME AS THE ONE IN THE INVOKE COMPONENT SENT BY SP B?			
7.	CHECK F: WAS THE RETURN RESULT-LAST COMPONENT WITH CORRECT INFORMATION PASSED TO TC-USER BY SP A?			
8.	CHECK G:	CHECK G: WAS THE INVOCATION STATE MACHINE IDLE AT SP A?		

TEST NUMBER: 2.1.2.1.1 Sheet: 2 of 3

CHECK TABLE FOR COMPONENTS WITHIN MESSAGES

Component portion in TSL messages

Component portion tag: 01101100

Component portion length: correct number of octets INVOKE component in TSL message from SP A to SP B

Component type tag: 10100001 (INVOKE) Component length: correct number of octets

Invoke ID tag: 00000010

Invoke ID length: 00000001 (one octet) Invoke ID: i (i represents an integer)

Operation code tag: 00000010 (local) or 00000110 (global)

Operation code length: correct number of octets (e.g. 00000001 if x is one octet long)

Operation code: x (x represents a valid operation code)

parameters (provided by the TC-User)

INVOKE component in TSL message sent by SP B

Component type tag: 10100001 (INVOKE) Component length: correct number of octets

Invoke ID tag: 00000010

Invoke ID length: 00000001 (one octet) Invoke ID: j (j represents an integer)

Linked ID tag: 10000000

Linked ID length: 00000001 (one octet)

Linked ID: i

Operation code tag: 00000010 (local) or 00000110 (global)

Operation code length: correct number of octets (e.g. 00000001 if y is one octet long)

Operation code: y (y represents a valid operation code)

parameters (provided by the TC-User)

RETURN RESULT-LAST component in 2nd TSL message sent by SP A

Component type tag: 10100010 (RETURN RESULT-LAST)

Component length: correct number of octets

Invoke ID tag: 00000010 Invoke ID length: 00000001

Invoke ID: j

TEST NUMBER: 2.1.2.1.1 Sheet: 3 of 3

CHECK TABLE FOR COMPONENTS WITHIN MESSAGES

Sequence tag: 00110000 (see Note)

Sequence length: correct number of octets (see Note)

Operation code tag: 00000010 (local) or 00000110 (global) (see Note)

Operation code length: correct number of octets (e.g. 00000001 if y is one octet long) (see Note)

Operation code: y (see Note)

parameters (provided by the TC-User)

RETURN RESULT-LAST component in TSL message from SP B to SP A

Component type tag: 10100010 (RETURN RESULT-LAST)

Component length: correct number of octets

Invoke ID tag: 00000010 Invoke ID length: 00000001

Invoke ID: i

Sequence tag: 00110000 (see Note)

Sequence length: correct number of octets (see Note)

Operation code tag: 00000010 (local) or 00000110 (global) (see Note)

Operation code length: correct number of octets (e.g. 00000001 if x is one octet long) (see Note)

Operation code: x (see Note)

parameters (provided by the TC-User)

NOTE – Omitted when no parameter is present.

TEST NUMBER: 2.1.2.1.2			Sheet: 1 of 3	
REFE	RENCE: 3.2	2.1/Q.774		
TITL	E: Valid fund	ctions; Invoke com	ponent, Linked operations	
SUBT		1 original operation	on invocation; IUT as receiver: send a linked	d Class 1 operation invocation,
PURF		erify that a linked (riginal operation ca	Class 1 operation can be successfully invoke an be performed	d and the successful completion of
PRE-	FEST COND		ge the TC-User stimulus such that an approp ns an Invoke component which will invoke	
	CONFIGURA	ATION: 1	TYPE OF TEST: VAT and CPT	TYPE OF SP: SP
EXPE	CTED MESS	SAGE AND COMI	PONENT FLOW:	
	SP A (CSL			SP B (CSL)
	n n (est	<i>.</i>)		INVOKE (i)
	C-INVOKE is			· ·
	:====== C-INVOKE r			
=	======================================	-		
I	NVOKE (j, i)		
				RETURN RESULT-LAST (j)
	C-RESULT-L			
	:====== C-RESULT-L			
=	======================================	•		
I	RETURN-RE	SULT-LAST (i)		
TEST	DESCRIPTION	ON		
1.	Initiate a lin	ked operation invo	cation from SP B to SP A.	
2.	CHECK A: WAS THE INVOKE COMPONENT WITH CORRECT INFORMATION PASSED TO TC-USER BY SP A?			
3.	CHECK B: WAS A LINKED INVOKE COMPONENT WITH CORRECT INFORMATION SENT BY SP A?			
4.	CHECK C:	IECK C: WAS THE LINKED ID THE SAME AS THE ORIGINAL INVOKE ID SENT BY SP B?		
5.	CHECK D:	D: WAS THE RETURN RESULT-LAST COMPONENT WITH CORRECT INFORMATION PASSED TO TC-USER BY SP A?		
6.	CHECK E:	WAS THE SECOND RETURN RESULT-LAST COMPONENT WITH CORRECT INFORMATION SENT BY SP A?		
7.	CHECK F:	F: WAS THE INVOKE ID IN THE SECOND RETURN RESULT-LAST COMPONENT THE SAME AS THE ONE IN THE ORIGINAL INVOKE COMPONENT SENT BY SP B?		
8.	CHECK G:	IECK G: WAS THE OPERATION CODE IN THE SECOND RETURN RESULT-LAST COMPONENT THE SAME AS THE ONE IN THE ORIGINAL INVOKE COMPONENT?		
9.	CHECK H: WAS THE INVOCATION STATE MACHINE IDLE AT SP A?			

TEST NUMBER: 2.1.2.1.2 Sheet: 2 of 3

CHECK TABLE FOR COMPONENTS WITHIN MESSAGES

Component portion in TSL messages

Component portion tag: 01101100

Component portion length: correct number of octets

INVOKE component in initial TSL message from SP B to SP A

Component type tag: 10100001 (INVOKE) Component length: correct number of octets

Invoke ID tag: 00000010

Invoke ID length: 00000001 (one octet) Invoke ID: i (i represents an integer)

Operation code tag: 00000010 (local) or 00000110 (global)

Operation code length: correct number of octets (e.g. 00000001 if x is one octet long)

Operation code: x (x represents a valid operation code)

parameters (provided by the TC-User)

INVOKE component in TSL message sent from SP A to SP B

Component type tag: 10100001 (INVOKE) Component length: correct number of octets

Invoke ID tag: 00000010

Invoke ID length: 00000001 (one octet) Invoke ID: j (j represents an integer)

Linked ID tag: 10000000

Linked ID length: 00000001 (one octet)

Linked ID: i

Operation code tag: 00000010 (local) or 00000110 (global)

Operation code length: correct number of octets (e.g. 00000001 if y is one octet long)

Operation code: y (y represents a valid operation code)

parameters (provided by the TC-User)

RETURN RESULT-LAST component in TSL message sent by SP B

Component type tag: 10100010 (RETURN RESULT-LAST)

Component length: correct number of octets

Invoke ID tag: 00000010 Invoke ID length: 00000001

Invoke ID: j

TEST NUMBER: 2.1.2.1.2 Sheet: 3 of 3

CHECK TABLE FOR COMPONENTS WITHIN MESSAGES

Sequence tag: 00110000 (see Note)

Sequence length: correct number of octets (see Note)

Operation code tag: 00000010 (local) or 00000110 (global) (see Note)

Operation code length: correct number of octets (e.g. 00000001 if y is one octet long) (see Note)

Operation code: y (see Note)

parameters (provided by the TC-User)

RETURN RESULT-LAST component in TSL message sent by SP A

Component type tag: 10100010 (RETURN RESULT-LAST)

Component length: correct number of octets

Invoke ID tag: 00000010 Invoke ID length: 00000001

Invoke ID: i

Sequence tag: 00110000 (see Note)

Sequence length: correct number of octets (see Note)

Operation code tag: 00000010 (local) or 00000110 (global) (see Note)

Operation code length: correct number of octets (e.g. 00000001 if x is one octet long) (see Note)

Operation code: x (see Note)

parameters (provided by the TC-User)

NOTE – Omitted when no parameter is present.

TEST NUMBER: 2.1.2.1.3 Sheet: 1 of 3 REFERENCE: 3.2.1/Q.774 TITLE: Valid functions; Invoke component, Linked operations SUBTITLE: Class 1 original operation invocation; IUT as sender: receive a linked Class 1 operation invocation, report error To verify that a linked Class 1 operation can be successfully received and the reporting error will not PURPOSE: impact the completion of the original operation PRE-TEST CONDITIONS: 1) Arrange the TC-User stimulus such that an appropriate TSL message generated at SP A contains an Invoke component 2) Arrange the data at SP B such that a linked invocation can be generated TYPE OF TEST: VAT and CPT CONFIGURATION: 1 TYPE OF SP: SP EXPECTED MESSAGE AND COMPONENT FLOW: SP A (CSL) SP B (CSL) TC-INVOKE req. INVOKE (i) INVOKE (j, i) TC-INVOKE ind. TC-U-ERROR req. **RETURN-ERROR** (j) RETURN-RESULT-LAST (i) TC-RESULT-L ind. **TEST DESCRIPTION** Initiate a linked operation invocation from SP A to SP B. 2. CHECK A: WAS THE INVOKE COMPONENT WITH CORRECT INFORMATION SENT BY SP A? CHECK B: WAS A LINKED INVOKE COMPONENT WITH CORRECT INFORMATION PASSED TO 3. TC-USER BY SP A? 4. CHECK C: WAS THE RETURN ERROR COMPONENT WITH CORRECT INFORMATION SENT BY SP A? 5. CHECK D: WAS THE INVOKE ID IN THE RETURN ERROR COMPONENT THE SAME AS THE ONE IN THE INVOKE COMPONENT SENT BY SP B? CHECK E: WAS THE RETURN RESULT-LAST COMPONENT WITH CORRECT INFORMATION 6. PASSED TO TC-USER BY SP A? 7. CHECK F: WAS THE INVOCATION STATE MACHINE IDLE AT SP A?

TEST NUMBER: 2.1.2.1.3 Sheet: 2 of 3

CHECK TABLE FOR COMPONENTS WITHIN MESSAGES

Component portion in TSL messages

Component portion tag: 01101100

Component portion length: correct number of octets INVOKE component in TSL message from SP A to SP B

Component type tag: 10100001 (INVOKE) Component length: correct number of octets

Invoke ID tag: 00000010

Invoke ID length: 00000001 (one octet) Invoke ID: i (i represents an integer)

Operation code tag: 00000010 (local) or 00000110 (global)

Operation code length: correct number of octets (e.g. 00000001 if x is one octet long)

Operation code: x (x represents a valid operation code)

parameters (provided by the TC-User)

INVOKE component in the TSL messages sent by SP B

Component type tag: 10100001 (INVOKE) Component length: correct number of octets

Invoke ID tag: 00000010

Invoke ID length: 00000001 (one octet) Invoke ID: j (j represents an integer)

Linked ID tag: 10000000

Linked ID length: 00000001 (one octet)

Linked ID: i

Operation code tag: 00000010 (local) or 00000110 (global)

Operation code length: correct number of octets (e.g. 00000001 if y is one octet long)

Operation code: y (y represents a valid operation code)

parameters (provided by the TC-User)

RETURN ERROR component in the TSL message sent by SP A

Component type tag: 10100010 (RETURN ERROR)

Component length: correct number of octets

Invoke ID tag: 00000010 Invoke ID length: 00000001

Invoke ID: j

TEST NUMBER: 2.1.2.1.3 Sheet: 3 of 3

CHECK TABLE FOR COMPONENTS WITHIN MESSAGES

Error code tag: 00000010 (local) or 00000110 (global) (see Note)

Error code length: correct number of octets (e.g. 00000001 if z is one octet long) (see Note)

Error code: z (see Note)

parameters (provided by the TC-User)

RETURN RESULT-LAST component in the TSL message sent by SP B

Component type tag: 10100010 (RETURN RESULT-LAST)

Component length: correct number of octets

Invoke ID tag: 00000010 Invoke ID length: 00000001

Invoke ID: i

Sequence tag: 00110000 (see Note)

Sequence length: correct number of octets (see Note)

Operation code tag: 00000010 (local) or 00000110 (global) (see Note)

Operation code length: correct number of octets (e.g. 00000001 if x is one octet long) (see Note)

Operation code: x (see Note)

parameters (provided by the TC-User)

NOTE – Omitted when no parameter is present.

TEST NUMBER: 2.1.2.1.4				Sheet: 1 of 3	
REFERENCE: 3.2.1/Q.774					
TITLE: Valid functions; Invoke component, Linked operations					
SUBTITLE: Class 1 original operation invocation; IUT as receiver: send a linked Class 1 operation invocation, receive error					
PURPOSE: To verify that a linked Class 1 operation can be successfully invoked and the receiving error will not impact the completion of the original operation					
PRE-TEST CONDITIONS: Arrange the TC-User stimulus such that an appropriate TSL message generated at SP B contains an Invoke component					
CONFIGURATION: 1			TYPE OF TEST: VAT and CPT	TYPE OF SP: SP	
EXPECTED MESSAGE AND COMPONENT FLOW					
S	SP A (CSL) SP B (CSL)				
				INVOKE (i)	
7	C-INVOKE i	nd.			
<=====================================					
	TC-INVOKE req.				
$ \begin{array}{ccc} \hline \text{INVOKE } (\mathbf{j}, \mathbf{i}) & \longrightarrow \\ \end{array} $					
_	TOKE (J, I	,	,	DETUDNIEDDAD (;)	
_		. 7		RETURN ERROR (j)	
TC-U-ERROR ind. <====================================					
TC-RESULT-L req.					
========>					
RETURN-RESULT-LAST (i) ———————————————————————————————————					
TEST DESCRIPTION					
1.	Initiate a linked operation invocation from SP B to SP A.				
2.	CHECK A: WAS THE INVOKE COMPONENT WITH CORRECT INFORMATION PASSED TO TC-USER BY SP A?				
3.	CHECK B: WAS A LINKED INVOKE COMPONENT WITH CORRECT INFORMATION SENT BY SP A?				
4.	CHECK C:	C: WAS THE LINKED ID THE SAME AS THE ORIGINAL INVOKE ID SENT BY SP B?			
5.	CHECK D: WAS THE RETURN ERROR COMPONENT WITH CORRECT INFORMATION PASSED TO TC-USER BY SP A?				
6.	CHECK E: WAS THE RETURN RESULT-LAST COMPONENT WITH CORRECT INFORMATION SENT BY SP A?				
7.	CHECK F: WAS THE INVOKE ID IN THE RETURN RESULT-LAST COMPONENT THE SAME AS THE ONE IN THE ORIGINAL INVOKE COMPONENT SENT BY SP B ?				
8.	CHECK G: WAS THE INVOCATION STATE MACHINE IDLE AT SP A?				

TEST NUMBER: 2.1.2.1.4 Sheet: 2 of 3

CHECK TABLE FOR COMPONENTS WITHIN MESSAGES

Component portion in TSL messages

Component portion tag: 01101100

Component portion length: correct number of octets INVOKE component in TSL message from SP B to SP A

Component type tag: 10100001 (INVOKE) Component length: correct number of octets

Invoke ID tag: 00000010

Invoke ID length: 00000001 (one octet) Invoke ID: i (i represents an integer)

Operation code tag: 00000010 (local) or 00000110 (global)

Operation code length: correct number of octets (e.g. 00000001 if x is one octet long)

Operation code: x (x represents a valid operation code)

parameters (provided by the TC-User)

INVOKE component in TSL messages by SP A

Component type tag: 10100001 (INVOKE) Component length: correct number of octets

Invoke ID tag: 00000010

Invoke ID length: 00000001 (one octet) Invoke ID: j (j represents an integer)

Linked ID tag: 10000000

Linked ID length: 00000001 (one octet)

Linked ID: i

Operation code tag: 00000010 (local) or 00000110 (global)

Operation code length: correct number of octets (e.g. 00000001 if y is one octet long)

Operation code: y (y represents a valid operation code)

parameters (provided by the TC-User)

RETURN ERROR component in TSL message sent by SP B

Component type tag: 10100011 (RETURN ERROR)

Component length: correct number of octets

Invoke ID tag: 00000010 Invoke ID length: 00000001

Invoke ID: j

TEST NUMBER: 2.1.2.1.4 Sheet: 3 of 3

CHECK TABLE FOR COMPONENTS WITHIN MESSAGES

Error code tag: 00000010 (local) or 00000110 (global)

Error code length: correct number of octets (e.g. 00000001 if z is one octet long)

Error code: z

parameters (provided by the TC-User)

RETURN RESULT-LAST component in TSL message sent by SP A

Component type tag: 10100010 (RETURN RESULT-LAST)

Component length: correct number of octets

Invoke ID tag: 00000010 Invoke ID length: 00000001

Invoke ID: i

Sequence tag: 00110000 (see Note)

Sequence length: correct number of octets (see Note)

Operation code tag: 00000010 (local) or 00000110 (global) (see Note)

Operation code length: correct number of octets (e.g. 00000001 if x is one octet long) (see Note)

Operation code: x (see Note)

parameters (provided by the TC-User)

NOTE – Omitted when no parameter is present.

TEST NUMBER: 2.1.2.2.1 Sheet: 1 of 2

REFERENCE: 3.2.1/Q.774

TITLE: Valid functions; Invoke component, Linked operations

SUBTITLE: Class 4 original operation invocation; IUT as sender: receive a linked Class 2 operation invocation, no

outcome

PURPOSE: To verify that a linked Class 2 operation can be successfully received and the successful completion of

the original Class 4 operation can be performed

PRE-TEST CONDITIONS:

1) Arrange the TC-User stimulus such that an appropriate TSL message generated at SP A contains a Class 4 Invoke component

2) Arrange the data at SP B such that a linked Class 2 Invoke component can be generated

CONFIGURATION: 1 TYPE OF TEST: VAT and CPT TYPE OF SP: SP

EXPECTED MESSAGE AND COMPONENT FLOW:

SP A (CSL)

SP B (CSL)

TC-INVOKE req.

INVOKE (i)

INVOKE (j, i)

TC-INVOKE ind.

timer expiry for invocation (i)

TC-L-CANCEL ind.

TEST DESCRIPTION

- 1. Initiate a linked operation invocation from SP A to SP B.
- 2. CHECK A: WAS THE INVOKE COMPONENT WITH CORRECT INFORMATION SENT BY SP A?
- 3. CHECK B: WAS A LINKED INVOKE COMPONENT WITH CORRECT INFORMATION PASSED TO TC-USER BY SP A?
- 4. CHECK C: WAS THE INVOCATION STATE MACHINE IDLE AT SP A?

CHECK TABLE FOR COMPONENTS WITHIN MESSAGES

Component portion in TSL messages

Component portion tag: 01101100

Component portion length: correct number of octets INVOKE component in TSL message from SP A to SP B

Component type tag: 10100001 (INVOKE) Component length: correct number of octets

Invoke ID tag: 00000010

TEST NUMBER: 2.1.2.2.1 Sheet: 2 of 2

CHECK TABLE FOR COMPONENTS WITHIN MESSAGES

Operation code tag: 00000010 (local) or 00000110 (global)

Operation code length: correct number of octets (e.g. 00000001 if x is one octet long)

Operation code: x (x represents a valid operation code)

parameters (provided by the TC-User)

INVOKE component in TSL message sent by SP B

Component type tag: 10100001 (INVOKE) Component length: correct number of octets

Invoke ID tag: 00000010

Invoke ID length: 00000001 (one octet)
Invoke ID: j (j represents an integer)

Linked ID tag: 10000000

Linked ID length: 00000001 (one octet)

Linked ID: i

Operation code tag: 00000010 (local) or 00000110 (global)

Operation code length: correct number of octets (e.g. 00000001 if y is one octet long)

Operation code: y (y represents a valid operation code)

parameters (provided by the TC-User)

TEST NUMBER: 2.1.2.2.2 Sheet: 1 of 2

REFERENCE: 3.2.1/Q.774

TITLE: Valid functions; Invoke component, Linked operations

SUBTITLE: Class 4 original operation invocation; IUT as receiver: send a linked Class 2 operation invocation, timer

expiry

PURPOSE: To verify that a linked Class 2 operation can be successfully invoked and the successful completion of

the original Class 4 operation can be performed

PRE-TEST CONDITIONS: Arrange the TC-User stimulus such that an appropriate TSL message generated at SP B

contains an Invoke component which will invoke a Class 2 linked operation

CONFIGURATION: 1 TYPE OF TEST: VAT and CPT

TYPE OF SP: SP

SP B (CSL)

EXPECTED MESSAGE AND COMPONENT FLOW:

SP A (CSL)

INVOKE (i)

TC-INVOKE ind.

TC-INVOKE req.

---->

INVOKE (j, i)

timer expiry for invocation (j)

TC-L-CANCEL ind.

TEST DESCRIPTION

- 1. Initiate a linked operation invocation from SP B to SP A.
- 2. CHECK A: WAS THE INVOKE COMPONENT WITH CORRECT INFORMATION PASSED TO TC-USER BY SP A?
- 3. CHECK B: WAS A LINKED INVOKE COMPONENT WITH CORRECT INFORMATION SENT BY SP A?
- 4. CHECK C: WAS THE LINKED ID THE SAME AS THE ORIGINAL INVOKE ID SENT BY SP B?
- 5. CHECK D: WAS THE INVOCATION STATE MACHINE IDLE AT SP A?

CHECK TABLE FOR COMPONENTS WITHIN MESSAGES

Component portion in TSL messages

Component portion tag: 01101100

Component portion length: correct number of octets

INVOKE component in initial TSL message from SP B to SP A

Component type tag: 10100001 (INVOKE) Component length: correct number of octets

Invoke ID tag: 00000010

TEST NUMBER: 2.1.2.2.2 Sheet: 2 of 2

CHECK TABLE FOR COMPONENTS WITHIN MESSAGES

Operation code tag: 00000010 (local) or 00000110 (global)

Operation code length: correct number of octets (e.g. 00000001 if x is one octet long)

Operation code: x (x represents a valid operation code)

parameters (provided by the TC-User)

INVOKE component in TSL message sent from SP A to SP B

Component type tag: 10100010 (INVOKE) Component length: correct number of octets

Invoke ID tag: 00000010

Invoke ID length: 00000001 (one octet)

Invoke ID: j (j represents) Linked ID tag: 10000000

Linked ID length: 00000001 (one octet)

Linked ID: i

Operation code tag: 00000010 (local) or 00000110 (global)

Operation code length: correct number of octets (e.g. 00000001 if y is one octet long)

Operation code: y (y represents a valid operation code)

parameters (provided by the TC-User)

TEST NUMBER: 2.1.3.1.1 Sheet: 1 of 2

REFERENCES: 3.2.1/Q.774; 3.7.1/Q.772

TITLE: Valid functions; Remote Reject

SUBTITLE: Remote Reject by CSL; General problem code

PURPOSE: To verify that a remote rejection by CSL with general problem code can be delivered to the TC-User

PRE-TEST CONDITIONS:

- 1) Arrange the TC-User stimulus such that an appropriate TSL message generated at SP A contains an Invoke component
- 2) Arrange the data at SPB such that a Reject component with general problem code can be generated

CONFIGURATION: 1 TYPE OF TEST: VAT TYPE OF SP: SP

EXPECTED MESSAGE AND COMPONENT FLOW:

SP A (CSL)

SP B (CSL)

TC-INVOKE req.

INVOKE (i)



REJECT (i)

 $TC ext{-}R ext{-}REJECT$ ind.

TEST DESCRIPTION

- 1. Initiate a single Class 1 operation invocation from SP A to SP B.
- 2. CHECK A: WAS THE INVOKE COMPONENT WITH CORRECT INFORMATION SENT BY SP A?
- 3. CHECK B: WAS THE REJECT COMPONENT WITH CORRECT INFORMATION PAS SED TO TC-USER BY SP A?
- 4. CHECK C: WAS THE INVOCATION STATE MACHINE IDLE AT SP A?

CHECK TABLE FOR COMPONENTS WITHIN MESSAGES

Component portion in TSL messages

Component portion tag: 01101100

Component portion length: correct number of octets INVOKE component in TSL message from SP A to SP B

Component type tag: 10100001 (INVOKE) Component length: correct number of octets

Invoke ID tag: 00000010

TEST NUMBER: 2.1.3.1.1 Sheet: 2 of 2

CHECK TABLE FOR COMPONENTS WITHIN MESSAGES

Operation code tag: 00000010 (local) or 00000110 (global)

Operation code length: correct number of octets (e.g. 00000001 if x is one octet long)

Operation code: x (x represents a valid operation code)

parameters (provided by the TC-User)

REJECT component in TSL message sent from SP B to SP A

Component type tag: 10100100 (REJECT)
Component length: correct number of octets

Invoke ID tag: 00000010 Invoke ID length: 00000001

Invoke ID: i

Problem code tag: 10000000 (General Problem)

Problem code length: 00000001

Problem code: 00000000 (unrecognized component)

TEST NUMBER: 2.1.3.1.2 Sheet: 1 of 2 REFERENCES: 3.2.1/Q.774; 3.7.2/Q.772 TITLE: Valid functions; Remote Reject SUBTITLE: Remote Reject by CSL; Invoke problem code PURPOSE: To verify that the remote rejection by CSL with Invoke problem code can be received and delivered to the TC-User PRE-TEST CONDITIONS: 1) Arrange the TC-User stimulus such that an appropriate TSL message generated at SP B contains an Invoke component 2) Arrange the data at SP B such that a Reject component with Invoke problem code can be generated CONFIGURATION: 1 TYPE OF TEST: VAT TYPE OF SP: SP EXPECTED MESSAGE AND COMPONENT FLOW: SP A (CSL) SP B (CSL) **INVOKE (i)** TC-INVOKE ind. TC-INVOKE req. INVOKE (j,i) REJECT (j) TC-R-REJECT ind. TEST DESCRIPTION 1. Initiate a linked Class 1 operation invocation from SP B to SP A. 2. CHECK A: WAS THE INVOKE COMPONENT WITH CORRECT INFORMATION PASSED TO TC-USER BY SP A? CHECK B: WAS THE REJECT COMPONENT WITH CORRECT INFORMATION PASSED TO 3. TC-USER BY SP A? CHECK C: WAS THE INVOCATION STATE MACHINE IDLE AT SP A? CHECK TABLE FOR COMPONENTS WITHIN MESSAGES Component portion in TSL messages Component portion tag: 01101100 Component portion length: correct number of octets INVOKE component in TSL message from SP B to SP A Component type tag: 10100001 (INVOKE) Component length: correct number of octets Invoke ID tag: 00000010 Invoke ID length: 00000001 (one octet)

Invoke ID: i (i represents an integer)

TEST NUMBER: 2.1.3.1.2 Sheet: 2 of 2

CHECK TABLE FOR COMPONENTS WITHIN MESSAGES

Operation code tag: 00000010 (local) or 00000110 (global)

Operation code length: correct number of octets (e.g. 00000001 if x is one octet long)

Operation code: x (x represents an operation code)

parameters (provided by the TC-User)

INVOKE component in TSL message from SP A to SP B

Component type tag: 10100001 (INVOKE) Component length: correct number of octets

Invoke ID tag: 00000010

Invoke ID length: 00000001 (one octet)
Invoke ID: j (j represents an integer)

Linked ID tag: 10000000

Linked ID length: 00000001 (one octet)

Linked ID: i

Operation code tag: 00000010 (local) or 00000110 (global)

Operation code length: correct number of octets (e.g. 00000001 if y is one octet long)

Operation code: y (y represents a valid operation code)

parameters (provided by the TC-User)

REJECT component in TSL messages from SP B to SP A

Component type tag: 10100100 (REJECT) Component length: correct number of octets

Invoke ID tag: 00000010 Invoke ID length: 00000001

Invoke ID: j

Problem code tag: 10000001 (INVOKE)

Problem code length: 00000001

Problem code: 00000101 (unrecognized linked ID)

TEST NUMBER: 2.1.3.1.3 Sheet: 1 of 2 REFERENCE: 3.2.1/Q.774; 3.7.3/Q.772 TITLE: Valid functions; Remote Reject SUBTITLE: Remote Reject by CSL; Return Result problem code PURPOSE: To verify that a single Class 1 operation can be successfully invoked and the remote rejection can be received and delivered to the TC-User PRE-TEST CONDITIONS: 1) Arrange the TC-User stimulus such that an appropriate TSL message generated at SP B contains an Invoke component 2) Arrange the data at SP B such that a Reject component can be generated TYPE OF TEST: VAT CONFIGURATION: 1 TYPE OF SP: SP EXPECTED MESSAGE AND COMPONENT FLOW: SP A (CSL) SP B (CSL) **INVOKE (i)** TC-INVOKE ind. TC-RESULT-L req. RETURN RESULT-LAST (i) REJECT (i) TC-R-REJECT ind. <========= TEST DESCRIPTION 1. Initiate a single Class 1 operation invocation from SP B to SP A. 2. CHECK A: WAS THE INVOKE COMPONENT WITH CORRECT INFORMATION PASSED TO TC-USER BY SP A? CHECK B: WAS THE REJECT COMPONENT WITH CORRECT INFORMATION PASSED TO 3. TC-USER BY SP A? CHECK TABLE FOR COMPONENTS WITHIN MESSAGES Component portion in TSL messages Component portion tag: 01101100 Component portion length: correct number of octets INVOKE component in TSL message from SP B to SP A Component type tag: 10100001 (INVOKE)

Invoke ID: i (i represents an integer)

Invoke ID length: 00000001 (one octet)

Invoke ID tag: 00000010

Component length: correct number of octets

TEST NUMBER: 2.1.3.1.3 Sheet: 2 of 2

CHECK TABLE FOR COMPONENTS WITHIN MESSAGES

Operation code tag: 00000010 (local) or 00000110 (global)

Operation code length: correct number of octets (e.g. 00000001 if x is one octet long)

Operation code: x (x represents a valid operation code)

parameters (provided by the TC-User)

RETURN RESULT-LAST component in TSL message from SP A to SP B

Component type tag: 10100010 (RETURN RESULT-LAST)

Component length: correct number of octets

Invoke ID tag: 00000010 Invoke ID length: 00000001

Invoke ID: i

Sequence tag: 00110000 (see Note)

Sequence length: correct number of octets (see Note)

Operation code tag: 00000010 (local) or 00000110 (global) (see Note)

Operation code length: correct number of octets (e.g. 00000001 if x is one octet long) (see Note)

Operation code: x (see Note)

Parameters (provided by the TC-User)

REJECT component in TSL message from SP B to SP A

Component type tag: 10100100 (REJECT) Component length: correct number of octets

Invoke ID tag: 00000010 Invoke ID length: 00000001

Invoke ID: i

Problem code tag: 10000010 (RETURN RESULT)

Problem code length: 00000001

Problem code: 00000000 (unrecognized Invoke ID) NOTE – Omitted when no parameter is present. TEST NUMBER: 2.1.3.1.4 Sheet: 1 of 2 REFERENCE: 3.2.1/Q.774; 3.7.4/Q.772 TITLE: Valid functions; Remote Reject SUBTITLE: Remote Reject by CSL; Return Error problem code PURPOSE: To verify that a single Class 1 operation can be successfully invoked and the remote rejection can be received and delivered to the TC-User PRE-TEST CONDITIONS: 1) Arrange the TC-User stimulus such that an appropriate TSL message generated at SP B contains an Invoke component 2) Arrange the data at SP B such that a Reject component can be generated TYPE OF TEST: VAT CONFIGURATION: 1 TYPE OF SP: SP EXPECTED MESSAGE AND COMPONENT FLOW: SP A (CSL) SP B (CSL) **INVOKE (i)** TC-INVOKE ind. TC-U-ERROR req. RETURN ERROR (i) REJECT (i) TC-R-REJECT ind. TEST DESCRIPTION 1. Initiate a single Class 1 operation invocation from SP B to SP A. CHECK A: WAS THE INVOKE COMPONENT WITH CORRECT INFORMATION PASSED TO 2. TC-USER BY SP A? CHECK B: WAS THE REJECT COMPONENT WITH CORRECT INFORMATION PASSED TO TC-USER BY SP A? CHECK TABLE FOR COMPONENTS WITHIN MESSAGES Component portion in TSL messages Component portion tag: 01101100 Component portion length: correct number of octets INVOKE component in TSL message from SP B to SP A Component type tag: 10100001 (INVOKE) Component length: correct number of octets Invoke ID tag: 00000010 Invoke ID length: 00000001 (one octet)

Invoke ID: i (i represents an integer)

TEST NUMBER: 2.1.3.1.4 Sheet: 2 of 2

CHECK TABLE FOR COMPONENTS WITHIN MESSAGES

Operation code tag: 00000010 (local) or 00000110 (global)

Operation code length: correct number of octets (e.g. 00000001 if x is one octet long)

Operation code: x (x represents a valid operation code)

parameters (provided by the TC-User)

RETURN ERROR component in TSL message from SP A to SP B

Component type tag: 10100011 (RETURN ERROR)

Component length: correct number of octets

Invoke ID tag: 00000010 Invoke ID length: 00000001

Invoke ID: i

Error code tag: 00000010 (local) or 00000110 (global)

Error code length: correct number of octets (e.g. 00000001 if y is one octet long)

Error code: y

parameters (provided by the TC-User)

REJECT component in TSL message from SP B to SP A

Component type tag: 10100100 (REJECT)
Component length: correct number of octets

Invoke ID tag: 00000010 Invoke ID length: 00000001

Invoke ID: i

Problem code tag: 10000011 (RETURN ERROR)

Problem code length: 00000001

Problem code: 00000001 (unrecognized Invoke ID)

TEST NUMBER: 2.1.3.2.1 Sheet: 1 of 2

REFERENCE: 3.2.1/Q.774; 3.7.2/Q.772

TITLE: Valid functions; Remote Reject

SUBTITLE: Remote Reject by TC-User; Invoke problem code

PURPOSE: To verify that the remote rejection by TC-User with Invoked problem code can be received and delivered

to the TC-User

PRE-TEST CONDITIONS:

- 1) Arrange the TC-User stimulus such that an appropriate TSL message generated at SP A contains an Invoke component
- 2) Arrange the data at SPB such that a Reject component can be generated

CONFIGURATION: 1 TYPE OF TEST: VAT TYPE OF SP: SP

EXPECTED MESSAGE AND COMPONENT FLOW:

SP A (CSL)

SP B (CSL)

TC-INVOKE req.

INVOKE (i)

REJECT (i)

TC-U-REJECT ind.

TEST DESCRIPTION

- 1. Initiate a single Class 1 operation invocation from SP A to SP B.
- 2. CHECK A: WAS THE INVOKE COMPONENT WITH CORRECT INFORMATION SENT BY SP A?
- 3. CHECK B: WAS THE REJECT COMPONENT WITH CORRECT INFORMATION PASSED TO TC-USER BY SP A?
- 4. CHECK C: WAS THE INVOCATION STATE MACHINE IDLE AT SP A?

CHECK TABLE FOR COMPONENTS WITHIN MESSAGES

Component portion in TSL messages

Component portion tag: 01101100

Component portion length: correct number of octets INVOKE component in TSL message from SP A to SP B

Component type tag: 10100001 (INVOKE) Component length: correct number of octets

Invoke ID tag: 00000010

TEST NUMBER: 2.1.3.2.1 Sheet: 2 of 2

CHECK TABLE FOR COMPONENTS WITHIN MESSAGES

Operation code tag: 00000010 (local) or 00000110 (global)

Operation code length: correct number of octets (e.g. 00000001 if x is one octet long)

Operation code: x (x represents an operation code)

parameters (provided by the TC-User)

REJECT component in TSL message from SP B to SP A

Component type tag: 10100100 (REJECT)
Component length: correct number of octets

Invoke ID tag: 00000010 Invoke ID length: 00000001

Invoke ID: i

Problem code tag: 10000001 (RETURN ERROR)

Problem code length: 00000001

Problem code: 00000000 (unrecognized Invoke ID)

TEST NUMBER: 2.1.3.2.2 Sheet: 1 of 2 REFERENCE: 3.2.1/Q.774; 3.7.3/Q.772 TITLE: Valid functions; Remote Reject SUBTITLE: Remote Reject by TC-User; Return Result problem code PURPOSE: To verify that the remote rejection by TC-User with Return Result problem code can be received and delivered to the TC-User PRE-TEST CONDITIONS: 1) Arrange the TC-User stimulus such that an appropriate TSL message generated at SP B contains an Invoke component 2) Arrange the data at SP B such that a Reject component with Return Result problem code can be generated CONFIGURATION: 1 TYPE OF TEST: VAT TYPE OF SP: SP EXPECTED MESSAGE AND COMPONENT FLOW: SP A (CSL) SP B (CSL) **INVOKE (i)** TC-INVOKE ind. TC-RESULT-L req. RETURN RESULT-LAST (i) REJECT (i) TC-U-REJECT ind. TEST DESCRIPTION 1. Initiate a single Class 1 operation invocation from SP B to SP A. CHECK A: WAS THE INVOKE COMPONENT WITH CORRECT INFORMATION PASSED TO 2. TC-USER BY SP A? CHECK B: WAS THE REJECT COMPONENT WITH CORRECT INFORMATION PAS SED TO TC-USER BY SP A? CHECK TABLE FOR COMPONENTS WITHIN MESSAGES Component portion in TSL messages Component portion tag: 01101100 Component portion length: correct number of octets INVOKE component in TSL message from SP B to SP A Component type tag: 10100001 (INVOKE) Component length: correct number of octets Invoke ID tag: 00000010 Invoke ID length: 00000001 (one octet) Invoke ID: i (i represents an integer)

TEST NUMBER: 2.1.3.2.2 Sheet: 2 of 2

CHECK TABLE FOR COMPONENTS WITHIN MESSAGES

Operation code tag: 00000010 (local) or 00000110 (global)

Operation code length: correct number of octets (e.g. 00000001 if x is one octet long)

Operation code: x (x represents an operation code)

parameters (provided by the TC-User)

RETURN RESULT-LAST component in TSL message from SP A to SP B

Component type tag: 10100010 (RETURN RESULT-LAST)

Component length: correct number of octets

Invoke ID tag: 00000010 Invoke ID length: 00000001

Invoke ID: i

Sequence tag: 00110000 (see Note)

Sequence length: correct number of octets (see Note)

Operation code tag: 00000010 (local) or 00000110 (global) (see Note)

Operation code length: correct number of octets (e.g. 00000001 if x is one octet long) (see Note)

Operation code: x (see Note)

parameters (provided by the TC-User)

REJECT component in TSL message from SP B to SP A

Component type tag: 10100100 (REJECT)
Component length: correct number of octets

Invoke ID tag: 00000010 Invoke ID length: 00000001

Invoke ID: i

Problem code tag: 10000010 (RETURN RESULT)

Problem code length: 00000001

Problem code: 00000010 (wrong type parameter) NOTE – Omitted when no parameter is present. TEST NUMBER: 2.1.3.2.3 Sheet: 1 of 2 REFERENCE: 3.2.1/Q.774; 3.7.4/Q.772 TITLE: Valid functions; Remote Reject SUBTITLE: Remote Reject by TC-User; Return Error problem code PURPOSE: To verify that the remote rejection by TC-User with Return Error problem code can be received and delivered to the TC-User PRE-TEST CONDITIONS: 1) Arrange the TC-User stimulus such that an appropriate TSL message generated at SP B contains an Invoke component 2) Arrange the data at SP B such that a Reject component with Return Error problem code can be generated TYPE OF SP: SP CONFIGURATION: 1 TYPE OF TEST: VAT EXPECTED MESSAGE AND COMPONENT FLOW: SP A (CSL) SP B (CSL) **INVOKE (i)** TC-INVOKE ind. TC-U-ERROR req. RETURN ERROR (i) REJECT (i) TC-U-REJECT ind. <========= TEST DESCRIPTION 1. Initiate a single Class 1 operation invocation from SP B to SP A. 2. CHECK A: WAS THE INVOKE COMPONENT WITH CORRECT INFORMATION PASSED TO TC-USER BY SP A? CHECK B: WAS THE REJECT COMPONENT WITH CORRECT INFORMATION PASSED TO 3. TC-USER BY SP A? CHECK TABLE FOR COMPONENTS WITHIN MESSAGES Component portion in TSL messages Component portion tag: 01101100 Component portion length: correct number of octets INVOKE component in TSL message from SP B to SP A Component type tag: 10100001 (INVOKE) Component length: correct number of octets Invoke ID tag: 00000010 Invoke ID length: 00000001 (one octet)

Invoke ID: i (i represents an integer)

TEST NUMBER: 2.1.3.2.3 Sheet: 2 of 2

CHECK TABLE FOR COMPONENTS WITHIN MESSAGES

Operation code tag: 00000010 (local) or 00000110 (global)

Operation code length: correct number of octets (e.g. 00000001 if x is one octet long)

Operation code: x (x represents an operation code)

parameters (provided by the TC-User)

RETURN ERROR component in TSL message from SP A to SP B

Component type tag: 10100011 (RETURN ERROR)

Component length: correct number of octets

Invoke ID tag: 00000010 Invoke ID length: 00000001

Invoke ID: i

Error code tag: 00000010 (local) or 00000110 (global)

Error code length: correct number of octets (e.g. 00000001 if y is one octet long)

Error code: y

parameters (provided by the TC-User)

REJECT component in TSL message from SP B to SP A

Component type tag: 10100100 (REJECT)
Component length: correct number of octets

Invoke ID tag: 00000010 Invoke ID length: 00000001

Invoke ID: i

Problem code tag: 10000011 (RETURN ERROR)

Problem code length: 00000001

Problem code: 00000010 (unrecognized error)

TEST NUMBER: 2.1.3.3.1 Sheet: 1 of 2

REFERENCE: 3.2.1/Q.774

TITLE: Valid functions; Remote Reject

SUBTITLE: Remote Reject with an Invoke problem code; Class 1 operation invocation

PURPOSE: To verify that a single Class 1 operation can be successfully invoked and the remote rejection can be

received and delivered to the TC-User

PRE-TEST CONDITIONS:

- 1) Arrange the TC-User stimulus such that an appropriate TSL message generated at SP A contains an Invoke component
- 2) Arrange the data at SPB such that a Reject component can be generated

CONFIGURATION: 1 TYPE OF TEST: VAT TYPE OF SP: SP

EXPECTED MESSAGE AND COMPONENT FLOW:

SP A (CSL)

SP B (CSL)

TC-INVOKE req.

INVOKE (i)

REJECT (i)

TC-U-REJECT ind.

TEST DESCRIPTION

- 1. Initiate a single Class 1 operation invocation from SP A to SP B.
- 2. CHECK A: WAS THE INVOKE COMPONENT WITH CORRECT INFORMATION SENT BY SP A?
- 3. CHECK B: WAS THE REJECT COMPONENT WITH CORRECT INFORMATION PASSED TO TC-USER BY SP A?
- 4. CHECK C: WAS THE INVOCATION STATE MACHINE IDLE AT SP A?

CHECK TABLE FOR COMPONENTS WITHIN MESSAGES

Component portion in TSL messages

Component portion tag: 01101100

Component portion length: correct number of octets

INVOKE component in TSL message from SP A SP B

Component type tag: 10100001 (INVOKE) Component length: correct number of octets

Invoke ID tag: 00000010

TEST NUMBER: 2.1.3.3.1 Sheet: 2 of 2

CHECK TABLE FOR COMPONENTS WITHIN MESSAGES

Operation code tag: 00000010 (local) or 00000110 (global)

Operation code length: correct number of octets (e.g. 00000001 if x is one octet long)

Operation code: x (x represents a operation code)

parameters (provided by the TC-User)

REJECT component in TSL message from SP B to SP A

Component type tag: 10100100 (REJECT)
Component length: correct number of octets

Invoke ID tag: 00000010 Invoke ID length: 00000001

Invoke ID: i

Problem code tag: 10000001 (INVOKE)

Problem code length: 00000001

Problem code: 00000010 (wrong type parameter)

TEST NUMBER: 2.1.3.3.2 Sheet: 1 of 2

REFERENCE: 3.2.1/Q.774

TITLE: Valid functions; Remote Reject

SUBTITLE: Remote Reject with an Invoke problem code; Class 2 operation invocation

PURPOSE: To verify that a single Class 2 operation can be successfully invoked and the remote rejection can be

received and delivered to the TC-User

PRE-TEST CONDITIONS:

- 1) Arrange the TC-User stimulus such that an appropriate TSL message generated at SP A contains an Invoke component
- 2) Arrange the data at SPB such that a Reject component can be generated

CONFIGURATION: 1 TYPE OF TEST: VAT TYPE OF SP: SP

EXPECTED MESSAGE AND COMPONENT FLOW:

SP A (CSL) *TC-INVOKE req.*

=====>

INVOKE (i)

REJECT (i)

SP B (CSL)

TC-U-REJECT ind.

TEST DESCRIPTION

- 1. Initiate a single Class 2 operation invocation from SP A to SP B.
- 2. CHECK A: WAS THE INVOKE COMPONENT WITH CORRECT INFORMATION SENT BY SP A?
- 3. CHECK B: WAS THE REJECT COMPONENT WITH CORRECT INFORMATION PASSED TO TC-USER BY SP A?
- 4. CHECK C: WAS THE INVOCATION STATE MACHINE IDLE AT SP A?

CHECK TABLE FOR COMPONENTS WITHIN MESSAGES

Component portion in TSL messages

Component portion tag: 01101100

Component portion length: correct number of octets

INVOKE component in TSL message from SP A to SP B

Component type tag: 10100001 (INVOKE) Component length: correct number of octets

Invoke ID tag: 00000010

TEST NUMBER: 2.1.3.3.2 Sheet: 2 of 2

CHECK TABLE FOR COMPONENTS WITHIN MESSAGES

Operation code tag: 00000010 (local) or 00000110 (global)

Operation code length: correct number of octets (e.g. 00000001 if x is one octet long)

Operation code: x (x represents a operation code)

parameters (provided by the TC-User)

REJECT component in TSL message from SP B to SP A

Component type tag: 10100100 (REJECT)
Component length: correct number of octets

Invoke ID tag: 00000010 Invoke ID length: 00000001

Invoke ID: i

Problem code tag: 10000001 (INVOKE)

Problem code length: 00000001

Problem code: 00000010 (wrong type parameter)

TEST NUMBER: 2.1.3.3.3 Sheet: 1 of 2

REFERENCE: 3.2.1/Q.774

TITLE: Valid functions; Remote Reject

SUBTITLE: Remote Reject with an Invoke problem code; Class 3 operation invocation

PURPOSE: To verify that a single Class 3 operation can be successfully invoked and the remote rejection can be

received and delivered to the TC-User

PRE-TEST CONDITIONS:

- 1) Arrange the TC-User stimulus such that an appropriate TSL message generated at SP A contains an Invoke component
- 2) Arrange the data at SPB such that a Reject component can be generated

CONFIGURATION: 1 TYPE OF TEST: VAT TYPE OF SP: SP


EXPECTED MESSAGE AND COMPONENT FLOW:

SP A (CSL)

SP B (CSL)

TC-INVOKE req.

INVOKE (i)



REJECT (i)

TC-U-REJECT ind.

TEST DESCRIPTION

- 1. Initiate a single Class 3 operation invocation from SP A to SP B.
- 2. CHECK A: WAS THE INVOKE COMPONENT WITH CORRECT INFORMATION SENT BY SP A?
- 3. CHECK B: WAS THE REJECT COMPONENT WITH CORRECT INFORMATION PASSED TO TC-USER BY SP A?
- 4. CHECK C: WAS THE INVOCATION STATE MACHINE IDLE AT SP A?

CHECK TABLE FOR COMPONENTS WITHIN MESSAGES

Component portion in TSL messages

Component portion tag: 01101100

Component portion length: correct number of octets

INVOKE component in TSL message from SP A to SP B

Component type tag: 10100001 (INVOKE) Component length: correct number of octets

Invoke ID tag: 00000010

TEST NUMBER: 2.1.3.3.3 Sheet: 2 of 2

CHECK TABLE FOR COMPONENTS WITHIN MESSAGES

Operation code tag: 00000010 (local) or 00000110 (global)

Operation code length: correct number of octets (e.g. 00000001 if x is one octet long)

Operation code: x (x represents an operation code)

parameters (provided by the TC-User)

REJECT component in TSL message from SP B to SP A

Component type tag: 10100100 (REJECT)
Component length: correct number of octets

Invoke ID tag: 00000010 Invoke ID length: 00000001

Invoke ID: i

Problem code tag: 10000001 (INVOKE)

Problem code length: 00000001

Problem code: 00000010 (wrong type parameter)

TEST NUMBER: 2.1.3.3.4 Sheet: 1 of 2

REFERENCE: 3.2.1/Q.774

TITLE: Valid functions; Remote Reject

SUBTITLE: Remote Reject with an Invoke problem code; Class 4 operation invocation

PURPOSE: To verify that a single Class 4 operation can be successfully invoked and the remote rejection can be

received and delivered to the TC-User

PRE-TEST CONDITIONS:

- 1) Arrange the TC-User stimulus such that an appropriate TSL message generated at SP A contains an Invoke component
- 2) Arrange the data at SP B such that a Reject component can be generated

TYPE OF TEST: VAT CONFIGURATION: 1 TYPE OF SP: SP

EXPECTED MESSAGE AND COMPONENT FLOW:

SP A (CSL)

SP B (CSL)

TC-INVOKE reg.

INVOKE (i)

REJECT (i)

TC-U-REJECT ind.

TEST DESCRIPTION

- Initiate a single Class 4 operation invocation from SP A to SP B.
- 2. CHECK A: WAS THE INVOKE COMPONENT WITH CORRECT INFORMATION SENT BY SP A?
- 3. CHECK B: WAS THE REJECT COMPONENT WITH CORRECT INFORMATION PASSED TO TC-USER BY SP A?
- CHECK C: WAS THE INVOCATION STATE MACHINE IDLE AT SP A?

CHECK TABLE FOR COMPONENTS WITHIN MESSAGES

Component portion in TSL messages

Component portion tag: 01101100

Component portion length: correct number of octets

INVOKE component in TSL message from SP A to SP B

Component type tag: 10100001 (INVOKE) Component length: correct number of octets

Invoke ID tag: 00000010

TEST NUMBER: 2.1.3.3.4 Sheet: 2 of 2

CHECK TABLE FOR COMPONENTS WITHIN MESSAGES

Operation code tag: 00000010 (local) or 00000110 (global)

Operation code length: correct number of octets (e.g. 00000001 if x is one octet long)

Operation code: x (x represents a operation code)

parameters (provided by the TC-User)

REJECT component in TSL message from SP B to SP A

Component type tag: 10100100 (REJECT)
Component length: correct number of octets

Invoke ID tag: 00000010 Invoke ID length: 00000001

Invoke ID: i

Problem code tag: 10000001 (INVOKE)

Problem code length: 00000001

Problem code: 00000010 (wrong type parameter)

TEST NUMBER: 2.1.4.1.1 Sheet: 1 of 2

REFERENCE: 3.2.2.2/Q.774

TITLE: Valid functions; Reception of component leading to TC-User reject

SUBTITLE: Invoke problem; Unrecognized operation code

PURPOSE: To verify that a rejection of a requested operation can be performed

PRE-TEST CONDITIONS: Arrange the stimulus such that an appropriate TSL message generated at SP B contains an Invoke component with an error as described below

TYPE OF TEST: VAT

1

EXPECTED MESSAGE AND COMPONENT FLOW:

SP A (CSL) SP B (CSL)

- INVOKE (i)

TYPE OF SP: SP

TC-INVOKE ind.

CONFIGURATION: 1

TC-U-REJECT req.

REJECT (i)

TEST DESCRIPTION

- 1. Initiate an operation invocation from SP B to SP A with an unrecognized operation code.
- 2. CHECK A: WAS THE REJECT COMPONENT WITH CORRECT INFORMATION SENT BY SP A?
- 3. CHECK B: WAS THE INVOKE ID IN THE REJECT COMPONENT THE SAME AS THE ONE IN THE INVOKE COMPONENT?

CHECK TABLE FOR COMPONENTS WITHIN MESSAGES

Component portion in TSL messages

Component portion tag: 01101100

Component portion length: correct number of octets INVOKE component in TSL message from SP B to SP A

Component type tag: 10100001 (INVOKE) Component length: correct number of octets

Invoke ID tag: 00000010

TEST NUMBER: 2.1.4.1.1 Sheet: 2 of 2

CHECK TABLE FOR COMPONENTS WITHIN MESSAGES

Operation code tag: 00000010 (local) or 00000110 (global)

Operation code length: correct number of octets (e.g. 00000001 if x is one octet long)

Operation code: x (x represents an invalid operation code)

parameters (provided by the TC-User)

REJECT component in TSL message sent from SP A to SP B

Component type tag: 10100100 (REJECT)
Component length: correct number of octets

Invoke ID tag: 00000010 Invoke ID length: 00000001

Invoke ID: i

Problem code tag: 10000001 (INVOKE problem type)

Problem code length: 00000001

Problem code: 00000001 (unrecognized operation)

TEST NUMBER: 2.1.4.1.2 Sheet: 1 of 3 REFERENCE: 3.2.2/Q.774 TITLE: Valid functions; Reception of component leading to TC-User reject SUBTITLE: Invoke problem; Unexpected linked operation PURPOSE: To verify that a rejection can be successfully initiated due to an unexpected linked operation and without affecting the original invocation. PRE-TEST CONDITIONS: 1) Arrange the TC-User stimulus such that an appropriate TSL message generated at SP A contains an Invoke component 2) Arrange the data at SP B such that an Invoke with a linked ID is contained in an appropriate TSL message TYPE OF SP: SP CONFIGURATION: 1 TYPE OF TEST: VAT EXPECTED MESSAGE AND COMPONENT FLOW: SP A (CSL) SP B (CSL) TC-INVOKE reg. INVOKE (i) INVOKE (j, i) TC-INVOKE ind. TC-U-REJECT req. REJECT (j) **RETURN RESULT-LAST (i)** $TC ext{-}RESULT ext{-}L\ ind.$ TEST DESCRIPTION 1. Initiate an unlinked operation invocation from SP A to SP B. CHECK A: WAS THE INVOKE COMPONENT WITH CORRECT INFORMATION SENT BY SP A? 2. 3. CHECK B: WAS A LINKED INVOKE COMPONENT PASSED TO THE TC-USER BY SP A? 4. CHECK C: WAS THE REJECT COMPONENT WITH CORRECT INFORMATION SENT BY SP A? 5. CHECK D: WAS THE INVOKE ID IN THE REJECT COMPONENT THE SAME AS THE INVOKE ID IN THE INVOKE COMPONENT SENT BY SP B? CHECK E: WAS THE INVOCATION STATE MACHINE IDLE AT SP A? 6.

TEST NUMBER: 2.1.4.1.2 Sheet: 2 of 3

CHECK TABLE FOR COMPONENTS WITHIN MESSAGES

Component portion in TSL messages

Component portion tag: 01101100

Component portion length: correct number of octets INVOKE component in TSL message from SP A to SP B

Component type tag: 10100001 (INVOKE) Component length: correct number of octets

Invoke ID tag: 00000010

Invoke ID length: 00000001 (one octet) Invoke ID: i (i represents an integer)

Operation code tag: 00000010 (local) or 00000110 (global)

Operation code length: correct number of octets (e.g. 00000001 if x is one octet long)

Operation code: x (x represents a valid operation code)

parameters (provided by the TC-User)

INVOKE component in the TSL message sent by SP B

Component type tag: 10100001 (INVOKE) Component length: correct number of octets

Invoke ID tag: 00000010

Invoke ID length: 00000001 (one octet)
Invoke ID: j (j represents an integer)

Linked ID tag: 10000000

Linked ID length: 00000001 (one octet)

Linked ID: i (i is an integer)

Operation code tag: 00000010 (local) or 00000110 (global)

Operation code length: correct number of octets (e.g. 00000001 if y is one octet long)

Operation code: y (y represents an operation code not linked to x)

parameters (provided by the TC-User)

REJECT component in TSL message sent by SP A

Component type tag: 10100100 (REJECT)
Component length: correct number of octets

Invoke ID tag: 00000010 Invoke ID length: 00000001

Invoke ID: i

Problem code tag: 10000001 (INVOKE)

Problem code length: 00000001

Problem code: 00000111 (unexpected linked operation)

TEST NUMBER: 2.1.4.1.2 Sheet: 3 of 3

CHECK TABLE FOR COMPONENTS WITHIN MESSAGES

RETURN RESULT-LAST component in TSL message from SP B to SP A

Component type tag: 10100010 (RETURN RESULT-LAST)

Component length: correct number of octets

Invoke ID tag: 00000010 Invoke ID length: 00000001

Invoke ID: i

Sequence tag: 00110000 (see Note)

Sequence length: corect number of octets (see Note)

Operation code tag: 00000010 (local) or 00000110 (global) (see Note)

Operation code length: correct number of octets (e.g. 00000001 if x is one octet long) (see Note)

Operation code: x (see Note)

parameters (provided by the TC-User)

TEST NUMBER: 2.1.4.1.3 Sheet: 1 of 3 REFERENCE: 3.2.1/Q.774 TITLE: Valid functions; Reception of component leading to TC-User reject SUBTITLE: Invoke problem; Linked response unexpected PURPOSE: To verify that an unexpected linked response can be rejected PRE-TEST CONDITIONS: 1) Arrange the TC-User stimulus such that an appropriate TSL message generated at SP B contains an Invoke component which will invoke a linked operation 2) Arrange the data at SP B such that a linked response contains at least one parameter which is not associated with the outcome of the operation CONFIGURATION: 1 TYPE OF TEST: VAT TYPE OF SP: SP EXPECTED MESSAGE AND COMPONENT FLOW: SP A (CSL) SP B (CSL) TC-INVOKE reg. INVOKE (i) INVOKE (j, i) TC-INVOKE ind. TC-U-REJECT req. REJECT (j) **RETURN RESULT-LAST (i)** TC-RESULT-L ind. TEST DESCRIPTION 1. Initiate an operation invocation from SP A to SP B. CHECK A: WAS THE INVOKE COMPONENT WITH CORRECT INFORMATION SENT BY SP A? 2. 3. CHECK B: WAS A LINKED INVOKE COMPONENT PASSED TO THE TC-USER BY SP A? 4. CHECK C: WAS THE REJECT COMPONENT SENT BY SP A? 5. CHECK D: WAS THE RETURN RESULT-LAST COMPONENT WITH CORRECT INFORMATION PASSED TO TC-USER BY SP A? CHECK E: WAS THE INVOCATION STATE MACHINE IDLE AT SP A? 6.

TEST NUMBER: 2.1.4.1.3 Sheet: 2 of 3

CHECK TABLE FOR COMPONENTS WITHIN MESSAGES

Component portion in TSL messages

Component portion tag: 01101100

Component portion length: correct number of octets INVOKE component in TSL message from SP A to SP B

Component type tag: 10100001 (INVOKE) Component length: correct number of octets

Invoke ID tag: 00000010

Invoke ID length: 00000001 (one octet) Invoke ID: i (i represents an integer)

Operation code tag: 00000010 (local) or 00000110 (global)

Operation code length: correct number of octets (e.g. 00000001 if x is one octet long)

Operation code: x (x represents a valid operation code that does not allow any linked operation)

parameters (provided by the TC-User)

INVOKE component in the TSL message sent from SP B to SP A

Component type tag: 10100001 (INVOKE) Component length: correct number of octets

Invoke ID tag: 00000010

Invoke ID length: 00000001 (one octet)
Invoke ID: j (j represents an integer)

Linked ID tag: 10000000

Linked ID length: 00000001 (one octet)

Linked ID: i

Operation code tag: 00000010 (local) or 00000110 (global)

Operation code length: correct number of octets (e.g. 00000001 if y is one octet long)

Operation code: y (y represents a valid operation code)

parameters (provided by the TC-User)

REJECT component in TSL message sent by SP A

Component type tag: 10100100 (REJECT) Component length: correct number of octets

Invoke ID tag: 00000010 Invoke ID length: 00000001

Invoke ID: j

TEST NUMBER: 2.1.4.1.3 Sheet: 3 of 3

CHECK TABLE FOR COMPONENTS WITHIN MESSAGES

Problem code tag: 10000001 (INVOKE)

Problem code length: 00000001

Problem code: 00000111 (linked response unexpected)

RETURN RESULT-LAST component in TSL message by SP B

Component type tag: 10100010 (RETURN RESULT-LAST)

Component length: correct number of octets

Invoke ID tag: 00000010 Invoke ID length: 00000001

Invoke ID: i

Sequence tag: 00110000 (see Note)

Sequence length: corect number of octets (see Note)

Operation code tag: 00000010 (local) or 00000110 (global) (see Note)

Operation code length: correct number of octets (e.g. 00000001 if x is one octet long) (see Note)

Operation code: x (see Note)

parameters (provided by the TC-User)

TEST NUMBER: 2.1.4.1.4 Sheet: 1 of 2

REFERENCE: 3.2.2.2/Q.774

TITLE: Valid functions; Reception of component leading to TC-User reject

SUBTITLE: Invoke problem; Wrong type parameter

PURPOSE: To verify that a rejection of a requested operation can be performed

PRE-TEST CONDITIONS: Arrange the stimulus such that an appropriate TSL message generated at SP B contains

an Invoke component with an error as described below

CONFIGURATION: 1 TYPE OF TEST: VAT TYPE OF SP: SP

EXPECTED MESSAGE AND COMPONENT FLOW:

SP A (CSL) SP B (CSL)

INVOKE (i)

TC-INVOKE ind.

TC-U-REJECT req.

REJECT (i)

TEST DESCRIPTION

- 1. Initiate an operation invocation from SP B to SP A with a wrong type parameter included.
- 2. CHECK A: WAS THE REJECT COMPONENT WITH CORRECT INFORMATION SENT BY SP A?
- 3. CHECK B: WAS THE INVOKE ID IN THE REJECT COMPONENT THE SAME AS THE ONE IN THE INVOKE COMPONENT?

CHECK TABLE FOR COMPONENTS WITHIN MESSAGES

Component portion in TSL messages

Component portion tag: 01101100

Component portion length: correct number of octets INVOKE component in TSL message from SP B to SP A

Component type tag: 10100001 (INVOKE) Component length: correct number of octets

Invoke ID tag: 00000010

TEST NUMBER: 2.1.4.1.4 Sheet: 2 of 2

CHECK TABLE FOR COMPONENTS WITHIN MESSAGES

Operation code tag: 00000010 (local) or 00000110 (global)

Operation code length: correct number of octets (e.g. 00000001 if x is one octet long)

Operation code: x (x represents a valid operation code)

parameters (provided by the TC-User, including at least one parameter which is not one of those associated with the

operation)

REJECT component in TSL message from SP A to SP B

Component type tag: 10100100 (REJECT)
Component length: correct number of octets

Invoke ID tag: 00000010 Invoke ID length: 00000001

Invoke ID: i

Problem code tag: 10000001 (Invoke problem type)

Problem code length: 00000001

Problem code: 00000010 (wrong type parameter)

TEST NUMBER: 2.1.4.2.1 Sheet: 1 of 2 REFERENCE: 3.2.2/Q.774 TITLE: Valid functions; Reception of component leading to TC-User reject SUBTITLE: Return Result problem; Wrong type parameter PURPOSE: To verify that a rejection can be successfully initiated due to an invalid operation code included in the Return Result-Last component PRE-TEST CONDITIONS: 1) Arrange the TC-User stimulus such that an appropriate TSL message generated at SP A contains an Invoke component for Class 1 or 3 2) Arrange the data at SPB such that a Return Result-Last with an invalid operation code is generated CONFIGURATION: 1 TYPE OF TEST: VAT TYPE OF SP: SP EXPECTED MESSAGE AND COMPONENT FLOW: SP A (CSL) SP B (CSL) TC-INVOKE req. INVOKE (i) **RETURN RESULT-LAST (i)** TC-RESULT-L ind. TC-U-REJECT req. REJECT (i) TEST DESCRIPTION Initiate an operation invocation from SP A to SP B. Generate a response from SP B to SP A with a valid Invoke ID but a different operation code. CHECK A: WAS THE INVOKE COMPONENT WITH CORRECT INFORMATION SENT BY SP A? 2. 3. CHECK B: WAS THE RETURN RESULT-LAST COMPONENT PASSED TO TC-USER BY SP A? 4. CHECK C: WAS THE REJECT COMPONENT SENT BY SP A? 5. CHECK D: WAS THE INVOCATION STATE MACHINE IDLE AT SP A?

TEST NUMBER: 2.1.4.2.1 Sheet: 2 of 2

CHECK TABLE FOR COMPONENTS WITHIN MESSAGES

Component portion in TSL messages

Component portion tag: 01101100

Component portion length: correct number of octets INVOKE component in TSL message from SP A to SP B

Component type tag: 10100001 (INVOKE) Component length: correct number of octets

Invoke ID tag: 00000010

Invoke ID length: 00000001 (one octet) Invoke ID: i (i represents an integer) Operation code tag: 00000010 (local)

Operation code length: correct number of octets (e.g. 00000001 if x is one octet long)

Operation code: x (x represents a valid operation code)

parameters (provided by the TC-User)

RETURN RESULT-LAST component in TSL message from SP B to SP A

Component type tag: 10100010 (RETURN RESULT-LAST)

Component length: correct number of octets

Invoke ID tag: 00000010 Invoke ID length: 00000001

Invoke ID: i

Sequence tag: 00110000 (see Note)

Sequence length: correct number of octets (see Note)

Operation code tag: 00000010 (local) or 00000110 (global) (see Note)

Operation code length: correct number of octets (e.g. 00000001 if y is one octet long) (see Note)

Operation code: y (y is different from x) (see Note)

parameters (provided by the TC-User)

REJECT component in TSL message from SP A to SP B

Component type tag: 10100100 (REJECT)
Component length: correct number of octets

Invoke ID tag: 00000010 Invoke ID length: 00000001

Invoke ID: i

Problem code tag: 10000010 (RETURN RESULT)

Problem code length: 00000001

Problem code: 00000010 (wrong type parameter) NOTE – Omitted when no parameter is present. TEST NUMBER: 2.1.4.3.1 Sheet: 1 of 2 REFERENCE: 3.2.2/Q.774 TITLE: Valid functions; Reception of component leading to TC-User reject SUBTITLE: Return Error problem; Unrecognized error PURPOSE: To verify that a rejection can be successfully initiated due to an unrecognized error code included in the Return Error component PRE-TEST CONDITIONS: 1) Arrange the TC-User stimulus such that an appropriate TSL message generated at SP A contains an Invoke component of Class 1 2) Arrange the data at SPB such that a Return Error with an invalid error code is generated CONFIGURATION: 1 TYPE OF TEST: VAT TYPE OF SP: SP EXPECTED MESSAGE AND COMPONENT FLOW: SP A (CSL) SP B (CSL) TC-INVOKE req. INVOKE (i) **RETURN ERROR (i)** TC-U-ERROR ind. TC-U-REJECT req. REJECT (i) TEST DESCRIPTION Initiate A Class 1 operation invocation from SP A to SP B. Generate an unsuccessful response from SP B to SP A with a valid Invoke ID but an invalid error code for this operation. CHECK A: WAS THE INVOKE COMPONENT WITH CORRECT INFORMATION SENT BY SP A? 2. 3. CHECK B: WAS THE RETURN ERROR COMPONENT PASSED TO TC-USER BY SP A? 4. CHECK C: WAS THE REJECT COMPONENT SENT BY SP A? 5. CHECK D: WAS THE INVOCATION STATE MACHINE IDLE AT SP A?

TEST NUMBER: 2.1.4.3.1 Sheet: 2 of 2

CHECK TABLE FOR COMPONENTS WITHIN MESSAGES

Component portion in TSL messages

Component portion tag: 01101100

Component portion length: correct number of octets INVOKE component in TSL message from SP A to SP B

Component type tag: 10100001 (INVOKE) Component length: correct number of octets

Invoke ID tag: 00000010

Invoke ID length: 00000001 (one octet) Invoke ID: i (i represents an integer)

Operation code tag: 00000010 (local) or 00000110 (global)

Operation code length: correct number of octets (e.g. 00000001 if x is one octet long)

Operation code: x (x represents a valid operation code)

parameters (provided by the TC-User)

RETURN ERROR component in TSL message from SP B to SP A

Component type tag: 10100011 (RETURN ERROR)

Component length: correct number of octets

Invoke ID tag: 00000010 Invoke ID length: 00000001

Invoke ID: i

Error code tag: 00000010 (local) or 00000110 (global)

Error code length: correct number of octets (e.g. 00000001 if y is one octet long)

Error code: y (y is an invalid error code for this operation)

parameters (provided by the TC-User)

REJECT component in TSL message from SP A to SP B

Component type tag: 10100100 (REJECT) Component length: correct number of octets

Invoke ID tag: 00000010 Invoke ID length: 00000001

Invoke ID: i

Problem code tag: 10000011 (RETURN ERROR)

Problem code length: 00000001

Problem code: 00000010 (unrecognized error)

TEST NUMBER: 2.1.4.3.2 Sheet: 1 of 2 REFERENCE: 3.2.2/Q.774 TITLE: Valid functions; Reception of component leading to TC-User reject SUBTITLE: Return Error problem; Unexpected error PURPOSE: To verify that a rejection can be successfully initiated due to an unexpected error code included in the Return Error component PRE-TEST CONDITIONS: 1) Arrange the TC-User stimulus such that an appropriate TSL message generated at SP A contains an Invoke component of Class 1 2) Arrange the data at SPB such that a Return Error with an unexpected error code is generated TYPE OF TEST: VAT CONFIGURATION: 1 TYPE OF SP: SP EXPECTED MESSAGE AND COMPONENT FLOW: SP A (CSL) SP B (CSL) TC-INVOKE req. INVOKE (i) **RETURN ERROR (i)** TC-U-ERROR ind. TC-U-REJECT req. REJECT (i) TEST DESCRIPTION Initiate a Class 1 operation invocation from SP A to SP B. Generate an unsuccessful response from SP B to SP A with a valid Invoke ID but an unexpected error code for this operation. CHECK A: WAS THE INVOKE COMPONENT WITH CORRECT INFORMATION SENT BY SP A? 2. 3. CHECK B: WAS THE RETURN ERROR COMPONENT PASSED TO TC-USER BY SP A? 4. CHECK C: WAS THE REJECT COMPONENT SENT BY SP A? CHECK D: WAS THE INVOCATION STATE MACHINE IDLE AT SP A? 5.

TEST NUMBER: 2.1.4.3.2 Sheet: 2 of 2

CHECK TABLE FOR COMPONENTS WITHIN MESSAGES

Component portion in TSL messages

Component portion tag: 01101100

Component portion length: correct number of octets INVOKE component in TSL message from SP A to SP B

Component type tag: 10100001 (INVOKE) Component length: correct number of octets

Invoke ID tag: 00000010

Invoke ID length: 00000001 (one octet) Invoke ID: i (i represents an integer)

Operation code tag: 00000010 (local) or 00000110 (global)

Operation code length: correct number of octets (e.g. 00000001 if x is one octet long)

Operation code: x (x represents a valid operation code)

parameters (provided by the TC-User)

RETURN ERROR component in TSL message from SP B to SP A

Component type tag: 10100011 (RETURN ERROR)

Component length: correct number of octets

Invoke ID tag: 00000010 Invoke ID length: 00000001

Invoke ID: i

Error code tag: 00000010 (local) or 00000110 (global)

Error code length: correct number of octets (e.g. 00000001 if y is one octet long)

Error code: y (y is an error code that is not one of those which the invoked operation may report)

parameters (provided by the TC-User)

REJECT component in TSL message from SP A to SP B

Component type tag: 10100100 (REJECT) Component length: correct number of octets

Invoke ID tag: 00000010 Invoke ID length: 00000001

Invoke ID: i

Problem code tag: 10000011 (RETURN ERROR)

Problem code length: 00000001

Problem code: 00000011 (unexpected error)

TEST NUMBER: 2.1.4.3.3 Sheet: 1 of 2 REFERENCE: 3.2.2/Q.774 TITLE: Valid functions; Reception of component leading to TC-User reject SUBTITLE: Return Error problem; Wrong type parameter PURPOSE: To verify that a rejection can be successfully initiated due to a wrong type parameter included in the Return Error component PRE-TEST CONDITIONS: 1) Arrange the TC-User stimulus such that an appropriate TSL message generated at SP A contains an Invoke component of Class 1 2) Arrange the data at SPB such that a Return Error with a wrong type parameter is generated TYPE OF TEST: VAT CONFIGURATION: 1 TYPE OF SP: SP EXPECTED MESSAGE AND COMPONENT FLOW: SP A (CSL) SP B (CSL) TC-INVOKE req. INVOKE (i) **RETURN ERROR (i)** TC-U-ERROR ind. TC-U-REJECT req. REJECT (i) TEST DESCRIPTION Initiate a Class 1 operation invocation from SP A to SP B. Generate an unsuccessful response from SP B to SP A with a valid Invoke ID but a wrong type parameter for this operation. CHECK A: WAS THE INVOKE COMPONENT WITH CORRECT INFORMATION SENT BY SP A? 2. 3. CHECK B: WAS THE RETURN ERROR COMPONENT PASSED TO TC-USER BY SP A? CHECK C: WAS THE REJECT COMPONENT SENT BY SP A? 4.

CHECK D: WAS THE INVOCATION STATE MACHINE IDLE AT SP A?

5.

TEST NUMBER: 2.1.4.3.3 Sheet: 2 of 2

CHECK TABLE FOR COMPONENTS WITHIN MESSAGES

Component portion in TSL messages

Component portion tag: 01101100

Component portion length: correct number of octets INVOKE component in TSL message from SP A to SP B

Component type tag: 10100001 (INVOKE) Component length: correct number of octets

Invoke ID tag: 00000010

Invoke ID length: 00000001 (one octet)
Invoke ID: i (i represents an integer)

Operation code tag: 00000010 (local) or 00000110 (global)

Operation code length: correct number of octets (e.g. 00000001 if x is one octet long)

Operation code: x (x represents a valid operation code)

parameters (provided by the TC-User)

RETURN ERROR component in TSL message from SP B to SP A

Component type tag: 10100011 (RETURN ERROR)

Component length: correct number of octets

Invoke ID tag: 00000010 Invoke ID length: 00000001

Invoke ID: i

Error code tag: 00000010 (local) or 00000110 (global)

Error code length: correct number of octets (e.g. 00000001 if y is one octet long)

Error code: y (y is a valid error code for this operation)

parameters (provided by the TC-User, including at least one parameter tag which is not one of those associated

with the outcome of the operation)

REJECT component in TSL message from SP A to SP B

Component type tag: 10100100 (REJECT)
Component length: correct number of octets

Invoke ID tag: 00000010 Invoke ID length: 00000001

Invoke ID: i

Problem code tag: 10000011 (RETURN ERROR)

Problem code length: 00000001

Problem code: 00000100 (wrong type parameter)

TEST NUMBER: 2.1.5.1.1 Sheet: 1 of 2

REFERENCE: 3.2.1/Q.774

TITLE: Valid functions; Segmentation for Return Result

SUBTITLE: Class 1 single operation invocation; IUT as sender: receive segmented components

PURPOSE: To verify that a single Class 1 operation can be completed by receiving segmented Return Result

components

PRE-TEST CONDITIONS:

- 1) Arrange the TC-User stimulus such that an appropriate TSL message generated at SP A contains an Invoke component
- 2) Arrange the data at SP B such that a Return Result Not-Last component can be generated

CONFIGURATION: 1	TYPE OF TEST: VAT and CPT	TYPE OF SP: SP
EXPECTED MESSAGE AND COM	PONENT FLOW:	
SP A (CSL)		SP B (CSL)
TC-INVOKE req.		
=====>		
INVOKE (i)		
		RETURN RESULT NOT- LAST (i)
TC-RESULT-NL ind.		
<=======		
		RETURN RESULT-LAST (i)
TC-RESULT-L ind.		
/		

TEST DESCRIPTION

- 1. Initiate a single operation invocation from SP A to SP B.
- 2. CHECK A: WAS THE INVOKE COMPONENT WITH CORRECT INFORMATION SENT BY SP A?
- 3. CHECK B: WAS THE RETURN RESULT NOT-LAST COMPONENT WITH CORRECT INFORMATION PASSED TO TC-USER BY SP A?
- 4. CHECK C: WAS THE INVOCATION STATE MACHINE IDLE AT SP A?

CHECK TABLE FOR COMPONENTS WITHIN MESSAGES

Component portion in TSL messages

Component portion tag: 01101100

Component portion length: correct number of octets INVOKE component in TSL message from SP A to SP B

Component type tag: 10100001 (INVOKE) Component length: correct number of octets

Invoke ID tag: 00000010

TEST NUMBER: 2.1.5.1.1 Sheet: 2 of 2

CHECK TABLE FOR COMPONENTS WITHIN MESSAGES

Operation code tag: 00000010 (local) or 00000110 (global)

Operation code length: correct number of octets (e.g. 00000001 if x is one octet long)

Operation code: x (x represents a valid operation code)

parameters (provided by the TC-User)

RETURN RESULT NOT-LAST component in TSL message from SP B to SP A

Component type tag: 10100111 (RETURN RESULT NOT-LAST)

Component length: correct number of octets

Invoke ID tag: 00000010 Invoke ID length: 00000001

Invoke ID: i

Sequence tag: 00110000 (see Note)

Sequence length: correct number of octets (see Note)

Operation code tag: 00000010 (local) or 00000110 (global) (see Note)

Operation code length: correct number of octets (e.g. 00000001 if x is one octet long) (see Note)

Operation code: x (see Note)

parameters (provided by the TC-User)

RETURN RESULT-LAST component in TSL message from SP B to SP A

Component type tag: 10100010 (RETURN RESULT-LAST)

Component length: correct number of octets

Invoke ID tag: 00000010 Invoke ID length: 00000001

Invoke ID: i

Sequence tag: 00110000 (see Note)

Sequence length: correct number of octets (see Note)

Operation code tag: 00000010 (local) or 00000110 (global) (see Note)

Operation code length: correct number of octets (e.g. 00000001 if x is one octet long) (see Note)

Operation code: x (see Note)

parameters (provided by the TC-User)

TEST NUMBER: 2.1.5.1.2 Sheet: 1 of 2

REFERENCE: 3.2.1/Q.774

TITLE: Valid functions; Segmentation for Return Result

SUBTITLE: Class 1 single operation invocation; IUT as receiver: send segmented components

PURPOSE: To verify that a single Class 1 operation can be completed by sending segmented Return Result

components

PRE-TEST CONDITIONS:

- 1) Arrange the TC-User stimulus such that an appropriate TSL message generated at SP B contains an Invoke component
- 2) Arrange the TC-User stimulus at SP A such that a Return Result Not-Last component can be generated

CONFIGURATION: 1 TYPE OF TEST: VAT and CPT TYPE OF SP: SP

EXPECTED MESSAGE AND COMPONENT FLOW:

SP A (CSL)

SP B (CSL)

<======

TC-RESULT-NL req.

RETURN RESULT

NOT-LAST (i)
TC-RESULT-L req.

RETURN RESULT-LAST (i)

TEST DESCRIPTION

- 1. Initiate a single operation invocation from SP B to SP A.
- 2. CHECK A: WAS THE INVOKE COMPONENT WITH CORRECT INFORMATION PASSED TO TC-USER BY SP A?
- 3. CHECK B: WAS THE RETURN RESULT NOT-LAST COMPONENT WITH CORRECT INFORMATION SENT BY SP A?

CHECK TABLE FOR COMPONENTS WITHIN MESSAGES

Component portion in TSL messages

Component portion tag: 01101100

Component portion length: correct number of octets

INVOKE component in TSL message from SP A to SP B

Component type tag: 10100001 (INVOKE) Component length: correct number of octets

Invoke ID tag: 00000010

TEST NUMBER: 2.1.5.1.2 Sheet: 2 of 2

CHECK TABLE FOR COMPONENTS WITHIN MESSAGES

Operation code tag: 00000010 (local) or 00000110 (global)

Operation code length: correct number of octets (e.g. 00000001 if x is one octet long)

Operation code: x (x represents a valid operation code)

parameters (provided by the TC-User)

RETURN RESULT NOT-LAST component in TSL message from SP B to SP A

Component type tag: 10100111 (RETURN RESULT NOT-LAST)

Component length: correct number of octets

Invoke ID tag: 00000010 Invoke ID length: 00000001

Invoke ID: i

Sequence tag: 00110000 (see Note)

Sequence length: correct number of octets (see Note)

Operation code tag: 00000010 (local) or 00000110 (global) (see Note)

Operation code length: correct number of octets (e.g. 00000001 if x is one octet long) (see Note)

Operation code: x (see Note)

parameters (provided by the TC-User)

RETURN RESULT LAST component in TSL message from SP B to SP A

Component type tag: 10100010 (RETURN RESULT-LAST)

Component length: correct number of octets

Invoke ID tag: 00000010 Invoke ID length: 00000001

Invoke ID: i

Sequence tag: 00110000 (see Note)

Sequence length: correct number of octets (see Note)

Operation code tag: 00000010 (local) or 00000110 (global) (see Note)

Operation code length: correct number of octets (e.g. 00000001 if x is one octet long) (see Note)

Operation code: x (see Note)

parameters (provided by the TC-User)

TEST NUMBER: 2.1.5.2.1 Sheet: 1 of 2

REFERENCE: 3.2.1/Q.774

TITLE: Valid functions; Segmentation for Return Result

SUBTITLE: Class 3 single operation invocation; IUT as sender: Receive segmented components

PURPOSE: To verify that a single Class 3 operation can be completed by receiving segmented

Return Result components

PRE-TEST CONDITIONS:

- 1) Arrange the TC-User stimulus such that an appropriate TSL message generated at SP A contains an Invoke component
- 2) Arrange the data at SPB such that a Return Result Not-Last component can be generated

 CONFIGURATION:
 1
 TYPE OF TEST: VAT and CPT
 TYPE OF SP: SP

 EXPECTED MESSAGE AND COMPONENT FLOW:

 SP A (CSL)
 SP B (CSL)

 TC-INVOKE req.

 INVOKE (i)

 RETURN RESULT NOT-LAST (i)

 TC-RESULT-NL ind.

 RETURN RESULT-LAST (i)

TEST DESCRIPTION

TC-RESULT-L ind.

- 1. Initiate a single Class 3 operation invocation from SP A to SP B.
- 2. CHECK A: WAS THE INVOKE COMPONENT WITH CORRECT INFORMATION SENT BY SP A?
- 3. CHECK B: WAS THE RETURN RESULT NOT-LAST COMPONENT WITH CORRECT INFORMATION PASSED TO TC-USER BY SP A?
- 4. CHECK C: WAS THE INVOCATION STATE MACHINE IDLE AT SP A?

CHECK TABLE FOR COMPONENTS WITHIN MESSAGES

Component portion in TSL messages

Component portion tag: 01101100

Component portion length: correct number of octets INVOKE component in TSL message from SP A to SP B

Component type tag: 10100001 (INVOKE) Component length: correct number of octets

Invoke ID tag: 00000010

TEST NUMBER: 2.1.5.2.1 Sheet: 2 of 2

CHECK TABLE FOR COMPONENTS WITHIN MESSAGES

Operation code tag: 00000010 (local) or 00000110 (global)

Operation code length: correct number of octets (e.g. 00000001 if x is one octet long)

Operation code: x (x represents a valid operation code)

parameters (provided by the TC-User)

RETURN RESULT NOT-LAST component in TSL message from SP B to SP A

Component type tag: 10100111 (RETURN RESULT NOT-LAST)

Component length: correct number of octets

Invoke ID tag: 00000010 Invoke ID length: 00000001

Invoke ID: i

Sequence tag: 00110000 (see Note)

Sequence length: correct number of octets (see Note)

Operation code tag: 00000010 (local) or 00000110 (global) (see Note)

Operation code length: correct number of octets (e.g. 00000001 if x is one octet long) (see Note)

Operation code: x (see Note)

parameters (provided by the TC-User)

RETURN RESULT-LAST component in TSL message from SP B to SP A

Component type tag: 10100010 (RETURN RESULT-LAST)

Component length: correct number of octets

Invoke ID tag: 00000010 Invoke ID length: 00000001

Invoke ID: i

Sequence tag: 00110000 (see Note)

Sequence length: correct number of octets (see Note)

Operation code tag: 00000010 (local) or 00000110 (global) (see Note)

Operation code length: correct number of octets (e.g. 00000001 if x is one octet long) (see Note)

Operation code: x (see Note)

parameters (provided by the TC-User)

TEST NUMBER: 2.1.6 Sheet: 1 of 2 REFERENCE: 3.2.1/Q.774 TITLE: Valid functions SUBTITLE: User Cancel PURPOSE: To verify that an operation invocation can be canceled by TC-User PRE-TEST CONDITIONS: 1) Arrange the TC-User stimulus such that an appropriate TSL message generated at SP A contains an Invoke component 2) Arrange the data at SP B such that a Return Result-Last component can be generated CONFIGURATION: 1 TYPE OF TEST: VAT and CPT TYPE OF SP: SP EXPECTED MESSAGE AND COMPONENT FLOW: SP A (CSL) SP B (CSL) TC-INVOKE req. INVOKE (i) TC-U-CANCEL req. **RETURN-RESULT-LAST (i)** TC-L-REJECT ind. REJECT (i) **TEST DESCRIPTION** Initiate a single Class 1 operation invocation from SP A to SP B. Arrange TC-User to cancel the operation immediately after the Invoke component is sent. CHECK A: WAS THE INVOKE COMPONENT WITH CORRECT INFORMATION SENT BY SP A? 2. 3. CHECK B: WAS THE REJECT COMPONENT WITH CORRECT INFORMATION SENT BY SP A? 4. CHECK C: WAS THE COMPONENT FLOW AS SHOWN ABOVE? CHECK D: WAS THE INVOCATION STATE MACHINE IDLE AT SP A? CHECK TABLE FOR COMPONENTS WITHIN MESSAGES Component portion in TSL messages Component portion tag: 01101100 Component portion length: correct number of octets

Component portion length: correct number of octets INVOKE component in TSL message from SP A to SP B

Component type tag: 10100001 (INVOKE) Component length: correct number of octets

Invoke ID tag: 00000010

TEST NUMBER: 2.1.6 Sheet: 2 of 2

CHECK TABLE FOR COMPONENTS WITHIN MESSAGES

Operation code tag: 00000010 (local) or 00000110 (global)

Operation code length: correct number of octets (e.g. 00000001 if x is one octet long)

Operation code: x (x represents a valid operation code)

parameters (provided by the TC-User)

RETURN RESULT-LAST component in TSL message from SP B to SP A

Component type tag: 10100010 (RETURN RESULT-LAST)

Component length: correct number of octets

Invoke ID tag: 00000010 Invoke ID length: 00000001

Invoke ID: i

Sequence tag: 00110000 (see Note)

Sequence length: correct number of octets (see Note)

Operation code tag: 00000010 (local) or 00000110 (global) (see Note)

Operation code length: correct number of octets (e.g. 00000001 if x is one octet long) (see Note)

Operation code: x (see Note)

parameters (provided by the TC-User)

REJECT component in TSL message from SP A to SP B

Component type tag: 10100100 (REJECT)
Component length: correct number of octets

Invoke ID tag: 00000010 Invoke ID length: 00000001

Invoke ID: i

Problem code tag: 10000010 (RETURN RESULT)

Problem code length: 00000001

Problem code: 00000000 (unrecognized invoke ID) NOTE – Omitted when no parameter is present. TEST NUMBER: 2.1.7.1 Sheet: 1 of 2

REFERENCE: 3.3/Q.773

TITLE: Valid functions; Encoding variations

SUBTITLE: Component length definite short

PURPOSE: To verify that a component portion with a definite short form can be accepted

PRE-TEST CONDITIONS:

- 1) Arrange the TC-User stimulus such that an appropriate TSL message generated at SP B contains an Invoke component
- 2) Arrange the data at SP A such that a Return Result-Last component can be generated

CONFIGURATION: 1 TYPE OF TEST: VAT TYPE OF SP: SP

EXPECTED MESSAGE AND COMPONENT FLOW:

SP A (CSL)

SP B (CSL)

______ INVOKE (i)

TC-INVOKE ind.

<========

TC-RESULT-L req.

RETURN RESULT-LAST (i)

TEST DESCRIPTION

- 1. Initiate a Class 1 or 3 operation invocation from SP B to SP A.
- 2. CHECK A: WAS THE INVOKE COMPONENT WITH CORRECT INFORMATION PASSED TO TC-USER BY SP A?
- 3. CHECK B: WAS THE RETURN RESULT-LAST COMPONENT WITH CORRECT INFORMATION SENT BY SP A?

CHECK TABLE FOR COMPONENTS WITHIN MESSAGES

Component portion in TSL messages

Component portion tag: 01101100

Component portion length: correct number of octets INVOKE component in TSL message from SP B to SP A

Component type tag: 10100001 (INVOKE)

Component length: correct number of octets (definite short form)

Invoke ID tag: 00000010

TEST NUMBER: 2.1.7.1 Sheet: 2 of 2

CHECK TABLE FOR COMPONENTS WITHIN MESSAGES

Operation code tag: 00000010 (local) or 00000110 (global)

Operation code length: correct number of octets (e.g. 00000001 if x is one octet long)

Operation code: x (x represents a valid operation code)

parameters (provided by the TC-User)

RETURN RESULT-LAST component in TSL message from SP A to SP B

Component type tag: 10100011 (RETURN RESULT-LAST)

Component length: correct number of octets

Invoke ID tag: 00000010 Invoke ID length: 00000001

Invoke ID: i

Sequence tag: 00110000 (see Note)

Sequence length: correct number of octets (see Note)

Operation code tag: 00000010 (local) or 00000110 (global)

Operation code length: correct number of octets (e.g. 00000001 if x is one octet long) (see Note)

Operation code: x (see Note)

parameters (provided by the TC-User)

TEST NUMBER: 2.1.7.2 Sheet: 1 of 2

REFERENCE: 3.3/Q.773

TITLE: Valid functions; Encoding variations

SUBTITLE: Component length definite long

PURPOSE: To verify that a component portion with a definite long form can be accepted

PRE-TEST CONDITIONS:

- 1) Arrange the TC-User stimulus such that an appropriate TSL message generated at SP B contains an Invoke component
- 2) Arrange the data at SP A such that a Return Result-Last component can be generated

CONFIGURATION: 1 TYPE OF TEST: VAT TYPE OF SP: SP

EXPECTED MESSAGE AND COMPONENT FLOW:

SP A (CSL)

SP B (CSL)

INVOKE (i)

TC-INVOKE ind.

<========

TC-RESULT-L req.

RETURN RESULT-LAST (i)

TEST DESCRIPTION

- 1. Initiate a Class 1 or 3 operation invocation from SP B to SP A.
- 2. CHECK A: WAS THE INVOKE COMPONENT WITH CORRECT INFORMATION PASSED TO TC-USER BY SP A?
- 3. CHECK B: WAS THE RETURN RESULT-LAST COMPONENT WITH CORRECT INFORMATION SENT BY SP A?

CHECK TABLE FOR COMPONENTS WITHIN MESSAGES

Component portion in TSL messages

Component portion tag: 01101100

Component portion length: correct number of octets INVOKE component in TSL message from SP B to SP A

Component type tag: 10100001 (INVOKE)

Component length: correct number of octets (definite long)

Invoke ID tag: 00000010

TEST NUMBER: 2.1.7.2 Sheet: 2 of 2

CHECK TABLE FOR COMPONENTS WITHIN MESSAGES

Operation code tag: 00000010 (local) or 00000110 (global)

Operation code length: correct number of octets (e.g. 00000001 if x is one octet long)

Operation code: x (x represents a valid operation code)

parameters (provided by the TC-User)

RETURN RESULT-LAST component in TSL message from SP A to SP B

Component type tag: 10100010 (RETURN RESULT-LAST)

Component length: correct number of octets

Invoke ID tag: 00000010 Invoke ID length: 00000001

Invoke ID: i

Sequence tag: 00000010 (see Note)

Sequence length: correct number of octets (see Note)

Operation code tag: 00000010 (local) or 00000110 (global) (see Note)

Operation code length: correct number of octets (e.g. 00000001 if x is one octet long) (see Note)

Operation code: x (see Note)

parameters (provided by the TC-User)

TEST NUMBER: 2.1.7.3 Sheet: 1 of 2

REFERENCE: 3.3/Q.773

TITLE: Valid functions; Encoding variations

SUBTITLE: Component length indefinite

PURPOSE: To verify that a component portion with a indefinite form can be accepted

PRE-TEST CONDITIONS:

- 1) Arrange the TC-User stimulus such that an appropriate TSL message generated at SP B contains an Invoke component
- 2) Arrange the data at SP A such that a Return Result-Last component can be generated

CONFIGURATION: 1 TYPE OF TEST: VAT TYPE OF SP: SP

EXPECTED MESSAGE AND COMPONENT FLOW:

SP A (CSL)

SP B (CSL)

INVOKE (i)

TC-INVOKE ind.

<=======

TC-RESULT-L req.

RETURN RESULT-LAST (i)

TEST DESCRIPTION

- 1. Initiate a Class 1 or 3 operation invocation from SP B to SP A.
- 2. CHECK A: WAS THE INVOKE COMPONENT WITH CORRECT INFORMATION PASSED TO TC-USER BY SP A?
- 3. CHECK B: WAS THE RETURN RESULT-LAST COMPONENT WITH CORRECT INFORMATION SENT BY SP A?

CHECK TABLE FOR COMPONENTS WITHIN MESSAGES

Component portion in TSL messages

Component portion tag: 01101100

Component portion length: correct number of octets INVOKE component in TSL message from SP B to SP A

Component type tag: 10100001 (INVOKE)

Component length: correct number of octets (indefinite form)

Invoke ID tag: 00000010

TEST NUMBER: 2.1.7.3 Sheet: 2 of 2

CHECK TABLE FOR COMPONENTS WITHIN MESSAGES

Operation code tag: 00000010 (local) or 00000110 (global)

Operation code length: correct number of octets (e.g. 00000001 if x is one octet long)

Operation code: x (x represents a valid operation code)

parameters (provided by the TC-User)

EOC Tag: 00000000 EOC Length: 00000000

RETURN RESULT-LAST component in TSL message from SP A to SP B

Component type tag: 10100010 (RETURN RESULT-LAST)

Component length: correct number of octets

Invoke ID tag: 00000010 Invoke ID length: 00000001

Invoke ID: i

Sequence tag: 00110000 (see Note)

Sequence length: correct number of octets (see Note)

Operation code tag: 00000010 (local) or 00000110 (global) (see Note)

Operation code length: correct number of octets (e.g. 00000001 if x is one octet long)

Operation code: x (see Note)

parameters (provided by the TC-User)

TEST NUMBER: 2.1.7.4.1.1 Sheet: 1 of 2

REFERENCE: 6.2/Q.773

TITLE: Valid functions; Encoding variations

SUBTITLE: Value variations; Invoke ID; Invoke ID = -127 (FFh)

PURPOSE: To verify that the IUT (SP A) is able to deal with correct encoding of component ID (upper value)

PRE-TEST CONDITIONS: Arrange the TC-User stimulus such that an appropriate TSL message generated at SP B

contains an Invoke component

CONFIGURATION: 1 TYPE OF TEST: VAT TYPE OF SP: SP

EXPECTED MESSAGE AND COMPONENT FLOW:

SP A (CSL)

INVOKE (i)

TC-INVOKE ind.

<=======

 $TC ext{-}RESULT ext{-}L$ req.

RETURN RESULT-LAST (i)

TEST DESCRIPTION

- 1. Initiate a single operation invocation from SP B to SP A with Invoke ID set to 11111111.
- 2. CHECK A: WAS THE INVOKE COMPONENT WITH CORRECT INFORMATION PASSED TO TC-USER BY SP A?
- 3. CHECK B: WAS THE RETURN RESULT-LAST COMPONENT WITH CORRECT INFORMATION SENT BY SP A?
- 4. CHECK C: WAS THE INVOKE ID IN THE RETURN RESULT-LAST COMPONENT THE SAME AS THE ONE IN THE INVOKE COMPONENT?
- 5. CHECK D: WAS THE OPERATION CODE IN THE RETURN RESULT-LAST COMPONENT THE SAME AS THE ONE IN THE INVOKE COMPONENT?

CHECK TABLE FOR COMPONENTS WITHIN MESSAGES

Component portion in TSL messages

Component portion tag: 01101100

Component portion length: correct number of octets INVOKE component in TSL message from SP B to SP A

Component type tag: 10100001 (INVOKE) Component length: correct number of octets

Invoke ID tag: 00000010

Invoke ID length: 00000001 (one octet)

Invoke ID: 11111111 (FFh)

TEST NUMBER: 2.1.7.4.1.1 Sheet: 2 of 2

CHECK TABLE FOR COMPONENTS WITHIN MESSAGES

Operation code tag: 00000010 (local) or 00000110 (global)

Operation code length: correct number of octets (e.g. 00000001 if x is one octet long)

Operation code: x (x represents a valid operation code)

parameters (provided by the TC-User)

RETURN RESULT-LAST component in TSL message from SP A to SP B

Component type tag: 10100010 (RETURN RESULT-LAST)

Component length: correct number of octets

Invoke ID tag: 00000010 Invoke ID length: 00000001 Invoke ID: 11111111 (FFh)

Sequence tag: 00110000 (see Note)

Sequence length: correct number of octets (see Note)

Operation code tag: 00000010 (local) or 00000110 (global) (see Note)

Operation code length: correct number of octets (e.g. 00000001 if x is one octet long) (see Note)

Operation code: x (see Note)

parameters (provided by the TC-User)

TEST NUMBER: 2.1.7.4.1.2 Sheet: 1 of 2

REFERENCE: 6.2/Q.773

TITLE: Valid functions; Encoding variations

SUBTITLE: Value variations; Invoke ID; Invoke ID = 0 (00h)

PURPOSE: To verify that the IUT (SPA) is able to deal with correct encoding of component ID (lower value)

PRE-TEST CONDITIONS: Arrange the TC-User stimulus such that an appropriate TSL message generated at SP B

contains an Invoke component

CONFIGURATION: 1 TYPE OF TEST: VAT TYPE OF SP: SP

EXPECTED MESSAGE AND COMPONENT FLOW:

SP A (CSL)

INVOKE (i)

TC-INVOKE ind.

<======

TC-RESULT-L req.

RETURN RESULT-LAST (i)

TEST DESCRIPTION

- 1. Initiate a single operation invocation from SP B to SP A with Invoke ID set to 0.
- 2. CHECK A: WAS THE INVOKE COMPONENT WITH CORRECT INFORMATION PASSED TO TC-USER BY SP A?
- 3. CHECK B: WAS THE RETURN RESULT-LAST COMPONENT WITH CORRECT INFORMATION SENT BY SP A?
- 4. CHECK C: WAS THE INVOKE ID IN THE RETURN RESULT-LAST COMPONENT THE SAME AS THE ONE IN THE INVOKE COMPONENT?
- 5. CHECK D: WAS THE OPERATION CODE IN THE RETURN RESULT-LAST COMPONENT THE SAME AS THE ONE IN THE INVOKE COMPONENT?

CHECK TABLE FOR COMPONENTS WITHIN MESSAGES

Component portion in TSL messages

Component portion tag: 01101100

Component portion length: correct number of octets INVOKE component in TSL message from SP B to SP A

Component type tag: 10100001 (INVOKE) Component length: correct number of octets

Invoke ID tag: 00000010

Invoke ID length: 00000001 (one octet)

Invoke ID: 0

TEST NUMBER: 2.1.7.4.1.2 Sheet: 2 of 2

CHECK TABLE FOR COMPONENTS WITHIN MESSAGES

Operation code tag: 00000010 (local) or 00000110 (global)

Operation code length: correct number of octets (e.g. 00000001 if x is one octet long)

Operation code: x (x represents a valid operation code)

parameters (provided by the TC-User)

RETURN RESULT-LAST component in TSL message from SP A to SP B

Component type tag: 10100010 (RETURN RESULT-LAST)

Component length: correct number of octets

Invoke ID tag: 00000010 Invoke ID length: 00000001

Invoke ID: 0

Sequence tag: 00110000 (see Note)

Sequence length: correct number of octets (see Note)

Operation code tag: 00000010 (local) or 00000110 (global) (see Note)

Operation code length: correct number of octets (e.g. 00000001 if x is one octet long) (see Note)

Operation code: x (see Note)

parameters (provided by the TC-User)

TEST NUMBER: 2.1.7.4.2 Sheet: 1 of 2

REFERENCE: 6.3/Q.773

TITLE: Valid functions; Encoding variations

SUBTITLE: Value variations; Global operation code

PURPOSE: To verify that a global operation code is correctly decoded by TCAP

PRE-TEST CONDITIONS: Arrange the TC-User stimulus such that an appropriate TSL message generated at SP B

contains an Invoke component with a global operation code. The global value does not

correspond to a supported operation

CONFIGURATION: 1 TYPE OF TEST: VAT TYPE OF SP: SP

EXPECTED MESSAGE AND COMPONENT FLOW:

SP A (CSL)

INVOKE (i)

TC-INVOKE ind.

<========

 $TC ext{-}U ext{-}REJECT$ req.

REJECT (i)

TEST DESCRIPTION

- 1. Initiate an operation invocation from SP B to SP A with a non-supported global operation code.
- 2. CHECK A: WAS THE REJECT COMPONENT WITH CORRECT INFORMATION SENT BY SP A?
- 3. CHECK B: WAS THE INVOKE ID IN THE REJECT COMPONENT THE SAME AS THE ONE IN THE INVOKE COMPONENT?

CHECK TABLE FOR COMPONENTS WITHIN MESSAGES

Component portion in TSL messages

Component portion tag: 01101100

Component portion length: correct number of octets INVOKE component in TSL message from SP B to SP A

Component type tag: 10100001 (INVOKE) Component length: correct number of octets

Invoke ID tag: 00000010

Invoke ID length: 00000001 (one octet) Invoke ID: i (i represents an integer) Operation code tag: 00000110 (global) Operation code length: 00000011 (3)

Operation code: 0000 0000

0001 0001 1000 0101 TEST NUMBER: 2.1.7.4.2 Sheet: 2 of 2

CHECK TABLE FOR COMPONENTS WITHIN MESSAGES

REJECT component in TSL message from SP A to SP B

Component type tag: 10100001 (REJECT) Component length: correct number of octets

Invoke ID tag: 00000010 Invoke ID length: 00000001

Invoke ID: i

Problem code tag: 10000001 (INVOKE problem type)

Problem code length: 00000001 Problem code: 00000001 (unrecognized operation)

TEST NUMBER: 2.1.8.1 Sheet: 1 of 2 REFERENCE: Q.774 TITLE: Valid functions; Multiple components grouping SUBTITLE: Multiple operations invocation; receiving success PURPOSE: To verify that multiple operations can be successfully invoked and the successful completions of the operations can be received PRE-TEST CONDITIONS: 1) Arrange the TC-User stimulus such that an appropriate TSL message generated at SP A contains multiple components 2) Arrange the TC-User at SP B to send successful completions with an appropriate TSL message CONFIGURATION: 1 TYPE OF TEST: VAT TYPE OF SP: SP EXPECTED MESSAGE AND COMPONENT FLOW: SP A (CSL) SP B (CSL) TC-INVOKE req. (#1) TC-INVOKE req. (#n) =====> **INVOKE** #1, ..., #n^{a)} RETURN RESULT-LAST #1, ..., #n^{a)} TC-RESULT-L ind. (#1) TC-RESULT-L ind. (#n)a) The sequence of the components is provided by the TC-User. NOTE – Number of components is subject to the TC-User. **TEST DESCRIPTION** 1. Initiate multiple operations within a TSL message from SP A to SP B. 2. CHECK A: WERE ALL THE INVOKE COMPONENTS WITHIN A TSL MESSAGE SENT BY SP A WITH CORRECT INFORMATION? 3. CHECK B: WERE ALL THE RETURN-LAST COMPONENTS INSIDE A TSL MESSAGE PASSED TO TC-USER IN THE SAME ORDER AS PROVIDED BY SP B WITH CORRECT INFORMATION? 4. CHECK C: WERE ALL THE INVOKE STATE MACHINES (1, ..., n) IDLE AT SP A?

TEST NUMBER: 2.1.8.1 Sheet: 2 of 2

CHECK TABLE FOR COMPONENTS WITHIN MESSAGES

Component portion in TSL messages

Component portion tag: 01101100

Component portion length: correct number of octets INVOKE component in TSL message from SP A to SP B

Component type tag: 10100001 (INVOKE) Component length: correct number of octets

Invoke ID tag: 00000010

Invoke ID length: 00000001 (one octet)

Invoke ID: 1, or, ..., n corresponding to the INVOKE #1, ..., #n Operation code tag: 00000010 (local) or 00000110 (global)

Operation code length: correct number of octets (e.g. 00000001 if x is one octet long)

Operation code: x1, ..., xn representing valid operation codes

parameters (provided by the TC-User)

RETURN RESULT-LAST component in TSL message from SP B to SP A

Component type tag: 10100010 (RETURN RESULT-LAST)

Component length: correct number of octets

Invoke ID tag: 00000010 Invoke ID length: 00000001 Invoke ID: 1, or, ..., n

Sequence tag: 00110000 (see Note)

Sequence length: correct number of octets (see Note)

Operation code tag: 00000010 (local) or 00000110 (global) (see Note)

Operation code length: correct number of octets (e.g. 00000001 if x is one octet long) (see Note)

Operation code: x1, or, ..., xn (see Note) parameters (provided by the TC-User)

NOTE - Omitted when no parameter is present.

Sheet: 1 of 2 TEST NUMBER: 2.1.8.2 REFERENCE: Q.774 TITLE: Valid functions; Multiple components grouping SUBTITLE: Multiple operations invocation; reporting success PURPOSE: To verify that multiple operations can be successfully invoked and the successful completions of the operations can be sent PRE-TEST CONDITIONS: 1) Arrange the TC-User stimulus such that an appropriate TSL message generated at SPB contains multiple components 2) Arrange the TC-User at SP A to send successful completions with an appropriate TSL message CONFIGURATION: 1 TYPE OF TEST: VAT TYPE OF SP: SP EXPECTED MESSAGE AND COMPONENT FLOW: SP A (CSL) SP B (CSL) **INVOKE** #1, ..., #n^{a)} TC-INVOKE ind. (#1) TC-INVOKE ind. (#n) TC-RESULT-L req. (#1) TC-RESULT-L req. (#n)RETURN RESULT-LAST #n, ..., #1^{a)} The sequence of the components is provided by the TC-User. NOTE – Number of components is subject to the TC-User. TEST DESCRIPTION 1. Initiate multiple operations within a TSL message from SP B to SP A. 2. CHECK A: WERE ALL THE INVOKE COMPONENTS WITHIN A TSL MESSAGE PASSED TO TC-USER IN THE SAME ORDER AS PROVIDED BY SP B WITH CORRECT INFORMATION? CHECK B: WERE ALL THE RETURN RESULT-LAST COMPONENTS WITHIN A TSL MESSAGE 3. SENT BY SP A WITH CORRECT INFORMATION? CHECK C: WAS THE INVOKE ID IN EACH OF THE RETURN RESULT-LAST COMPONENTS 4. ONE-TO-ONE CORRESPONDENT WITH THE ONE IN EACH OF THE INVOKE COMPONENTS?

TEST NUMBER: 2.1.8.2 Sheet: 2 of 2

CHECK TABLE FOR COMPONENTS WITHIN MESSAGES

Component portion in TSL messages

Component portion tag: 01101100

Component portion length: correct number of octets INVOKE component in TSL message from SP B to SP A

Component type tag: 10100001 (INVOKE) Component length: correct number of octets

Invoke ID tag: 00000010

Invoke ID length: 00000001 (one octet)

Invoke ID: 1, or, ..., n corresponding to the INVOKE #1, ..., #n Operation code tag: 00000010 (local) or 00000110 (global)

Operation code length: correct number of octets (e.g. 00000001 if x is one octet long)

Operation code: x1, ..., xn representing valid operation codes

parameters (provided by the TC-User)

RETURN RESULT-LAST component in TSL message from SP A to SP B

Component type tag: 10100010 (RETURN RESULT-LAST)

Component length: correct number of octets

Invoke ID tag: 00000010 Invoke ID length: 00000001 Invoke ID: 1, or, ..., n

Sequence tag: 00110000 (see Note)

Sequence length: correct number of octets (see Note)

Operation code tag: 00000010 (local) or 00000110 (global) (see Note)

Operation code length: correct number of octets (e.g. 00000001 if x is one octet long) (see Note)

Operation code: x1, or, ..., xn (see Note) parameters (provided by the TC-User)

NOTE - Omitted when no parameter is present.

TEST NUMBER: 2.1.8.3 Sheet: 1 of 3

REFERENCE: 3.2.2.2/Q.774

TITLE: Valid functions; Multiple components grouping

SUBTITLE: A malformed component received

PURPOSE: To verify that subsequent components in the message can be discarded when a badly structured

component is detected by the component sublayer

PRE-TEST CONDITIONS: Arrange the TC-User stimulus such that an appropriate TSL message generated at SP B

contains multiple components, the second of which is badly structured

CONFIGURATION: 1 TYPE OF TEST: VAT TYPE OF SP: SP

EXPECTED MESSAGE AND COMPONENT FLOW:

SP A (CSL) SP B (CSL)

INVOKE #1, #2, #3 (Note 1)

(#2 badly structured, e.g. operation code missing)

TC-INVOKE ind. (#1)

<=======

TC-L-REJECT ind. (#2)

<======

TC-RESULT-L req. (#1)

=====>

REJECT #2, RETURN RESULT-LAST #1

(Note 2)

NOTE 1 – The sequence of the Invoke components is important.

NOTE 2 – The sequence of these components is not important.

TEST DESCRIPTION

- 1. Initiate multiple operations within a TSL message from SP B to SP A with the order shown in the diagram.
- 2. CHECK A: WAS THE FIRST INVOKE COMPONENT PASSED TO TC-USER?
- 3. CHECK B: WERE ONLY THE RETURN RESULT-LAST COMPONENT FOR THE FIRST OPERATION AND THE REJECT COMPONENT FOR THE SECOND OPERATION SENT BY SP A?

CHECK TABLE FOR COMPONENTS WITHIN MESSAGES

Component portion in TSL messages

Component portion tag: 01101100

Component portion length: correct number of octets

TEST NUMBER: 2.1.8.3 Sheet: 2 of 3

CHECK TABLE FOR COMPONENTS WITHIN MESSAGES

INVOKE #1 component in TSL message from SP B to SP A

Component type tag: 10100001 (INVOKE) Component length: correct number of octets

Invoke ID tag: 00000010

Invoke ID length: 00000001 (one octet)

Invoke ID: 1

Operation code tag: 00000010 (local) or 00000110 (global)

Operation code length: correct number of octets (e.g. 00000001 if x is one octet long)

Operation code: x is a valid operation code parameters (provided by the TC-User)

INVOKE #2 component in TSL message from SP B to SP A

Component type tag: 10100001 (INVOKE) Component length: correct number of octets

Invoke ID tag: 00000010

Invoke ID length: 00000001 (one octet)

Invoke ID: 2

parameters (provided by the TC-User)

INVOKE #3 component in TSL message from SP B to SP A

Component type tag: 10100001 (INVOKE) Component length: correct number of octets

Invoke ID tag: 00000010

Invoke ID length: 00000001 (one octet)

Invoke ID: 3

Operation code tag: 00000010 (local) or 00000110 (global)

Operation code length: correct number of octets (e.g. 00000001 if x is one octet long)

Operation code: x is a valid operation code parameters (provided by the TC-User)

TEST NUMBER: 2.1.8.3 Sheet: 3 of 3

CHECK TABLE FOR COMPONENTS WITHIN MESSAGES

RETURN RESULT-LAST #1 component in TSL message from SP A to SP B

Component type tag: 10100010 (RETURN RESULT-LAST)

Component length: correct number of octets

Invoke ID tag: 00000010 Invoke ID length: 00000001

Invoke ID: 1

Sequence tag: 00110000 (see Note)

Sequence length: correct number of octets (see Note)

Operation code tag: 00000010 (local) or 00000110 (global) (see Note)

Operation code length: correct number of octets (e.g. 00000001 if x is one octet long) (see Note)

Operation code: x

parameters (provided by the TC-User)

REJECT #2 component in TSL message from SP A to SP B

Component type tag: 10100100 (REJECT)
Component length: correct number of octets

Invoke ID tag: 00000010 Invoke ID length: 00000001

Invoke ID: 2

Problem code tag: 10000000 (General Problem)

Problem code length: 00000001

Problem code: 00000010 (badly structured component)

NOTE – Omitted when no parameter is present.

TEST NUMBER: 2.1.9.1.1 Sheet: 1 of 1

REFERENCE: 3.2.1.2/Q.774

TITLE: Valid functions; Dialogue Portion

SUBTITLE: Accept application context proposal; Send AARQ in Begin message

PURPOSE: To verify that an IUT can generate and send the dialogue control APDU AARQ within the dialogue

portion in a Begin message

PRE-TEST CONDITIONS: SP A (TSL) and SP B (TSL) are to be in the idle state

CONFIGURATION: 1 TYPE OF TEST: VAT and CPT TYPE OF SP: SP

EXPECTED MESSAGE SEQUENCE:

SP A (CSL) SP B (CSL)

TR-BEGIN req.

BEGIN (AARQ)

TEST DESCRIPTION

1. Arrange for SP A to send a Begin message containing a dialogue portion.

2. CHECK A: DOES THE DIALOGUE PORTION IN THE BEGIN MESSAGE CONTAIN THE APDU AARO?

Also arrange an END message to be sent by IUT or by the Tester. When the last message has been sent by Tester, the END message sent by IUT can be used to check that the last message has been correctly received.

CHECK TABLE FOR INFORMATION ELEMENTS WITHIN DIALOGUE PORTION

Dialogue portion in Begin message

Dialogue portion tag: 01101011

Dialogue portion length: correct number of octets

External data type in dialogue portion

External type tag: 00101000

External length: correct number of octets

Object Identifier tag: 00000110
Object Identifier length: 00000111

direct reference: H'00118605010101 (structured dialogue abstract syntax)

single ASN.1 type tag: 10100000

single ASN.1 type length: correct number of octets

Dialogue PDU

Dialogue Request tag: 01100000

Dialogue Request length: correct number of octets

Application context tag: 10100001

Application context length: correct number of octets

Object Identifier tag: 00000110

Object Identifier length: correct number of octets

direct reference: any object identifier

TEST NUMBER: 2.1.9.1.2 Sheet: 1 of 3 REFERENCE: 3.2.1.2/Q.774 TITLE: Valid functions; Dialogue Portion SUBTITLE: Accept application context proposal; accept AARQ and continue dialogue To verify that an IUT can receive a Begin message with APDU 'AARQ' and then can generate and send the dialogue control APDU 'AARE' within the dialogue portion of a Continue message PRE-TEST CONDITIONS: SP A (TSL) and SP B (TSL) are to be in the idle state CONFIGURATION: 1 TYPE OF TEST: VAT and CPT TYPE OF SP: SP EXPECTED MESSAGE SEQUENCE: SP A (CSL) SP B (CSL) **BEGIN (AARQ)** TR-BEGIN ind. TR-CONTINUE req. =====> **CONTINUE (AARE)** TEST DESCRIPTION 1. Arrange for SP B to send a Begin message containing a dialogue request. CHECK A: DOES THE DIALOGUE PORTION IN THE CONTINUE MESSAGE CONTAIN THE APDU 2. AARE AND IS THE APPLICATION CONTEXT THE SAME AS IN THE RECEIVED AARQ?

Also arrange an END message to be sent by IUT or by the Tester. When the last message has been sent by Tester, the END message sent by IUT can be used to check that the last message has been correctly received.

TEST NUMBER: 2.1.9.1.2 Sheet: 2 of 3

CHECK TABLE FOR INFORMATION ELEMENTS WITHIN DIALOGUE PORTION

Dialogue portion in Begin message

Dialogue portion tag: 01101011

Dialogue portion length: correct number of octets

External data type in dialogue portion

External type tag: 00101000

External length: correct number of octets

Object Identifier tag: 00000110 Object Identifier length: 00000111 Direct reference: H'00118605010101

Single ASN.1 type tag: 10100000 (see Note)
Single ASN.1 type length: correct number of octets

Dialogue PDU

Dialogue Request tag: 01100000

Dialogue Request length: correct number of octets

Protocol Version tag: 10000000 Protocol Version length: 00000010

Protocol Version value: 00000111 10000000

Application context tag: 10100001

Application context length: correct number of octets

Object Identifier tag: 00000110

Object Identifier length: correct number of octets

Direct reference: any object identifier

NOTE - Instead of the encoding option Single ASN.1 type, this test can also be done with the 2 other options -

octet aligned and arbitrary.

TEST NUMBER: 2.1.9.1.2 Sheet: 3 of 3

CHECK TABLE FOR INFORMATION ELEMENTS WITHIN DIALOGUE PORTION

Dialogue portion in Continue message

Dialogue portion tag: 01101011

Dialogue portion length: correct number of octets

External data type in dialogue portion

External type tag: 00101000

External length: correct number of octets

Object Identifier tag: 00000110 Object Identifier length: 00000111 Direct reference: H'00118605010101 Single ASN.1 type tag: 10100000

Single ASN.1 type length: correct number of octets

Dialogue PDU

Dialogue Response tag: 01100001

Dialogue Response length: correct number of octets

Application context tag: 10100001

Application context length: correct number of octets

Object Identifier tag: 00000110

Object Identifier length: correct number of octets

Direct reference: same octets as in AARQ

Result tag: 10100010
Result length: 00000011
INTEGER type tag: 00000010
INTEGER length: 00000001
Result value: 00000000 (Accepted)
Result source diagnostic tag: 10100011
Result source diag. length: 00000101
Dialogue Service User tag: 10100001
Dialogue Service User length: 00000011

INTEGER type tag: 00000010 INTEGER length: 00000001

Dialogue service user value: 00000000 (NULL)

TEST NUMBER: 2.1.9.1.3	Sheet: 1 of 2		
REFERENCE: 3.2.1.2/Q.774			
TITLE: Valid functions; Dialogue Portion			
SUBTITLE: Accept application context proposal; accept AARQ a	nd end dialogue		
PURPOSE: To verify that an IUT can receive a Begin message with APDU AARQ and then can generate and send the dialogue control APDU 'AARE' within the dialogue portion of an End message			
PRE-TEST CONDITIONS: SP A (TSL) and SP B (TSL) are to be in the idle state			
CONFIGURATION: 1 TYPE OF TEST: VAT	and CPT TYPE OF SP: SP		
EXPECTED MESSAGE SEQUENCE:			
SP A (CSL)	SP B (CSL)		
(BEGIN (AARQ)		
TR-BEGIN ind.			
TR-END req.			
======> END (AARE)			
TEST DESCRIPTION			
1. Arrange for SP B to send a Begin message containing a dialo	ogue request		
2. CHECK A: DOES THE DIALOGUE PORTION IN THE I AND IS THE APPLICATION CONTEXT TH			

TEST NUMBER: 2.1.9.1.3 Sheet: 2 of 2

CHECK TABLE FOR INFORMATION ELEMENTS WITHIN DIALOGUE PORTION

Dialogue portion in End message

Dialogue portion tag: 01101011

Dialogue portion length: correct number of octets

External data type in dialogue portion

External type tag: 00101000

External length: correct number of octets

Object Identifier tag: 00000110 Object Identifier length: 00000111

Direct reference: H'00118605010101 (structured dialogue abstract syntax)

Single ASN.1 type tag: 10100000

Single ASN.1 type length: correct number of octets

Dialogue PDU

Dialogue Response tag: 01100001

Dialogue Response length: correct number of octets

Application context tag: 10100001

Application context length: correct number of octets

Object Identifier tag: 00000110

Object Identifier length: correct number of octets

Direct reference: same octets as in AARQ

Result tag: 10100010
Result length: 00000011
INTEGER type tag: 00000010
INTEGER length: 00000001
Result value: 00000000 (Accepted)
Result source diagnostic tag: 10100011
Result source diag. length: 00000101
Dialogue Service User tag: 10100001
Dialogue Service User length: 00000011

INTEGER type tag: 00000010 INTEGER length: 00000001

Dialogue service user value: 00000000 (NULL)

TEST	NUMBER: 2.1.9.2.1		Sheet: 1 of 2
REFEI	RENCE: 3.2.1.2/Q.774		
TITLE	: Valid functions; Dialogue Po	ortion	
SUBT	ITLE: Propose alternative app	lication context; Send AARE with alternati	ve
PURP		an generate and send dialogue control APD in the dialogue portion of a Continue mess	
PRE-T	TEST CONDITIONS: SP A (TSL) and SP B (TSL) are to be in the idle	state
CONF	IGURATION: 1	TYPE OF TEST: VAT and CPT	TYPE OF SP: SP
EXPE	CTED MESSAGE SEQUENCI	E:	
SP	A (CSL)		SP B (CSL)
			BEGIN (AARQ)
TR	-BEGIN ind.		
TR	-CONTINUE req.		
CC	=====> ONTINUE (AARE)		
TE	ST DESCRIPTION		
1.	Arrange for SP B to send a Be	gin message containing a dialogue request.	
2.	Arrange for SP A to propose an alternative application context.		
3.	CHECK A: DOES THE DIALOGUE PORTION IN THE CONTINUE MESSAGE CONTAIN THE APDU		

AARE AND IS THE APPLICATION CONTEXT DIFFERENT THAN THE ONE IN THE

Also arrange an END message to be sent by IUT or by the Tester. When the last message has been sent by Tester, the END message sent by IUT can be used to check that the last message has been correctly received.

RECEIVED AARQ?

TEST NUMBER: 2.1.9.2.1 Sheet: 2 of 2

CHECK TABLE FOR INFORMATION ELEMENTS WITHIN DIALOGUE PORTION

Dialogue portion in Continue message

Dialogue portion tag: 01101011

Dialogue portion length: correct number of octets

External data type in dialogue portion

External type tag: 00101000

External length: correct number of octets

Object Identifier tag: 00000110 Object Identifier length: 00000111

Direct reference: H'00118605010101 (structured dialogue abstract syntax)

Single ASN.1 type tag: 10100000

Single ASN.1 type length: correct number of octets

Dialogue PDU

Dialogue Response tag: 01100001

Dialogue Response length: correct number of octets

Application context tag: 10100001

Application context length: correct number of octets

Object Identifier tag: 00000110

Object Identifier length: correct number of octets

Direct reference: correct number of octets different than those in AARQ

Result tag: 10100010
Result length: 00000011
INTEGER type tag: 00000010
INTEGER length: 00000001
Result value: 00000000 (Accepted)
Result source diagnostic tag: 10100011
Result source diag. Length: 00000101
Dialogue Service User tag: 10100001
Dialogue Service User length: 00000011

INTEGER type tag: 00000010 INTEGER length: 00000001

Dialogue service user value: 00000000 (NULL)

TEST NUMBER: 2.1.9.2.2 Sheet: 1 of 2 REFERENCE: 3.2.1.2/Q.774 TITLE: Valid functions; Dialogue Portion SUBTITLE: Propose alternative application context; receive AARE with alternative PURPOSE: To verify that an IUT can accept the dialogue control APDU 'AARE' with an alternative application context within the dialogue portion of a Continue message PRE-TEST CONDITIONS: SP A (TSL) and SP B (TSL) are to be in the idle state CONFIGURATION: 1 TYPE OF TEST: VAT and CPT TYPE OF SP: SP EXPECTED MESSAGE SEQUENCE: SP A (CSL) SP B (CSL) TR-BEGIN req. **BEGIN (AARQ) CONTINUE (AARE)** TR-CONTINUE ind. TEST DESCRIPTION 1. Arrange for SP A to send a Begin message containing a dialogue portion 2. Arrange for SP B to confirm the dialogue proposing an alternative application context 3. CHECK A: DOES THE IUT ACCEPT THE APDU 'AARE' WITH THE ALTERNATIVE APPLICATION CONTEXT? Also arrange an END message to be sent by IUT or by the Tester. When the last message has been sent by Tester, the END message sent by IUT can be used to check that the last message has been correctly received.

TEST NUMBER: 2.1.9.2.2 Sheet: 2 of 2

CHECK TABLE FOR INFORMATION ELEMENTS WITHIN DIALOGUE PORTION

Dialogue portion in Continue message

Dialogue portion tag: 01101011

Dialogue portion length: correct number of octets

External data type in dialogue portion

External type tag: 00101000

External length: correct number of octets

Object Identifier tag: 00000110 Object Identifier length: 00000111

Direct reference: H'00118605010101 (structured dialogue abstract syntax)

Single ASN.1 type tag: 10100000

Single ASN.1 type length: correct number of octets

Dialogue PDU

Dialogue Response tag: 01100001

Dialogue Response length: correct number of octets

Application context tag: 10100001

Application context length: correct number of octets

Object Identifier tag: 00000110

Object Identifier length: correct number of octets

Direct reference: correct number of octets different than those in AARQ

Result tag: 10100010
Result length: 00000011
INTEGER type tag: 00000010
INTEGER length: 00000001
Result value: 00000000 (Accepted)
Result source diagnostic tag: 10100011
Result source diag. Length: 00000101
Dialogue Service User tag: 10100001
Dialogue Service User length: 00000011

INTEGER type tag: 00000010 INTEGER length: 00000001

Dialogue service user value: 00000000 (NULL)

TEST N	NUMBER: 2.1.9.3			Sheet: 1 of 2
REFERENCE: 3.2.1.2/Q.774				
TITLE:	: Valid functions; Dialogue Po	rtion		
SUBTI	TLE: Dialogue refused			
PURPO	OSE: To verify that an IUT cain an Abort message to it			J'AARE' within the dialogue portion apported
PRE-T	EST CONDITIONS: SP A (TSL) and SP B (TSL) a	are to be in the idle s	tate
C	CONFIGURATION: 1	TYPE OF TEST:	VAT and CPT	TYPE OF SP: SP
EXPEC	CTED MESSAGE SEQUENCE	:		
SF	P A (CSL)			SP B (CSL)
				BEGIN (AARQ)
TF	R-BEGIN ind.			
TF	R- <i>U - ABORT req.</i>			
Al	BORT (AARE)			
TDE COTE 1	DECOMPONION.			
	DESCRIPTION			
	Arrange for SP B to send a Beg		• •	
2.	Arrange for SP A to refuse the dialogue because of application context not supported.			

CHECK A: DOES SP A TRANSMIT THE EXPECTED ABORT MESSAGE WITH APDU 'AARE'?

TEST NUMBER: 2.1.9.3 Sheet: 2 of 2

CHECK TABLE FOR INFORMATION ELEMENTS WITHIN DIALOGUE PORTION

Dialogue portion in Abort message

Dialogue portion tag: 01101011

Dialogue portion length: correct number of octets

External data type in dialogue portion

External type tag: 00101000

External length: correct number of octets

Object Identifier tag: 00000110 Object Identifier length: 00000111

Direct reference: H'00118605010101 (structured dialogue abstract syntax)

Single ASN.1 type tag: 10100000

Single ASN.1 type length: correct number of octets

Dialogue PDU

Dialogue Response tag: 01100001

Dialogue Response length: correct number of octets

Application context tag: 10100001

Application context length: correct number of octets

Object Identifier tag: 00000110

Object Identifier length: correct number of octets Direct reference: same octets as in dialogue request

Result tag: 10100010 Result length: 00000011 INTEGER type tag: 00000010 INTEGER length: 00000001

Result value: 00000001 (Reject -Permanent)
Result source diagnostic tag: 10100011
Result source length: 00000101
Dialogue Service User tag: 10100001
Dialogue Service User length: 00000011

INTEGER type tag: 00000010 INTEGER length: 00000001

Dialogue service user value: 00000010 (Application Context Not Supported)

TEST NUMBER: 2.1.9.4		Sheet: 1 of 2	
REFERENCE: 3.2.1.2/Q.774			
TITLE: Valid	functions; Dialogue Po	ortion	
SUBTITLE: I	Dialogue abort		
PURPOSE: To verify that an IUT can generate and send the dialogue control APDU 'ABRT' within the dialogue portion in an Abort message after the dialogue has been established			
PRE-TEST CO	ONDITIONS: SPA(TSL) and SP B (TSL) are to be in the idle st	tate
CONFIG	SURATION: 1	TYPE OF TEST: VAT and CPT	TYPE OF SP: SP
EXPECTED M	IESSAGE SEQUENCE	3:	
SP A ((CSL)		SP B (CSL)
TR-BEGIN	V req. ====>		
BEGIN (A	AARQ)		
TR-CONT	INUE ind.	\	CONTINUE (AARE)
TR-U-ABO	_		
ABORT (====> (U) (ABRT)		
TEST DESCRI	IPTION		
		gin message containing a dialogue portion	
	Arrange for SP B to confirm the dialogue		
-	Arrange for SP A to Abort the dialogue for some reason.		

CHECK A: DOES THE DIALOGUE PORTION IN THE ABORT MESSAGE CONTAIN APDU 'ABRT'?

TEST NUMBER: 2.1.9.4 Sheet: 2 of 2

CHECK TABLE FOR INFORMATION ELEMENTS WITHIN DIALOGUE PORTION

Dialogue portion in Abort message

Dialogue portion tag: 01101011

Dialogue portion length: correct number of octets

External data type in dialogue portion

External type tag: 00101000

External length: correct number of octets

Object Identifier tag: 00000110 Object Identifier length: 00000111

Direct reference: H'00118605010101 (structured dialogue abstract syntax)

Single ASN.1 type tag: 10100000

Single ASN.1 type length: correct number of octets

Dialogue PDU

Dialogue Abort tag: 01100100 Dialogue Abort length: 00000011 Abort Source tag: 10000000 Abort source length: 00000001

Abort source: 00000000 (dialogue service user)

TEST NUMBER: 2.1.9.5.1 Sheet: 1 of 2 REFERENCE: 3.2.1.2/Q.774 TITLE: Valid functions; Dialogue Portion SUBTITLE: Transport of User information; accept user information in Begin message PURPOSE: To verify that an IUT can receive a Begin message with APDU AARQ including an user information element PRE-TEST CONDITIONS: SP A (TSL) and SP B (TSL) are to be in the idle state CONFIGURATION: 1 TYPE OF TEST: VAT and CPT TYPE OF SP: SP EXPECTED MESSAGE SEQUENCE: SP A (CSL) SP B (CSL) **BEGIN (AARQ)** TR-BEGIN ind. TEST DESCRIPTION 1. Arrange for SP B to send a Begin message containing a dialogue request containing user information.

- 2. CHECK A: DOES THE IUT ACCEPT USER INFORMATION IN THE RECEIVED DIALOGUE REQUEST?

Also arrange an END message to be sent by IUT. The END message sent by IUT can be used to check that the last message has been correctly received.

TEST NUMBER: 2.1.9.5.1 Sheet: 2 of 2

CHECK TABLE FOR INFORMATION ELEMENTS WITHIN DIALOGUE PORTION

Dialogue portion in Begin message

Dialogue portion tag: 01101011

Dialogue portion length: correct number of octets

External data type in dialogue portion

External type tag: 00101000

External length: correct number of octets

Object Identifier tag: 00000110 Object Identifier length: 00000111

Direct reference: H'00118605010101 (structured dialogue abstract syntax)

Single ASN.1 type tag: 10100000

Single ASN.1 type length: correct number of octets

Dialogue PDU

Dialogue Request tag: 01100000

Dialogue Request length: correct number of octets

Application context tag: 10100001

Application context length: correct number of octets

Object Identifier tag: 00000110

Object Identifier length: correct number of octets

Direct reference: any object identifier

User information in dialogue PDU

User Information tag: 10111110

User information length: correct number of octets

External type tag: 00101000

External length: correct number of octets

Object Identifier tag: 00000110

Object Identifier length: correct number of octets

Direct reference: any object identifier

Single ASN.1 type tag: 10100000 (see Note)
Single ASN.1 type length: correct number of octets

Some bytes of user data in the user defined abstract syntax

NOTE – This test can also be done with the 2 other encoding options – octet aligned and arbitrary.

TEST	TEST NUMBER: 2.1.9.5.2		Sheet: 1 of 2
REFERENCE: 3.2.1.2/Q.774			
TITLI	E: Valid functions; Dialogue Po	rtion	
SUBT	TTLE: Transport of User inform	nation; accept user information in first Cont	tinue message
PURP	PURPOSE: To verify that an IUT can accept a Continue message with APDU 'AARE' including a user information element		
PRE-	TEST CONDITIONS: SPA(TSL) and SP B (TSL) are to be in the idle s	state
	CONFIGURATION: 1	TYPE OF TEST: VAT and CPT	TYPE OF SP: SP
EXPE	CTED MESSAGE SEQUENCE	:	
S	P A (CSL)		SP B (CSL)
<i>T</i>	TR-BEGIN req.		
F	BEGIN (AARQ)		
		,	CONTINUE (AARE)
7	R-CONTINUE ind.		CONTINUE (AARE)
<			
TEST	DESCRIPTION		
1.	Arrange for SP A to send a Begin message containing a dialogue portion.		
2.	Arrange for SP B to confirm the dialogue including user information in the dialogue portion.		
3.	CHECK A: DOES THE IUT ACCEPT USER INFORMATION IN THE RECEIVED DIALOGUE RESPONSE?		
		to be sent by IUT or by the tester. When the y IUT can be used to check that the last mes	

TEST NUMBER: 2.1.9.5.2 Sheet: 2 of 2

CHECK TABLE FOR INFORMATION ELEMENTS WITHIN DIALOGUE PORTION

Dialogue portion in Continue message

Dialogue portion tag: 01101011

Dialogue portion length: correct number of octets

External data type in dialogue portion

External type tag: 00101000

External length: correct number of octets

Object Identifier tag: 00000110 Object Identifier length: 00000111

Direct reference: H'00118605010101 (structured dialogue abstract syntax)

Single ASN.1 type tag: 10100000

Single ASN.1 type length: correct number of octets

Dialogue PDU

Dialogue Response tag: 01100001

Dialogue Response length: correct number of octets

Application context tag: 10100001

Application context length: correct number of octets

Object Identifier tag: 00000110

Object Identifier length: correct number of octets

Direct reference: any object identifier

Result tag: 10100010
Result length: 00000011
INTEGER type tag: 00000010
INTEGER length: 00000001
Result value: 00000000 (Accepted)
Result source diagnostic tag: 10100011
Result source diag. Length: 00000101
Dialogue Service User tag: 10100001
Dialogue Service User length: 00000011

INTEGER type tag: 00000010 INTEGER length: 00000001

Dialogue service user value: 00000000 (NULL)

User information in dialogue PDU

User Information tag: 10111110

User information length: correct number of octets

External type tag: 00101000

External length: correct number of octets

Object Identifier tag: 00000110

Object Identifier length: correct number of octets

Direct reference: any object identifier Single ASN.1 type tag: 10100000

Single ASN.1 type length: correct number of octets

Some bytes of user data in the user defined abstract syntax

TEST NUMBER: 2.1.9.5.3 Sheet: 1 of 1

REFERENCE: 3.2.1.2/Q.774

TITLE: Valid functions; Dialogue Portion

SUBTITLE: Transport of User information; accept user information in subsequent Continue message

PURPOSE: To verify that SP A can accept a user information element in a subsequent Continue message

PRE-TEST CONDITIONS: SP A (TSL) and SP B (TSL) are to be in the idle state and test cases 2.1.9.5.2 has to be

executed successfully

CONFIGURATION: 1 TYPE OF TEST: VAT TYPE OF SP: SP

EXPECTED MESSAGE SEQUENCE:

SP A (CSL) SP B (CSL)

← BEGIN (AARQ)

TR-BEGIN ind.

<======

TR-CONTINUE req.

CONTINUE (AARE)

_____ CONTINUE

TR-CONTINUE ind.

TEST DESCRIPTION

- 1. Arrange for SP B to send a Begin message with dialogue request to SP A.
- 2. Arrange for SP A to confirm the dialogue.
- 3. Arrange for SP B to send a Continue message including an user information element as dialogue portion.
- 4. CHECK A: VERIFY THAT THE IUT AT SP A ACCEPTED THE USER INFORMATION ELEMENT Also arrange an END message to be sent by IUT or by the Tester. When the last message has been sent by Tester, the END message sent by IUT can be used to check that the last message has been correctly received.

CHECK TABLE FOR INFORMATION ELEMENTS WITHIN DIALOGUE PORTION

Dialogue portion in Continue message

Dialogue portion tag: 01101011

Dialogue portion length: correct number of octets

External data type in dialogue portion (user information element)

External type tag: 00101000

External length: correct number of octets

Object Identifier tag: 00000110

Object Identifier length: correct number of octets

Direct reference: any abstract syntax Single ASN.1 type tag: 10100000

Single ASN.1 type length: correct number of octets Some bytes of user data in the user defined abstract syntax TEST NUMBER: 2.1.9.5.4 Sheet: 1 of 2 REFERENCE: 3.2.1.2/Q.774 TITLE: Valid functions; Dialogue Portion SUBTITLE: Transport of User information, accept several user information elements in Continue message PURPOSE: To verify that an IUT can accept a Continue message with APDU 'AARE' including several user information elements PRE-TEST CONDITIONS: SP A (TSL) and SP B (TSL) are to be in the idle state and test cases 2.1.9.5.2 has to be executed successfully TYPE OF TEST: VAT and CPT CONFIGURATION: 1 TYPE OF SP: SP EXPECTED MESSAGE SEQUENCE: SP A (CSL) SP B (CSL) TR-BEGIN req. **BEGIN (AARQ) CONTINUE (AARE)** TR-CONTINUE ind. TEST DESCRIPTION 1. Arrange for SP A to send a Begin message containing a dialogue portion. 2. Arrange for SP B to confirm the dialogue including user information elements in the dialogue portion. 3. CHECK A: DOES THE IUT ACCEPT USER INFORMATION IN THE RECEIVED DIALOGUE RESPONSE?

Also arrange an END message to be sent by IUT or by the Tester. When the last message has been sent by Tester, the END message sent by IUT can be used to check that the last message has been correctly received.

Recommendation Q.787 (09/97)

TEST NUMBER: 2.1.9.5.4 Sheet: 2 of 2

CHECK TABLE FOR INFORMATION ELEMENTS WITHIN DIALOGUE PORTION

Dialogue portion in Continue message

Dialogue portion tag: 01101011

Dialogue portion length: correct number of octets

External data type in dialogue portion

External type tag: 00101000

External length: correct number of octets

Object Identifier tag: 00000110 Object Identifier length: 00000111 Direct reference: H'00118605010101 Single ASN.1 type tag: 10100000

Single ASN.1 type length: correct number of octets

Dialogue PDU

Dialogue Response tag: 01100001

Dialogue Response length: correct number of octets

Application context tag: 10100001

Application context length: correct number of octets

Object Identifier tag: 00000110

Object Identifier length: correct number of octets

Direct reference: any object identifier

Result tag: 10100010
Result length: 00000011
INTEGER type tag: 00000010
INTEGER length: 00000001
Result value: 00000000 (Accepted)
Result source diagnostic tag: 10100011
Result source diag. Length: 00000101
Dialogue Service User tag: 10100001
Dialogue Service User length: 00000011

INTEGER type tag: 00000010 INTEGER length: 00000001

Dialogue service user value: 00000000 (NULL)

User information in dialogue PDU

User Information tag: 10111110

User information length: correct number of octets External type tag: 00101000 (external number 1)

External length: correct number of octets

Object Identifier tag: 00000110

Object Identifier length: correct number of octets Direct reference: any user defined abstract syntax

Single ASN.1 type tag: 10100000

Single ASN.1 type length: correct number of octets

Some bytes representing element 1

External type tag: 00101000 (external number 2)

External length: correct number of octets

Object Identifier tag: 00000110

Object Identifier length: correct number of octets Direct reference: any user defined abstract syntax

Single ASN.1 type tag: 10100000

Single ASN.1 type length: correct number of octets

Some bytes of user data in user information element number 2

TEST NUMBER: 2.1.9.6 Sheet: 1 of 1

REFERENCE: 3.2.1.2/Q.774

TITLE: Valid functions; Dialogue Portion

SUBTITLE: Unstructured dialogue

PURPOSE: To verify that the IUT can accept the dialogue control APDU 'AUDT' in an Unidirectional message

PRE-TEST CONDITIONS: SP A (TSL) and SP B (TSL) are to be in the idle state

CONFIGURATION: 1 TYPE OF TEST: VAT and CPT TYPE OF SP: SP

EXPECTED MESSAGE SEQUENCE:

SP A (CSL) SP B (CSL)

UNIDIRECTIONAL (AUDT)

TR-UNI ind.

TEST DESCRIPTION

1. Arrange SP B to send an Unidirectional message containing a dialogue portion to SP A.

2. CHECK A: WAS THE UNIDIRECTIONAL MESSAGE WITH APDU 'AUDT' CORRECTLY RECEIVED AT SP A?

CHECK TABLE FOR INFORMATION ELEMENTS WITHIN MESSAGES

Dialogue portion in Unidirectional message

Dialogue portion tag: 01101011

Dialogue portion length: correct number of octets

External data type in dialogue portion

External type tag: 00101000

External length: correct number of octets

Object Identifier tag: 00000110
Object Identifier length: 00000111
Direct reference: H'00118605010201
Single ASN.1 type tag: 10100000

Single ASN.1 type length: correct number of octets

Dialogue PDU

Dialogue Request tag: 01100000

Dialogue Request length: correct number of octets

Application context tag: 10100001

Application context length: correct number of octets

Object Identifier tag: 00000110

Object Identifier length: correct number of octets

Direct reference: any object identifier

TEST NUMBER: 2.1.9.7.1 Sheet: 1 of 2 REFERENCE: 3.2.3/Q.774 TITLE: Valid functions; Dialogue Portion SUBTITLE: Dialogue control APDU Version Structured dialogue; Version not 1 To verify that an IUT can abort the dialogue if the first bit of the protocol version field in the dialogue request, is not set to 1. The dialogue has to be aborted with APDU 'AARE' (reject permanent, no common dialogue) PRE-TEST CONDITIONS: SP A (TSL) and SP B (TSL) are to be in the idle state TYPE OF TEST: VAT and CPT CONFIGURATION: 1 TYPE OF SP: SP EXPECTED MESSAGE SEQUENCE: SP A (CSL) SP B (CSL) **BEGIN (AARQ)** TR-U-ABORT req. ABORT (AARE) TEST DESCRIPTION 1. Arrange for SP B to send a Begin message containing a dialogue request indicating that Version 1 is not supported 2. CHECK A: DOES SP A TRANSMIT THE EXPECTED ABORT MESSAGE WITH APDU 'AARE' INDICATING NO COMMON DIALOGUE PORTION?

TEST NUMBER: 2.1.9.7.1 Sheet: 2 of 2

CHECK TABLE FOR INFORMATION ELEMENTS WITHIN DIALOGUE PORTION

Dialogue portion in Abort message

Dialogue portion tag: 01101011

Dialogue portion length: correct number of octets

External data type in dialogue portion

External type tag: 00101000

External length: correct number of octets

Object Identifier tag: 00000110 Object Identifier length: 00000111 Direct reference: H'00118605010101 Single ASN.1 type tag: 10100000

Single ASN.1 type length: correct number of octets

Dialogue PDU

Dialogue Response tag: 01100001

Dialogue Response length: correct number of octets

Application context tag: 10100001

Application context length: correct number of octets

Object Identifier tag: 00000110

Object Identifier length: correct number of octets Direct reference: same octets as in dialogue request

Result tag: 10100010 Result length: 00000011 INTEGER type tag: 00000010 INTEGER length: 00000001

Result value: 00000001 (Reject-Permanent)
Result source diagnostic tag: 10100011
Result source length: 00000101

Dialogue Service Provider tag: 10100010 Dialogue Service Provider length: 00000011

INTEGER type tag: 00000010 INTEGER length: 00000001

Dialogue service provider value: 00000010 (No common dialogue portion)

TEST NUMBER: 2.1.9.7.2 Sheet: 1 of 1

REFERENCE: 3.2.3/Q.774

TITLE: Valid functions; Dialogue Portion

SUBTITLE: Dialogue control APDU Version Structured dialogue; Version 1

PURPOSE: To verify that an IUT can accept a dialogue request offering several versions including version 1.

The IUT response must be of version 1

PRE-TEST CONDITIONS: SP A (TSL) and SP B (TSL) are to be in the idle state

CONFIGURATION: 1 TYPE OF TEST: VAT and CPT TYPE OF SP: SP

EXPECTED MESSAGE SEQUENCE:

SP A (CSL) SP B (CSL)

BEGIN (AARQ-Vx)

TR-BEGIN ind.

<=========

 $TR ext{-}CONTINUE\ req.$

CONTINUE (AARE-V1)

TEST DESCRIPTION

1. Arrange for SP B to send a Begin message containing a dialogue request offering several versions including Version 1.

2. CHECK A: DOES THE DIALOGUE PORTION IN THE CONTINUE MESSAGE CONTAIN THE APDU AARE AND IS IT OF VERSION 1?

CHECK TABLE FOR INFORMATION ELEMENTS WITHIN DIALOGUE PORTION

Dialogue portion in Begin message

Dialogue portion tag: 01101011

Dialogue portion length: correct number of octets

External data type in dialogue portion

External type tag: 00101000

External length: correct number of octets

Object Identifier tag: 00000110
Object Identifier length: 00000111
Direct reference: H'00118605010101

Single ASN.1 type tag: 10100000

Single ASN.1 type length: correct number of octets

Dialogue PDU

Dialogue Request tag: 01100000

Dialogue Request length: correct number of octets

Protocol Version tag: 10000000 Protocol Version length: 00000010

Protocol Version: 00000110 11000000 (versions 1 and 2 supported)

Application context tag: 10100001

Application context length: correct number of octets

Object Identifier tag: 00000110

Object Identifier length: correct number of octets

Direct reference: any object identifier

TEST NUMBER: 2.1.9.7.3 Sheet: 1 of 1

REFERENCE: 3.2.1.2/Q.774

TITLE: Valid functions; Dialogue Portion

SUBTITLE: Dialogue control APDU Version Unstructured dialogue; Version not 1

PURPOSE: To verify that an IUT can discard a UNIDIRECTIONAL msg if the first bit of the protocol version field

in the dialogue request AUDT, is not set to 1

PRE-TEST CONDITIONS: SP A (TSL) and SP B (TSL) are to be in the idle state and test case 2.1.9.6 has to be

executed successfully

CONFIGURATION: 1 TYPE OF TEST: VAT TYPE OF SP: SP

EXPECTED MESSAGE SEQUENCE:

SP A (CSL) SP B (CSL)

msg discarded

UNIDIRECTIONAL (AUDT)

TEST DESCRIPTION

1. Arrange SP B to send an Unidirectional msg containing APDU AUDT indicating that Version 1 is not supported to SP A.

2. CHECK A: WAS THE UNIDIRECTIONAL MESSAGE WITH APDU 'AUDT' DISCARDED AT SP A?

CHECK TABLE FOR INFORMATION ELEMENTS WITHIN MESSAGES

Dialogue portion in Unidirectional message

Dialogue portion tag: 01101011

Dialogue portion length: correct number of octets

External data type in dialogue portion

External type tag: 00101000

External length: correct number of octets

Object Identifier tag: 00000110
Object Identifier length: 00000111
Direct reference: H'00118605010201

Single ASN.1 type tag: 10100000

Single ASN.1 type length: correct number of octets

Dialogue PDU

Dialogue Request tag: 01100000

Dialogue Request length: correct number of octets

Protocol Version tag: 10000000 Protocol Version length: 00000010

Protocol Version: 00000110 01000000 (only version 2 supported)

Application context tag: 10100001

Application context length: correct number of octets

Object Identifier tag: 00000110

Object Identifier length: correct number of octets

Direct reference: any object identifier

TEST NUMBER: 2.1.9.7.4 Sheet: 1 of 2 REFERENCE: 3.2.1.2/Q.774 TITLE: Valid functions; Dialogue Portion SUBTITLE: Dialogue control APDU Version Unstructured dialogue; Version 1 To verify that an IUT can accept a UNIDIRECTIONAL msg if the first bit of the protocol version is set to 1 and also other bits are set to 1 PRE-TEST CONDITIONS: SP A (TSL) and SP B (TSL) are to be in the idle state and test case 2.1.9.6 has to be executed successfully TYPE OF TEST: VAT CONFIGURATION: 1 TYPE OF SP: SP EXPECTED MESSAGE SEQUENCE: SP A (CSL) SP B (CSL) UNIDIRECTIONAL (AUDT) TR-UNI ind. **TEST DESCRIPTION** Arrange SP B to send an Unidirectional msg containing APDU AUDT offering several versions including Version 1, to SP A.

CHECK A: WAS THE UNIDIRECTIONAL MESSAGE WITH APDU 'AUDT' ACCEPTED AT SP A?

2.

TEST NUMBER: 2.1.9.7.4 Sheet: 2 of 2

CHECK TABLE FOR INFORMATION ELEMENTS WITHIN MESSAGES

Dialogue portion in Unidirectional message

Dialogue portion tag: 01101011

Dialogue portion length: correct number of octets

External data type in dialogue portion

External type tag: 00101000

External length: correct number of octets

Object Identifier tag: 00000110 Object Identifier length: 00000111 Direct reference: H'00118605010201 Single ASN.1 type tag: 10100000

Single ASN.1 type length: correct number of octets

Dialogue PDU

Dialogue Request tag: 01100000

Dialogue Request length: correct number of octets

Protocol Version tag: 10000000 Protocol Version length: 00000010

Protocol Version: 00000110 11000000 (version 1 and version 2 supported)

Application context tag: 10100001

Application context length: correct number of octets

Object Identifier tag: 00000110

Object Identifier length: correct number of octets

Direct reference: any object identifier

TEST NUMBER: 2.2.1.1 Sheet: 1 of 2 REFERENCE: 6.2/Q.773 TITLE: Syntactically invalid behaviour; Invalid values for information elements SUBTITLE: Length of Invoke ID >1 in Invoke component PURPOSE: To verify that a rejection of a requested operation can be performed due to incorrect encoding of component ID (value out of range) PRE-TEST CONDITIONS: Arrange the stimulus such that an appropriate TSL message generated at SP B contains an Invoke component with an error as described below TYPE OF TEST: VAT CONFIGURATION: 1 TYPE OF SP: SP EXPECTED MESSAGE AND COMPONENT FLOW: SP A (CSL) SP B (CSL) INVOKE (i) TC-L-REJECT ind. REJECT (NULL)

TEST DESCRIPTION

- 1. Initiate an operation invocation from SP B to SP A with Invoke ID equal to 2 octets (illegal value).
- 2. CHECK A: WAS THE REJECT COMPONENT WITH CORRECT INFORMATION SENT BY SP A?

CHECK TABLE FOR COMPONENTS WITHIN MESSAGES

Component portion in TSL messages

Component portion tag: 01101100

Component portion length: correct number of octets INVOKE component in TSL message from SP B to SP A

Component type tag: 10100001 (INVOKE) Component length: correct number of octets

Invoke ID tag: 00000010

Invoke ID length: 00000010 (two octets)

Invoke ID: 129

TEST NUMBER: 2.2.1.1 Sheet: 2 of 2

CHECK TABLE FOR COMPONENTS WITHIN MESSAGES

Operation code tag: 00000010 (local) or 00000110 (global)

Operation code length: correct number of octets (e.g. 00000001 if x is one octet long)

Operation code: x (x represents a valid operation code)

parameters (provided by the TC-User)

REJECT component in TSL message from SP A to SP B

Component type tag: 10100100 (REJECT)
Component length: correct number of octets

NULL tag: 00000101 NULL length: 00000000

Problem code tag: 10000000 (General problem type)

Problem code length: 00000001

Problem code: 00000001 (mistyped component)

TEST NUMBER: 2.2.1.2 Sheet: 1 of 1

REFERENCE: 6.2/Q.773

TITLE: Syntactically invalid behaviour; Invalid values for information elements

SUBTITLE: Length of Invoke ID = 0 in Invoke component

PURPOSE: To verify that a rejection of a requested operation can be performed due to incorrect encoding of

component ID (length equals 0)

PRE-TEST CONDITIONS: Arrange the stimulus such that an appropriate TSL message generated at SP B contains

an Invoke component with an error as described below

CONFIGURATION: 1 TYPE OF TEST: VAT TYPE OF SP: SP

EXPECTED MESSAGE AND COMPONENT FLOW:

SP A (CSL) SP B (CSL)

INVOKE

TC-L-REJECT ind.

REJECT (NULL)

TEST DESCRIPTION

- 1. Initiate an operation invocation from SP B to SP A with Invoke ID equal to 0 octets (illegal value).
- 2. | CHECK A: WAS THE REJECT COMPONENT WITH CORRECT INFORMATION SENT BY SP A?

CHECK TABLE FOR COMPONENTS WITHIN MESSAGES

Component portion in TSL messages

Component portion tag: 01101100

Component portion length: correct number of octets INVOKE component in TSL message from SP B to SP A

Component type tag: 10100001 (INVOKE) Component length: correct number of octets

Invoke ID tag: 00000010

Invoke ID length: 00000000 (zero octet)

Operation code tag: 00000010 (local) or 00000110 (global)

Operation code length: correct number of octets (e.g. 00000001 if x is one octet long)

Operation code: x (x represents a valid operation code)

parameters (provided by the TC-User)

REJECT component in TSL message from SP A to SP B

Component type tag: 10100100 (REJECT)
Component length: correct number of octets

NULL tag: 00000101 NULL length: 00000000

Problem code tag: 10000000 (General problem type)

Problem code length: 00000001

TEST NUMBER: 2.2.2.1.1 Sheet: 1 of 1

REFERENCE: 6.2/Q.773

TITLE: Syntactically invalid behaviour; Invalid structure

SUBTITLE: Invoke component; Invoke ID missing

PURPOSE: To verify that a rejection of a requested operation can be performed due to Invoke ID missing

PRE-TEST CONDITIONS: Arrange the stimulus such that an appropriate TSL message generated at SP B contains

an Invoke component with an error as described below

CONFIGURATION: 1 TYPE OF TEST: VAT TYPE OF SP: SP

EXPECTED MESSAGE AND COMPONENT FLOW:

SP A (CSL) SP B (CSL)

INVOKE

TC-L-REJECT ind.

REJECT (NULL)

TEST DESCRIPTION

- 1. Initiate a single operation invocation from SP B to SP A with Invoke ID missing.
- 2. CHECK A: WAS THE REJECT COMPONENT WITH CORRECT INFORMATION SENT BY SP A?

CHECK TABLE FOR COMPONENTS WITHIN MESSAGES

Component portion in TSL messages

Component portion tag: 01101100

Component portion length: correct number of octets INVOKE component in TSL message from SP B to SP A

Component type tag: 10100001 (INVOKE)

Component length: correct number of octets

Operation code tag: 00000110 (global)

Operation code length: correct number of octets (e.g. 00000001 if x is one octet long)

Operation code: x (x represents a valid operation code)

parameters (provided by the TC-User)

REJECT component in TSL message from SP A to SP B

Component type tag: 10100100 (REJECT)
Component length: correct number of octets

NULL tag: 00000101 NULL length: 00000000

Problem code tag: 10000000 (General problem type)

Problem code length: 00000001

TEST NUMBER: 2.2.2.1.2 Sheet: 1 of 1

REFERENCE: 3.2.2.2/Q.774

TITLE: Syntactically invalid behaviour; Invalid structure

SUBTITLE: Invoke component; Operation code missing

PURPOSE: To verify that a rejection of a requested operation can be performed due to operation code missing

PRE-TEST CONDITIONS: Arrange the stimulus such that an appropriate TSL message generated at SP B contains an Invoke component with a syntax error as described below

CONFIGURATION: 1 TYPE OF TEST: VAT TYPE OF SP: SP

EXPECTED MESSAGE AND COMPONENT FLOW:

SP A (CSL) SP B (CSL)

INVOKE (i)

TC-L-REJECT ind.

REJECT (i)

TEST DESCRIPTION

- 1. Initiate an operation invocation from SP B to SP A with operation code missing.
- 2. CHECK A: WAS THE REJECT COMPONENT WITH CORRECT INFORMATION SENT BY SP A?
- 3. CHECK B: WAS THE INVOKE ID IN THE REJECT COMPONENT THE SAME AS THE ONE IN THE INVOKE COMPONENT?

CHECK TABLE FOR COMPONENTS WITHIN MESSAGES

Component portion in TSL messages

Component portion tag: 01101100

Component portion length: correct number of octets INVOKE component in TSL message from SP B to SP A

Component type tag: 10100001 (INVOKE) Component length: correct number of octets

Invoke ID tag: 00000010

Invoke ID length: 00000001 (one octet) Invoke ID: i (i represents an integer) parameters (provided by the TC-User)

REJECT component in TSL message from SP A to SP B

Component type tag: 10100100 (REJECT) Component length: correct number of octets

Invoke ID tag: 00000010 Invoke ID length: 00000001

Invoke ID: i

Problem code tag: 10000000 (General problem type)

Problem code length: 00000001

TEST NUMBER: 2.2.2.2.1 Sheet: 1 of 2

REFERENCE: 3.2.2/Q.774

TITLE: Syntactically invalid behaviour; Invalid structure

SUBTITLE: Return Result component; Invoke ID missing

PURPOSE: To verify that a rejection can be successfully initiated due to the absence of the Invoke ID in the Return

Result-Last component

PRE-TEST CONDITIONS:

- 1) Arrange the TC-User stimulus such that an appropriate TSL message generated at SP A contains an Invoke component
- 2) Arrange the data at SPB such that a Return Result-Last without an Invoke ID is generated

 CONFIGURATION:
 1
 TYPE OF TEST: VAT
 TYPE OF SP: SP

 EXPECTED MESSAGE AND COMPONENT FLOW:
 SP B (CSL)
 SP B (CSL)

 TC-INVOKE req.
 TC-INVOKE (i)
 TRETURN RESULT-LAST

 TC-L-REJECT ind.

 <============</td>
 TYPE OF SP: SP

TEST DESCRIPTION

REJECT (NULL)

time expiry for invocation (i)

- 1. Initiate a Class 1 or 3 operation invocation from SP A to SP B. Generate a response from SP B to SP A without an Invoke ID.
- 2. CHECK A: WAS THE INVOKE COMPONENT WITH CORRECT INFORMATION SENT BY SP A?
- 3. CHECK B: WAS THE REJECT COMPONENT SENT BY SP A?
- 4. CHECK C: WAS THE INVOCATION STATE MACHINE IDLE AT SP A?

CHECK TABLE FOR COMPONENTS WITHIN MESSAGES

Component portion in TSL messages

Component portion tag: 01101100

Component portion length: correct number of octets INVOKE component in TSL message from SP A to SP B

Component type tag: 10100001 (INVOKE) Component length: correct number of octets

Invoke ID tag: 00000010

TEST NUMBER: 2.2.2.2.1 Sheet: 2 of 2

CHECK TABLE FOR COMPONENTS WITHIN MESSAGES

Operation code tag: 00000010 (local) or 00000110 (global)

Operation code length: correct number of octets (e.g. 00000001 if x is one octet long)

Operation code: x (x represents a valid operation code)

parameters (provided by the TC-User)

RETURN RESULT-LAST component in TSL message from SP B to SP A

Component type tag: 10100010 (RETURN RESULT-LAST)

Component length: correct number of octets

Sequence tag: 00110000 (see Note)

Sequence length: correct number of octets (see Note)

Operation code tag: 00000010 (local) or 00000110 (global) (see Note)

Operation code length: correct number of octets (e.g. 00000001 if x is one octet long) (see Note)

Operation code: y (y is different from x) (see Note)

parameters (provided by the TC-User)

REJECT component in TSL message from SP A to SP B

Component type tag: 10100100 (REJECT)
Component length: correct number of octets

NULL tag: 00000101 NULL length: 00000000

Problem code tag: 10000000 (General problem type)

Problem code length: 00000001

Problem code: 00000001 (wrong type component) NOTE – Omitted when no parameter is present. TEST NUMBER: 2.2.2.2.2 Sheet: 1 of 2

REFERENCE: 3.2.2/Q.774

TITLE: Syntactically invalid behaviour; Invalid structure

SUBTITLE: Return Result component; Operation code missing while parameters included

PURPOSE: To verify that a rejection can be successfully initiated due to the operation code being missing in the

Return Result-Last component

PRE-TEST CONDITIONS:

- 1) Arrange the TC-User stimulus such that an appropriate TSL message generated at SP A contains an Invoke component for Class 1 or 3
- 2) Arrange the data at SPB such that a Return Result-Last without an operation code is generated

 CONFIGURATION:
 1
 TYPE OF TEST: VAT
 TYPE OF SP: SP

 EXPECTED MESSAGE AND COMPONENT FLOW:
 SP A (CSL)
 SP B (CSL)

 TC-INVOKE req.
 SP B (CSL)
 TRETURN RESULT-LAST (i)

TC-L-REJECT ind. <=========

REJECT (i)

TEST DESCRIPTION

- 1. Initiate an operation invocation from SP A to SP B.
 - Generate a response from SP B to SP A with a valid Invoke ID but a different operation code.
- 2. CHECK A: WAS THE INVOKE COMPONENT WITH CORRECT INFORMATION SENT BY SP A?
- 3. CHECK B: WAS THE REJECT COMPONENT SENT BY SP A?
- 4. CHECK C: WAS THE INVOCATION STATE MACHINE IDLE AT SP A?

CHECK TABLE FOR COMPONENTS WITHIN MESSAGES

Component portion in TSL messages

Component portion tag: 01101100

Component portion length: correct number of octets INVOKE component in TSL message from SP A to SP B

Component type tag: 10100001 (INVOKE) Component length: correct number of octets

Invoke ID tag: 00000010

TEST NUMBER: 2.2.2.2.2 Sheet: 2 of 2

CHECK TABLE FOR COMPONENTS WITHIN MESSAGES

Operation code tag: 00000010 (local) or 00000110 (global)

Operation code length: correct number of octets (e.g. 00000001 if x is one octet long)

Operation code: x (x represents a valid operation code)

parameters (provided by the TC-User)

RETURN RESULT-LAST component in TSL message from SP B to SP A

Component type tag: 10100010 (RETURN RESULT-LAST)

Component length: correct number of octets

Invoke ID tag: 00000010 Invoke ID length: 00000001

Invoke ID: i

Sequence tag: 00110000

Sequence length: correct number of octets parameters (provided by the TC-User)

REJECT component in TSL message from SP A to SP B

Component type tag: 10100100 (REJECT)
Component length: correct number of octets

Invoke ID tag: 00000010 Invoke ID length: 00000001

Invoke ID: i

Problem code tag: 10000000 (General problem type)

Problem code length: 00000001

TEST NUMBER: 2.2.2.2.3 Sheet: 1 of 2

REFERENCE: 6.4/Q.773; 3.2.2.2/Q.774

TITLE: Syntactically invalid behaviour; Invalid structure

SUBTITLE: Return Result component; Sequence tag missing while parameters included

PURPOSE: To verify that a rejection can be successfully initiated due to Sequence tag missing while parameters

included

PRE-TEST CONDITIONS:

- 1) Arrange the TC-User stimulus such that an appropriate TSL message generated at SP A contains an Invoke component
- 2) Arrange the data at SP B such that an appropriate TSL message contains a Return Result-Last component with an invalid Sequence tag

 CONFIGURATION:
 1
 TYPE OF TEST: VAT
 TYPE OF SP: SP

 EXPECTED MESSAGE AND COMPONENT FLOW:

 SP A (CSL)
 SP B (CSL)

 TC-INVOKE req.

 INVOKE (i)
 RETURN RESULT-LAST (i)

 TC-L-REJECT ind.

 REJECT (i)

TEST DESCRIPTION

- 1. Initiate an operation invocation from SP A to SP B.
- 2. CHECK A: WAS THE INVOKE COMPONENT WITH CORRECT INFORMATION SENT BY SP A?
- 3. CHECK B: WAS THE REJECT COMPONENT WITH CORRECT INFORMATION SENT BY SP A?
- 4. CHECK C: WAS THE INVOCATION STATE MACHINE IDLE AT SP A?

CHECK TABLE FOR COMPONENTS WITHIN MESSAGES

Component portion in TSL messages

Component portion tag: 01101100

Component portion length: correct number of octets INVOKE component in TSL message from SP A to SP B

Component type tag: 10100001 (INVOKE) Component length: correct number of octets

Invoke ID tag: 00000010

TEST NUMBER: 2.2.2.2.3 Sheet: 2 of 2

CHECK TABLE FOR COMPONENTS WITHIN MESSAGES

Operation code tag: 00000010 (local) or 00000110 (global)

Operation code length: correct number of octets (e.g. 00000001 if x is one octet long)

Operation code: x (x represents a valid operation code)

parameters (provided by the TC-User)

RETURN RESULT-LAST component in TSL message from SP B to SP A

Component type tag: 10100010 (RETURN RESULT-LAST)

Component length: correct number of octets

Invoke ID tag: 00000010 Invoke ID length: 00000001

Invoke ID: i

Operation code tag: 00000010 (local) or 00000110 (global)

Operation code length: correct number of octets (e.g. 00000001 if x is one octet long)

Operation code: x (x represents a valid operation code)

parameters (provided by the TC-User)

REJECT component in TSL message from SP A to SP B

Component type tag: 10100100 (REJECT)
Component length: correct number of octets

Invoke ID tag: 00000010 Invoke ID length: 00000001

Invoke ID: i

Problem code tag: 10000000 (General problem type)

Problem code length: 00000001

TEST NUMBER: 2.2.2.3.1 Sheet: 1 of 2

REFERENCE: 3.2.2/Q.774

TITLE: Syntactically invalid behaviour; Invalid structure

SUBTITLE: Return Error; Invoke ID missing

PURPOSE: To verify that a rejection can be successfully initiated due to the absence of the

Invoke ID in the Return Error component

PRE-TEST CONDITIONS:

- 1) Arrange the TC-User stimulus such that an appropriate TSL message generated at SP A contains an Invoke component of the Class 1
- 2) Arrange the data at SP B such that a Return Error without an Invoke ID is generated

CONFIGURATION: 1 TYPE OF TEST: VAT TYPE OF SP: SP


EXPECTED MESSAGE AND COMPONENT FLOW:

SP A (CSL)

SP B (CSL)

TC-INVOKE req.

INVOKE (i)



RETURN ERROR

TC-L-REJECT ind.

REJECT (NULL)

time expiry for invocation (i)

TEST DESCRIPTION

- 1. Initiate a Class 1 operation invocation from SP A to SP B.
 - Generate an unsuccessful response from SP B to SP A without an Invoke ID.
- 2. CHECK A: WAS THE INVOKE COMPONENT WITH CORRECT INFORMATION SENT BY SP A?
- 3. CHECK B: WAS THE REJECT COMPONENT SENT BY SP A?
- 4. CHECK C: WAS THE INVOCATION STATE MACHINE IDLE AT SP A?

CHECK TABLE FOR COMPONENTS WITHIN MESSAGES

Component portion in TSL messages

Component portion tag: 01101100

Component portion length: correct number of octets INVOKE component in TSL message from SP A to SP B

Component type tag: 10100001 (INVOKE) Component length: correct number of octets

Invoke ID tag: 00000010

TEST NUMBER: 2.2.2.3.1 Sheet: 2 of 2

CHECK TABLE FOR COMPONENTS WITHIN MESSAGES

Operation code tag: 00000010 (local) or 00000110 (global)

Operation code length: correct number of octets (e.g. 00000001 if x is one octet long)

Operation code: x (x represents a valid operation code)

parameters (provided by the TC-User)

RETURN ERROR component in TSL message from SP B to SP A

Component type tag: 10100010 (RETURN ERROR)

Component length: correct number of octets

Error code tag: 00000010 (local) or 00000110 (global)

Error code length: correct number of octets (e.g. 00000001 if y is one octet long)

Error code: y (y is an error code which the invoked operation may report)

parameters (provided by the TC-User)

REJECT component in TSL message from SP A to SP B

Component type tag: 10100100 (REJECT)
Component length: correct number of octets

NULL tag: 00000101 NULL length: 00000000

Problem code tag: 10000000 (General problem type)

Problem code length: 00000001

Problem code: 00000001 (mistyped component)

TEST NUMBER: 2.2.2.3.2 Sheet: 1 of 2

REFERENCE: 3.2.2/Q.774

TITLE: Syntactically invalid behaviour; Invalid structure

SUBTITLE: Return Error; Error code missing

PURPOSE: To verify that a rejection can be successfully initiated due to the absence of the error code in the Return

Error component

PRE-TEST CONDITIONS:

- 1) Arrange the TC-User stimulus such that an appropriate TSL message generated at SP A contains an Invoke component of Class 1
- 2) Arrange the data at SP B such that a Return Error without an error code is generated

CONFIGURATION: 1 TYPE OF TEST: VAT TYPE OF SP: SP

EXPECTED MESSAGE AND COMPONENT FLOW:

SP A (CSL) TC-INVOKE req.

INVOKE (i)

RETURN ERROR (i)

SP B (CSL)

TC-L-REJECT ind.

REJECT (i)

TEST DESCRIPTION

- Initiate a Class 1 operation invocation from SP A to SP B.
 Generate an unsuccessful response from SP B to SP A with a valid Invoke ID but without error code for this operation.
- 2. CHECK A: WAS THE INVOKE COMPONENT WITH CORRECT INFORMATION SENT BY SP A?
- 3. CHECK B: WAS THE REJECT COMPONENT SENT BY SP A?
- 4. CHECK C: WAS THE INVOCATION STATE MACHINE IDLE AT SP A?

CHECK TABLE FOR COMPONENTS WITHIN MESSAGES

Component portion in TSL messages

Component portion tag: 01101100

Component portion length: correct number of octets INVOKE component in TSL message from SP A to SP B

Component type tag: 10100001 (INVOKE) Component length: correct number of octets

Invoke ID tag: 00000010

TEST NUMBER: 2.2.2.3.2 Sheet: 2 of 2

CHECK TABLE FOR COMPONENTS WITHIN MESSAGES

Operation code tag: 00000010 (local) or 00000110 (global)

Operation code length: correct number of octets (e.g. 00000001 if x is one octet long)

Operation code: x (x represents a valid operation code)

parameters (provided by the TC-User)

RETURN ERROR component in TSL message from SP B to SP A

Component type tag: 10100011 (RETURN ERROR)

Component length: correct number of octets

Invoke ID tag: 00000010 Invoke ID length: 00000001

Invoke ID: i

parameters (provided by the TC-User)

REJECT component in TSL message from SP A to SP B

Component type tag: 10100100 (REJECT)
Component length: correct number of octets

Invoke ID tag: 00000101 Invoke ID length: 00000001

Invoke ID: i

Problem code tag: 10000000 (General problem type)

Problem code length: 00000001

Problem code: 00000001 (mistyped component)

TEST NUMBER: 2.2.2.4.1 Sheet: 1 of 1

REFERENCE: 3.2.2.2/Q.774

TITLE: Syntactically invalid behaviour; Invalid structure

SUBTITLE: Unknown component type; Invoke ID unrecognizable

PURPOSE: To verify that a rejection can be initiated due to Unknown component type with unrecognized Invoke ID

PRE-TEST CONDITIONS: Arrange the stimulus such that an appropriate TSL message generated at SP B contains an Unknown component as described below

CONFIGURATION: 1 TYPE OF TEST: VAT TYPE OF SP: SP

EXPECTED MESSAGE AND COMPONENT FLOW:

SP A (CSL) SP B (CSL)

Unknown component

TC-L-REJECT ind. <======

REJECT (NULL)

TEST DESCRIPTION

- 1. Initiate an operation invocation from SP B to SP A with an Unknown component type with any content.
- 2. CHECK A: WAS THE REJECT COMPONENT WITH CORRECT INFORMATION SENT BY SP A?

CHECK TABLE FOR COMPONENTS WITHIN MESSAGES

Component portion in TSL messages

Component portion tag: 01101100

Component portion length: correct number of octets
Unknown component in TSL message from SP B to SP A

Component type tag: any values except 10100001, 10100010, 10100011, 10100100 and 10100111

Component length: correct number of octets

Component content: any

REJECT component in TSL message from SP A to SP B

Component type tag: 10100100 (REJECT)
Component length: correct number of octets

NULL tag: 00000101 NULL length: 00000000

Problem code tag: 10000000 (General problem type)

Problem code length: 00000001

Problem code: 00000000 (unrecognized component)

TEST NUMBER: 2.2.2.4.2 Sheet: 1 of 1

REFERENCE: 3.2.2.2/Q.774

TITLE: Syntactically invalid behaviour; Invalid structure

SUBTITLE: Unknown component type; Invoke ID derivable

PURPOSE: To verify that a rejection can be initiated due to Unknown component type with derivable Invoke ID

PRE-TEST CONDITIONS: Arrange the stimulus such that an appropriate TSL message generated at SP B contains an Unknown component with a derivable Invoke ID as described below

TYPE OF TEST: VAT

1

EXPECTED MESSAGE AND COMPONENT FLOW:

SP A (CSL) SP B (CSL)

Unknown component (i)

TYPE OF SP: SP

TC-L-REJECT ind.

CONFIGURATION: 1

REJECT (i or NULL)

TEST DESCRIPTION

- 1. Initiate an operation invocation from SP B to SP A with an Unknown component type as described below.
- 2. CHECK A: WAS THE REJECT COMPONENT WITH CORRECT INFORMATION SENT BY SP A?

CHECK TABLE FOR COMPONENTS WITHIN MESSAGES

Component portion in TSL messages

Component portion tag: 01101100

Component portion length: correct number of octets
Unknown component in TSL message from SP B to SP A

Component type tag: any values except 10100001, 10100010, 10100011, 10100100 and 10100111

Component length: correct number of octets

Invoke ID tag: 00000010

Invoke ID length: 00000001 (one octet)
Invoke ID: i (i represents an integer)

Operation code tag: 00000010 (local) or 00000110 (global)

Operation code length: correct number of octets (e.g. 00000001 if x is one octet long)

Operation code: x (x represents an operation code)

parameters (provided by the TC-User)

REJECT component in TSL message from SP A to SP B

Component type tag: 10100100 (REJECT)
Component length: correct number of octets

Invoke ID tag: 00000010 Invoke ID length: 00000001

Invoke ID: i

or

NULL tag: 00000101 NULL length: 00000000

Problem code tag: 10000000 (General problem type)

Problem code length: 00000001

Problem code: 00000000 (unrecognized component)

TEST NUMBER: 2.2.2.5.1 Sheet: 1 of 2

REFERENCE: 3.2.2.1/Q.774

TITLE: Syntactically invalid behaviour; Invalid structure

SUBTITLE: Dialogue Portion; Missing Application Context in APDU AARQ

PURPOSE: To verify that the IUT aborts the transaction upon reception of a Begin message containing an APDU

'AARQ' without application context parameter.

PRE-TEST CONDITIONS: SP A (TSL) and SP B (TSL) are to be in the idle state

CONFIGURATION: 1 TYPE OF TEST: VAT TYPE OF SP: SP

EXPECTED MESSAGE SEQUENCE:

SP A (CSL) SP B (CSL)

TR-U-ABORT req.

ABORT (ABRT)

TEST DESCRIPTION

- 1. Arrange for SP B to send a Begin message containing a dialogue request without application context.
- 2. CHECK A: DOES SP A TRANSMIT THE EXPECTED ABORT MESSAGE WITH APDU 'ABRT'?

CHECK TABLE FOR INFORMATION ELEMENTS WITHIN DIALOGUE PORTION

Dialogue portion in Abort message

Dialogue portion tag: 01101011
Dialogue portion length: 00010010
External data type in dialogue portion

External type tag: 00101000
External length: 00010000
Object Identifier tag: 00000110
Object Identifier length: 00000111

Direct reference: H'00118605010101 (structured dialogue abstract syntax)

Single ASN.1 type tag: 10100000 Single ASN.1 type length: 00000101

Dialogue PDU

Dialogue Abort tag: 01100100 Dialogue Abort length: 00000011 Abort Source tag: 10000000 Abort source length: 00000001

Abort source: 00000001 (dialogue service provider)

TEST NUMBER: 2.2.2.5.1 Sheet: 2 of 2

CHECK TABLE FOR INFORMATION ELEMENTS WITHIN DIALOGUE PORTION

Dialogue portion in Begin message

Dialogue portion tag: 01101011

Dialogue portion length: correct number of octets

External data type in dialogue portion

External type tag: 00101000

External length: correct number of octets

Object Identifier tag: 00000110 Object Identifier length: 00000111 Direct reference: H'00118605010101 Single ASN.1 type tag: 10100000

Single ASN.1 type length: correct number of octets

Dialogue PDU

Dialogue Request tag: 01100000

Dialogue Request length: correct number of octets

Application context tag: Missing

TEST NUMBER: 2.2.2.5.2			Sheet: 1 of 2	
REFERENCE: 3.2.2.1/Q.774				
TITLE:	Syntactically invalid behavio	ur; Invalid structure		
SUBTIT	ΓLE: Dialogue Portion; Incom	rect length		
PURPOSE: To verify that the IUT aborts the transaction upon reception of a Continue message containing an APDU 'AARE' with an incorrect AARE length indicator				
PRE-TE	EST CONDITIONS: SP A (ΓSL) and SP B (TSL) are to be in the idle st	rate	
С	ONFIGURATION: 1	TYPE OF TEST: VAT and CPT	TYPE OF SP: SP	
EXPEC	TED MESSAGE SEQUENCE	:		
SP	A (CSL)		SP B (CSL)	
BE De	2-BEGIN req. =====>> EGIN (AARQ) stect syntax error 2-P-ABORT ind.		CONTINUE (AARE)	
TR	2-U-ABORT req.			
AB	BORT (ABRT)			
TEST DESCRIPTION				
1. A	Arrange for SP A to send a Beg	in message containing a dialogue portion		
2. A	Arrange for SP B to confirm the dialogue with an incorrect AARE length indicator in the APDU AARE.			

CHECK A: DOES THE DIALOGUE PORTION IN THE ABORT MESSAGE CONTAIN APDU 'ABRT'?

CHECK B: VERIFY THAT THE DIALOGUE AT SP A HAS BEEN TERMINATED.

Recommendation Q.787 (09/97)

3.4.

TEST NUMBER: 2.2.2.5.2 Sheet: 2 of 2

CHECK TABLE FOR INFORMATION ELEMENTS WITHIN DIALOGUE PORTION

Dialogue portion in Continue message

Dialogue portion tag: 01101011

Dialogue portion length: correct number of octets

External data type in dialogue portion

External type tag: 00101000

External length: correct number of octets

Object Identifier tag: 00000110 Object Identifier length: 00000111 Direct reference: H'00118605010101 Single ASN.1 type tag: 10100000

Single ASN.1 type length: correct number of octets

Dialogue PDU

Dialogue Response tag: 01100001

Dialogue Response length: 01111111 (incorrect)

Application context tag: 10100001

Application context length: correct number of octets

Object Identifier tag: 00000110

Object Identifier length: correct number of octets Direct reference: same octets as in dialogue request

Result tag: 10100010
Result length: 00000011
INTEGER type tag: 00000010
INTEGER length: 00000001
Result value: 00000000 (Accepted)
Result source diagnostic tag: 10100011
Result source length: 00000101
Dialogue Service User tag: 10100001
Dialogue Service User length: 00000011

INTEGER type tag: 00000010 INTEGER length: 00000001

Dialogue service user value: 00000000 (Null)

TEST NUMBER: 2.2.2.5.3			Sheet: 1 of 2	
REFERENCE: 3.2.2.1/Q.774				
TITLE	E: Syntactically invalid behavior	our; Invalid structure		
SUBT	ITLE: Dialogue Portion; Missi	ng result-source-diagnostic		
PURPOSE: To verify that the IUT aborts the transaction upon reception of a Continue message containing an APDU 'AARE' with a missing result-source-diagnostic parameter				
PRE-T	TEST CONDITIONS: SPA(TSL) and SP B (TSL) are to be in the idle st	ate	
	CONFIGURATION: 1	TYPE OF TEST: VAT	TYPE OF SP: SP	
EXPE	CTED MESSAGE SEQUENCE	3:		
S	P A (CSL)		SP B (CSL)	
<i>T</i> =	R-BEGIN req.			
В	EGIN (AARQ)			
	Detect syntax error	·	CONTINUE (AARE)	
T	R-P-ABORT ind.			
T =	R-U-ABORT req. =====>>			
A	BORT (ABRT)			
TEST DESCRIPTION				
1.	Arrange for SP A to send a Begin message containing a dialogue portion.			
2.	Arrange for SP B to confirm the dialogue with an incorrect AARE, parameter missing.			

CHECK A: VERIFY THAT THE DIALOGUE AT SP A HAS BEEN TERMINATED.

CHECK B: DOES THE DIALOGUE PORTION IN THE ABORT MESSAGE CONTAIN APDU 'ABRT'?

Recommendation Q.787 (09/97)

3.

TEST NUMBER: 2.2.2.5.3 Sheet: 2 of 2

CHECK TABLE FOR INFORMATION ELEMENTS WITHIN DIALOGUE PORTION

Dialogue portion in Continue message

Dialogue portion tag: 01101011

Dialogue portion length: correct number of octets

External data type in dialogue portion

External type tag: 00101000

External length: correct number of octets

Object Identifier tag: 00000110
Object Identifier length: 00000111
Direct reference: H'00118605010101
Single ASN.1 type tag: 10100000

Single ASN.1 type length: correct number of octets

Dialogue PDU

Dialogue Response tag: 01100001

Dialogue Response length: correct number of octets

Application context tag: 10100001

Application context length: correct number of octets

Object Identifier tag: 00000110

Object Identifier length: correct number of octets Direct reference: same octets as in dialogue request

Result tag: 10100010
Result length: 00000011
INTEGER type tag: 00000010
INTEGER length: 00000001
Result value: 00000000 (Accepted)
Result source diagnostic tag: Missing

Recommendation Q.787 (09/97)

TEST NUMBER: 2.2.2.5.4 Sheet: 1 of 1

REFERENCE: 3.2.2.1/Q.774

TITLE: Syntactically invalid behaviour; Invalid structure

SUBTITLE: Dialogue Portion; Missing application context in APDU AUDT

PURPOSE: To verify that the IUT discards an Unidirectional message containing a dialogue request without AC

parameter

PRE-TEST CONDITIONS: SP A (TSL) and SP B (TSL) are to be in the idle state

TYPE OF TEST: VAT TYPE OF SP: SP CONFIGURATION: 1

EXPECTED MESSAGE SEQUENCE:

SP A (CSL) SP B (CSL)

Detect syntax error UNIDIRECTIONAL (AUDT)

TEST DESCRIPTION

1. Arrange for SP B to send an Unidirectional message with corrupted dialogue request to SP A.

2. CHECK A: VERIFY THAT NO MESSAGE IS GENERATED IN RESPONSE TO THE RECEIVED MESSAGE.

CHECK TABLE FOR INFORMATION ELEMENTS WITHIN DIALOGUE PORTION

Dialogue Portion in Unidirectional message

Dialogue portion tag: 01101011

Dialogue portion length: correct number of octets

External type tag: 00101000

External length: correct number of octets

Object Identifier tag: 00000110 Object Identifier length: 00000111 Direct reference: H'00118605010201 Single ASN.1 type tag: 10100000

Single ASN.1 type length: correct number of octets

Dialogue Request tag: 01100000

Dialogue Request length: correct number of octets

Protocol Version tag: 10000000 Protocol Version length: 00000010 Protocol Version: 00000110

11000000

Application context tag: missing

TEST NUMBER: 2.2.2.5.5 Sheet: 1 of 1

REFERENCE: 3.2.2.1/Q.774

TITLE: Syntactically invalid behaviour; Invalid structure

SUBTITLE: Dialogue Portion; External type without direct reference

PURPOSE: To verify that the IUT aborts the transaction on reception of a Begin message containing an external type

which does not contain a direct reference

PRE-TEST CONDITIONS: SP A (TSL) and SP B (TSL) are to be in the idle state

CONFIGURATION: 1 TYPE OF TEST: VAT TYPE OF SP: SP

EXPECTED MESSAGE SEQUENCE:

SP A (CSL) SP B (CSL)

TR-U-ABORT req.

ABORT (ABRT)

TEST DESCRIPTION

- 1. Arrange for SP B to send a Begin message containing a dialogue portion with an external type without direct reference.
- 2. CHECK A: DOES SP A TRANSMIT THE EXPECTED ABORT MESSAGE WITH APDU 'ABRT'?

CHECK TABLE FOR INFORMATION ELEMENTS WITHIN DIALOGUE PORTION

Dialogue portion in Begin message.

Dialogue portion tag: 01101011

Dialogue portion length: correct number of octets

External data type in dialogue portion

External type tag: 00101000

External length: correct number of octets

Object Identifier tag: missing Direct reference: missing

Single ASN.1 type tag: 10100000

Single ASN.1 type length: correct number of octets

ANY number of bytes

TEST NUMBER: 2.2.2.5.6 Sheet: 1 of 1

REFERENCE: 3.2.2.1/Q.774

TITLE: Syntactically invalid behaviour; Invalid structure

SUBTITLE: Dialogue Portion; Indirect reference in External type

PURPOSE: To verify that the IUT aborts the transaction on reception of a Begin message containing an external type

which contains both a direct reference and indirect reference

PRE-TEST CONDITIONS: SP A (TSL) and SP B (TSL) are to be in the idle state

CONFIGURATION: 1 TYPE OF TEST: VAT TYPE OF SP: SP

EXPECTED MESSAGE SEQUENCE:

SP A (CSL)

SP B (CSL)

TR-U-ABORT req.

ABORT (ABRT)

TEST DESCRIPTION

- 1. Arrange for SP B to send a Begin message containing a dialogue portion with an external type also containing an indirect reference.
- 2. CHECK A: DOES SP A TRANSMIT THE EXPECTED ABORT MESSAGE WITH APDU 'ABRT'?

CHECK TABLE FOR INFORMATION ELEMENTS WITHIN DIALOGUE PORTION

Dialogue portion in Begin message

Dialogue portion tag: 01101011

Dialogue portion length: correct number of octets

External data type in dialogue portion

External type tag: 00101000

External length: correct number of octets

Object Identifier tag: 00000110
Object Identifier length: 00000111
Direct reference: H'00118605010101
INTEGER type tag: 00000010
INTEGER length: 00000001
Indirect reference: 00000001
Single ASN.1 type tag: 10100000

Single ASN.1 type length: correct number of octets

Dialogue PDU

Dialogue Request tag: 01100000

Dialogue Request length: correct number of octets

Application context tag: 10100001

Application context length: correct number of octets

Object Identifier tag: 00000110

Object Identifier length: correct number of octets

Direct reference: any object identifier

TEST NUMBER: 2.2.2.5.7		Sheet: 1 of 2		
REFERENCE: 3.2.2.1/Q.774				
TITLE: Syntactically invalid behaviour; Invalid structure				
SUBTITLE: Dialogue Portion; User	information without direct reference			
PURPOSE: To verify that the IUT aborts a dialogue on reception of an User information element without direct reference				
PRE-TEST CONDITIONS: SP A (TSL) and SP B (TSL) are to be in the idle st	tate		
CONFIGURATION: 1	TYPE OF TEST: VAT	TYPE OF SP: SP		
EXPECTED MESSAGE SEQUENCE SP A (CSL)	Ε:	SP B (CSL)		
Detect semantic error	←	BEGIN (AARQ)		
TR-U-ABORT req.				
ABORT (ABRT)				
TEST DESCRIPTION				
	Arrange for SP B to send a Begin message containing a dialogue portion including a user information element whose external type does not contain a direct reference.			
2. CHECK A: DOES SP A TRA	CHECK A: DOES SP A TRANSMIT THE EXPECTED ABORT MESSAGE WITH APDU 'ABRT'?			

TEST NUMBER: 2.2.2.5.7 Sheet: 2 of 2

CHECK TABLE FOR INFORMATION ELEMENTS WITHIN DIALOGUE PORTION

Dialogue portion in Begin message

Dialogue portion tag: 01101011

Dialogue portion length: correct number of octets

External data type in dialogue portion

External type tag: 00101000

External length: correct number of octets

Object Identifier tag: 00000110 Object Identifier length: 00000111 Direct reference: H'00118605010101 Single ASN.1 type tag: 10100000

Single ASN.1 type length: correct number of octets

Dialogue PDU

Dialogue Request tag: 01100000

Dialogue Request length: correct number of octets

Application context tag: 10100001

Application context length: correct number of octets

Object Identifier tag: 00000110

Object Identifier length: correct number of octets

Direct reference: any object identifier

User information in dialogue PDU

User Information tag: 10111110

User information length: correct number of octets

External type tag: 00101000

External length: correct number of octets

Object Identifier tag: missing Object Identifier length: missing Direct reference: missing

Octet-aligned tag: 10000001

Octet aligned length: correct number of octets Octet string value: any number of octets

TEST NUMBER: 2.2.2.5.8	Sheet: 1 of 2				
REFERENCE: 3.2.2.1/Q.774					
TITLE: Syntactically invalid behavi	our; Invalid structure				
SUBTITLE: Dialogue Portion; Indir	ect reference in User information				
PURPOSE: To verify that the IUT aborts a dialogue on reception of an User information element which contains both a direct reference and an indirect reference					
PRE-TEST CONDITIONS: SP A	(TSL) and SP B (TSL) are to be in the idle st	tate			
CONFIGURATION: 1	TYPE OF TEST: VAT	TYPE OF SP: SP			
EXPECTED MESSAGE SEQUENCE	E:				
SP A (CSL)		SP B (CSL)			
Detect semantic error	\	BEGIN (AARQ)			
TR-U-ABORT req. =====>					
ABORT (ABRT)					
THEST DESCRIPTION					
TEST DESCRIPTION					
1. Arrange for SP B to send a Be an indirect reference.	Arrange for SP B to send a Begin message containing a dialogue portion with an external type also containing an indirect reference.				
2 CHECK A: DOES SPATE	CHECK A: DOES SP A TRANSMIT THE EXPECTED ABORT MESSAGE WITH APDIT 'ARRT'?				

TEST NUMBER: 2.2.2.5.8 Sheet: 2 of 2

CHECK TABLE FOR INFORMATION ELEMENTS WITHIN DIALOGUE PORTION

Dialogue portion in Begin message

Dialogue portion tag: 01101011

Dialogue portion length: correct number of octets

External data type in dialogue portion

External type tag: 00101000

External length: correct number of octets

Object Identifier tag: 00000110 Object Identifier length: 00000111 Direct reference: H'00118605010101 Single ASN.1 type tag: 10100000

Single ASN.1 type length: correct number of octets

Dialogue PDU

Dialogue Request tag: 01100000

Dialogue Request length: correct number of octets

Application context tag: 10100001

Application context length: correct number of octets

Object Identifier tag: 00000110

Object Identifier length: correct number of octets

Direct reference: any object identifier

User information in dialogue PDU

User Information tag: 10111110

User information length: correct number of octets

External type tag: 00101000

External length: correct number of octets

Object Identifier tag: 00000110

Object Identifier length: correct number of octets

Direct reference: any object identifier INTEGER type tag: 00000010 INTEGER length: 00000001 Indirect reference: 00000001 Octet-aligned tag: 10000001

Octet aligned length: correct number of octets Octet string value: any number of octets TEST NUMBER: 2.2.3.1 Sheet: 1 of 2 REFERENCE: 3.2.2.2/Q.774; 3.2.3/Q.773 TITLE: Syntactically invalid behaviour; Invalid encoding for Invoke component SUBTITLE: Invalid tag PURPOSE: To verify that a rejection is generated because of an invalid tag PRE-TEST CONDITIONS: Arrange the stimulus such that an appropriate TSL message generated at SP B contains an Invoke component with an error as described below CONFIGURATION: 1 TYPE OF TEST: VAT TYPE OF SP: SP EXPECTED MESSAGE AND COMPONENT FLOW: SP A (CSL) SP B (CSL) **INVOKE (i)** TC-L-REJECT ind. **REJECT (i or NULL)** TEST DESCRIPTION Initiate an operation invocation from SP B to SP A with an invalid tag.

CHECK A: WAS THE REJECT COMPONENT WITH CORRECT INFORMATION SENT BY SP A?

CHECK TABLE FOR COMPONENTS WITHIN MESSAGES

Component portion in TSL messages

Component portion tag: 01101100

Component portion length: correct number of octets INVOKE component in TSL message from SP B to SP A

Component type tag: 10100001 (INVOKE) Component length: correct number of octets

Invoke ID tag: 00000010

TEST NUMBER: 2.2.3.1 Sheet: 2 of 2

CHECK TABLE FOR COMPONENTS WITHIN MESSAGES

Invalid tag: 00100010

Operation code length: correct number of octets (e.g. 00000001 if x is one octet long)

Operation code: x (x represents a valid operation code) REJECT component in TSL message from SP A to SP B

Component type tag: 10100100 (REJECT)
Component length: correct number of octets

Invoke ID tag: 00000010 Invoke ID length: 00000001

Invoke ID: i

or

NULL tag: 00000101 NULL length: 00000000

Problem code tag: 10000000 (General problem type)

Problem code length: 00000001

Problem code: 00000010 (badly structured component)

TEST NUMBER: 2.2.3.2	Sheet: 1 of 2			
REFERENCE: 3.2.2.2/Q.774				
TITLE: Syntactically invalid behaviour; Invalid encoding for Invoke component				
SUBTITLE: Wrong component length				
PURPOSE: To verify that a rejection	on of a requested operation can be initiated d	ue to wrong component length		
PRE-TEST CONDITIONS: Arrange the stimulus such that an appropriate TSL message generated at SP B contains an Invoke component with a syntax error as described below				
CONFIGURATION: 1	TYPE OF TEST: VAT	TYPE OF SP: SP		
EXPECTED MESSAGE AND COM	PONENT FLOW:			
SP A (CSL)		SP B (CSL)		
		INVOKE (i)		
TC-L-REJECT ind.				
REJECT (i or NULL)				
TEST DESCRIPTION				

- 1. Initiate an operation invocation from SP B to SP A with an invalid component length value.
- 2. CHECK A: WAS THE REJECT COMPONENT WITH CORRECT INFORMATION SENT BY SP A?
- 3. CHECK B: WAS THE INVOKE ID IN THE REJECT COMPONENT THE SAME AS THE ONE IN THE INVOKE COMPONENT?

CHECK TABLE FOR COMPONENTS WITHIN MESSAGES

Component portion in TSL messages

Component portion tag: 01101100

Component portion length: correct number of octets INVOKE component in TSL message from SP B to SP A

Component type tag: 10100001 (INVOKE)

Component length: wrong number of octets (e.g. 00000000)

Invoke ID tag: 00000010

TEST NUMBER: 2.2.3.2 Sheet: 2 of 2

CHECK TABLE FOR COMPONENTS WITHIN MESSAGES

Operation code tag: 00000010 (local) or 00000110 (global)

Operation code length: correct number of octets (e.g. 00000001 if x is one octet long)

Operation code: x (x represents a valid operation code)

parameters (provided by the TC-User)

REJECT component in TSL message from SP A to SP B

Component type tag: 10100100 (REJECT)
Component length: correct number of octets

Invoke ID tag: 00000010 Invoke ID length: 00000001

Invoke ID: i

or

NULL tag: 00000101 NULL length: 00000000

Problem code tag: 10000000 (General problem type)

Problem code length: 00000001

Problem code: 00000010 (badly structured component)

TEST NUMBER: 2.2.3.3 Sheet: 1 of 1

REFERENCE: 3.3/Q.773

TITLE: Syntactically invalid behaviour; Invalid encoding for Invoke component

SUBTITLE: Missing EOC in indefinite form

PURPOSE: To verify that a component portion with an indefinite form but EOC missing is rejected

PRE-TEST CONDITIONS: Arrange the stimulus such that an appropriate TSL message generated at SP B contains

an Invoke component

CONFIGURATION: 1 TYPE OF TEST: VAT TYPE OF SP: SP

EXPECTED MESSAGE AND COMPONENT FLOW:

SP A (CSL)

INVOKE (i)

TC-L-REJECT ind.

REJECT (i or NULL)

TEST DESCRIPTION

1. Initiate a single operation invocation from SP B to SP A.

2. CHECK A: WAS THE REJECT COMPONENT WITH CORRECT INFORMATION SENT BY SP A?

CHECK TABLE FOR COMPONENTS WITHIN MESSAGES

Component portion in TSL messages

Component portion tag: 01101100

Component portion length: correct number of octets

INVOKE component in TSL message from SP B to SP A

Component type tag: 10100001 (INVOKE)

Component length: correct number of octets (indefinite form)

Invoke ID tag: 00000010

Invoke ID length: 00000001 (one octet)
Invoke ID: i (i represents an integer)

Operation code tag: 00000010 (local) or 00000110 (global)

Operation code length: correct number of octets (e.g. 00000001 if x is one octet long)

Operation code: x (x represents a valid operation code)

parameters (provided by the TC-User)

REJECT component in TSL message from SP A to SP B

Component type tag: 10100100 (REJECT) Component length: correct number of octets

Invoke ID tag: 00000010 Invoke ID length: 00000001

Invoke ID: i

or

NULL tag: 00000101 NULL length: 00000000

Problem code tag: 10000000 (General problem type)

Problem code length: 00000001

Problem code: 00000010 (badly structured component)

TEST NUMBER: 2.3.1.1 Sheet: 1 of 2

REFERENCE: 3.2.2/Q.774

TITLE: Inopportune Behaviour; Inopportune Invoke component

SUBTITLE: Invalid linked ID

PURPOSE: To verify that a rejection of a requested operation can be initiated due to invalid linked ID

PRE-TEST CONDITIONS:

- 1) Arrange the stimulus such that an appropriate TSL message generated at SP A contains an Invoke component
- 2) Arrange the data at SP B such that a linked Invoke component can be generated as described below

CONFIGURATION: 1 TYPE OF TEST: VAT TYPE OF SP: SP

EXPECTED MESSAGE AND COMPONENT FLOW:

SP A (CSL)

SP B (CSL)

TC-INVOKE req.

INVOKE (i)

← INVOKE (j, k)

 $TC ext{-}L ext{-}REJECT$ ind.

REJECT (i)

time expiry for invocation (i)

TC-L-CANCEL ind.

TEST DESCRIPTION

- 1. Initiate an operation invocation from SP A to SP B.
- 2. CHECK A: WAS THE INVOKE COMPONENT WITH CORRECT INFORMATION SENT BY SP A?
- 3. CHECK B: WAS THE REJECT COMPONENT WITH CORRECT INFORMATION SENT BY SP A?
- 4. CHECK C: WAS THE INVOKE ID IN THE REJECT COMPONENT THE SAME AS THE ONE IN THE INVOKE COMPONENT SENT BY SP B?
- 5. CHECK D: WAS THE INVOCATION STATE MACHINE IDLE AT SP A?

CHECK TABLE FOR COMPONENTS WITHIN MESSAGES

Component portion in TSL messages

Component portion tag: 01101100

Component portion length: correct number of octets INVOKE component in TSL message from SP A to SP B

Invoke ID tag: 00000010

TEST NUMBER: 2.3.1.1 Sheet: 2 of 2

CHECK TABLE FOR COMPONENTS WITHIN MESSAGES

Operation code tag: 00000010 (local) or 00000110 (global)

Operation code length: correct number of octets (e.g. 00000001 if x is one octet long)

Operation code: x (x represents a valid operation code)

parameters (provided by the TC-User)

INVOKE component in TSL message sent by SP B

Component type tag: 10100001 (INVOKE) Component length: correct number of octets

Invoke ID tag: 00000010

Invoke ID length: 00000001 (one octet)
Invoke ID: j (j represents an integer)

Linked ID tag: 10000000

Linked ID length: 00000001 (one octet)

Linked ID: k (k is an integer which is different from i)

Operation code tag: 00000010 (local) or 00000110 (global)

Operation code length: correct number of octets (e.g. 00000001 if y is one octet long)

Operation code: y (y represents a valid operation code)

parameters (provided by the TC-User)

REJECT component in the TSL message sent by SP A

Component type tag: 10100100 (REJECT) Component length: correct number of octets

Invoke ID tag: 00000010 Invoke ID length: 00000001

Invoke ID: j

Problem code tag: 10000001 (INVOKE)

Problem code length: 00000001

Problem code: 00000101 (unrecognized linked ID)

TEST NUMBER: 2.3.2.1 Sheet: 1 of 2 REFERENCE: 3.2.2/Q.774 TITLE: Inopportune Behaviour; Unrecognized Invoke ID SUBTITLE: Inopportune Return Result-Last component PURPOSE: To verify that a rejection can be successfully initiated due to an unrecognized Invoke ID (never used and just released) in the received Return Result-Last component PRE-TEST CONDITIONS: 1) Arrange the TC-User stimulus such that an appropriate TSL message generated at SP A contains an Invoke component for operation Class 1 or 3 2) Arrange the data at SPB such that a Return Result-Last with an invalid Invoke ID is generated CONFIGURATION: 1 TYPE OF TEST: VAT TYPE OF SP: SP EXPECTED MESSAGE AND COMPONENT FLOW: SP A (CSL) SP B (CSL) TC-INVOKE reg. INVOKE (i) RETURN RESULT-LAST (j) TC-L-REJECT ind. REJECT (j) time expiry for invocation (i) TC-L-CANCEL ind. <======== **RETURN RESULT-LAST (i)** TC-L-REJECT ind. REJECT (i) TEST DESCRIPTION 1. Initiate an operation invocation from SP A to SP B. Generate a response from SP B to SP A with an unrecognized Invoke ID. CHECK A: WAS THE INVOKE COMPONENT WITH CORRECT INFORMATION SENT BY SP A? 2. 3. CHECK B: WAS THE REJECT COMPONENT SENT BY SP A? 4. Generate a Return Result-Last component from SP B to SP A. 5. CHECK C: WAS THE REJECT COMPONENT SENT BY SP A? CHECK D: WAS THE COMPONENT FLOW AS SHOWN IN ABOVE?

TEST NUMBER: 2.3.2.1 Sheet: 2 of 2

CHECK TABLE FOR COMPONENTS WITHIN MESSAGES

Component portion in TSL messages

Component portion tag: 01101100

Component portion length: correct number of octets INVOKE component in TSL message from SP A to SP B

Component type tag: 10100001 (INVOKE) Component length: correct number of octets

Invoke ID tag: 00000010

Invoke ID length: 00000001 (one octet) Invoke ID: i (i represents an integer)

Operation code tag: 00000010 (local) or 00000110 (global)

Operation code length: correct number of octets (e.g. 00000001 if x is one octet long)

Operation code: x (x represents a valid operation code)

parameters (provided by the TC-User)

RETURN RESULT-LAST component in TSL message from SP B to SP A

Component type tag: 10100010 (RETURN RESULT-LAST)

Component length: correct number of octets

Invoke ID tag: 00000010 Invoke ID length: 00000001 Invoke ID: j (j is different from i) Sequence tag: 00110000 (see Note)

Sequence length: correct number of octets (see Note)

Operation code tag: 00000010 (local) or 00000110 (global)

Operation code length: correct number of octets (e.g. 00000001 if x is one octet long) (see Note)

Operation code: x (see Note) parameters (provided by the TC-User)

REJECT component in TSL message from SP A to SP B

Component type tag: 10100100 (REJECT)
Component length: correct number of octets

Invoke ID tag: 00000010 Invoke ID length: 00000001

Invoke ID: j

Problem code tag: 10000010 (RETURN RESULT)

Problem code length: 00000001

Problem code: 00000000 (unrecognized invoke ID)

The contents of the last two components, RETURN-RESULT-LAST (i) and REJECT (i), are the same as above

except the Invoke ID is (i).

NOTE - Omitted when no parameter is present.

TEST NUMBER: 2.3.2.2 Sheet: 1 of 3 REFERENCE: 3.2.2/Q.774 TITLE: Inopportune Behaviour; Unrecognized Invoke ID SUBTITLE: Inopportune Return Result Not-Last component PURPOSE: To verify that a rejection can be successfully initiated due to an unrecognized Invoke ID (never used and just released) in the received Return Result Not-Last component PRE-TEST CONDITIONS: 1) Arrange the TC-User stimulus such that an appropriate TSL message generated at SP A contains an Invoke component for operation Class 1 or 3 2) Arrange the data at SPB such that a Return Result Not-Last with an invalid Invoke ID is generated CONFIGURATION: 1 TYPE OF TEST: VAT TYPE OF SP: SP EXPECTED MESSAGE AND COMPONENT FLOW: SP A (CSL) SP B (CSL) TC-INVOKE reg. INVOKE (i) **RETURN RESULT** NOT-LAST (j) TC-L-REJECT ind. REJECT (i) time expiry for invocation (i) TC-L-CANCEL ind. **RETURN RESULT** NOT-LAST (i) TC-L-REJECT ind. REJECT (i) **TEST DESCRIPTION** 1. Initiate an operation invocation from SP A to SP B. Generate a response from SP B to SP A with an unrecognized Invoke ID. CHECK A: WAS THE INVOKE COMPONENT WITH CORRECT INFORMATION SENT BY SP A? 2. CHECK B: WAS THE REJECT COMPONENT SENT BY SP A? 3. 4. Generate a Return Result Not-Last component from SP B to SP A. 5. CHECK C: WAS THE REJECT COMPONENT SENT BY SP A?

CHECK D: WAS THE COMPONENT FLOW AS SHOWN IN ABOVE ?

6.

TEST NUMBER: 2.3.2.2 Sheet: 2 of 3

CHECK TABLE FOR COMPONENTS WITHIN MESSAGES

Component portion in TSL messages

Component portion tag: 01101100

Component portion length: correct number of octets INVOKE component in TSL message from SP A to SP B

Component type tag: 10100001 (INVOKE) Component length: correct number of octets

Invoke ID tag: 00000010

Invoke ID length: 00000001 (one octet) Invoke ID: i (i represents an integer)

Operation code tag: 00000010 (local) or 00000110 (global)

Operation code length: correct number of octets (e.g. 00000001 if x is one octet long)

Operation code: x (x represents a valid operation code)

parameters (provided by the TC-User)

RETURN RESULT NOT-LAST component in TSL message from SP B to SP A

Component type tag: 10100111 (RETURN RESULT NOT-LAST)

Component length: correct number of octets

Invoke ID tag: 00000010 Invoke ID length: 00000001 Invoke ID: j (j is different from i) Sequence tag: 00110000 (see Note)

Sequence length: correct number of octets (see Note)

Operation code tag: 00000010 (local) or 00000110 (global)

Operation code length: correct number of octets (e.g. 00000001 if x is one octet long) (see Note)

Operation code: x (see Note) parameters (provided by the TC-User)

REJECT component in TSL message from SP A to SP B

Component type tag: 10100100 (REJECT)
Component length: correct number of octets

Invoke ID tag: 00000010 Invoke ID length: 00000001

Invoke ID: j

TEST NUMBER: 2.3.2.2 Sheet: 3 of 3

CHECK TABLE FOR COMPONENTS WITHIN MESSAGES

Problem code tag: 10000010 (RETURN RESULT)

Problem code length: 00000001

Problem code: 00000000 (unrecognized invoke ID)

RETURN RESULT NOT-LAST component in TSL message from SP B to SP A

Component type tag: 10100111 (RETURN RESULT NOT-LAST)

Component length: correct number of octets

Invoke ID tag: 00000010 Invoke ID length: 00000001

Invoke ID: i

Sequence tag: 00110000 (see Note)

Sequence length: correct number of octets (see Note)

Operation code tag: 00000010 (local) or 00000110 (global)

Operation code length: correct number of octets (e.g. 00000001 if x is one octet long) (see Note)

Operation code: x (see Note)

parameters (provided by the TC-User)

REJECT component in TSL message from SP A to SP B

Component type tag: 10100100 (REJECT)
Component length: correct number of octets

Invoke ID tag: 00000010 Invoke ID length: 00000001

Invoke ID: i

Problem code tag: 10000010 (RETURN RESULT)

Problem code length: 00000001

Problem code: 00000000 (unrecognized invoke ID) NOTE – Omitted when no parameter is present.

TEST NUMBER: 2.3.2.3			Sheet: 1 of 3
REFE	RENCE: 3.2.2/Q.774		
TITLI	E: Inopportune Behaviour; Unr	ecognized Invoke ID	
SUBT	TTLE: Inopportune Return Erro	or component	
PURP		n can be successfully initiated due to an unreived Return Error component	ecognized Invoke ID (never used and
1) A	omponent for unrecognized oper	ch that an appropriate TSL message generate ation Class 1 or 2 t a Return Error with an invalid Invoke ID is	
	CONFIGURATION: 1	TYPE OF TEST: VAT	TYPE OF SP: SP
S 7 =	CCTED MESSAGE AND COME SP A (CSL) FC-INVOKE req. NVOKE (i)	PONENT FLOW:	SP B (CSL)
	TC-L-REJECT ind.	·	RETURN ERROR (j)
ti <i>1</i>	REJECT (j) ime expiry for invocation (i) FC-L-CANCEL ind.		DETUDN EDDOD (2)
<	TC-L-REJECT ind. (====================================	· · · · · · · · · · · · · · · · · · ·	RETURN ERROR (i)
TEST	DESCRIPTION		
1.	•	onse from SPB to SPA with an invalid Invo	
2.		OKE COMPONENT WITH CORRECT INF	FORMATION SENT BY SP A?
3.		CT COMPONENT SENT BY SP A ?	
4.	Generate a Return Error compo		
5.	CHECK C: WAS THE REJE	CT COMPONENT SENT BY SP A?	
6.	CHECK D: WAS THE COM	PONENT FLOW AS ABOVE ?	

TEST NUMBER: 2.3.2.3 Sheet: 2 of 3

CHECK TABLE FOR COMPONENTS WITHIN MESSAGES

Component portion in TSL messages

Component portion tag: 01101100

Component portion length: correct number of octets INVOKE component in TSL message from SP A to SP B

Component type tag: 10100001 (INVOKE) Component length: correct number of octets

Invoke ID tag: 00000010

Invoke ID length: 00000001 (one octet)
Invoke ID: i (i represents an integer)

Operation code tag: 00000010 (local) or 00000110 (global)

Operation code length: correct number of octets (e.g. 00000001 if x is one octet long)

Operation code: x (x represents a valid operation code)

parameters (provided by the TC-User)

RETURN ERROR component in TSL message from SP B to SP A

Component type tag: 10100011 (RETURN ERROR)

Component length: correct number of octets

Invoke ID tag: 00000010 Invoke ID length: 00000001 Invoke ID: j (j is different from i)

Error code tag: 00000010 (local) or 00000110 (global)

Error code length: correct number of octets (e.g. 00000001 if y is one octet long)

Error code: y

parameters (provided by the TC-User)

REJECT component in TSL message from SP A to SP B

Component type tag: 10100100 (REJECT)
Component length: correct number of octets

Invoke ID tag: 00000010 Invoke ID length: 00000001

Invoke ID: j

Problem code tag: 10000011 (RETURN ERROR)

Problem code length: 00000001

Problem code: 00000000 (unrecognized invoke ID)

TEST NUMBER: 2.3.2.3 Sheet: 3 of 3

CHECK TABLE FOR COMPONENTS WITHIN MESSAGES

RETURN ERROR component in TSL message from SP B to SP A

Component type tag: 10100011 (RETURN ERROR)

Component length: correct number of octets

Invoke ID tag: 00000010 Invoke ID length: 00000001

Invoke ID: i

Error code tag: 00000010 (local) or 00000110 (global)

Error code length: correct number of octets (e.g. 00000001 if y is one octet long)

Error code: y

parameters (provided by the TC-User)

REJECT component in TSL message from SP A to SP B

Component type tag: 10100100 (REJECT)
Component length: correct number of octets

Invoke ID tag: 00000010 Invoke ID length: 00000001

Invoke ID: i

Problem code tag: 10000011 (RETURN ERROR)

Problem code length: 00000001

Problem code: 00000000 (unrecognized invoke ID)

TEST NUMBER: 2.3.2.4			Sheet: 1 of 2		
REFE	REFERENCE: 3.2.2/Q.774				
TITLI	E: Inopportune Behaviour; Unr	ecognized Invoke ID			
SUBT	TITLE: Inopportune Reject com	ponent			
PURF	POSE: To verify that receipt of invocation has no effect	a Reject component with an Invoke ID no on an active invocation	t corresponding to any active		
PRE-	TEST CONDITIONS:				
co	1) Arrange the TC-User stimulus such that an appropriate TSL message generated at SP A contains an Invoke component for Class 1 or 2				
	CONFIGURATION: 1	TYPE OF TEST: VAT	TYPE OF SP: SP		
S	ECTED MESSAGE AND COMI SP A (CSL) FC-INVOKE req.	PONENT FLOW:	SP B (CSL)		
I	NVOKE (i)				
T	TC-R-REJECT ind. a)	\	REJECT (j)		
T	======================================	\	RETURN RESULT-LAST (i)		
a) The issuing of the TC-R-REJECT ind. is implementation dependent.					
TEST	DESCRIPTION				
1.	Initiate an operation invocation Generate a reject from SP B to	n from SP A to SP B. SP A with an invalid Invoke ID.			
2.	· ·	KE COMPONENT WITH CORRECT IN	FORMATION SENT BY SP A?		
3.	Generate a Reject component f	from SP B to SP A.			
4.	CHECK B: WAS THE COMPONENT FLOW AS ABOVE?				
5	CHECK C: WAS THE INVO	CATION STATE MACHINE IDLE AT S	SP A?		

TEST NUMBER: 2.3.2.4 Sheet: 2 of 2

CHECK TABLE FOR COMPONENTS WITHIN MESSAGES

Component portion in TSL messages

Component portion tag: 01101100

Component portion length: correct number of octets INVOKE component in TSL message from SP A to SP B

Component type tag: 10100001 (INVOKE) Component length: correct number of octets

Invoke ID tag: 00000010

Invoke ID length: 00000001 (one octet) Invoke ID: i (i represents an integer)

Operation code tag: 00000010 (local) or 00000110 (global)

Operation code length: correct number of octets (e.g. 00000001 if x is one octet long)

Operation code: x (x represents a valid operation code)

parameters (provided by the TC-User)

REJECT component in TSL message from SP A to SP B

Component type tag: 10100100 (REJECT) Component length: correct number of octets

Invoke ID tag: 00000010 Invoke ID length: 00000001 Invoke ID: j (j is different from i)

Problem code tag: 10000001 (INVOKE)

Problem code length: 00000001 Problem code: any value

RETURN RESULT-LAST component in TSL message from SP B to SP A

Component type tag: 10100010 (RETURN RESULT-LAST)

Component length: correct number of octets

Invoke ID tag: 00000010 Invoke ID length: 00000001

Invoke ID: i

Sequence tag: 00110000 (see Note)

Sequence length: correct number of octets (see Note)

Operation code tag: 00000010 (local) or 00000101 (Global) (see Note)

Operation code length: correct number of octets (e.g. 00000001 if x is one octet long) (see Note)

Operation code: x (see Note)

parameters (provided by the TC-User)

NOTE - Omitted when no parameter is present.

TEST NUMBER: 2.3.3.1 Sheet: 1 of 2 REFERENCE: 3.2.1/Q.774 TITLE: Inopportune Behaviour; Unexpected Components SUBTITLE: Return Result-Last for Class 2 PURPOSE: To verify that a rejection can be sent if a Return Result-Last component is received for a Class 2 operation PRE-TEST CONDITIONS: 1) Arrange the TC-User stimulus such that an appropriate TSL message generated at SP A contains an Invoke component 2) Arrange the data at SP B such that a Return Result-Last component can be generated CONFIGURATION: 1 TYPE OF TEST: VAT TYPE OF SP: SP EXPECTED MESSAGE AND COMPONENT FLOW: SP A (CSL) SP B (CSL) TC-INVOKE reg. INVOKE (i) **RETURN RESULT-LAST (i)** TC-L-REJECT ind. <========= REJECT (i) TEST DESCRIPTION 1. Initiate a Class 2 operation invocation from SP A to SP B. CHECK A: WAS THE INVOKE COMPONENT WITH CORRECT INFORMATION SENT BY SP A? 2. 3. CHECK B: WAS THE REJECT COMPONENT WITH CORRECT INFORMATION SENT BY SP A? CHECK C: WAS THE INVOCATION STATE MACHINE IDLE AT SP A? CHECK TABLE FOR COMPONENTS WITHIN MESSAGES Component portion in TSL messages Component portion tag: 01101100 Component portion length: correct number of octets INVOKE component in TSL message from SP A to SP B Component type tag: 10100001 (INVOKE) Component length: correct number of octets Invoke ID tag: 00000010

Invoke ID length: 00000001 (one octet)
Invoke ID: i (i represents an integer)

TEST NUMBER: 2.3.3.1 Sheet: 2 of 2

CHECK TABLE FOR COMPONENTS WITHIN MESSAGES

Operation code tag: 00000010 (local) or 00000110 (global)

Operation code length: correct number of octets (e.g. 00000001 if x is one octet long)

Operation code: x (x represents a valid operation code)

parameters (provided by the TC-User)

RETURN RESULT-LAST component in TSL message from SP B to SP A

Component type tag: 10100010 (RETURN RESULT-LAST)

Component length: correct number of octets

Invoke ID tag: 00000010 Invoke ID length: 00000001

Invoke ID: i

Sequence tag: 00110000 (see Note)

Sequence length: correct number of octets (see Note)

Operation code tag: 00000010 (local) or 00000110 (global) (see Note)

Operation code length: correct number of octets (e.g. 00000001 if x is one octet long) (see Note)

Operation code: x (see Note)

parameters (provided by the TC-User)

REJECT component in TSL message from SP A to SP B

Component type tag: 10100100 (REJECT)
Component length: correct number of octets

Invoke ID tag: 00000010 Invoke ID length: 00000001

Invoke ID: i

Problem code tag: 10000010 (RETURN RESULT)

Problem code length: 00000001

Problem code: 00000001 (return result unexpected) NOTE – Omitted when no parameter is present. TEST NUMBER: 2.3.3.2 Sheet: 1 of 2 REFERENCE: 3.2.1/Q.774 TITLE: Inopportune Behaviour; Unexpected Components SUBTITLE: Return Result-Last for Class 4 PURPOSE: To verify that a rejection can be sent if a Return Result-Last component is received for a Class 4 operation PRE-TEST CONDITIONS: 1) Arrange the TC-User stimulus such that an appropriate TSL message generated at SP A contains an Invoke component 2) Arrange the data at SP B such that a Return Result-Last component can be generated CONFIGURATION: 1 TYPE OF TEST: VAT TYPE OF SP: SP EXPECTED MESSAGE AND COMPONENT FLOW: SP A (CSL) SP B (CSL) TC-INVOKE reg. INVOKE (i) **RETURN RESULT-LAST (i)** TC-L-REJECT ind. <========= REJECT (i) **TEST DESCRIPTION** Initiate a Class 4 operation invocation from SP A to SP B. 2. CHECK A: WAS THE INVOKE COMPONENT WITH CORRECT INFORMATION SENT BY SP A? CHECK B: WAS THE REJECT COMPONENT WITH CORRECT INFORMATION SENT BY SP A? 3. CHECK C: WAS THE INVOCATION STATE MACHINE IDLE AT SP A? CHECK TABLE FOR COMPONENTS WITHIN MESSAGES Component portion in TSL messages Component portion tag: 01101100 Component portion length: correct number of octets INVOKE component in TSL message from SP A to SP B

Invoke ID tag: 00000010

Invoke ID length: 00000001 (one octet)
Invoke ID: i (i represents an integer)

Component type tag: 10100001 (INVOKE) Component length: correct number of octets TEST NUMBER: 2.3.3.2 Sheet: 2 of 2

CHECK TABLE FOR COMPONENTS WITHIN MESSAGES

Operation code tag: 00000010 (local) or 00000110 (global)

Operation code length: correct number of octets (e.g. 00000001 if x is one octet long)

Operation code: x (x represents a valid operation code)

parameters (provided by the TC-User)

RETURN RESULT-LAST component in TSL message from SP B to SP A

Component type tag: 10100010 (RETURN RESULT-LAST)

Component length: correct number of octets

Invoke ID tag: 00000010 Invoke ID length: 00000001

Invoke ID: i

Sequence tag: 00110000 (see Note)

Sequence length: correct number of octets (see Note)

Operation code tag: 00000010 (local) or 00000110 (global) (see Note)

Operation code length: correct number of octets (e.g. 00000001 if x is one octet long) (see Note)

Operation code: x (see Note)

parameters (provided by the TC-User)

REJECT component in TSL message from SP A to SP B

Component type tag: 10100100 (REJECT)
Component length: correct number of octets

Invoke ID tag: 00000010 Invoke ID length: 00000001

Invoke ID: i

Problem code tag: 10000010 (RETURN RESULT)

Problem code length: 00000001

Problem code: 00000001 (return result unexpected) NOTE – Omitted when no parameter is present. TEST NUMBER: 2.3.3.3 Sheet: 1 of 2 REFERENCE: 3.2.1/Q.774 TITLE: Inopportune Behaviour; Unexpected Components SUBTITLE: Return Result Not-Last for Class 2 PURPOSE: To verify that a rejection can be sent if a Return Result Not-Last component is received for a Class 2 operation PRE-TEST CONDITIONS: 1) Arrange the TC-User stimulus such that an appropriate TSL message generated at SP A contains an Invoke component 2) Arrange the data at SP B such that a Return Result Not-Last component can be generated CONFIGURATION: 1 TYPE OF TEST: VAT TYPE OF SP: SP EXPECTED MESSAGE AND COMPONENT FLOW: SP A (CSL) SP B (CSL) TC-INVOKE reg. INVOKE (i) **RETURN RESULT** NOT-LAST (i) TC-L-REJECT ind. REJECT (i) TEST DESCRIPTION 1. Initiate a Class 2 operation invocation from SP A to SP B. CHECK A: WAS THE INVOKE COMPONENT WITH CORRECT INFORMATION SENT BY SP A? 2. 3. CHECK B: WAS THE REJECT COMPONENT WITH CORRECT INFORMATION SENT BY SP A?

4. CHECK C: WAS THE INVOCATION STATE MACHINE IDLE AT SP A?

CHECK TABLE FOR COMPONENTS WITHIN MESSAGES

Component portion in TSL messages

Component portion tag: 01101100

Component portion length: correct number of octets INVOKE component in TSL message from SP A to SP B

Component type tag: 10100001 (INVOKE) Component length: correct number of octets

Invoke ID tag: 00000010

Invoke ID length: 00000001 (one octet)
Invoke ID: i (i represents an integer)

TEST NUMBER: 2.3.3.3 Sheet: 2 of 2

CHECK TABLE FOR COMPONENTS WITHIN MESSAGES

Operation code tag: 00000010 (local) or 00000110 (global)

Operation code length: correct number of octets (e.g. 00000001 if x is one octet long)

Operation code: x (x represents a valid operation code)

parameters (provided by the TC-User)

RETURN RESULT NOT-LAST component in TSL message from SP B to SP A

Component type tag: 10100111 (RETURN RESULT NOT-LAST)

Component length: correct number of octets

Invoke ID tag: 00000010 Invoke ID length: 00000001

Invoke ID: i

Sequence tag: 00110000 (see Note)

Sequence length: correct number of octets (see Note)

Operation code tag: 00000010 (local) or 00000110 (global) (see Note)

Operation code length: correct number of octets (e.g. 00000001 if x is one octet long) (see Note)

Operation code: x (see Note)

parameters (provided by the TC-User)

REJECT component in TSL message from SP A to SP B

Component type tag: 10100100 (REJECT)
Component length: correct number of octets

Invoke ID tag: 00000010 Invoke ID length: 00000001

Invoke ID: i

Problem code tag: 10000010 (RETURN RESULT)

Problem code length: 00000001

Problem code: 00000001 (return result unexpected) NOTE – Omitted when no parameter is present. TEST NUMBER: 2.3.3.4 Sheet: 1 of 2 REFERENCE: 3.2.1/Q.774 TITLE: Inopportune Behaviour; Unexpected Components SUBTITLE: Return Result Not-Last for Class 4 PURPOSE: To verify that a rejection can be sent if a Return Result Not-Last component is received for a Class 4 operation PRE-TEST CONDITIONS: 1) Arrange the TC-User stimulus such that an appropriate TSL message generated at SP A contains an Invoke component 2) Arrange the data at SP B such that a Return Result Not-Last component can be generated CONFIGURATION: 1 TYPE OF TEST: VAT TYPE OF SP: SP EXPECTED MESSAGE AND COMPONENT FLOW: SP A (CSL) SP B (CSL) TC-INVOKE reg. INVOKE (i) **RETURN RESULT** NOT-LAST (i) TC-L-REJECT ind. REJECT (i) **TEST DESCRIPTION** 1. Initiate a Class 4 operation invocation from SP A to SP B. CHECK A: WAS THE INVOKE COMPONENT WITH CORRECT INFORMATION SENT BY SP A? 2. 3. CHECK B: WAS THE REJECT COMPONENT WITH CORRECT INFORMATION SENT BY SP A? CHECK C: WAS THE INVOCATION STATE MACHINE IDLE AT SP A? CHECK TABLE FOR COMPONENTS WITHIN MESSAGES

Component portion in TSL messages

Component portion tag: 01101100

Component portion length: correct number of octets INVOKE component in TSL message from SP A to SP B

Component type tag: 10100001 (INVOKE) Component length: correct number of octets

Invoke ID tag: 00000010

Invoke ID length: 00000001 (one octet)
Invoke ID: i (i represents an integer)

TEST NUMBER: 2.3.3.4 Sheet: 2 of 2

CHECK TABLE FOR COMPONENTS WITHIN MESSAGES

Operation code tag: 00000010 (local) or 00000110 (global)

Operation code length: correct number of octets (e.g. 00000001 if x is one octet long)

Operation code: x (x represents a valid operation code)

parameters (provided by the TC-User)

RETURN RESULT NOT-LAST component in TSL message from SP B to SP A

Component type tag: 10100111 (RETURN RESULT NOT-LAST)

Component length: correct number of octets

Invoke ID tag: 00000010 Invoke ID length: 00000001

Invoke ID: i

Sequence tag: 00110000 (see Note)

Sequence length: correct number of octets (see Note)

Operation code tag: 00000010 (local) or 00000110 (global) (see Note)

Operation code length: correct number of octets (e.g. 00000001 if x is one octet long) (see Note)

Operation code: x (see Note)

parameters (provided by the TC-User)

REJECT component in TSL message from SP A to SP B

Component type tag: 10100100 (REJECT)
Component length: correct number of octets

Invoke ID tag: 00000010 Invoke ID length: 00000001

Invoke ID: i

Problem code tag: 10000010 (RETURN RESULT)

Problem code length: 00000001

Problem code: 00000001 (return result unexpected) NOTE – Omitted when no parameter is present. TEST NUMBER: 2.3.3.5 Sheet: 1 of 2

REFERENCE: 3.2.1/Q.774

TITLE: Inopportune Behaviour; Unexpected Components

SUBTITLE: Return Error for Class 3

PURPOSE: To verify that a rejection can be sent if a Return Error component is received for a Class 3 operation

PRE-TEST CONDITIONS:

- 1) Arrange the TC-User stimulus such that an appropriate TSL message generated at SP A contains an Invoke component
- 2) Arrange the data at SP B such that a Return Error component can be generated

CONFIGURATION: 1 TYPE OF TEST: VAT TYPE OF SP: SP

EXPECTED MESSAGE AND COMPONENT FLOW:

SP A (CSL)

SP B (CSL)

TC-INVOKE req.

INVOKE (i)

RETURN ERROR (i)

TC-L-REJECT ind.

REJECT (i)

TEST DESCRIPTION

- 1. Initiate a Class 3 operation invocation from SP A to SP B.
- 2. CHECK A: WAS THE INVOKE COMPONENT WITH CORRECT INFORMATION SENT BY SP A?
- 3. CHECK B: WAS THE REJECT COMPONENT WITH CORRECT INFORMATION SENT BY SP A?
- 4. CHECK C: WAS THE INVOCATION STATE MACHINE IDLE AT SP A?

CHECK TABLE FOR COMPONENTS WITHIN MESSAGES

Component portion in TSL messages

Component portion tag: 01101100

Component portion length: correct number of octets INVOKE component in TSL message from SP A to SP B

Component type tag: 10100001 (INVOKE) Component length: correct number of octets

Invoke ID tag: 00000010

Invoke ID length: 00000001 (one octet)
Invoke ID: i (i represents an integer)

TEST NUMBER: 2.3.3.5 Sheet: 2 of 2

CHECK TABLE FOR COMPONENTS WITHIN MESSAGES

Operation code tag: 00000010 (local) or 00000110 (global)

Operation code length: correct number of octets (e.g. 00000001 if x is one octet long)

Operation code: x (x represents a valid operation code)

parameters (provided by the TC-User)

RETURN ERROR component in TSL message from SP B to SP A

Component type tag: 10100011 (RETURN ERROR)

Component length: correct number of octets

Invoke ID tag: 00000010 Invoke ID length: 00000001

Invoke ID: i

Error code tag: 00000010 (local) or 00000110 (global)

Error code length: correct number of octets (e.g. 00000001 if y is one octet long)

Error code: y

parameters (provided by the TC-User)

REJECT component in TSL message from SP A to SP B

Component type tag: 10100100 (REJECT)
Component length: correct number of octets

Invoke ID tag: 00000010 Invoke ID length: 00000001

Invoke ID: i

Problem code tag: 10000011 (RETURN ERROR)

Problem code length: 00000001

Problem code: 00000001 (unexpected return error)

TEST NUMBER: 2.3.3.6 Sheet: 1 of 2

REFERENCE: 3.2.1/Q.774

TITLE: Inopportune Behaviour; Unexpected Components

SUBTITLE: Return Error for Class 4

PURPOSE: To verify that a rejection can be sent if a Return Error component is received for a Class 4 operation

PRE-TEST CONDITIONS:

- 1) Arrange the TC-User stimulus such that an appropriate TSL message generated at SP A contains an Invoke component
- 2) Arrange the data at SP B such that a Return Error component can be generated

CONFIGURATION: 1 TYPE OF TEST: VAT TYPE OF SP: SP

EXPECTED MESSAGE AND COMPONENT FLOW:

SP A (CSL)

SP B (CSL)

TC-INVOKE req.

INVOKE (i)

RETURN ERROR (i)

TC-L-REJECT ind. <======

REJECT (i)

TEST DESCRIPTION

- 1. Initiate a Class 4 operation invocation from SP A to SP B.
- 2. CHECK A: WAS THE INVOKE COMPONENT WITH CORRECT INFORMATION SENT BY SP A?
- 3. CHECK B: WAS THE REJECT COMPONENT WITH CORRECT INFORMATION SENT BY SP A?
- 4. CHECK C: WAS THE INVOCATION STATE MACHINE IDLE AT SP A?

CHECK TABLE FOR COMPONENTS WITHIN MESSAGES

Component portion in TSL messages

Component portion tag: 01101100

Component portion length: correct number of octets INVOKE component in TSL message from SP A to SP B

Component type tag: 10100001 (INVOKE) Component length: correct number of octets

Invoke ID tag: 00000010

Invoke ID length: 00000001 (one octet)
Invoke ID: i (i represents an integer)

TEST NUMBER: 2.3.3.6 Sheet: 2 of 2

CHECK TABLE FOR COMPONENTS WITHIN MESSAGES

Operation code tag: 00000010 (local) or 00000110 (global)

Operation code length: correct number of octets (e.g. 00000001 if x is one octet long)

Operation code: x (x represents a valid operation code)

parameters (provided by the TC-User)

RETURN ERROR component in TSL message from SP B to SP A

Component type tag: 10100011 (RETURN ERROR)

Component length: correct number of octets

Invoke ID tag: 00000010 Invoke ID length: 00000001

Invoke ID: i

Error code tag: 00000010 (local) or 00000110 (global)

Error code length: correct number of octets (e.g. 00000001 if y is one octet long)

Error code: y

parameters (provided by the TC-User)

REJECT component in TSL message from SP A to SP B

Component type tag: 10100100 (REJECT)
Component length: correct number of octets

Invoke ID tag: 00000010 Invoke ID length: 00000001

Invoke ID: i

Problem code tag: 10000011 (RETURN ERROR)

Problem code length: 00000001

Problem code: 00000001 (unexpected return error)

TEST NUMBER: 2.3.4.1 Sheet: 1 of 2

REFERENCE: 3.2.1.2/Q.774

TITLE: Inopportune Behaviour; Dialogue Portion

SUBTITLE: Begin message with APDU AARE

PURPOSE: To verify that an IUT aborts the transaction on reception of a Begin message containing a dialogue

portion that carries an APDU 'AARE'

PRE-TEST CONDITIONS: SP A (TSL) and SP B (TSL) are to be in the idle state

CONFIGURATION: 1 TYPE OF TEST: VAT and CPT TYPE OF SP: SP

EXPECTED MESSAGE SEQUENCE:

SP A (CSL) SP B (CSL)

TR-U-ABORT req

ABORT (U) (ABRT)

TEST DESCRIPTION

- 1. Arrange for SP B to send a Begin message containing a dialogue response.
- 2. CHECK A: DOES SP A TRANSMIT THE EXPECTED ABORT MESSAGE WITH APDU 'ABRT'?

CHECK TABLE FOR INFORMATION ELEMENTS WITHIN DIALOGUE PORTION

Dialogue portion in Abort message

Dialogue portion tag: 01101011

Dialogue portion length: correct number of octets

External data type in dialogue portion

External type tag: 00101000

External length: correct number of octets

Object Identifier tag: 00000110 Object Identifier length: 00000111 Direct reference: H'00118605010101 Single ASN.1 type tag: 10100000

Single ASN.1 type length: correct number of octets

Dialogue PDU

Dialogue Abort tag: 01100100 Dialogue Abort length: 00000011 Abort Source tag: 10000000 Abort source length: 00000001

Abort source: 00000001 (dialogue service provider)

TEST NUMBER: 2.3.4.1 Sheet: 2 of 2

CHECK TABLE FOR INFORMATION ELEMENTS WITHIN DIALOGUE PORTION

Dialogue portion in Begin

Dialogue portion tag: 01101011

Dialogue portion length: correct number of octets

External data type in dialogue portion

External type tag: 00101000

External length: correct number of octets

Object Identifier tag: 00000110 Object Identifier length: 00000111 Direct reference: H'00118605010101 Single ASN.1 type tag: 10100000 Single ASN.1 type length: 00011001

Dialogue PDU

Dialogue Response tag: 01100001

Dialogue Response length: correct number of octets

Application context tag: 10100001

Application context length: correct number of octets

Object Identifier tag: 00000110

Object Identifier length: correct number of octets

Direct reference: any object identifier

Result tag: 10100010
Result length: 00000011
INTEGER type tag: 00000010
INTEGER length: 00000001
Result value: 00000000 (Accepted)
Result source diagnostic tag: 10100011
Result source diag. length: 00000101
Dialogue Service User tag: 10100001
Dialogue Service User length: 00000011

INTEGER type tag: 00000010 INTEGER length: 00000001

Dialogue service user value: 00000000 (NULL)

TEST	NUMBER: 2.3.4.2	Sheet: 1 of 2	
REFERENCE: 3.2.2.1/Q.774			
TITLE	E: Inopportune Behaviour; Dial	ogue Portion	
SUBT	ITLE: Dialogue confirmation v	with any APDU other than AARE	
PURP	OSE: To verify that an IUT ab portion that carries an A	oorts the transaction on reception of a Cont. PDU 'AARQ'	tinue message containing a dialogue
PRE-T	TEST CONDITIONS: SP A (TSL) and SP B (TSL) are to be in the idle	state
	CONFIGURATION: 1	TYPE OF TEST: VAT and CPT	TYPE OF SP: SP
EXPE	CTED MESSAGE SEQUENCE	3:	
S	P A (CSL)		SP B (CSL)
<i>T</i> :=	R-BEGIN req. =====>		
В	EGIN (AARQ)		
	Detect semantic error	<u> </u>	CONTINUE (AARQ)
T	R-P-ABORT ind.		
T	 R-U-ABORT req. =====>		
A	BORT (U) (ABRT)		
TEST DESCRIPTION			
1.	Arrange for SP A to send a Beg	gin message containing a dialogue portion.	
2.	Arrange for SP B to confirm the dialogue with a dialogue portion containing an AARQ APDU.		
3.	CHECK A: DOES THE DIALOGUE PORTION IN THE ABORT MESSAGE CONTAIN APDU 'ABRT'?		

CHECK B: VERIFY THAT THE DIALOGUE AT SP A HAS BEEN TERMINATED.

4.

TEST NUMBER: 2.3.4.2 Sheet: 2 of 2

CHECK TABLE FOR INFORMATION ELEMENTS WITHIN DIALOGUE PORTION

Dialogue portion in Continue message

Dialogue portion tag: 01101011

Dialogue portion length: correct number of octets

External data type in dialogue portion

External type tag: 00101000

External length: correct number of octets

Object Identifier tag: 00000110 Object Identifier length: 00000111 Direct reference: H'00118605010101 Single ASN.1 type tag: 10100000

Single ASN.1 type length: correct number of octets

Dialogue PDU

Dialogue Request tag: 01100000

Dialogue Request length: correct number of octets

Application context tag: 10100001

Application context length: correct number of octets

Object Identifier tag: 00000110

Object Identifier length: correct number of octets

Direct reference: any object identifier

Dialogue portion in Abort message

Dialogue portion tag: 01101011 Dialogue portion length: 00010010

External data type in dialogue portion

External type tag: 00101000 External length: 00010000 Object Identifier tag: 00000110

Object Identifier length: 00000111 Direct reference: H'00118605010101 Single ASN.1 type tag: 10100000 Single ASN.1 type length: 00000101

Dialogue PDU

Dialogue Abort tag: 01100100 Dialogue Abort length: 00000011 Abort Source tag: 10000000

Abort source length: 00000001

Abort source: 00000001 (dialogue service provider)

TEST	TEST NUMBER: 2.3.4.3		Sheet: 1 of 2
REFE	RENCE: 3.2.2.1/Q.774		
TITLI	E: Inopportune Behaviour; Dialo	ogue Portion	
SUBT	TTLE: Dialogue confirmation w	rith APDU ABRT	
PURP	POSE: To verify that an IUT abording portion that carries an 'A	orts the transaction on reception of a Cont BRT' APDU	inue message containing a dialogue
PRE-	TEST CONDITIONS: SP A (T	SL) and SP B (TSL) are to be in the idle s	state
	CONFIGURATION: 1	TYPE OF TEST: VAT and CPT	TYPE OF SP: SP
EXPE	CTED MESSAGE SEQUENCE:		
S	SP A (CSL)		SP B (CSL)
<i>T</i>	FR-BEGIN req.		
E	BEGIN (AARQ)		
	Detect semantic error	\	CONTINUE (ABRT)
T	FR-P-ABORT ind.		
<i>T</i>			
A	ABORT (U) (ABRT)		
TEST DESCRIPTION			
1.	Arrange for SP A to send a Beg	in message containing a dialogue portion.	
2.	Arrange for SP B to confirm the	dialogue with a dialogue portion containi	ng a ABRT APDU.
3.		OGUE PORTION IN THE ABORT MES er 2.3.4.2 check table for ABRT).	SAGE CONTAIN APDU 'ABRT'?

CHECK B: VERIFY THAT THE DIALOGUE AT SP A HAS BEEN TERMINATED.

TEST NUMBER: 2.3.4.3 Sheet: 2 of 2

CHECK TABLE FOR INFORMATION ELEMENTS WITHIN DIALOGUE PORTION

Dialogue portion in Continue message

Dialogue portion tag: 01101011
Dialogue portion length: 00010010
External data type in dialogue portion

External type tag: 00101000
External length: 00010000
Object Identifier tag: 00000110
Object Identifier length: 00000111
direct reference: H'00118605010101
Single ASN.1 type tag: 10100000
Single ASN.1 type length: 00000101

Dialogue PDU

Dialogue Abort tag: 01100100 Dialogue Abort length: 00000011 Abort Source tag: 10000000

Abort source length: 00000001

Abort source: 00000001 (dialogue service provider)

TEST NUMBER: 2.3.4.4	EST NUMBER: 2.3.4.4		Sheet: 1 of 2
REFERENCE: 3.2.2.1/Q.774			
TITLE: Inopportune Behav	viour; Dialog	gue Portion	
SUBTITLE: Presence of a	Dialogue Po	rtion APDU in the active state.	
PURPOSE: To verify that portion that ca		rts the transaction on reception of a Conti ARE' APDU	inue message containing a dialogue
PRE-TEST CONDITIONS:	*	SL) and SP B (TSL) are to be in the idle successfully	state and test case 2.1.9.1.2 has to be
CONFIGURATION:	1	TYPE OF TEST: VAT	TYPE OF SP: SP
EXPECTED MESSAGE SE SP A (CSL)	EQUENCE:	,	SP B (CSL)
TR-BEGIN ind.		\	BEGIN (AARQ)
TR-CONTINUE req. =====> CONTINUE (AARE)			
TR-P-ABORT ind.		\	CONTINUE (AARE)
TR-U-ABORT req ====>			
ABORT (U) (ABRT)		· · · · · · · · · · · · · · · · · · ·	
TEST DESCRIPTION			
	Arrange for SP B to send a Begin message with dialogue request to SP A. Arrange for SP A to confirm the dialogue.		
3. Arrange for SP B to s	Arrange for SP B to send a Continue msg containing a dialogue portion carrying an AARE APDU.		

4. CHECK A: VERIFY THAT THE IUT AT SP A TERMINATES THE TRANSACTION.

TEST NUMBER: 2.3.4.4 Sheet: 2 of 2

CHECK TABLE FOR INFORMATION ELEMENTS WITHIN DIALOGUE PORTION

Dialogue portion in Continue message

Dialogue portion tag: 01101011

Dialogue portion length: correct number of octets

External data type in dialogue portion

External type tag: 00101000

External length: correct number of octets

Object Identifier tag: 00000110 Object Identifier length: 00000111 Direct reference: H'00118605010101 Single ASN.1 type tag: 10100000

Single ASN.1 type length: correct number of octets

Dialogue PDU

Dialogue Response tag: 01100001

Dialogue Response length: correct number of octets

Application context tag: 10100001

Application context length: correct number of octets

Object Identifier tag: 00000110

Object Identifier length: correct number of octets

Direct reference: same octets as in AARQ

Result tag: 10100010
Result length: 00000011
INTEGER type tag: 00000010
INTEGER length: 00000001
Result value: 00000000 (Accepted)
Result source diagnostic tag: 10100011
Result source diag. length: 00000101
Dialogue Service User tag: 10100001
Dialogue Service User length: 00000011

INTEGER type tag: 00000010 INTEGER length: 00000001

Dialogue service user value: 00000000 (NULL)

TEST NUMBER: 2.3.4.5 Sheet: 1 of 1

REFERENCE: 3.2.2.1/Q.774

TITLE: Inopportune Behaviour; Dialogue Portion

SUBTITLE: Unidirectional message with unexpected abstract syntax

PURPOSE: To verify that an IUT discards an UNIDIRECTIONAL message containing a dialogue portion that is

referring to an unexpected abstract syntax

PRE-TEST CONDITIONS: SP A (TSL) and SP B (TSL) are to be in the idle state

CONFIGURATION: 1 TYPE OF TEST: VAT and CPT TYPE OF SP: SP

EXPECTED MESSAGE SEQUENCE:

SP A (CSL) SP B (CSL)

TEST DESCRIPTION

- 1. Arrange for SP B to send a Unidirectional message containing a dialogue portion but referring to the structured dialogue abstract syntax.
- 2. CHECK A: DOES SP A DISCARD THE MESSAGE?

CHECK TABLE FOR INFORMATION ELEMENTS WITHIN MESSAGES

Dialogue portion in Unidirectional message

Dialogue portion tag: 01101011

Dialogue portion length: correct number of octets

External data type in dialogue portion

External type tag: 00101000

External length: correct number of octets

Object Identifier tag: 00000110 Object Identifier length: 00000111

Direct reference: H'00118605010101 (structured dialogue abstract syntax)

Single ASN.1 type tag: 10100000

Single ASN.1 type length: correct number of octets

Dialogue PDU

Dialogue Request tag: 01100000

Dialogue Request length: correct number of octets

Application context tag: 10100001

Application context length: correct number of octets

Object Identifier tag: 00000110

Object Identifier length: correct number of octets

Direct reference: any object identifier

TEST	TEST NUMBER: 2.3.4.6		Sheet: 1 of 1
REFE	RENCE: 3.2.2.1/Q.774		
TITLI	E: Inopportune Behaviour; Dia	logue Portion	
SUBT	TTLE: Unexpected dialogue po	ortion in Continue message	
PURP		ports the transaction on reception of a Cont no dialogue portion was sent in the Begin r	
PRE-	TEST CONDITIONS: SP A (TSL) and SP B (TSL) are to be in the idle	state
	CONFIGURATION: 1	TYPE OF TEST: VAT and CPT	TYPE OF SP: SP
EXPE	CTED MESSAGE SEQUENCI	E:	
	SP A (CSL)		SP B (CSL)
7	FR-BEGIN req.		
	BEGIN		
	Detect error		CONTINUE (AARE)
	Delect error		CONTINUE (AARE)
	FR-P-ABORT ind.		
7 =	FR-U-ABORT req		
A	ABORT (U) (ABRT)		
TEST	DESCRIPTION		
1.	Arrange for SP A to send a Be	gin message (without dialogue portion)	
2.	Arrange for SP B to confirm the table of test number 2.3.4.4.)	e dialogue with a dialogue portion contain	ing an AARE APDU. (Refer to check
3.	CHECK A: DOES THE DIALOGUE PORTION IN THE ABORT MESSAGE CONTAIN APDU 'ABRT'? (Refer to check table of test number 2.3.4.2.)		
4.	CHECK B: VERIFY THAT THE DIALOGUE AT SP A HAS BEEN TERMINATED.		

TEST	NUMBER: 2.3.4.7	Sheet: 1 of 1		
REFERENCE: 3.2.2.1/Q.774				
TITLE	E: Inopportune Behaviour; Dia	logue Portion		
SUBT	ITLE: Missing dialogue portio	n in Continue message		
PURP		ports the transaction on reception of a Cont n was sent in the Begin message	inue message without dialogue portion	
PRE-T	TEST CONDITIONS: SPA(TSL) and SP B (TSL) are to be in the idle s	state	
	CONFIGURATION: 1	TYPE OF TEST: VAT and CPT	TYPE OF SP: SP	
EXPE S	CTED MESSAGE SEQUENCE P A (CSL)	E:	SP B (CSL)	
<i>T</i> =	R-BEGIN req. =====>			
В	EGIN (AARQ)			
\mathcal{L}	Detect error	\	CONTINUE	
<i>T</i> <	R-P-ABORT ind.			
<i>T</i> =	R-U-ABORT req =====>			
A	BORT (U) (ABRT)			
TEST DESCRIPTION				
1.	Arrange for SP A to send a Begin message containing a dialogue portion.			
2.	Arrange for SP B to confirm the dialogue with a Continue without a dialogue portion.			

CHECK A: VERIFY THAT THE DIALOGUE AT SP A HAS BEEN TERMINATED.

3.

TEST NUMBER: 2.3.4.8 Sheet: 1 of 1

REFERENCE: 3.2.2.1/Q.774

TITLE: Inopportune Behaviour; Dialogue Portion

SUBTITLE: Begin message with unexpected abstract syntax

PURPOSE: To verify that an IUT aborts the transaction on reception of a Begin message containing a dialogue

portion referring to an unexpected abstract syntax

PRE-TEST CONDITIONS: SP A (TSL) and SP B (TSL) are to be in the idle state

CONFIGURATION: 1 TYPE OF TEST: VAT and CPT TYPE OF SP: SP

EXPECTED MESSAGE SEQUENCE:

SP A (CSL) SP B (CSL)

TR-U-ABORT req

ABORT (U) (ABRT)

TEST DESCRIPTION

1. Arrange for SP B to send a Begin message containing a dialogue portion referring to an unknown abstract syntax.

2. CHECK A: DOES SP A TERMINATE THE TRANSACTION?

CHECK TABLE FOR INFORMATION ELEMENTS WITHIN DIALOGUE PORTION

Dialogue portion in Begin

Dialogue portion tag: 01101011

Dialogue portion length: correct number of octets

External data type in dialogue portion

External type tag: 00101000

External length: correct number of octets

Object Identifier tag: 00000110 Object Identifier length: 00000111

Direct reference: H'00118605010201 (unstructured abstract syntax)

Single ASN.1 type tag: 10100000

Single ASN.1 type length: correct number of octets

Dialogue PDU

Dialogue Request tag: 01100000

Dialogue Request length: correct number of octets

Application context tag: 10100001

Application context length: correct number of octets

Object Identifier tag: 00000110

Object Identifier length: correct number of octets

Direct reference: any object identifier

ITU-T RECOMMENDATIONS SERIES

Series A	Organization of the work of the ITU-T
Series B	Means of expression: definitions, symbols, classification
Series C	General telecommunication statistics
Series D	General tariff principles
Series E	Overall network operation, telephone service, service operation and human factors
Series F	Non-telephone telecommunication services
Series G	Transmission systems and media, digital systems and networks
Series H	Audiovisual and multimedia systems
Series I	Integrated services digital network
Series J	Transmission of television, sound programme and other multimedia signals
Series K	Protection against interference
Series L	Construction, installation and protection of cables and other elements of outside plant
Series M	TMN and network maintenance: international transmission systems, telephone circuits telegraphy, facsimile and leased circuits
Series N	Maintenance: international sound programme and television transmission circuits
Series O	Specifications of measuring equipment
Series P	Telephone transmission quality, telephone installations, local line networks
Series Q	Switching and signalling
Series R	Telegraph transmission
Series S	Telegraph services terminal equipment
Series T	Terminals for telematic services
Series U	Telegraph switching
Series V	Data communication over the telephone network
Series X	Data networks and open system communications
Series Y	Global information infrastructure
Series Z	Programming languages