# ITU-T

TELECOMMUNICATION STANDARDIZATION SECTOR OF ITU



# SERIES Q: SWITCHING AND SIGNALLING, AND ASSOCIATED MEASUREMENTS AND TESTS

Signalling requirements and protocols for SDN – Resource control protocols

# Procedures for virtualized broadband network gateway acceleration with programmable acceleration card

Recommendation ITU-T Q.3720

T-U-T



#### ITU-T Q-SERIES RECOMMENDATIONS SWITCHING AND SIGNALLING, AND ASSOCIATED MEASUREMENTS AND TESTS

SIGNALLING IN THE INTERNATIONAL MANUAL SERVICE	Q.1–Q.3
INTERNATIONAL AUTOMATIC AND SEMI-AUTOMATIC WORKING	Q.4–Q.59
FUNCTIONS AND INFORMATION FLOWS FOR SERVICES IN THE ISDN	Q.60–Q.99
CLAUSES APPLICABLE TO ITU-T STANDARD SYSTEMS	Q.100–Q.119
SPECIFICATIONS OF SIGNALLING SYSTEMS No. 4, 5, 6, R1 AND R2	Q.120-Q.499
DIGITAL EXCHANGES	Q.500-Q.599
INTERWORKING OF SIGNALLING SYSTEMS	Q.600–Q.699
SPECIFICATIONS OF SIGNALLING SYSTEM No. 7	Q.700–Q.799
Q3 INTERFACE	Q.800–Q.849
DIGITAL SUBSCRIBER SIGNALLING SYSTEM No. 1	Q.850–Q.999
PUBLIC LAND MOBILE NETWORK	Q.1000–Q.1099
INTERWORKING WITH SATELLITE MOBILE SYSTEMS	Q.1100–Q.1199
INTELLIGENT NETWORK	Q.1200–Q.1699
SIGNALLING REQUIREMENTS AND PROTOCOLS FOR IMT-2000	Q.1700–Q.1799
SPECIFICATIONS OF SIGNALLING RELATED TO BEARER INDEPENDENT CALL CONTROL (BICC)	Q.1900–Q.1999
BROADBAND ISDN	Q.2000–Q.2999
SIGNALLING REQUIREMENTS AND PROTOCOLS FOR THE NGN	Q.3000-Q.3709
SIGNALLING REQUIREMENTS AND PROTOCOLS FOR SDN	Q.3710–Q.3899
Resource control protocols	Q.3710-Q.3739
Network signalling and signalling requirements for services	Q.3740-Q.3779
TESTING SPECIFICATIONS	Q.3900-Q.4099
PROTOCOLS AND SIGNALLING FOR P2P COMMUNICATIONS	Q.4100–Q.4139
SIGNALLING REQUIREMENTS AND PROTOCOLS FOR IMT-2020	Q.5000-Q.5049
COMBATING COUNTERFEITING AND STOLEN ICT DEVICES	Q.5050-Q.5069

For further details, please refer to the list of ITU-T Recommendations.

#### **Recommendation ITU-T Q.3720**

# Procedures for virtualized broadband network gateway acceleration with programmable acceleration card

#### Summary

Recommendation ITU-T Q.3720 specifies the framework, working modes and procedures for virtualized broadband network gateway (vBNG) acceleration with programmable acceleration card.

#### History

Edition	Recommendation	Approval	Study Group	Unique ID*
1.0	ITU-T Q.3720	2020-09-29	11	11.1002/1000/14415

#### Keywords

Acceleration, programmable acceleration card, vBNG.

i

<sup>\*</sup> To access the Recommendation, type the URL http://handle.itu.int/ in the address field of your web browser, followed by the Recommendation's unique ID. For example, <u>http://handle.itu.int/11.1002/1000/11</u> <u>830-en</u>.

#### FOREWORD

The International Telecommunication Union (ITU) is the United Nations specialized agency in the field of telecommunications, information and communication technologies (ICTs). The ITU Telecommunication Standardization Sector (ITU-T) is a permanent organ of ITU. ITU-T is responsible for studying technical, operating and tariff questions and issuing Recommendations on them with a view to standardizing telecommunications on a worldwide basis.

The World Telecommunication Standardization Assembly (WTSA), which meets every four years, establishes the topics for study by the ITU-T study groups which, in turn, produce Recommendations on these topics.

The approval of ITU-T Recommendations is covered by the procedure laid down in WTSA Resolution 1.

In some areas of information technology which fall within ITU-T's purview, the necessary standards are prepared on a collaborative basis with ISO and IEC.

#### NOTE

In this Recommendation, the expression "Administration" is used for conciseness to indicate both a telecommunication administration and a recognized operating agency.

Compliance with this Recommendation is voluntary. However, the Recommendation may contain certain mandatory provisions (to ensure, e.g., interoperability or applicability) and compliance with the Recommendation is achieved when all of these mandatory provisions are met. The words "shall" or some other obligatory language such as "must" and the negative equivalents are used to express requirements. The use of such words does not suggest that compliance with the Recommendation is required of any party.

#### INTELLECTUAL PROPERTY RIGHTS

ITU draws attention to the possibility that the practice or implementation of this Recommendation may involve the use of a claimed Intellectual Property Right. ITU takes no position concerning the evidence, validity or applicability of claimed Intellectual Property Rights, whether asserted by ITU members or others outside of the Recommendation development process.

As of the date of approval of this Recommendation, ITU had not received notice of intellectual property, protected by patents, which may be required to implement this Recommendation. However, implementers are cautioned that this may not represent the latest information and are therefore strongly urged to consult the TSB patent database at <u>http://www.itu.int/ITU-T/ipr/</u>.

#### © ITU 2020

All rights reserved. No part of this publication may be reproduced, by any means whatsoever, without the prior written permission of ITU.

# Table of Contents

#### Page

1	Scope		1
2	Referen	ces	1
3	Definiti	ons	1
	3.1	Terms defined elsewhere	1
	3.2	Terms defined in this Recommendation	1
4	Abbrevi	ations and acronyms	2
5	Conven	tions	2
6	Framew	ork for vBNG acceleration with programmable acceleration card	2
7	Working	g modes for vBNG acceleration with programmable acceleration card	3
8	Procedu	res for vBNG acceleration with programmable acceleration card	3
	8.1	Procedures for processing signalling packets	3
	8.2	Procedures for processing data packets in in-line mode	5
	8.3	Procedures for processing data packets in fast-path mode	5
Appen	dix I – D	Deployment models of vBNG with PAC	7
Appen	dix II – l	Evaluation of working modes for vBNG acceleration	9
Biblio	graphy		10

## **Recommendation ITU-T Q.3720**

# Procedures for virtualized broadband network gateway acceleration with programmable acceleration card

#### 1 Scope

This Recommendation specifies the framework, working modes and procedures for vBNG acceleration with programmable acceleration card.

#### 2 References

The following ITU-T Recommendations and other references contain provisions which, through reference in this text, constitute provisions of this Recommendation. At the time of publication, the editions indicated were valid. All Recommendations and other references are subject to revision; users of this Recommendation are therefore encouraged to investigate the possibility of applying the most recent edition of the Recommendations and other references listed below. A list of the currently valid ITU-T Recommendations is regularly published. The reference to a document within this Recommendation does not give it, as a stand-alone document, the status of a Recommendation.

[ITU-T Q.3719] Recommendation ITU-T Q.3719 (2019), Signalling requirements for the separation of control plane and user plane in vBNG (Broadband Network Gateway).

#### 3 Definitions

#### **3.1** Terms defined elsewhere

This Recommendation uses the following terms defined elsewhere:

**3.1.1 virtualized BNG (vBNG)** [b-ITU-T Q.3715]: The virtual BNG is the broadband network gateway of which all features or some features are directly implemented as virtual network functions (VNF(s)) running on the network functions virtualization infrastructure (NFVI). It is used to either augment or replace the existing traditional BNG.

**3.1.2 vBNG control plane** [ITU-T Q.3719]: The virtualized broadband network gateway (vBNG) control plane is in charge of the control functions, including authentication, authorization and accounting (AAA) management function, IP address management function, user management function, access protocol processing function, and vBNG user plane management function, etc. The vBNG control plane is implemented using the virtualization technologies and deployed in the mode of centralization.

**3.1.3 vBNG user plane** [ITU-T Q.3719]: The virtualized broadband network gateway (vBNG) user plane mainly provides user packets switching under the instruction of the vBNG control plane. The vBNG user plane can be implemented in different types of forwarding hardware, including NP-based dedicated equipment, ASIC-based dedicated equipment, or X86-based commercial equipment.

#### **3.2** Terms defined in this Recommendation

This Recommendation defines the following terms:

**3.2.1 programmable acceleration card (PAC)**: A type of network interface card (NIC) with high performance, low power consumption and programmable acceleration capability, such as field programmable gate array (FPGA)-based smart NIC. It is used to optimize data packet processing while accelerating compute-intensive traffic shaping and quality of service (QoS).

**3.2.2** in-line mode: For X86-based virtualized broadband network gateway (vBNG) acceleration with programmable acceleration card (PAC), in in-line mode, all packets have to go through the vBNG functions on both the PAC and the central processing unit (CPU) simultaneously processed in a pipeline.

**3.2.3 fast-path mode**: For X86-based virtualized broadband network gateway (vBNG) acceleration with programmable acceleration card (PAC), in fast-pass mode, all signalling packets are processed by software in the central processing unit (CPU), while data packets are only processed in the PAC and bypass the CPU.

#### 4 Abbreviations and acronyms

This Recommendation uses the following abbreviations and acronyms:

AAA	Authentication, Authorization, Accounting
СР	Control Plane
DPDK	Data Plane Development Kit
DPI	Deep Packet Inspection
FPGA	Field Programmable Gate Array
HQoS	Hierarchical Quality of Service
IP	Internet Protocol
NFVI	Network Functions Virtualization Infrastructure
NIC	Network Interface Card
PAC	Programmable Acceleration Card
PCIESwitch	Peripheral Component Interconnect Express Switch
QOS	Quality of Service
UP	User Plane
vBNG	virtualized Broadband Network Gateway
vBNG-CP	virtualized Broadband Network Gateway Control Plane
vBNG-UP	virtualized Broadband Network Gateway User Plane

#### 5 Conventions

None.

#### 6 Framework for vBNG acceleration with programmable acceleration card

vBNG consists of several functions e.g., authentication, authorization, accounting (AAA) management function, IP address management function, user management function, access protocol processing function, firewall, deep packet inspection (DPI), hierarchical quality of service (HQoS)/ quality of service (QoS), packet forwarding, etc. Some control functions, e.g., AAA management function, IP address management function, user management function, access protocol processing function, etc. are supported by vBNG control plane (vBNG-CP), and some routing and traffic forwarding functions are supported by vBNG user plane (vBNG-UP) [ITU-T Q.3719]. For X86-based vBNG with programmable acceleration card (PAC), the functions of vBNG-CP can be implemented by software running in CPU, and the functions of vBNG-UP can be offloaded to PAC, which is a type of network interface card (NIC) with programmable acceleration capability, such as field programmable gate array (FPGA)-based smart NIC.

The framework for X86-based vBNG acceleration with PAC is shown in Figure 6-1.

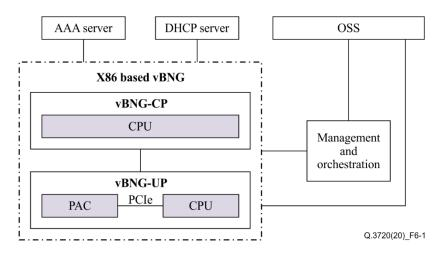


Figure 6-1 – Framework for X86-based vBNG acceleration with PAC

#### 7 Working modes for vBNG acceleration with programmable acceleration card

There are two working modes for vBNG acceleration with programmable acceleration card, including in-line mode and fast-path mode. For in-line mode, all packets have to go through the vBNG functions on both the PAC and the CPU simultaneously processed in a pipeline. For fast-path mode, all signalling packets are passed by the PAC to the CPU for processing and further establishing of the forwarding table in the PAC. Then, after the forwarding table is established in the PAC for a user session, data packets for this user session will be only processed in the PAC and bypass the CPU. The major difference between the two working modes are illustrated in Figure 7-1.

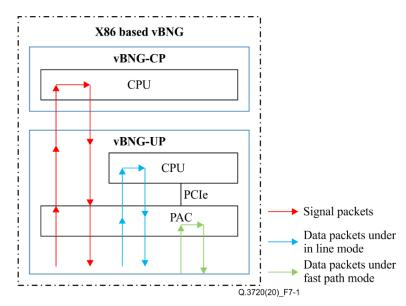


Figure 7-1 – Illustration of packet flow paths for two working modes

#### 8 Procedures for vBNG acceleration with programmable acceleration card

#### 8.1 Procedures for processing signalling packets

Figure 8-1 depicts the procedure for processing signalling packets.

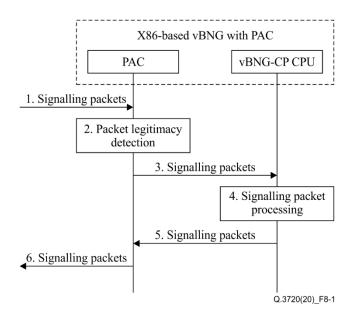


Figure 8-1 – Procedure for processing signalling packets

The main steps for processing signalling packets by X86-based vBNG with PAC include:

- 1) The signalling packets directly enter the PAC through the network port.
- 2) The PAC detects the legitimacy of the signalling packets through hardware detection.
- 3) The PAC delivers legal signalling packets to vBNG-CP CPU.
- 4) Once it receives the signalling packets, the CPU executes the most of the functions of vBNG for these signalling packets.
- 5) CPU sends the signalling packets to the PAC.
- 6) The PAC sends out the signalling packets through the network port.

#### 8.2 Procedures for processing data packets in in-line mode

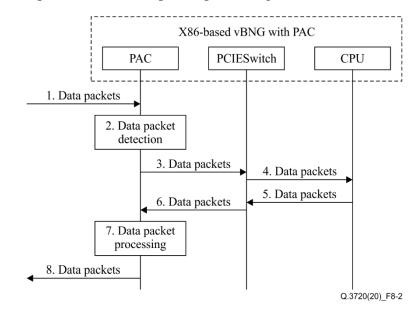


Figure 8-2 depicts the procedure for data packet processing in in-line mode.

Figure 8-2 – Procedure for processing data packets in in-line mode

The main steps for processing data packets by X86-based vBNG with PAC in in-line mode include:

- 1) The data packets directly enter into the PAC through the network port.
- 2) The PAC executes legitimacy detection for data packet.
- 3) The PAC delivers legal data packets to PCIESwitch.
- 4) The PCIES witch sends the data packets to the CPU through PCIe.
- 5) CPU forwards the data packets to the PCIESwitch.
- 6) The PCIES witch sends the data packets to the PAC.
- 7) The PAC completes some processing functions for the data packets.
- 8) The PAC sends out the data packets through the network port.

#### 8.3 Procedures for processing data packets in fast-path mode

Figure 8-3 depicts the procedure for processing data packets in fast-path mode.

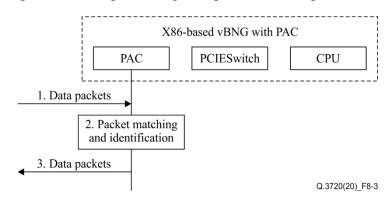


Figure 8-3 – Procedure for processing data packets in fast-path mode

The main steps for processing data packets by X86-based vBNG with PAC in fast-path mode include:

- 1) The data packets directly enter the PAC through the network port.
- 2) PAC matches these data packets by querying flow table and user table, and identifies the packets that need to be forwarded.
- 3) After matching and identifying, the PAC forwards the data packets through the network port.

# Appendix I

## Deployment models of vBNG with PAC

(This appendix does not form an integral part of this Recommendation.)

The deployment models of X86-based vBNG with PAC include centralized and distributed models. The centralized and distributed deployment models of vBNG with PAC are illustrated in Figure I.1 and Figure I.2 respectively.

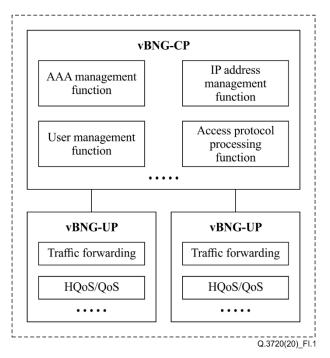


Figure I.1 –Centralized deployment of vBNG with PAC

In centralized deployment, the vBNG-CP and vBNG-UPs are co-located. The vBNG-CP can be deployed by X86-based servers, and execute control functions such as AAA management function, IP address management function, user management function, access protocol processing function, etc. The vBNG-UPs can be deployed by X86-based servers with PAC, and large traffic service can be offloaded to PAC to ensure forwarding capability and QoS capability. For delay-insensitive services, the vBNG-CP and vBNG-UPs are usually co-located in a central data centre.

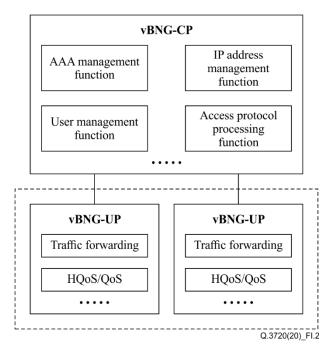


Figure I.2 – Distributed deployment of vBNG with PAC

In distributed deployment, the vBNG-CP and vBNG-UP are not co-located. The vBNG-CP interacts with the geographically separated vBNG-UPs and processes the control signals aggregated from multiple vBNG-UPs. Each geographically separated vBNG-UP in the network could interact independently with the vBNG-CP, receives the management policies and executes the corresponding packet forwarding. For delay-sensitive services, the vBNG-CP usually is located in a central data centre and vBNG-UPs are usually located in edge data centres.

# **Appendix II**

## **Evaluation of working modes for vBNG acceleration**

(This appendix does not form an integral part of this Recommendation.)

Using PAC to accelerate vBNG is one of the important means to solve the bottleneck of network functions virtualization infrastructure (NFVI) forwarding performance when QoS control is enabled, since PAC has the advantages of programmability and reusability. Working modes for vBNG with PAC have different influence on forwarding performance.

Fast-path mode has a shorter forwarding path of data packets than in-line mode, it can avoid PCIe bandwidth limitation, and greatly reduces CPU resource consumption. The evaluation of in-line mode and fast-path mode is given in Table II.1.

Evaluation item	In-line mode	Fast-path mode
Acceleration method	Throughput depends on CPU and data plane development kit (DPDK) performance (essentially software acceleration)	Throughput does not depend on CPU performance (essentially hardware acceleration)
Requirement for PCIe bandwidth	High (throughput is limited by PCIe bandwidth)	Low (throughput is not limited by PCIe bandwidth)
Packet loss rate	Difficult to achieve nearly 0	Nearly 0
Hardware cost	Need higher performance CPU	Reduce CPU consumption

#### Table II.1 – The evaluation of in-line mode and fast-path mode

# Bibliography

[b-ITU-T Q.3715] Recommendation ITU-T Q.3715 (2017), Signalling requirements for dynamic bandwidth adjustment on demand on broadband network gateway implemented by software defined networking technologies.

### SERIES OF ITU-T RECOMMENDATIONS

Series A	Organization of the work of ITU-T
Series D	Tariff and accounting principles and international telecommunication/ICT economic and policy issues
Series E	Overall network operation, telephone service, service operation and human factors
Series F	Non-telephone telecommunication services
Series G	Transmission systems and media, digital systems and networks
Series H	Audiovisual and multimedia systems
Series I	Integrated services digital network
Series J	Cable networks and transmission of television, sound programme and other multimedia signals
Series K	Protection against interference
Series L	Environment and ICTs, climate change, e-waste, energy efficiency; construction, installation and protection of cables and other elements of outside plant
Series M	Telecommunication management, including TMN and network maintenance
Series N	Maintenance: international sound programme and television transmission circuits
Series O	Specifications of measuring equipment
Series P	Telephone transmission quality, telephone installations, local line networks
Series Q	Switching and signalling, and associated measurements and tests
Series R	Telegraph transmission
Series S	Telegraph services terminal equipment
Series T	Terminals for telematic services
Series U	Telegraph switching
Series V	Data communication over the telephone network
Series X	Data networks, open system communications and security
Series Y	Global information infrastructure, Internet protocol aspects, next-generation networks, Internet of Things and smart cities
Series Z	Languages and general software aspects for telecommunication systems