ITU-T

M.3340

TELECOMMUNICATION STANDARDIZATION SECTOR OF ITU (02/2008)

SERIES M: TELECOMMUNICATION MANAGEMENT, INCLUDING TMN AND NETWORK MAINTENANCE

Telecommunications management network

Framework for NGN service assurance management across the business to business and customer to business interfaces

Recommendation ITU-T M.3340



ITU-T M-SERIES RECOMMENDATIONS

TELECOMMUNICATION MANAGEMENT, INCLUDING TMN AND NETWORK MAINTENANCE

| Introduction and general principles of maintenance and maintenance organization | M.10-M.299 |
|---|---------------|
| International transmission systems | M.300-M.559 |
| International telephone circuits | M.560-M.759 |
| Common channel signalling systems | M.760-M.799 |
| International telegraph systems and phototelegraph transmission | M.800-M.899 |
| International leased group and supergroup links | M.900-M.999 |
| International leased circuits | M.1000-M.109 |
| Mobile telecommunication systems and services | M.1100-M.119 |
| International public telephone network | M.1200-M.129 |
| International data transmission systems | M.1300-M.1399 |
| Designations and information exchange | M.1400-M.199 |
| International transport network | M.2000-M.299 |
| Telecommunications management network | M.3000-M.359 |
| Integrated services digital networks | M.3600-M.3999 |
| Common channel signalling systems | M.4000-M.4999 |

 $For {\it further details, please refer to the list of Recommendation ITU-Ts.}$

Recommendation ITU-T M.3340

| Framework | for NGN | service | assurance | managem | ent across | the business |
|-----------|-----------|-----------|-------------|------------|------------|--------------|
| | to busine | ess and o | customer to | o business | interfaces | |

Summary

Recommendation ITU-T M.3340 contains the business to business/customer to business (B2B/C2B) interface framework for NGN service assurance management in the NGN management view. The framework of the interface across several administrative domains in the NGN service supply chain is provided. The interface framework is provided using the telecommunications management network (TMN) interface specification methodology described in Recommendation ITU-T M.3020, the NGN management architecture described in Recommendation ITU-T M.3060/Y.2401, the public B2B business operations map described in Recommendation ITU-T M.3050 Supplement 2.

Source

Recommendation ITU-T M.3340 was approved on 6 February 2008 by ITU-T Study Group 4 (2005-2008) under Recommendation ITU-T A.8 procedure.

Keywords

Appointment management, B2B/C2B, NGN, service, service assurance management, service customer, service provider, SLA, test, trouble administration.

FOREWORD

The International Telecommunication Union (ITU) is the United Nations specialized agency in the field of telecommunications, information and communication technologies (ICTs). The ITU Telecommunication Standardization Sector (ITU-T) is a permanent organ of ITU. ITU-T is responsible for studying technical, operating and tariff questions and issuing Recommendations on them with a view to standardizing telecommunications on a worldwide basis.

The World Telecommunication Standardization Assembly (WTSA), which meets every four years, establishes the topics for study by the ITU-T study groups which, in turn, produce Recommendations on these topics.

The approval of Recommendation ITU-Ts is covered by the procedure laid down in WTSA Resolution 1.

In some areas of information technology which fall within ITU-T's purview, the necessary standards are prepared on a collaborative basis with ISO and IEC.

NOTE

In this Recommendation, the expression "Administration" is used for conciseness to indicate both a telecommunication administration and a recognized operating agency.

Compliance with this Recommendation is voluntary. However, the Recommendation may contain certain mandatory provisions (to ensure e.g. interoperability or applicability) and compliance with the Recommendation is achieved when all of these mandatory provisions are met. The words "shall" or some other obligatory language such as "must" and the negative equivalents are used to express requirements. The use of such words does not suggest that compliance with the Recommendation is required of any party.

INTELLECTUAL PROPERTY RIGHTS

ITU draws attention to the possibility that the practice or implementation of this Recommendation may involve the use of a claimed Intellectual Property Right. ITU takes no position concerning the evidence, validity or applicability of claimed Intellectual Property Rights, whether asserted by ITU members or others outside of the Recommendation development process.

As of the date of approval of this Recommendation, ITU had not received notice of intellectual property, protected by patents, which may be required to implement this Recommendation. However, implementers are cautioned that this may not represent the latest information and are therefore strongly urged to consult the TSB patent database at http://www.itu.int/ITU-T/ipr/.

© ITU 2008

All rights reserved. No part of this publication may be reproduced, by any means whatsoever, without the prior written permission of ITU.

CONTENTS

| | | | Page |
|-------|-----------|--|------|
| 1 | Scope | > | 1 |
| 2 | Refer | ences | 1 |
| 3 | Defin | itions | 1 |
| | 3.1 | Terms defined elsewhere | 1 |
| | 3.2 | Terms defined in this Recommendation | 3 |
| 4 | Abbre | eviations | 3 |
| 5 | Conve | entions | 4 |
| 6 | Conce | epts and background | 4 |
| | 6.1 | NGN service assurance overview | 4 |
| | 6.2 | Reference model in the NGN environment | 5 |
| | 6.3 | Business context of B2B/C2B interface | 6 |
| 7 | Funct | ion framework | 6 |
| | 7.1 | Trouble administration | 7 |
| | 7.2 | Testing Management | 8 |
| | 7.3 | Appointment management | 9 |
| | 7.4 | SLA/QoS management | 10 |
| App | endix I – | - A scenario example | 13 |
| | I.1 | Scenario Description | 13 |
| | I.2 | Example of trouble administration process flow | 14 |
| Bibli | iography | 7 | 17 |

Introduction

This Recommendation contains the B2B/C2B interface framework for NGN service assurance management. The framework of the interface across several administrative domains in the NGN service supply chain is provided.

In a NGN service supply chain, the service customer, the service provider, and the network operator interwork with each other for service provisioning, service assurance, and service billing. Service management information is exchanged across interfaces which may be client-to-service-provider or service-provider-to-service-provider interfaces and may involve inter-jurisdictional communications. The scope of this Recommendation provides an interface framework for NGN service assurance management across several administrative domains.

Recommendation ITU-T M.3340

Framework for NGN service assurance management across the business to business and customer to business interfaces

1 Scope

This Recommendation contains the B2B/C2B interface framework for NGN service assurance management. The framework of interface across several administrative domains in the service supply chain is provided. It assumes a multi-service provider environment and is aimed at service assurance management high-level functional framework across B2B/C2B interface.

2 References

The following ITU-T Recommendations and other references contain provisions which, through reference in this text, constitute provisions of this Recommendation. At the time of publication, the editions indicated were valid. All Recommendations and other references are subject to revision; users of this Recommendation are therefore encouraged to investigate the possibility of applying the most recent edition of the Recommendations and other references listed below. A list of the currently valid ITU-T Recommendations is regularly published. The reference to a document within this Recommendation does not give it, as a stand-alone document, the status of a Recommendation.

[ITU-T M.3060] Recommendation ITU-T M.3060/Y.2401 (2006), *Principles for the Management of Next Generation Networks*.

3 Definitions

3.1 Terms defined elsewhere

This Recommendation uses the following terms defined elsewhere:

- **3.1.1 administrative domain** [b-ITU-T G.805]: For the purposes of this Recommendation, an administrative domain represents the extent of resources which belong to a single player such as a network operator, a service provider or an end-user. Administrative domains of different players do not overlap amongst themselves.
- **3.1.2 B2B/C2B interface** [ITU-T M.3060]: Synonymous to X interface.
- **3.1.3 end-user** [b-ITU-T M.3050.1]: The end user is the actual user of the products or services offered by the enterprise. The end user consumes the product or service.

NOTE – The end-user may not be the entity that actually pays or has responsibility for payment of the bill.

- **3.1.4 function block** [b-ITU-T M.3010]: The smallest (deployable) unit of TMN management functionality that is subject to standardization.
- **3.1.5 interface** [b-ITU-T M.3010]: An architectural concept that provides interconnection between physical blocks at reference points.
- **3.1.6** management function [b-ITU-T M.3010]: The smallest part of a management service as perceived by the user of the service.
- **3.1.7 managed object referring to test** [b-ITU-T X.745]: A managed object which is used to refer to the functionalities that are being tested.
- **3.1.8** management service [b-ITU-T M.3010]: A management service is an offering fulfilling specific telecommunications management needs.

- **3.1.9** measurement point [b-ITU-T M.3341]: The physical or logical point at which measurements can be made and to which the data obtained is related, e.g., a measurement point in a network or a step in the business process dependant upon the service life cycle.
- **3.1.10 network operator** [b-ITU-T M.3343]: An organization that operates a NGN transport stratum. A network operator may offer both transport stratum and service stratum. A NGN network operator may or may not provide NGN service stratum services.
- **3.1.11 next generation network (NGN)** [b-ITU-T Y.2001]: A packet-based network able to provide telecommunication services and able to make use of multiple broadband, QoS-enabled transport technologies and in which service-related functions are independent from underlying transport-related technologies. It enables unfettered access for users to networks and to competing service providers and/or services of their choice. It supports generalized mobility which will allow consistent and ubiquitous provision of services to users.
- **3.1.12 observation** [b-ITU-T M.3341]: An observation is used by the service customer to monitor the QoS of the telecommunication service provided to the SC by the SP. An observation is associated with exactly two measurement points.
- **3.1.13 operations system (OS)** [b-ITU-T M.3010]: A physical block which performs operations systems functions (OSFs).
- **3.1.14 operations systems function (OSF)** [b-ITU-T M.3010]: A function block that processes information related to the telecommunications management for the purpose of monitoring/coordinating and/or controlling telecommunication functions including management functions (i.e., the TMN itself).
- **3.1.15 partner** [b-ITU-T M.3050.1]: A partner has a stronger profit and risk-sharing component in their business agreement with the enterprise, than a supplier would have. A partner generally is more visible to the enterprise's customer than a supplier would be. A partner might be part of an alliance, a joint service offering, etc.
- **3.1.16 service customer** [b-ITU-T M.3050.1]: The entity which buys products and services from the Enterprise or receives free offers or services. A customer may be a person or a business. [b-ITU-T M.3050.1] defines this term simply as "customer".
- **3.1.17 service provider** [b-ITU-T M.3208.1]: A general reference to an entity who provides telecommunications services to Customers and other users either on a tariff or contract basis. A SP may or may not operate a network. A SP may or may not be a Customer of another SP.
- **3.1.18 test conductor** [b-ITU-T X.745]: A manager that issues test operations.
- **3.1.19 test execution** [b-ITU-T X.745]: That phase of a test during which the test outcome is being determined.
- **3.1.20 test invocation** [b-ITU-T X.745]: A specific instance of test, from the time of initiation to termination.
- **3.1.21 test object** [b-ITU-T X.745]: A managed object that exists only for a controlled test invocation and which has attributes, operations and notifications that pertain to that instance of test.
- **3.1.22 test performer** [b-ITU-T X.745]: An agent which receives test operations.
- **3.1.23 trouble administration** [b-ITU-T M.3343]: Trouble administration consists of a set of functions that enable troubles to be reported, tracked, and maintained.
- **3.1.24 trouble resolution** [b-ITU-T M.3343]: It is the process of diagnosis and repair action required to clear a trouble. It includes the process of assigning specific work items or overall responsibility for clearing and closing the trouble report.

3.1.25 X interface [b-ITU-T M.3010]: An interface applied at x reference points.

NOTE – SP and SC used in this Recommendation mean SP role and SC role.

3.2 Terms defined in this Recommendation

This Recommendation defines the following terms:

- **3.2.1 appointment management**: Appointment management consists of a set of functions that enable a mutual acceptable appointment time to be established between the SP and SC.
- **3.2.2 service assurance**: Service assurance in this Recommendation consists of all the activities that are needed to monitor and maintain service quality across B2B/C2B interface. It covers trouble administration, testing management, QoS/service level agreement management and appointment management.
- **3.2.3 service user**: The end user of the service. The service user may or may not have a contractual relationship with the service provider, but other entities, e.g., corporate telecommunications department, may actually maintain the contractual relationship with the SP.

4 Abbreviations

This Recommendation uses the following abbreviations and acronyms:

B2B Business to Business

BOM Business Operations Map

C2B Customer to Business

EpMF Enterprise Management Function

eTOM enhanced Telecom Operations Map

KPI Key Performance Indicator

MORT Managed Object Referring to Test

MP Measurement Point

MPCMF Market, Product and Customer Management Function

NGN Next Generation Network

NO Network Operator

Ob Observation

OSF Operations Systems Function

PM Performance Measurement

QoS Quality of Service

SC Service Customer

SEF Service Element Function

SEMF Service Element Management Function

SLA Service Level Agreement

SM Service Management

SMF Service Management Function

SNMF Service Network Management Function

SP Service Provider

SPRMF Supplier/Partner Relationship Management Function

SRMF Service Resource Management Function

TEF Transport Element Function

TEMF Transport Element Management Function
TMN Telecommunications Management Network

TNMF Transport Network Management Function

TO Test Object

TRMF Transport Resource Management Function

5 Conventions

None.

6 Concepts and background

6.1 NGN service assurance overview

From the business process point of view described in [b-ITU-T M.3050.x], service assurance is a vertical end-to-end process grouping which is responsible for the execution of proactive and reactive maintenance activities to ensure that services provided to customers are continuously available and meet the requirements of SLA or QoS performance levels.

The service assurance end-to-end process grouping is supported by the horizontal functional process groupings.

Figure 1 shows the operations end-to-end process breakdown, where the dashed rectangle illustrates the level 2 processes related to service assurance.

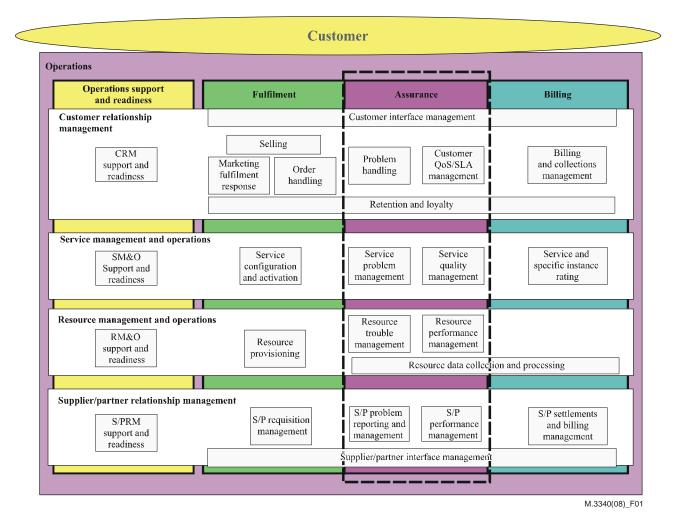


Figure 1 – Processes related to service assurance end-to-end process grouping

From the NGN management functional view point (see [ITU-T M.3060]), the management functions contained in the several logical management layer functions, including MPCMF, OSF, SPRMF cooperate together to support the service assurance.

The information related to service assurance is exchanged between the different administrative domains across B2B/C2B interface. Each of the administrative domains is considered to be an individual telecommunications management network (TMN). Each domain maintains its own management functions related to service assurance and has different physical implementation. The exchange of service assurance information and the interactions between these OSFs, MPCMFs or SPRMFs of the different administrative domains take place across the B2B/C2B interface.

6.2 Reference model in the NGN environment

Figure 2 illustrates the SP/SC/SU relationships in the NGG environment. The SP provides NGN services to support interactions between the SP and SC, and between the SP and SP/network operator. In the NGN supply chain, a SP can provide a telecommunication service to a customer by importing external transport resources from other entities acting as network operators or importing external service resources from other service providers.

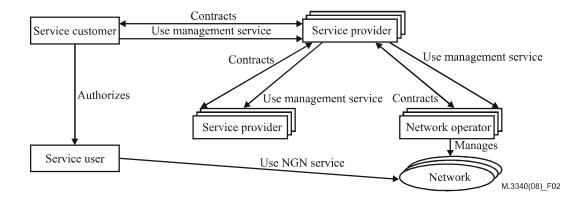


Figure 2 – SP/SC/SU roles in NGN management

6.3 Business context of B2B/C2B interface

There are two types of business context as to B2B/C2B interfaces. One is that the customer role is taken by an end-user entity. The other is that the customer role is taken by another service provider organization in the overall supply chain.

In the first business context, for end-user organization, in order to communicate with the service provider across B2B/C2B interface, it must support the management functions related to service assurance in its own management domain.

In the second business context, it is possible that a service provider provides a NGN service to an end-user with the cooperation of other service providers or transport providers. In this case, the service assurance information needs to be exchanged between the SP and other SPs or transport providers. The SP providing the telecommunication services to the end-user acts as a customer role, while the other SPs or transport providers act as provider role. The B2B/C2B interface in this Recommendation is used to convey the service assurance information between SPRMF of other SPs or transport providers (acting as provider role) and MPCMF of the SP (acting as customer role). In the NGN supply chain, the customer and service provider roles may change depending on the circumstances. However, in any particular situation, one entity will be the customer role, while the other will be the provider role.

7 Function framework

Figure 3 illustrates the management functions needed to be implemented across B2B/C2B interface. These functions are organized into four groups: trouble administration, testing management, SLA/QoS management and appointment management. All the functions are required to support the NGN service assurance.

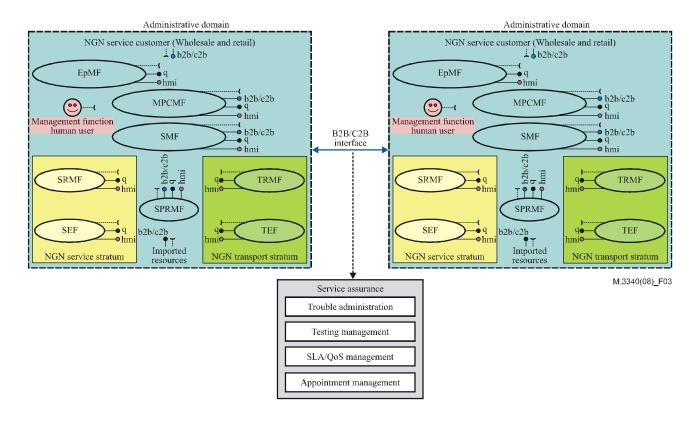


Figure 3 – High level of B2B/C2B interface function framework

7.1 Trouble administration

Trouble administration consists of a set of functions across the B2B/C2B interface that enable troubles to be reported, tracked, and maintained. This may be carried out after the SC has carried out an initial diagnosis using the testing management B2B/C2B interface. It comprises a number of transactions based on [b-ITU-T M.3343]:

Creation of trouble report

The B2B/C2B interface should support the request of the creation of trouble report from a SC. When the SC needs to initiate a request that a trouble report be created on the service provider side, the SC can send a request across the B2B/C2B interface.

After a trouble report is created, either initiated by the SC or by the SP, the SP should inform the SC of the creation.

Tracking of trouble report

The SC shall be able to track the progress of a trouble report until its resolution by requesting the trouble report state/status at any time from the SP.

The state/status of the trouble repair activity should be updated as the SP's trouble resolution progresses, and the SC should be notified of all changes.

Modification of trouble report

When a trouble report is in open and active state, the SC should be able to update the trouble report with new information (e.g., additional trouble-related information, contact change, etc.) across the B2B/C2B interface.

When any attribute value is modified, the SP should inform the SC about the modification.

Grouping of trouble reports

Both the SC and SP should be able to group trouble reports together.

The SC can group trouble reports together, e.g., to indicate a common problem.

After some trouble reports are grouped together, the SP should inform the SC about the grouping of the trouble reports.

Clearance of trouble report

When the SP has deemed a trouble report to be cleared, it initiates a request for the verification of the clearance of trouble report to the SC.

The SC should be allowed to verify if the trouble report is cleared prior to the closure of the trouble report by the SP.

Cancellation of trouble report

The SC should be able to request the cancellation of a trouble report and to indicate in the trouble report the person making the request.

Closure of trouble report

The SP should notify the SC about the closure of the trouble report. The outage duration should then be added to the trouble report at the time of closure.

Retrieval of trouble report information

The SC should be able to retrieve a complete description of a specific set of trouble reports based on an *ad hoc* filter definition or a distinct trouble report based on trouble report ID.

Retrieval of trouble report history

It should be possible for the SC to retrieve the trouble report history across the B2B/C2B interface.

Deletion of trouble report

The SC should be able to receive an indication when an instance of a trouble report is deleted locally by the service provider.

7.2 Testing Management

Testing management is concerned with the B2B/C2B processes requesting diagnostic tests between the SC and SP. It comprises a number of transactions based on [b-ITU-T X.745]:

Test initiation

The test conductor (acted by the SP or SC) can initiate the test(s) to the test performer (acted by the SC or SP) and can specify the test input information, e.g., the identification of MORT(s), test category specific input information, a timeout period, the identity of one or more associated objects, a test session identifier, etc.

A test can be uncontrolled or controlled. An uncontrolled test is one which is not subject to monitoring or control, and the test results are provided in one or more replies to the test request. A controlled test is one for which one or more test objects and results of the controlled test are made available as attribute values of the TO(s) and/or are returned via notifications issued by the TO(s).

Test scheduling

The test conductor may provide a time window in which it would like a TO to execute. If the test performer can schedule TO execution within this time window, it will return a successful confirmation and may provide an actual (or expected) start and stop time for the TO. The test performer may report any changes in the actual start and stop times. If the actual stop time becomes greater than the requested stop time or the actual start time is prior to the requested start time, the TO shall cease execution (if executing) and emit a scheduling conflict notification.

Test suspension/resumption

Only a controlled test may be suspended or resumed by a test suspend/resume request directed to the object which received the test request.

In the response to the suspend/resume request, the list of all test invocations that have been suspended/resumed as a result of this request shall be returned.

Test cancellation

A controlled test may be terminated by a test terminate request. In the response to the termination request, the list of all test invocations that have been terminated as a result of this request shall be returned.

Test results reporting

For uncontrolled tests, the results of the test are reported in one or more confirmations to the test request from the test performer. The final confirmation indicates that the test was completed and shall contain the test outcome parameter.

For controlled tests, the results may be requested of the TO by the test conductor, or the results may be emitted as notifications.

7.3 Appointment management

Appointment management covers appointment processes for managing the establishment of mutual acceptable appointment time slots between the SP and SC. Appointment is needed for handling visits to shared facilities or customer facilities to rectify equipment faults, for example, to access customer premises, locked engineering or other facilities, or for joint testing between two enterprises. It includes:

Appointment scheduling

The appointment scheduling is a process prior to the appointment confirmation process. The negotiation procedure in the scheduling process between the SP and SC is iterative.

The SC shall be able to schedule an appointment for the SP to gain access to the SC's premises, e.g., to install equipment, or where the results of service tests/diagnostics indicate that a site visit is required. The SP may be able to offer the SC the convenient time slots for carrying out activities at the SC's premises. The SC may be able to offer convenient time slots for the SP to visit the SC's premises.

The SC shall be able to accept or decline the time slots offered by the SP. The SP shall offer available time slot(s) within the SLA time-scale for the service. The SC should be able to offer the available access times from the SC's point of view for each specified location by request.

When the SC offers less time than is actually required for the SP to perform the activity, the SP must, in that case, be able to negotiate additional time slot(s) from the SC in order to perform the activity. In this situation, the SP may offer time slots which the SC may select or the SP may request additional time slots from the SC, which the SP will select, and the SC will confirm.

Appointment confirmation

Confirmation of the appointment slot(s) agreement/reservation by the SC shall form a bilateral agreement.

If the appointments/access times offered by the SC do not enable the SP to fulfil its contractual obligations, the SP shall be able to reject the appointments. The reason for the rejection must be recorded as being caused by the SC.

If the appointment is denied by the SC, the SP shall be able to request another appointment time slot until the appointment is mutually accepted.

Appointment change

Prior to the appointment time, and subject to the terms specified in the contract, the SP or SC can modify the information related to the appointment, e.g., additional information, contact change, etc. This information may be attributes of the appointment derived from the order or trouble ticket which is made available to the SP field engineer.

Prior to an appointment time, and subject to the terms specified in the contract, the SP or SC may request to reschedule an agreed appointment (time, location). The reason why the SP or SC reschedules the appointment shall be given.

Either the SP or the SC shall be able to accept or decline the appointment change request. If the change request is denied, the SP or SC shall reschedule the appointment until the appointment is mutually agreed.

Appointment cancellation

Prior to the appointment time, and subject to the terms specified in the contract, the SP or the SC may request the cancellation of an agreed appointment. The reason why the SP or SC cancels the appointment shall be given.

On receipt of the appointment cancellation request, the receiving party shall acknowledge and accept or reject the request. The SP or the SC, accepting the cancellation, shall provide a tracking mechanism to assure against repudiation, and non-repudiation.

Appointment report

The SP or SC may be able to notify each other of the failures to keep an appointment.

The SP may, at its option, periodically provide an appointment report to the SC.

The SP shall provide, at the request of the SC, a report of the activities performed by the SP at the SC's location(s) as specified in the SLA.

Appointment information retrieval

The SC shall be able to query a complete description of a specific set of his current or historical appointments. The period of the retention of these records, by the SP, shall be subject to the SLA or a regulatory statute.

The filters to be applied to the information can be any relevant parameter exchanged as part of the interaction operations during scheduling an appointment, confirming an appointment, updating or modifying an appointment, and cancelling an appointment.

The SC shall be able to obtain detailed tracking information about the status transitions of an appointment (including timestamps).

7.4 SLA/QoS management

SLA/QoS management covers the SLAs that describe the product or service that is provided and their risks of non compliance in the processes providing or repairing an instance of service, which is sometimes referred to as key performance indicators (KPI). National regulators often require reports on KPIs. It comprises a number of transactions based on [b-ITU-T M.3341]:

Request PM data (current or history)/Request SLA/KPI report

The SC issues a spontaneous request to the SP for a current or historical PM data information on a given Ob or set of Obs.

Retrieve MPs

The SC queries the SP to find out what MPs are being provided corresponding to the telecommunication service that is being provided to the SC. The SC may also query the detailed attribute values associated with a specific MP.

Retrieve Obs

The SC queries the SP to find out what Obs currently exist corresponding to the telecommunication service that is being provided to the SC. The SC may also query the detailed attribute values associated with a specific Ob.

- Configure Ob

The SC may create a new Ob or delete an existing Ob. In order to account for the case where the SC may want to cancel the creation of a new Ob, it is suggested that Obs be created in a "suspended" state, i.e., the Ob object gets created but does not perform any functionality until the SC performs the "resume PM data collection" function.

Therefore, if the SC decides that the Ob creation should have been cancelled, the SC may simply delete this Ob object while it is in the "suspended" state, which in effect "cancels" the original creation request.

Assign PM data collection interval

The SC instructs the SP about the duration of the PM data collection interval for a given Ob or set of Obs. This information (i.e., the duration of the PM data collection interval) may also be queried from the SP by the SC.

- Suspend/Resume PM data collection

The SC instructs the SP to suspend/resume the performance monitoring data collection activity for a given Ob or set of Obs.

Reset PM data

The SC instructs the SP to reset the performance monitoring counters for a given Ob or set of Obs.

Assign PM history duration

The SC instructs the SP to establish the duration to maintain a specific record of PM historical data. This information (i.e., the duration to maintain a specific record of PM historical data) may also be queried from the SP by the SC.

Assign PM threshold (including severity)/Set SLA threshold

The SC instructs the SP to establish the threshold criteria for PM data of a given Ob or set of Obs. Each threshold setting consists of the attribute identifier of the PM parameter, the threshold value and (optionally) the severity of the threshold-exceeding event. This information (i.e., the threshold criteria for PM data) may also be queried from the SP by the SC.

- Report PM threshold violation/notify SLA violation

The SP informs the SC of a PM parameter threshold violation having occurred in a specific Ob, or a SLA violation having occurred in a specific service.

Report MP configuration changes

If the SP makes a change to the MPs provided to the SC, then the SP would send a report to the SC to inform him of such a change. The reported change could be the addition of a new MP, the deletion of an existing MP, or a change in the PM parameters that can be monitored from the MP.

- Report SP suspension of PM data collection

In unusual circumstances (e.g., SP PM data collection system failure), it may be necessary for the SP to suspend PM data collection corresponding to an Ob that the SC has established without obtaining permission from the SC to do so. If the SP suspends PM data collection, then the SP would send a report to the SC to inform him of this event.

- Notify Jeopardy Status
 The SP informs the SC Jeopardy Status of a SLA before the SLA violation occurs.
- Notify Jeopardy Cleared
 The SP informs the SC Jeopardy Cleared if QoS resumes normal level.

Appendix I

A scenario example

(This appendix does not form an integral part of this Recommendation)

I.1 Scenario Description

This informative appendix gives a sample scenario to explain how to support the NGN service assurance management process across several administrative domains in the NGN value-chain.

This scenario describes an end-to-end NGN service trouble resolution process in a multi-service provider environment. It involves three actors: the customer, the SP and the NGN transport provider. The SP provides a NGN service to the customer with the cooperation of the NGN transport provider. The customer acts as SC role to the SP. The SP acts as SP role to the customer to which he supplies NGN services, and acts as SC role to the NGN transport provider from which he gets NGN transport stratum services. The NGN transport provider acts as SP role to the SP.

Figure I.1 illustrates the NGN management function blocks that can be contained in each administrative domain.

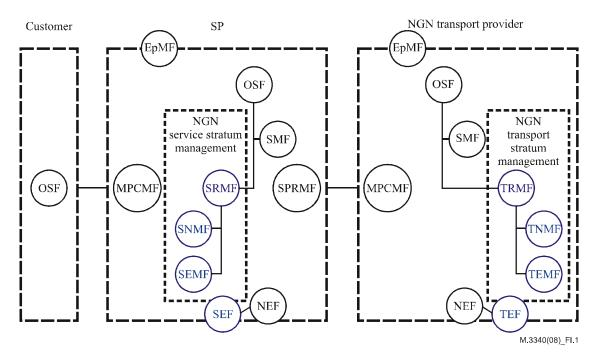


Figure I.1 – Example NGN management function blocks in each administrative domain

The administrative domain of the customer may contain some management functions that can administer and monitor the customer's facilities and can interact with the SP across C2B interface. The administrative domain of the SP may contain EpMF, MPCMF, OSF which is decomposed to SMF and SRMF, NEF which is decomposed to SEF, SPRMF. The SP does not supply NGN transport stratum service. The administrative domain of the NGN transport provider may contain EpMF, MPCMF, OSF which is decomposed to SMF and TRMF, NEF which is decomposed to TEF.

The C2B interface in this Recommendation is used to convey service assurance information between the OSF in the customer administrative domain and MPCMF in the SP administrative domain. The B2B interface in this Recommendation is used to convey service assurance information between the SPRMF in the SP administrative domain and MPCMF in the transport provider administrative domain.

I.2 Example of trouble administration process flow

Figure I.2 shows a typical trouble administration process flow between the customer, the SP and the transport provider.

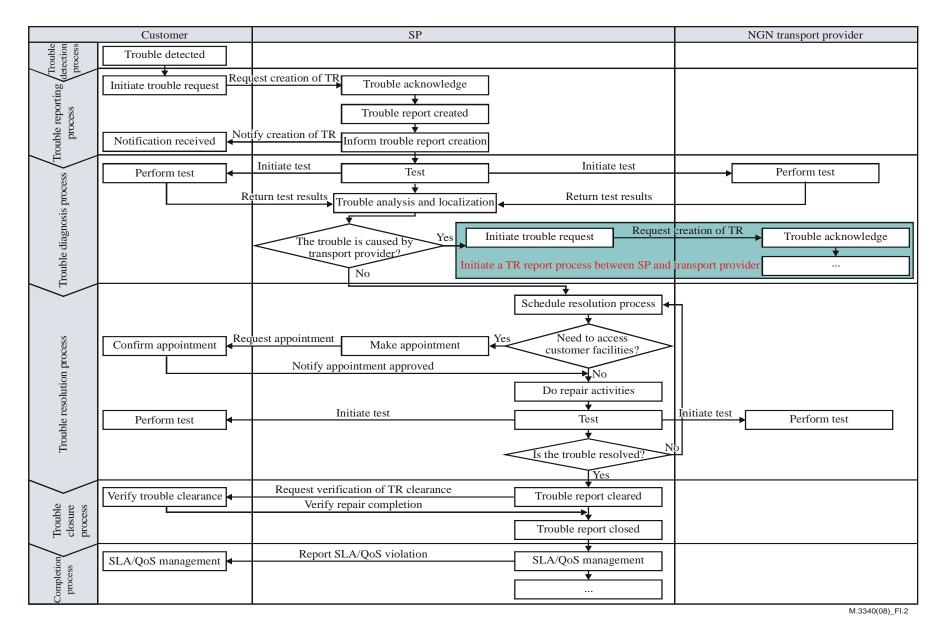


Figure I.2 – Trouble administration process flow example

NOTE – The process is not only part of an end-to-end service assurance process, but also operates at the end-to-end fulfilment process when trouble is detected during the new service provision process.

In general, trouble administration process may include the following sequential processes:

1) Trouble detection process

A trouble can be experienced by the customer or be detected by the management system located in the customer administrative domain.

The customer trouble detection process is a local matter for the customer. If the trouble is detected by the customer, he can decide if the TR needs to be sent to the SP.

2) Trouble reporting process

The customer can initiate, via a local process, a request that a trouble report on a resource or service be created by a service provider using the interoperable interface.

The SP can acknowledge or reject the trouble report, if the SP acknowledges the trouble report, he should be able to notify the customer about the creation of a trouble report.

3) Trouble diagnosis process

Trouble diagnosis process analyses and localizes the trouble, isolates the trouble to root cause, or refers the trouble.

During the trouble diagnosis process, the SP may initiate a test to help localize the trouble.

The trouble may be due to the transport stratum supplied by the transport provider. In this case, the SP can initiate a request of trouble report creation to the transport provider. This is a new trouble report process between the SP and the transport provider and the process is transparent to the customer. A new trouble report will be created during the trouble report process, which is different from the trouble report between the customer and the SP.

4) Trouble resolution process

Trouble resolution process makes a schedule for trouble restoration, makes an appointment for restoration, does the restoration, and tests after the restoration. It may be iterative until it is confirmed that the trouble is cleared by the test.

5) Trouble closure process

Trouble closure process can be initiated by the SP when the SP has deemed a trouble report to be cleared and initiates a request for the verification of the clearance of trouble report to the customer.

When a customer gets the trouble cleared information, he can initiate an end-to-end testing process for confirmation.

Trouble report is closed by the SP at the end.

Trouble closure process ends the lifecycle of the trouble report.

6) *Completion process*

The completion process notifies the relevant processes about the trouble report, including the SLA management, billing process, etc.

Bibliography

| [b-ITU-T G.805] | Recommendation ITU-T G.805 (2000), Generic functional architecture of transport networks. |
|--------------------------|--|
| [b-ITU-T M.3010] | Recommendation ITU-T M.3010 (2000), Principles for a telecommunications management network. |
| [b-ITU-T M.3020] | Recommendation ITU-T M.3020 (2007), Management interface specification methodology. |
| [b-ITU-T M.3050.x] | Recommendations ITU-T M.3050.x-series (2007), <i>Enhanced Telecom Operations Map (eTOM)</i> . |
| [b-ITU-T M.3050.4] | Recommendation ITU-T M.3050.4 (2007), Enhanced Telecom Operations Map (eTOM) – B2B integration: Using B2B inter-enterprise integration with the eTOM. |
| [b-ITU-T M.3208.1] | Recommendation ITU-T M.3208.1 (1997), TMN management services for dedicated and reconfigurable circuits network: Leased circuit services. |
| [b-ITU-T M.3341] | Recommendation ITU-T M.3341 (2003), Requirements for QoS/SLA management over the TMN X-interface for IP-based services. |
| [b-ITU-T M.3343] | Recommendation ITU-T M.3343 (2007), Requirements and analysis for NGN trouble administration across B2B and C2B interfaces. |
| [b-ITU-T M.3400] | Recommendation ITU-T M.3400 (2000), TMN management functions. |
| [b-ITU-T M-series Sup.2] | Supplement 2 to ITU-T M-series (2007), Supplement 2 to M.3050.x-series: Enhanced Telecom Operations Map (eTOM) – Public B2B Business Operations Map (BOM). |
| [b-ITU-T X.745] | Recommendation ITU-T X.745 (1993) ISO/IEC 10164-12:1994, Information technology – Open Systems Interconnection – Systems Management: Test management function. |
| [b-ITU-T Y.2001] | Recommendation ITU-T Y.2001 (2004), General overview of NGN. |

SERIES OF RECOMMENDATION ITU-TS

| Series A | Organization of the work of ITU-T |
|----------|---|
| Series D | General tariff principles |
| Series E | Overall network operation, telephone service, service operation and human factors |
| Series F | Non-telephone telecommunication services |
| Series G | Transmission systems and media, digital systems and networks |
| Series H | Audiovisual and multimedia systems |
| Series I | Integrated services digital network |
| Series J | Cable networks and transmission of television, sound programme and other multimedia signals |
| Series K | Protection against interference |
| Series L | Construction, installation and protection of cables and other elements of outside plant |
| Series M | Telecommunication management, including TMN and network maintenance |
| Series N | Maintenance: international sound programme and television transmission circuits |
| Series O | Specifications of measuring equipment |
| Series P | Telephone transmission quality, telephone installations, local line networks |
| Series Q | Switching and signalling |
| Series R | Telegraph transmission |
| Series S | Telegraph services terminal equipment |
| Series T | Terminals for telematic services |
| Series U | Telegraph switching |
| Series V | Data communication over the telephone network |
| Series X | Data networks, open system communications and security |
| Series Y | Global information infrastructure, Internet protocol aspects and next-generation networks |
| Series Z | Languages and general software aspects for telecommunication systems |
| | |