ITU-T

H.810

TELECOMMUNICATION STANDARDIZATION SECTOR OF ITU (11/2017)

SERIES H: AUDIOVISUAL AND MULTIMEDIA SYSTEMS

E-health multimedia services and applications – Personal health systems

Interoperability design guidelines for personal connected health systems: Introduction

Recommendation ITU-T H.810



## ITU-T H-SERIES RECOMMENDATIONS

## AUDIOVISUAL AND MULTIMEDIA SYSTEMS

CHARACTERISTICS OF VISUAL TELEPHONE SYSTEMS	H.100-H.199
INFRASTRUCTURE OF AUDIOVISUAL SERVICES	
General	H.200-H.219
Transmission multiplexing and synchronization	H.220–H.229
Systems aspects	H.230-H.239
Communication procedures	H.240–H.259
Coding of moving video	H.260–H.279
Related systems aspects	H.280–H.299
Systems and terminal equipment for audiovisual services	H.300–H.349
Directory services architecture for audiovisual and multimedia services	H.350–H.359
Quality of service architecture for audiovisual and multimedia services	H.360–H.369
Telepresence	H.420–H.429
Supplementary services for multimedia	H.450–H.499
MOBILITY AND COLLABORATION PROCEDURES	11.130 11.199
Overview of Mobility and Collaboration, definitions, protocols and procedures	H.500-H.509
Mobility for H-Series multimedia systems and services	H.510–H.519
Mobile multimedia collaboration applications and services	H.520–H.529
Security for mobile multimedia systems and services	H.530–H.539
Security for mobile multimedia collaboration applications and services	H.540–H.549
VEHICULAR GATEWAYS AND INTELLIGENT TRANSPORTATION SYSTEMS (ITS)	11.540 11.547
Architecture for vehicular gateways	H.550-H.559
Vehicular gateway interfaces	H.560–H.569
BROADBAND, TRIPLE-PLAY AND ADVANCED MULTIMEDIA SERVICES	11.500-11.507
Broadband multimedia services over VDSL	H.610-H.619
Advanced multimedia services and applications	H.620–H.629
Ubiquitous sensor network applications and Internet of Things	H.640–H.649
IPTV MULTIMEDIA SERVICES AND APPLICATIONS FOR IPTV	11.040 11.04)
General aspects	H.700-H.719
IPTV terminal devices	H.720–H.729
IPTV middleware	H.730–H.739
IPTV application event handling	H.740–H.749
IPTV metadata	H.750–H.759
IPTV multimedia application frameworks	H.760–H.769
IPTV service discovery up to consumption	H.770–H.779
Digital Signage	H.780–H.789
E-HEALTH MULTIMEDIA SERVICES AND APPLICATIONS	11.700-11.709
Personal health systems	H.810-H.819
Interoperability compliance testing of personal health systems (HRN, PAN, LAN, TAN and	H.820–H.859
WAN)	11.020-11.037
Multimedia e-health data exchange services	H.860-H.869
-	

 $For {\it further details, please refer to the list of ITU-T Recommendations.}$ 

## **Recommendation ITU-T H.810**

# Interoperability design guidelines for personal connected health systems: Introduction

#### **Summary**

The Continua Design Guidelines (CDG) defines a framework of underlying standards and criteria required to ensure the interoperability of devices and data used for personal connected health. It also contains design guidelines (DGs) that further clarify the underlying standards or specifications by reducing options or by adding a missing feature to improve interoperability. These guidelines focus on the following interfaces:

- Personal Health Devices (PHD) interface Interface between a Personal Health Device (PHD) and a Personal Health Gateway (PHG).
- Services interface Interface between a Personal Health Gateway (PHG) and the Health & Fitness Service (HFS).
- Healthcare Information System (HIS) interface Interface between the HFS and the Healthcare Information System (HIS).

The CDG is organized in eight parts that cover the following areas:

- ITU-T H.810 Interoperability design guidelines for personal connected health systems: Introduction (this design guidelines document)
- ITU-T H.811 Interoperability design guidelines for personal connected health systems: Personal Health Devices interface
- ITU-T H.812 Interoperability design guidelines for personal connected health systems: Services interface
- ITU-T H.812.1 Interoperability design guidelines for personal connected health systems: Services interface: Observation upload capability
- ITU-T H.812.2 Interoperability design guidelines for personal connected health systems: Services interface: Questionnaire capability
- ITU-T H.812.3 Interoperability design guidelines for personal connected health systems: Services interface: Capability exchange capability
- ITU-T H.812.4 Interoperability design guidelines for personal connected health systems: Services interface: Authenticated persistent session capability
- ITU-T H.813 Interoperability design guidelines for personal connected health systems: Healthcare Information System interface.

#### History

Edition	Recommendation	Approval	Study Group	Unique ID*
1.0	ITU-T H.810	2013-12-14	16	11.1002/1000/12067
2.0	ITU-T H.810	2015-11-29	16	11.1002/1000/12651
3.0	ITU-T H.810	2016-07-14	16	11.1002/1000/12911
4.0	ITU-T H.810 (V4)	2017-11-29	16	11.1002/1000/13413

## Keywords

CDG, continua design guidelines, healthcare information systems, personal connected health systems, personal health devices, services.

<sup>\*</sup> To access the Recommendation, type the URL http://handle.itu.int/ in the address field of your web browser, followed by the Recommendation's unique ID. For example, <a href="http://handle.itu.int/11.1002/1000/11830-en">http://handle.itu.int/11.1002/1000/11830-en</a>.

#### **FOREWORD**

The International Telecommunication Union (ITU) is the United Nations specialized agency in the field of telecommunications, information and communication technologies (ICTs). The ITU Telecommunication Standardization Sector (ITU-T) is a permanent organ of ITU. ITU-T is responsible for studying technical, operating and tariff questions and issuing Recommendations on them with a view to standardizing telecommunications on a worldwide basis.

The World Telecommunication Standardization Assembly (WTSA), which meets every four years, establishes the topics for study by the ITU-T study groups which, in turn, produce Recommendations on these topics.

The approval of ITU-T Recommendations is covered by the procedure laid down in WTSA Resolution 1.

In some areas of information technology which fall within ITU-T's purview, the necessary standards are prepared on a collaborative basis with ISO and IEC.

#### **NOTE**

In this Recommendation, the expression "Administration" is used for conciseness to indicate both a telecommunication administration and a recognized operating agency.

Compliance with this Recommendation is voluntary. However, the Recommendation may contain certain mandatory provisions (to ensure, e.g., interoperability or applicability) and compliance with the Recommendation is achieved when all of these mandatory provisions are met. The words "shall" or some other obligatory language such as "must" and the negative equivalents are used to express requirements. The use of such words does not suggest that compliance with the Recommendation is required of any party.

#### INTELLECTUAL PROPERTY RIGHTS

ITU draws attention to the possibility that the practice or implementation of this Recommendation may involve the use of a claimed Intellectual Property Right. ITU takes no position concerning the evidence, validity or applicability of claimed Intellectual Property Rights, whether asserted by ITU members or others outside of the Recommendation development process.

As of the date of approval of this Recommendation, ITU had not received notice of intellectual property, protected by patents, which may be required to implement this Recommendation. However, implementers are cautioned that this may not represent the latest information and are therefore strongly urged to consult the TSB patent database at <a href="http://www.itu.int/ITU-T/ipr/">http://www.itu.int/ITU-T/ipr/</a>.

## © ITU 2017

All rights reserved. No part of this publication may be reproduced, by any means whatsoever, without the prior written permission of ITU.

## **Table of Contents**

				Page
0				
	0.1	U	nization	
	0.2	Guide	eline releases and versioning	vi
	0.3		's new	
	0.4	White	e papers	vii
		0.4.1	Fundamentals of data exchange	
		0.4.2	Introduction to the Continua Design Guidelines	vii
		0.4.3	Implementation guidelines for cellular modems embedded into medical devices	vii
		0.4.4	Recommendations for USB PHDC device driver interoperability	vii
	0.5	Certif	fication programme	viii
1	Scop	e		1
2	Refer	rences		3
	2.1	Equiv	valent IEEE and ISO specifications	11
3	Defir	nitions	<u>.</u>	13
	3.1		s defined elsewhere	
	3.2		s defined in this Recommendation	
4	Abbr		and acronyms	
5				
5	5.1		erminology and conventions	
	5.1	5.1.1	DG compliance classifiers	
		5.1.2	DG font usage conventions	
		5.1.3	DG format	
6	Create		ew	
U	6.1		system architecture	
	0.1	6.1.1	Devices, components, applications and interfaces	
		6.1.2	Design guideline types	
		6.1.3	Reference capability classes and system topology	
		6.1.4	Reference, certified and logo-ed capability classes	
		6.1.5	Other views of the architecture	
		6.1.6	Compatibility	
		6.1.7	Quality of service strategy	
		6.1.8	End-to-end security	
		6.1.9	Overview of standards used across PHD-IF	
D:L1	iograph.		Overview of standards used across frild-in	
וטוע	iograpil'	y		

# **List of Tables**

Page
Table 0-1 – Documents conforming the CDGvi
Table 0-2 – Guideline releases and corresponding version numbersvi
Table 1-1 – Capability classes defined across the PHD-IF
Table 1-2 – Capability classes defined across the Services-IF
Table 1-3 – Capability classes defined across the HIS-IF
Table 2-1 – ISO equivalent specifications for IEEE 11073 Personal Health Device specifications . 11
Table 5-1 – Design guideline example
Table 6-1 – Actor roles
Table 6-2 – Reliability and latency
Table 6-3 – An overview of security technologies used in the design guidelines
Table 6-4 – An overview of standards used across PHD-IF
List of Figures
Page
Figure 0-1 – Continua E2E reference architecturev
Figure 6-1 – Device, component and application
Figure 6-2 – Interfaces between components
Figure 6-3 – Component implements API
Figure 6-4 – Component requires the implementation of an API
Figure 6-5 – Component implements a network interface
Figure 6-6 – Component requires implementation of a network interface
Figure 6-7 – Current focus of Continua design guidelines
Figure 6-8 – Definitions and graphical notation27
Figure 6-9 – Reference topology
Figure 6-10 – Context of architecture description [b-ISO/IEC IEEE 42010]29
Figure 6-11 – Conceptual model of an architecture description
Figure 6-12 – Use case diagram
Figure 6-12 – Use case diagram

## 0 Introduction

The Continua Design Guidelines (CDG) define a framework of underlying standards and criteria that are required to ensure the interoperability of components used for applications monitoring personal health and wellness. They also contain design guidelines (DGs) that further clarify the underlying standards or specifications by reducing options or by adding missing features to improve interoperability. These guidelines focus on the following interfaces:

- Personal Health Devices (PHD) interface Interface between a PHD and a Personal Health Gateway (PHG).
- Services interface Interface between a PHG and a Health & Fitness Service (HFS).
- Healthcare Information System (HIS) interface Interface between a HFS and a HIS.

Figure 0-1 highlights the above-mentioned interfaces in the Continua end-to-end (E2E) reference architecture.

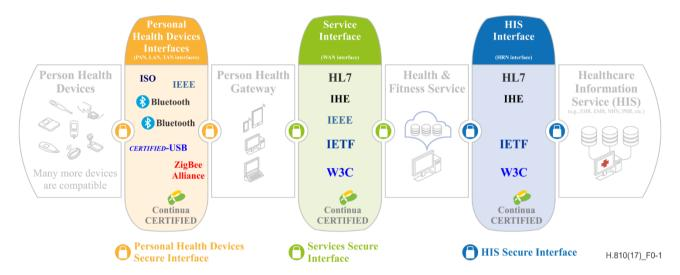


Figure 0-1 – Continua E2E reference architecture

The CDG are a product of the Personal Connected Health Alliance (PCHA), which is an international not-for-profit industry organization enabling end-to-end (E2E), plug-and-play connectivity of devices and services for personal health management and healthcare delivery.

The mission of the PCHA is "to facilitate the development and adoption of personal health solutions that foster independence and empower people to better manage their health and wellness from anywhere, at any time. Making health and wellness a convenient part of daily life through personal connected health technologies". For more information visit: <a href="www.pchalliance.org">www.pchalliance.org</a>.

In the DGs, references are made to specifications from Health Level 7 (HL7), Integrating the Healthcare Enterprise (IHE), ISO/IEEE, Bluetooth, ZigBee, Internet Engineering Task Force (IETF), World Wide Web Consortium (W3C), Organization for the Advancement of Structured Information Standards (OASIS) and Object Management Group (OMG).

There are two types of components, a client component (e.g., observation sender) and a service component (e.g., observation receiver). A device may implement one or more Continua certified client components, however it may also implement components not certified by Continua.

Rec. ITU-T H.810 (11/2017)

## 0.1 Organization

The CDG is comprised of a series of design guidelines, which taken as a whole represent a yearly release. Table 0-1 shows the different design guidelines included in this release.

 $\label{eq:conforming} \textbf{Table 0-1} - \textbf{Documents conforming the CDG}$ 

Document	Area covered
H.810	System Overview
H.811	Personal Health Devices (PHD) interface
H.812	Services interface
H.812.1	Observation Upload capability
H.812.2	Questionnaire capability
H.812.3	Capability Exchange capability
H.812.4	Authenticated Persistent Session (APS) capability
H.813	Healthcare Information System (HIS) interface

H.810 is organized in the following manner:

- Introduction and clauses 0 to 5: Introduction and terminology These clauses provide useful background information to help understand the structure of the CDG.
- Clause 6: System overview This clause explains the overall end-to-end architecture and scope of the design guidelines.

## 0.2 Guideline releases and versioning

As guidelines evolve over time, different versions are created. Table 0-2 shows the mapping of guidelines releases to version revisions.

Table 0-2 – Guideline releases and corresponding version numbers

Continua Design Guidelines	Also known as	Major version	Minor version
1.0		1	0
2010	1.5	1	5
2010 + Errata		1	6
2011	2.0, Adrenaline	2	0
2011 + Errata		2	1
2012	Catalyst	3	0
2012 + Errata		3	1
2014	Endorphin	4	0
2014 + Errata		4	1
2015	Genome	5	0
2016	Iris	6	0
2016 + Errata	Iris with architectural refresh	6	1
2017	Keratin	7	0

Subsequent to the initial version, the yearly release of the CDG includes maintenance updates and additional guidelines that cover new functionalities. Where applicable an Errata release may be published that implements all ratified bugs for the prior release.

#### 0.3 What's new

Compared to preceding versions of the CDG, the following changes were made to the content of this design guidelines document:

Across the Personal Health Devices interface (PHD-IF) the following updates have been introduced:

- Design guidelines for the glucose monitor PHD 11073-20601 device specialization.
- All CDG documents were updated with new architecture concepts and terminologies.
- Across the HIS interface, time stamping design guidelines have been updated for the observation upload capability.

## 0.4 White papers

This clause highlights white papers that have been published to facilitate understanding of these design guidelines and to address areas not directly covered by the CDG.

These white papers can be found here: <a href="http://www.pchalliance.org/resources">http://www.pchalliance.org/resources</a> and they are also listed in the bibliography.

Where relevant, additional links may be found in the appropriate clauses of the CDG.

## 0.4.1 Fundamentals of data exchange

The purpose of this white paper is to provide a basic description of the data that is being exchanged between sensors, gateways and end services, and the added value that Continua provides beyond the referenced standards to make implementations truly interoperable.

## 0.4.2 Introduction to the Continua Design Guidelines

The purpose of this white paper is to provide a high level overview of the Continua Design Guidelines. This white paper provides an introduction to each of the standards and specifications that were selected by its members to be part of the design guidelines and the rationale behind their selection.

## 0.4.3 Implementation guidelines for cellular modems embedded into medical devices

In order to aid members who wish to implement wireless connectivity directly into medical sensors by physically attaching a cellular module to the sensor, a white paper has been published to address device-specific recommendations.

Work has been carried out with leading operators, device vendors and cellular organizations such as Global System for Mobile Communications Alliance (GSMA) to provide an overview of mobile network-specific considerations that should be kept in mind when designing medical sensors with embedded modems, so that they are interoperable and optimized for use with cellular connectivity.

## 0.4.4 Recommendations for USB PHDC device driver interoperability

This white paper defines a position on USB PHDC driver interoperability pertaining to the CDG. Potential problems with interoperability related to Windows USB PHDC device drivers are evaluated and recommendations are made that developers of Personal Health Gateways (PHGs) using Universal Serial Bus (USB) transport can implement. Based on the analysis of these problems, recommendations for a strategy are discussed and the handling of generic Windows drivers based on WinUSB and LibUSB are provided. This white paper does not cover application level interoperability beyond the development of USB drivers.

## 0.5 Certification programme

A test and certification programme is designed and run by the Personal Connected Health Alliance (PCHA) to ensure that certified capabilities implemented by products conform to the standards and specifications defined in the design guidelines and underlying standards. Devices featuring the Continua logo indicate that a component implemented by a device has met the Continua conformance requirements as well as basic interoperability requirements with other CDG-compliant devices.

Devices passing this test and certification programme may use the Continua defined logo to indicate their compatibility. Details are provided in clause 6.1.4.

## **Recommendation ITU-T H.810**

# Interoperability design guidelines for personal connected health systems: Introduction

# 1 Scope

This version of the Continua Design Guidelines (CDG) includes guidelines for the Personal Health Devices interface (PHD-IF), the services interface known as the Services-IF and the Healthcare Information System interface (HIS-IF).

These guidelines for PHD-IF also include design guidelines on the use of a transport technology i.e., Near-Field Communication (NFC), USB, Bluetooth Basic Rrate (BR)/Enhanced Data Rate (EDR), Bluetooth Low Energy (LE) and ZigBee for a specific certified capability. An overview of the capability classes defined under each of these transport technologies is shown in Table 1-1.

Table 1-1 - Capability classes defined across the PHD-IF

	Transport				
Capability	USB	Bluetooth BR/EDR	Bluetooth LE	NFC	ZigBee
Pulse oximeter	Yes	Yes	Yes	Yes	Yes
Blood Pressure monitor	Yes	Yes	Yes	Yes	Yes
Thermometer	Yes	Yes	Yes	Yes	Yes
Weighing scales	Yes	Yes	Yes	Yes	Yes
Glucose meter	Yes	Yes	Yes	Yes	Yes
Cardiovascular and fitness activity monitor	Yes	Yes		Yes	Yes
Step counter	Yes	Yes		Yes	Yes
Strength fitness equipment	Yes	Yes		Yes	Yes
Activity hub	Yes	Yes		Yes	Yes
Adherence monitor	Yes	Yes		Yes	Yes
Peak expiratory flow monitor	Yes	Yes		Yes	Yes
Fall sensor	Yes	Yes		Yes	Yes
Motion sensor	Yes	Yes		Yes	Yes
Enuresis sensor	Yes	Yes		Yes	Yes
Contact closure sensor	Yes	Yes		Yes	Yes
Switch sensor	Yes	Yes		Yes	Yes
Dosage sensor	Yes	Yes		Yes	Yes
Water sensor	Yes	Yes		Yes	Yes
Smoke sensor	Yes	Yes		Yes	Yes
Property exit sensor	Yes	Yes		Yes	Yes
Temperature sensor	Yes	Yes		Yes	Yes
Usage sensor	Yes	Yes		Yes	Yes

Table 1-1 – Capability classes defined across the PHD-IF

	Transport				
Capability	USB	Bluetooth BR/EDR	Bluetooth LE	NFC	ZigBee
PERS sensor	Yes	Yes		Yes	Yes
CO sensor	Yes	Yes		Yes	Yes
Gas sensor	Yes	Yes		Yes	Yes
Heart-rate sensor	Yes	Yes	Yes	Yes	Yes
Basic 1-3 lead ECG sensor	Yes	Yes		Yes	Yes
Body composition analyser	Yes	Yes		Yes	Yes
INR meter	Yes	Yes		Yes	Yes
Sleep apnea breathing therapy equipment (SABTE)	Yes	Yes		Yes	Yes
Continous glucose monitor	Yes	Yes	Yes	Yes	Yes
Insulin pump monitor	Yes	Yes		Yes	Yes

Services-IF guidelines (see [H.812]) are defined for capability classes using different transport technologies such as simple object access protocol (SOAP), RESTful HTTP and message queuing telemetry transport (MQTT). Table 1-2 shows capability classes defined across the Services-IF.

Table 1-2 – Capability classes defined across the Services-IF

Complete along		Transport			
Capability classes	SOAP	RESTful HTTP	MQTT		
Observation Upload	Yes	Yes			
Questionnaires and Questionnaires Responses		Yes			
Consent Management and Enforcement	Yes	Yes			
Authenticated Persistent Session			Yes		
Capability Exchange		Yes			

HIS-IF guidelines (see [ITU-T H.813]) are defined for capability classes using different transport technologies such as IHE XDR, IHE XDM and DIRECT. Table 1-3 shows capability classes defined across the HIS-IF.

Table 1-3 - Capability classes defined across the HIS-IF

Canability alagges	Transport			
Capability classes	IHE XDR	IHE XDM	DIRECT	
Personal Health Monitoring Report (PHMR) Sharing	Yes	Yes	Yes	
Consent Management and Enforcement	Yes			

## 2 References

The following ITU-T Recommendations and other references contain provisions which, through reference in this text, constitute provisions of this Recommendation. At the time of publication, the editions indicated were valid. All Recommendations and other references are subject to revision; users of this Recommendation are therefore encouraged to investigate the possibility of applying the most recent edition of the Recommendations and other references listed below. A list of the currently valid ITU-T Recommendations is regularly published. The reference to a document within this Recommendation does not give it, as a stand-alone document, the status of a Recommendation.

[ITU-T H.811]	Recommendation ITU-T H.811 (2017), <i>Interoperability design</i> guidelines for personal connected health systems: Personal health devices interface.  (A transposition of Personal Connected Health Alliance (2017), Personal Health Devices interface.)
[ITU-T H.812]	Recommendation ITU-T H.812 (2017), <i>Interoperability design</i> guidelines for personal connected health systems: Services interface. (A transposition of Personal Connected Health Alliance (2017), Services Interface.)
[ITU-T H.812.1]	Recommendation ITU-T H.812.1 (2017), <i>Interoperability design</i> guidelines for personal connected health systems: Services interface: Observation upload capability.  (A transposition of Personal Connected Health Alliance (2017), Observation Upload Capability.)
[ITU-T H.812.2]	Recommendation ITU-T H.812.2 (2017), Interoperability design guidelines for personal connected health systems: Services interface: Questionnaire capability.  (A transposition of Personal Connected Health Alliance (2017), Questionnaire Capability.)
[ITU-T H.812.3]	Recommendation ITU-T H.812.3 (2017), <i>Interoperability design</i> guidelines for personal connected health systems: Services interface: Capability Exchange capability.  (A transposition of Personal Connected Health Alliance (2017), Capability Exchange Capability.)
[ITU-T H.812.4]	Recommendation ITU-T H.812.4 (2017), Interoperability design guidelines for personal connected health systems: Services interface: Authenticated persistent session capability.  (A transposition of Personal Connected Health Alliance (2017), Authenticated Persistent Session Capability.)
[ITU-T H.813]	Recommendation ITU-T H.813 (2017), Interoperability design guidelines for personal connected health systems: Healthcare Information System interface.  (A transposition of Personal Connected Health Alliance (2017), Healthcare Information System (HIS) Interface.)
[ANSI/HL7 CDA]	ANSI/Health Level Seven (2005-04), <i>HL7 Clinical Document Architecture</i> , <i>Release 2.0</i> . <a href="http://www.hl7.org/documentcenter/private/standards/cda/r2/cda_r2_normativewebedition2010.zip">http://www.hl7.org/documentcenter/private/standards/cda/r2/cda_r2_normativewebedition2010.zip</a>
[Bluetooth BCS]	Bluetooth SIG, Body Composition Service, Version 1.0. <a href="https://www.bluetooth.org/docman/handlers/downloaddoc.ashx?doc_id=293523">https://www.bluetooth.org/docman/handlers/downloaddoc.ashx?doc_id=293523</a>

[Bluetooth BPP]	Bluetooth SIG, <i>Blood Pressure Profile, Version 1.0</i> . <a href="https://www.bluetooth.org/docman/handlers/downloaddoc.ashx?doc_id=243125">https://www.bluetooth.org/docman/handlers/downloaddoc.ashx?doc_id=243125</a>
[Bluetooth BPS]	Bluetooth SIG, <i>Blood Pressure Service</i> , <i>Version 1.0</i> . <a href="https://www.bluetooth.org/docman/handlers/downloaddoc.ashx?doc_id=243126">https://www.bluetooth.org/docman/handlers/downloaddoc.ashx?doc_id=243126</a>
[Bluetooth CGMP]	Bluetooth SIG, <i>Continuous Glucose Monitoring Profile</i> , <i>Version 1.0</i> . <a href="https://www.bluetooth.org/docman/handlers/downloaddoc.ashx?doc_id=294793">https://www.bluetooth.org/docman/handlers/downloaddoc.ashx?doc_id=294793</a>
[Bluetooth CGMS]	Bluetooth SIG, Continuous Glucose Monitoring Service, Version 1.0. <a href="https://www.bluetooth.org/docman/handlers/downloaddoc.ashx?doc_id=294794">https://www.bluetooth.org/docman/handlers/downloaddoc.ashx?doc_id=294794</a>
[Bluetooth CS2.1]	Bluetooth SIG (2007), <i>Core Specification Version 2.1</i> . https://www.bluetooth.org/docman/handlers/downloaddoc.ashx?doc_id=241363
[Bluetooth CS4.0]	Bluetooth SIG (2010), <i>Core Specification Version 4.0</i> . https://www.bluetooth.org/docman/handlers/downloaddoc.ashx?doc_id=229737
[Bluetooth CS4.2]	Bluetooth SIG (2014), <i>Core Specification Version 4.2</i> . https://www.bluetooth.org/DocMan/handlers/DownloadDoc.ashx?doc_id=286439
[Bluetooth CTS]	Bluetooth SIG, <i>Current Time Service</i> , <i>Version 1.1</i> . <a href="https://www.bluetooth.org/docman/handlers/downloaddoc.ashx?doc_id=241871">https://www.bluetooth.org/docman/handlers/downloaddoc.ashx?doc_id=241871</a>
[Bluetooth DIS]	Bluetooth SIG, <i>Device Information Service</i> , <i>Version 1.1</i> . <a href="https://www.bluetooth.org/docman/handlers/downloaddoc.ashx?doc_id=244369">https://www.bluetooth.org/docman/handlers/downloaddoc.ashx?doc_id=244369</a>
[Bluetooth GLP]	Bluetooth SIG, <i>Glucose Profile</i> , <i>Version 1.0</i> . <a href="https://www.bluetooth.org/docman/handlers/downloaddoc.ashx?doc_id=248025">https://www.bluetooth.org/docman/handlers/downloaddoc.ashx?doc_id=248025</a>
[Bluetooth GLS]	Bluetooth SIG, <i>Glucose Service</i> , <i>Version 1.0</i> . <a href="https://www.bluetooth.org/docman/handlers/downloaddoc.ashx?doc_id=248026">https://www.bluetooth.org/docman/handlers/downloaddoc.ashx?doc_id=248026</a>
[Bluetooth HDPv1.1]	Bluetooth SIG, <i>Health Device Profile</i> , <i>version 1.1</i> . https://www.bluetooth.org/docman/handlers/DownloadDoc.ashx?doc_id=260864&vId=290095
[Bluetooth HRP]	Bluetooth SIG, Heart Rate Profile, Version 1.0. https://www.bluetooth.org/docman/handlers/downloaddoc.ashx?doc_id=239865
[Bluetooth HRS]	Bluetooth SIG, <i>Heart Rate Service</i> , <i>Version 1.0</i> . <a href="https://www.bluetooth.org/docman/handlers/downloaddoc.ashx?doc_id=239866">https://www.bluetooth.org/docman/handlers/downloaddoc.ashx?doc_id=239866</a>
[Bluetooth HTP]	Bluetooth SIG, <i>Health Thermometer Profile</i> , <i>Version 1.0</i> . https://www.bluetooth.org/docman/handlers/downloaddoc.ashx?doc_id=238687
[Bluetooth HTS]	Bluetooth SIG, <i>Health Thermometer Service</i> , <i>Version 1.0</i> . https://www.bluetooth.org/docman/handlers/downloaddoc.ashx?doc_id=238688
[Bluetooth MCAP]	Bluetooth SIG, <i>Multi-Channel Adaptation Protocol</i> , <i>Version 1.0</i> . https://www.bluetooth.org/DocMan/handlers/DownloadDoc.ashx?doc_id=119995
[Bluetooth PHDT v1.4]	Bluetooth SIG, <i>Personal Health Devices Transcoding White Paper</i> , v1.4 <a href="https://www.bluetooth.org/DocMan/handlers/DownloadDoc.ashx?doc_id=294539">https://www.bluetooth.org/DocMan/handlers/DownloadDoc.ashx?doc_id=294539</a>
[Bluetooth PHDT v1.5]	Bluetooth SIG, <i>Personal Health Devices Transcoding White Paper</i> , v1.5. <a href="https://www.bluetooth.org/DocMan/handlers/DownloadDoc.ashx?doc_id=272346">https://www.bluetooth.org/DocMan/handlers/DownloadDoc.ashx?doc_id=272346</a>
[Bluetooth POXP]	Bluetooth SIG, <i>Pulse Oximeter Profile</i> , <i>Version 1.0</i> . <a href="https://www.bluetooth.com/specifications/gatt">https://www.bluetooth.com/specifications/gatt</a>
[Bluetooth POXS]	Bluetooth SIG, <i>Pulse Oximeter Service, Version 1.0.</i> https://www.bluetooth.com/specifications/gatt
[Bluetooth WSP]	Bluetooth WSP 1.0 (2014), Weight Scale Profile. https://www.bluetooth.org/docman/handlers/downloaddoc.ashx?doc_id=293525
[Bluetooth WSS]	Bluetooth WSS 1.0 (2014), Weight Scale Service. https://www.bluetooth.org/docman/handlers/downloaddoc.ashx?doc_id=293526

[ETSI TS 123 040] ETSI TS 123 040 V11.3.0 (2012-10), Digital cellular telecommunications system (Phase 2+); Universal Mobile Telecommunications System (UMTS); Technical realization of the Short Message Service (SMS), (3GPP TS 23.040 version 11.3.0 Release 11). http://www.etsi.org/deliver/etsi ts/123000 123099/123040/11.03.00 60/ts 123040v1103 00p.pdf [FIPS PUB 180-4] FIPS PUB 180-4 (2012), Secure Hash Standard (SHS). http://csrc.nist.gov/publications/fips/fips180-4/fips-180-4.pdf ANSI/HL7 2.6 (2007), An Application Protocol for Electronic Exchange [HL7 2.6] in Healthcare Environments. http://www.hl7.org/documentcenter/private/standards/V26/HL7 Messaging v26 PDF.zip [HL7 CDA-CCD] Health Level Seven (2007-04), HL7 Implementation Guide for CDA Release 2: Continuity of Care Document (CCD). A CDA implementation of ASTM E2369-05. http://www.hl7.org/Library/General/HL7 CCD final.zip [HL7 CDA CD] Health Level Seven (2011-01), HL7 Implementation Guide for Clinical Document Architecture, Release 2: Consent Directives, Release 1, HL7 Draft Standard for Trial Use. http://www.hl7.org/documentcenter/public/standards/dstu/CDAR2 IG%20 CONSENTDI R DSTU 2011JAN.pdf [HL7 CDA-PHMR] Health Level Seven (2010-10), HL7 Implementation Guide for CDA Release 2: Personal Healthcare Monitoring Report, DSTU Release 1.1. http://www.hl7.org/documentcenter/public/standards/dstu/CDAR2\_IG\_PHMRPTS\_R1.1\_ DSTU\_2010OCT.zip [HL7 CDA QFD] Health Level Seven (2014-01), HL7 Implementation Guide for CDA Release 2: Ouestionnaire Form Definition Document, Release 1. http://www.hl7.org/dstucomments/showdetail.cfm?dstuid=116 [HL7 CDA ORD] Health Level Seven (2014-01), HL7 Implementation Guide for CDA Release 2: Ouestionnaire Response Document, Release 1 http://www.hl7.org/dstucomments/showdetail.cfm?dstuid=117 Health Level Seven (2009-04), Release 2: CDA Framework for [HL7 CDA R2 OA] Ouestionnaire Assessments (Universal Realm) and CDA Representation of the Minimum Data Set Questionnaire (U.S. Realm). Based on HL7 CDA Release 2.0. http://www.hl7.org/documentcenter/ballots/2009JAN/downloads/CDAR2\_QA\_R1\_DSTU 2009APR.zip [HL7 RLUS] Health Level Seven (2013-03), HL7 V3 Standard: Retrieve, Locate, and *Update Service (RLUS) Release 1.* http://www.hl7.org/implement/standards/product\_brief.cfm?product\_id=89. Health Level Seven (2014-06), HL7 Version 3 Standard: hData Record [HL7 V3 HRF] Format, Release 1. http://www.hl7.org/documentcenter/private/standards/v3/V3\_ITS\_HDATA\_RF\_R1\_2014J UN.pdf [IEEE 11073-20601] This reference corresponds to three documents: [ISO/IEEE 11073-20601-2010], [ISO/IEEE 11073-20601-2015A] and [ISO/IEEE 11073-20601-2016], covering the three versions of the IEEE 11073-20601 protocol used in the CDG. [IEEE 11073-10427] ISO/IEEE 11073-10427:2016, Health informatics – Personal health device communication – Part 10427: Device specialization – Power Status Monitor of Personal Health Devices. http://ieeexplore.ieee.org/servlet/opac?punumber=7839874

[IETF RFC 1305]	IETF RFC 1305 (1992), Network Time Protocol (Version 3) Specification, Implementation and Analysis. <a href="https://datatracker.ietf.org/doc/rfc1305">https://datatracker.ietf.org/doc/rfc1305</a>
[IETF RFC 2030]	IETF RFC 2030 (1996), Simple Network Time Protocol (SNTP) Version 4 for IPv4, IPv6 and OSI. https://datatracker.ietf.org/doc/rfc2030/
[IETF RFC 2246]	IETF RFC 2246 (1999), The TLS Protocol version 1.0. https://datatracker.ietf.org/doc/rfc2246
[IETF RFC 2818]	IETF RFC 2818 (2000), HTTP over TLS. https://datatracker.ietf.org/doc/rfc2818
[IETF RFC 2988]	IETF RFC 2988 (2000), Computing TCP's Retransmission Timer. <a href="https://datatracker.ietf.org/doc/rfc2988">https://datatracker.ietf.org/doc/rfc2988</a>
[IETF RFC 3164]	IETF RFC 3164 (2001), <i>The BSD Syslog Protocol</i> . <a href="https://datatracker.ietf.org/doc/rfc3164">https://datatracker.ietf.org/doc/rfc3164</a>
[IETF RFC 3195]	IETF RFC 3195 (2001), Reliable Delivery for syslog. <a href="https://datatracker.ietf.org/doc/rfc3195">https://datatracker.ietf.org/doc/rfc3195</a>
[IETF RFC 3211]	IETF RFC 3211 (2001), Password-based Encryption for CMS. https://datatracker.ietf.org/doc/rfc3211
[IETF RFC 3268]	IETF RFC 3268 (2002), Advanced Encryption Standard (AES) Ciphersuites for Transport Layer Security (TLS). <a href="https://datatracker.ietf.org/doc/rfc3268">https://datatracker.ietf.org/doc/rfc3268</a>
[IETF RFC 3339]	IETF RFC 3339 (2004), <i>Date and Time on the Internet: Timestamps</i> . <a href="https://datatracker.ietf.org/doc/rfc3339">https://datatracker.ietf.org/doc/rfc3339</a>
[IETF RFC 3881]	IETF RFC 3881 (2004), Security Audit and Access Accountability Message XML Data Definitions for Healthcare Applications. <a href="https://datatracker.ietf.org/doc/rfc3881">https://datatracker.ietf.org/doc/rfc3881</a>
[IETF RFC 4330]	IETF RFC 4330 (2006), Simple Network Time Protocol (SNTP) Version 4 for IPv4, IPv6 and OSI. https://datatracker.ietf.org/doc/rfc4330
[IETF RFC 4346]	IETF RFC 4346 (2006), The Transport Layer Security (TLS) Protocol Version 1.1. <a href="https://datatracker.ietf.org/doc/rfc4346">https://datatracker.ietf.org/doc/rfc4346</a>
[IETF RFC 4614]	IETF RFC 4614 (2006), A Roadmap for Transmission Control Protocol (TCP) Specification Documents. https://datatracker.ietf.org/doc/rfc4614
[IETF RFC 6749]	IETF RFC 6749 (2012), <i>The OAuth 2.0 Authorization Framework</i> . <a href="https://datatracker.ietf.org/doc/rfc6749">https://datatracker.ietf.org/doc/rfc6749</a>
[IETF RFC 6750]	IETF RFC 6750 (2012), The OAuth 2.0 Authorization Framework:  Bearer Token Usage.  https://datatracker.ietf.org/doc/rfc6750
[IHE ITF PIX PDQ]	Integrating the Healthcare Enterprise (2010-08), <i>IHE IT Infrastructure Technical Framework</i> , Supplement for Trial Implementation — Patient Identifier Cross-Reference HL7 V3 (PIXV3) and Patient Demographic Query HL7 V3 (PDQV3). <a href="http://www.ihe.net/Technical_Framework/upload/IHE_ITI_Suppl_PIX_PDQ_HL7v3_Rev2-1_TI_2010-08-10.pdf">http://www.ihe.net/Technical_Framework/upload/IHE_ITI_Suppl_PIX_PDQ_HL7v3_Rev2-1_TI_2010-08-10.pdf</a>
[IHE ITI DEN]	Integrating the Healthcare Enterprise (2011-08), <i>IHE IT Infrastructure Technical Framework</i> , Supplement for Trial Implementation - Document Encryption (DEN).

[IHE ITI TF-1 PIX] Integrating the Healthcare Enterprise (2010), IHE Patient Identifier Cross-Reference (PIX) profile. http://www.ihe.net/Technical\_Framework/upload/IHE\_ITI\_Suppl\_PIX\_PDQ\_HL7v3\_Rev2 -1 TI 2010-08-10.pdf [IHE ITI TF-1 XDM] Integrating the Healthcare Enterprise (2009), IHE IT Infrastructure (ITI) Technical Framework Volume 1 (ITI TF-1) Integration Profiles, Revision 6.0, IHE Cross-Enterprise Document Media Interchange (XDM) profile. http://www.ihe.net/Technical Framework/upload/IHE ITI TF 6-0 Vol1 FT 2009-08-10pdf.pdf [IHE ITI TFS XDR] Integrating the Healthcare Enterprise (2009), IHE Information Technology Infrastructure (ITI). Technical Framework Supplement 2009-2010, Cross-Enterprise Document Reliable Interchange (XDR) Trial Implementation Supplement, Release 4.0. http://www.ihe.net/Technical Framework/upload/IHE ITI TF Supplement Cross Enterp rise\_Document\_Reliable\_Interchange\_XDR\_TI\_2009-08-10.pdf [IHE ITI TF-1 XUA] Integrating the Healthcare Enterprise (2009-08), IHE IT Infrastructure (ITI) Technical Framework Volume 1 (ITI TF-1) Integration Profiles, IHE Cross Enterprise User Assertion (XUA) profile. http://www.ihe.net/Technical\_Framework/upload/IHE\_ITI\_TF\_6-0\_Vol1\_FT\_2009-08-10-2.pdf [IHE ITI-TF-1] Integrating the Healthcare Enterprise (2009-08), IHE IT Infrastructure Technical Framework, Volume 1 (ITI TF-1): Integration Profiles, Revision 6.0. http://www.ihe.net/Technical Framework/upload/IHE ITI TF 6-0 Vol1 FT 2009-08-10-2.pdf [IHE ITI-TF-2] Integrating the Healthcare Enterprise (2009-08), IHE IT Infrastructure Technical Framework, Volume 2x (ITI TF-2), Revision 6.0 (in particular, its Appendix V, Web Services for IHE Transactions). http://www.ihe.net/Technical Framework/upload/IHE ITI TF 6-0 Vol2x FT 2009-08-10.pdf [IHE PCD TF 2012 1] Integrating the Healthcare Enterprise (2012-08), IHE Patient Care Device Technical Framework – Revision 2.0. Volume 1: Integration Profiles. http://www.ihe.net/Technical Framework/upload/IHE PCD TF Rev2-0 Vol1 FT 2012-08-16.pdf [IHE PCD TF 2012 2] Integrating the Healthcare Enterprise (2012-08), IHE Patient Care Device Technical Framework – Revision 2.0. Volume 2: Transactions. http://www.ihe.net/Technical Framework/upload/IHE PCD TF Rev2-0 Vol2 FT 2012-08-16.pdf [IHE PCD TF 2012 3] Integrating the Healthcare Enterprise (2012-08), IHE Patient Care Device Technical Framework – Revision 2.0. Volume 3: Semantic Content. http://www.ihe.net/Technical Framework/upload/IHE PCD TF Rev2-0 Vol3 FT 2012-08-16.pdf [IHE PCD-TF-1] Integrating the Healthcare Enterprise (2006-08), IHE Patient Care Device Technical Framework, Volume 1: Integration Profiles (Revision 1.1). http://www.ihe.net/Technical\_Framework/upload/IHE\_PCD\_TF\_rev1.pdf Integrating the Healthcare Enterprise (2011-08), IHE Patient Care [IHE PCD-TF-2] Device (PCD) Technical Framework, Volume 2 (PCD TF-2): Transactions, Revision 1.0.

http://www.ihe.net/Technical Framework/upload/IHE ITI Suppl DEN Rev1-1 TI 2011-

08-19.pdf

http://www.ihe.net/Technical\_Framework/upload/IHE\_PCD\_TF\_Vol2\_FT\_2011-08-12.pdf

[IHE RPM Profile] Integrating the Healthcare Enterprise (2015-08), IHE Patient Care

 $Coordination \ Technical \ Framework \ Supplement-Remote \ Patient$ 

Monitoring (RPM) – Trial Implementation.

http://ihe.net/uploadedFiles/Documents/PCC/IHE\_PCC\_Suppl\_RPM.pdf

[IHE TFS DSG] Integrating the Healthcare Enterprise (2009-08), IHE IT Infrastructure

(ITI), Technical Framework Supplement: Document Digital Signature

2009-2010. Trial Implementation Supplement.

http://www.ihe.net/Technical\_Framework/upload/IHE\_ITI\_TF\_Supplement\_Digital\_Signa

ture-2009-08-10.pdf

[IHE TFS XUA++] Integrating the Healthcare Enterprise (2010-08), IHE IT Infrastructure

 $(ITI), Technical\ Framework\ Supplement:\ Cross-Enterprise\ User\ Assertion\ -\ Attribute\ Extension\ (XUA++).\ Trial\ Implementation.\ \\ \verb|http://www.ihe.net/Technical\_Framework/upload/IHE\_ITI\_Suppl\_XUA-_Rev1--Rev$ 

1 TI 2010-08-10.pdf

[ISO 639] ISO 639, Codes for the representation of names of languages.

NOTE – In six parts.

 $[ISO/IEEE\ 11073-10101]\ This\ reference\ corresponds\ to\ two\ documents:\ [ISO/IEEE\ 11073-10101-1010]\ This\ reference\ corresponds\ to\ two\ documents:\ [ISO/IEEE\ 11073-1010]\ This\ reference\ two\$ 

2014] and [ISO/IEEE 11073-10101-2017A], covering the first edition of

ISO/IEEE 11073 nomenclature and its Amendment 1.

[ISO/IEEE 11073-10101-2004] ISO/IEEE 11073-10101-2004, *Health informatics – Point-of-*

care medical device communication – Part 10101: Nomenclature.

https://www.iso.org/standard/37890.html. Same publication as http://standards.ieee.org/findstds/standard/11073-10101-2004.html.

[ISO/IEEE 11073-10101-2017A] ISO/IEEE 11073-10101:2004/Amd 1:2017, Health informatics

- Point-of-care medical device communication -Part 10101:

Nomenclature Amendment 1: Additional Definitions.

https://www.iso.org/standard/72078.html. Same publication as

http://standards.ieee.org/findstds/standard/11073-10101a-2015.html.

[ISO/IEEE 11073-10404] ISO/IEEE 11073-10404:2010, Health informatics – Personal health

device communication – Part 10404: Device specialization – Pulse

oximeter.

https://www.iso.org/standard/54572.html. Same publication as

 $\underline{https://standards.ieee.org/findstds/standard/11073-10404-2010.html}.$ 

[ISO/IEEE 11073-10406] IEEE 11073-10406-2012, Health informatics – Personal health device

communication – Part 10406: Device specialization – Basic

*Electrocardiograph (ECG) (1 to 3-lead ECG).* 

https://www.iso.org/standard/61876.html. Same publication as

http://standards.ieee.org/findstds/standard/11073-10406-2011.html

[ISO/IEEE 11073-10407] ISO/IEEE 11073-10407:2010, Health informatics – Personal health

device communication - Part 10407: Device specialization - Blood

pressure monitor.

https://www.iso.org/standard/54573.html. Same publication as

https://standards.ieee.org/findstds/standard/11073-10407-2010.html.

[ISO/IEEE 11073-10408] ISO/IEEE 11073-10408:2010, Health informatics – Personal health

device communication – Part 10408: Device specialization –

Thermometer. <a href="https://www.iso.org/standard/54309.html">https://www.iso.org/standard/54309.html</a>. Same publication as

https://standards.ieee.org/findstds/standard/11073-10408-2010.html.

[ISO/IEEE 11073-10415] ISO/IEEE 11073-10415:2010, Health informatics – Personal health device communication – Part 10415: Device specialization – Weighing scale.

https://www.iso.org/standard/54310.html. Same publication as https://standards.ieee.org/findstds/standard/11073-10415-2010.html.

[ISO/IEEE 11073-10417] ISO/IEEE 11073-10417:2017, Health informatics – Personal health device communication – Part 10417: Device specialization – Glucose meter.

https://www.iso.org/standard/70739.html. Same publication as http://standards.ieee.org/findstds/standard/11073-10417-2011.html.

- [ISO/IEEE 11073-10418] ISO/IEEE 11073-10418-2011, Health informatics Personal health device communication Part 10418: Device specialization International Normalized Ratio (INR) monitor.

  <a href="https://www.iso.org/standard/61897.html">https://www.iso.org/standard/61897.html</a>. Same publication as <a href="https://standards.ieee.org/findstds/standard/11073-10418-2011.html">https://standards.ieee.org/findstds/standard/11073-10418-2011.html</a>.
- [ISO/IEEE 11073-10419] ISO/IEEE 11073-10419:2016, *Health informatics Personal health device communication Part 10419: Device specialization—Insulin pump.* https://www.iso.org/standard/69528.html. Same publication as https://standards.ieee.org/findstds/standard/11073-10419-2015.html.
- [ISO/IEEE 11073-10420] ISO/IEEE 11073-10420 (2012), Health informatics Personal health device communication Part 10420: Device specialization Body composition analyzer. <a href="https://www.iso.org/standard/61055.html">https://www.iso.org/standard/61055.html</a>. Same publication as <a href="https://standards.ieee.org/findstds/standard/11073-10420-2010.html">https://standards.ieee.org/findstds/standard/11073-10420-2010.html</a>.
- [ISO/IEEE 11073-10421] ISO/IEEE 11073-10421:2012, Health informatics Personal health device communication Part 10421: Device specialization Peak expiratory flow monitor (peak flow).

  https://www.iso.org/standard/61056.html. Same publication as https://standards.ieee.org/findstds/standard/11073-10421-2010.html.
- [ISO/IEEE 11073-10424] ISO/IEEE 11073-10424:2016, Health informatics Personal health device communication Part 10424: Device specialization Sleep apnoea breathing therapy equipment (SABTE).

  <a href="https://www.iso.org/standard/68906.html">https://www.iso.org/standard/68906.html</a>. Same publication as <a href="https://standards.ieee.org/findstds/standard/11073-10424-2014.html">https://standards.ieee.org/findstds/standard/11073-10424-2014.html</a>.
- [ISO/IEEE 11073-10425] ISO/IEEE 11073-10425:2016, *Health informatics Personal health device communication Part 10425: Device specialization Continuous glucose monitor (CGM)*. <a href="https://www.iso.org/standard/67821.html">https://www.iso.org/standard/67821.html</a>. Same publication as <a href="https://standards.ieee.org/findstds/standard/11073-10425-2014.html">https://standards.ieee.org/findstds/standard/11073-10425-2014.html</a>.
- [ISO/IEEE 11073-10441] ISO/IEEE 11073-10441:2015, Health informatics Personal health device communication Part 10441: Device specialization Cardiovascular fitness and activity monitor.

  <a href="https://www.iso.org/standard/64868.html">https://www.iso.org/standard/64868.html</a>. Same publication as <a href="https://standards.ieee.org/findstds/standard/11073-10441-2013.html">https://standards.ieee.org/findstds/standard/11073-10441-2013.html</a>.
- [ISO/IEEE 11073-10442] ISO/IEEE 11073-10442:2015, Health informatics Personal health device communication Part 10442: Device specialization Strength fitness equipment.

  https://www.iso.org/standard/66212.html
  Same publication as

https://standards.ieee.org/findstds/standard/11073-10442-2008.html.

- [ISO/IEEE 11073-10471] ISO/IEEE 11073-10471:2010, Health informatics Personal health device communication Part 10471: Device specialization Independent living activity hub. <a href="https://www.iso.org/standard/54328.html">https://www.iso.org/standard/54328.html</a>. Same publication as <a href="https://standards.ieee.org/findstds/standard/11073-10471-2008.html">https://standards.ieee.org/findstds/standard/11073-10471-2008.html</a>.
- [ISO/IEEE 11073-10472] ISO/IEEE 11073-10472:2012, Health informatics Personal health device communication Part 10472: Device specialization Medication Monitor.

  https://www.iso.org/standard/54364.html. Same publication as

https://www.iso.org/standard/54364.html. Same publication as https://standards.ieee.org/findstds/standard/11073-10472-2010.html.

- [ISO/IEEE 11073-104xx] ISO/IEEE 11073-104xx (in force), *Health informatics Personal health device communication Device specialization*.

  NOTE Shorthand to refer to the collection of device specialization standards that utilize IEEE 11073-20601, where xx can be any number from 01 to 99, inclusive.
- [ISO/IEEE 11073-20601-2010] ISO/IEEE 11073-20601:2010, Health informatics Personal health device communication Part 20601: Application profile Optimized exchange profile.

  <a href="https://www.iso.org/standard/54331.html">https://www.iso.org/standard/54331.html</a>. Same publication as <a href="https://standards.ieee.org/findstds/standard/11073-20601-2008.html">https://standards.ieee.org/findstds/standard/11073-20601-2008.html</a>.
- [ISO/IEEE 11073-20601-2015A] ISO/IEEE 11073-20601:2010/Amd 1:2015, Health informatics

   Personal health device communication Part 20601: Application

  profile Optimized Exchange Protocol Amendment 1.

  <a href="https://www.iso.org/standard/63972.html">https://www.iso.org/standard/63972.html</a>. Same publication as

  <a href="https://standards.ieee.org/findstds/standard/11073-20601a-2010.html">https://standards.ieee.org/findstds/standard/11073-20601a-2010.html</a>.
- [ISO/IEEE 11073-20601-2016] ISO/IEEE 11073-20601:2016, Health informatics Personal health device communication Part 20601: Application profile Optimized Exchange Protocol.

  <a href="https://www.iso.org/standard/66717.html">https://www.iso.org/standard/66717.html</a>. Same publication as <a href="https://standards.ieee.org/findstds/standard/11073-20601-2014.html">https://standards.ieee.org/findstds/standard/11073-20601-2014.html</a>.
- [ISO/IEEE 11073-20601-2016C] ISO/IEEE 11073-20601:2016/Cor 1:2016, Health informatics Personal health device communication Part 20601: Application profile Optimized Exchange Protocol Corrigendum 1 <a href="https://www.iso.org/standard/71886.html">https://www.iso.org/standard/71886.html</a>. Same publication as <a href="https://standards.ieee.org/findstds/standard/11073-20601-2014-Cor\_1-2015.html">https://standards.ieee.org/findstds/standard/11073-20601-2014-Cor\_1-2015.html</a>.
- [NFC PHDC] NFC Forum (2013), Personal Health Device Communication 1.0. <a href="http://nfc-forum.org/product/nfc-personal-health-device-communication-technical-specification">http://nfc-forum.org/product/nfc-personal-health-device-communication-technical-specification</a>
- [OASIS MQTT] OASIS (2013-12), MQTT specification, Committee Specification Draft 01 / Public Review Draft 01. http://docs.oasis-open.org/mqtt/mqtt/v3.1.1/csprd01/mqtt-v3.1.1-csprd01.pdf
- [OASIS SAMLTP] OASIS (2006-02), Web Services Security: SAML Token Profile 1.1.1. http://docs.oasis-open.org/wss-m/wss/v1.1.1/os/wss-SAMLTokenProfile-v1.1.1-os.html
- [OASIS/WS-I BP] OASIS/WS-I (2006-04), *Basic Profile Version 1.1*. http://www.ws-i.org/Profiles/BasicProfile-1.1.html
- [OASIS WS-I BSP] OASIS/WS-I (2007-03), WS-I Basic Security Profile Version 1.0. http://www.ws-i.org/Profiles/BasicSecurityProfile-1.0.html
- [OASIS WS-I MC] OASIS (2009-02), Web Services Make Connection (WS-MakeConnection) Version 1.1.
  - http://docs.oasis-open.org/ws-rx/wsmc/200702/wsmc-1.1-spec-os.html

[OASIS WS-I RM] OASIS (2009-02), ReliableMessaging Version 1.2.

http://docs.oasis-open.org/ws-rx/wsrm/200702/wsrm-1.2-spec-os.html

[OMG/hData BIND] OMG hData REST Binding for RLUS (2011/08), hData REST Binding

for RLUS.

http://www.omg.org/cgi-bin/doc?health/2011-09-04

[OMG/hData RESTful Trans] OMG (2013), OMG hData RESTful Transport.

http://www.omg.org/spec/HData/1.0/

[OMG/hData RLUS] OMG Retrieve, Locate, and Update Service (RLUS) Specification 1.0.1

(2011/07), Retrieve, Locate, and Update Service (RLUS) Specification.

http://www.omg.org/spec/RLUS/1.0.1

[TIA-637-C] TIA-637-C, 3GPP2 C.S0015-C v1.0, Short Message Service (SMS) for

Wideband Spread Spectrum Systems (3GPP2 C.S0015-C v1.0). http://www.3gpp2.org/public\_html/specs/C.S0015-C\_v1.0\_20121126.pdf

[USB DevClass] USB Implementers Forum (2007-11), Universal Serial Bus Device Class

Definition for Personal Healthcare Devices, Release 1.0, plus Errata (15

February 2008), Personal Healthcare section.

http://www.usb.org/developers/docs/devclass\_docs/Personal\_Healthcare\_1.zip

[W3C XMLENC] W3C Recommendation (2002), XML Encryption Syntax and Processing.

http://www.w3.org/TR/2002/REC-xmlenc-core-20021210/

[WS-I RSP] OASIS WS-I RSP (2010), Reliable Secure Profile Version 1.0.

http://www.ws-i.org/Profiles/ReliableSecureProfile-1.0-2010-11-09.html

[XPath 2.0] W3C Recommendation (2010), XML Path Language (XPath) 2.0

(Second Edition). http://www.w3.org/TR/2010/REC-xpath20-20101214/

[ZigBee HCP] ZigBee Alliance (2010), Health Care Profile Specification, version 1.0,

revision 15. http://www.zigbee.org/non-menu-pages/zigbee-health-care-download

[ZigBee Spec] ZigBee Alliance (2008-01), ZigBee Specification.

http://www.zigbee.org/zigbee-for-developers/zigbee/

## 2.1 Equivalent IEEE and ISO specifications

ISO adopts certain IEEE specifications under the "ISO/IEEE Partner Standards Development Organization Cooperation Agreement". Table 2-1 shows ISO equivalent specifications of IEEE 11073 Personal Health Device specifications referenced by the Continua Design Guidelines. Typically, ISO versions are published one or more years after the IEEE version.

**Table 2-1 – ISO equivalent specifications for IEEE 11073 Personal Health Device specifications** 

Description	IEEE 11073 standard	Reference	ISO equivalent	Reference
10101 Nomenclature	IEEE 11073- 10101:2014	-	ISO/IEEE 11073- 10101:2004	[b-ISO/IEEE 11073- 10101]
20601 Protocol (v1)	IEEE 11073- 20601-2008	[IEEE 11073- 20601-2008]	ISO/IEEE 11073- 20601:2010	[ISO/IEEE 11073- 20601-2010]
20601 Protocol Amendment (v2)	IEEE 11073- 20601a-2010	[IEEE 11073- 20601A-2010]	ISO/IEEE 11073- 20601:2010/Amd 1:2015	[ISO/IEEE 11073- 20601-2015A]
20601	IEEE 11073-	[IEEE 11073-	ISO/IEEE 11073-	[ISO/IEEE 11073-

Table 2-1 – ISO equivalent specifications for IEEE 11073 Personal Health Device specifications

Description	IEEE 11073 standard	Reference	ISO equivalent	Reference
Protocol (v3)	20601-2014	20601-2014]	20601:2016	20601-2016]
20601 Protocol Corrigendum (v3)	IEEE 11073- 20601-2014/ Cor.1-2015	[IEEE 11073- 20601-2014]	ISO/IEEE 11073- 20601:2016/Cor.1:2016	[ISO/IEEE 11073- 20601-2016/Cor.1:2016]
10404 Pulse oximeter	IEEE 11073- 10404-2008	[IEEE 11073- 10404]	ISO/IEEE 11073- 10404:2010	[ISO/IEEE 11073- 10404]
10406 Basic Electrocardiog raph (ECG) (1 to 3-lead ECG)	IEEE 11073- 10406-2011	[IEEE 11073- 10406]	ISO/IEEE 11073- 10406:2012	[ISO/IEEE 11073- 10406]
10407 Blood Pressure Monitor	IEEE 11073- 10407-2008	[IEEE 11073- 10407]	ISO/IEEE 11073- 10407:2010	[ISO/IEEE 11073- 10407]
10408 Thermometer	IEEE 11073- 10408-2008	[IEEE 11073- 10408]	ISO/IEEE 11073- 10408:2010	[ISO/IEEE 11073- 10408]
10415 Weighing Scale	IEEE 11073- 10415-2008	[IEEE 11073- 10415]	ISO/IEEE 11073- 10415:2010	[ISO/IEEE 11073- 10415]
10417 Glucose meter	IEEE 11073- 10417-2015	[IEEE 11073- 10417]	ISO/IEEE 11073- 10417:2017	[ISO/IEEE 11073- 10417]
10418 INR monitor	IEEE 11073- 10418-2011	[IEEE 11073- 10418]	ISO/IEEE 11073- 10418:2014	[ISO/IEEE 11073- 10418]
10419 Insulin Pump	IEEE 11073- 10419-2015	[IEEE 11073- 10419]	ISO/IEEE 11073- 10419:2016	[ISO/IEEE 11073- 10419]
10420 Body composition analyzer	IEEE 11073- 10420-2010	[IEEE 11073- 10420]	ISO/IEEE 11073- 10420:2012	[ISO/IEEE 11073- 10420]
10421 Peak expiratory flow monitor	IEEE 11073- 10421-2010	[IEEE 11073- 10421]	ISO/IEEE 11073- 10421:2012	[ISO/IEEE 11073- 10421]
10424 Sleep Apnea Breathing Therapy Equipment	IEEE 11073- 10424-2014	[IEEE 11073- 10424]	ISO/IEEE 11073- 10424:2016	[ISO/IEEE 11073- 10424]
10425 Continuous Glucose Monitor	IEEE 11073- 10425-2015	[IEEE 11073- 10425]	ISO/IEEE 11073- 10425:2016	[ISO/IEEE 11073- 10425]
10441 Cardiovascula r Fitness and Activity	IEEE 11073- 10441-2013	[IEEE 11073- 10441]	ISO/IEEE 11073- 10441:2015	[ISO/IEEE 11073- 10441]

**Table 2-1 – ISO equivalent specifications for IEEE 11073 Personal Health Device specifications** 

Description	IEEE 11073 standard	Reference	ISO equivalent	Reference
monitor				
10442 Strength fitness equipment	IEEE 11073- 10442-2008	[IEEE 11073- 10442]	ISO/IEEE 11073- 10442:2015	[ISO/IEEE 11073- 10442]
10471 Independent living activity hub	IEEE 11073- 10471-2008	[IEEE 11073- 10471]	ISO/IEEE 11073- 10471:2010	[ISO/IEEE 11073- 10471]
10472 Medication Monitor	IEEE 11073- 10472-2010	[IEEE 11073- 10472]	ISO/IEEE 11073- 10472:2012	[ISO/IEEE 11073- 10472]

## 3 Definitions

## 3.1 Terms defined elsewhere

The CDG use the following terms defined elsewhere:

- **3.1.1** audit trail and node authentication (ATNA): Used in the context of the IHE IT infrastructure technical framework [IHE ITI-TF-1], audit trail and node authentication (ATNA) integration profile establishes security measures which, together with the security policy and procedures, provide patient information confidentiality, data integrity and user accountability.
- **3.1.2 relative time** [ISO/IEEE 11073-20601]: This represents a number of ticks from some time reference point, but each device may have a different reference point. To convert to a *date & time*, one must know the duration of each counter tick and correlate some initial counter tick with a known reference point in *Universal Time*. Relative time is complementary to *Universal Time*.

## 3.2 Terms defined in this Recommendation

The CDG define the following terms:

- **3.2.1 actor**: Actors are information systems or components of information systems that produce, manage, or act on information associated with operational activities (adapted from [IHE PCD-TF-2]).
- **3.2.2** actuator: See actuator service component.
- **3.2.3** actuator information: The information accepted by an actuator service component for initiating external actions.
- **3.2.4 actuator service component**: An actuator service component accepts control messages to initiate an external action. This includes, for example, displaying output on a screen, creating an audible notification, producing a tactile output, or controlling other systems (e.g., raising or lowering the heat in a home). This is represented in Continua as an actuator service component in a Personal Health Device.
- **3.2.5** aging independently (AI): One of the three vertical domains supported by Continua. It is complementary to disease management and health & fitness.

- **3.2.6** alarm: The external enunciation of physiological conditions, equipment conditions, or other conditions that need attention. Alarm is complementary to alert and event.
- **3.2.7 alert**: When an attempt should be made to notify somebody of a condition (e.g., an event), an alert is distributed within the system to actuator devices (either in the home or in a remote monitoring environment). Alert is complementary to alarm and event.
- **3.2.8 batch communication**: Collecting several documents or store-and-forward information together and transmitting them at the same time to increase the efficiency of bandwidth usage. It is complementary to transaction communication and streaming communication.
- **3.2.9 certified capability class**: Entity in the Continua E2E architecture for which a complete set of guidelines has been defined such that a device or application can be certified to comply with that set of guidelines via the Continua certification programme.
- **3.2.10 client component**: The Continua architecture uses a client/server (service) communication model across interfaces. A client component on one end interacts with a service component on the other end, via one of the defined interfaces (e.g., PHD-IF, Services-IF or HIS-IF).
- **3.2.11 clock**: Refers to an entity that measures time.
- **3.2.12 clock synchronization**: Refers to the process of updating a device's clock with other clocks in the environment.
- **3.2.13 command and response**: An action or information is explicitly requested by another component in the environment. Commands and responses include the ability to get information, set configurations and execute actions. It is complementary to notification.
- **3.2.14 comparable local time**: Comparable local time refers to time (and date) that is specific to a physical device which can be compared and synchronized to Universal Time. The time zone and daylight savings time status for the physical device may not be known, but an offset to Universal Time can be obtained by querying the device's current time.
- **3.2.15 component**: A component is an entity contained within a device as defined within the Continua architecture. In general, for any interface, there is a service component, with a well-defined set of functions on one side of the interface and one (or more) client components on the other side.
- **3.2.16** Continua Personal Health Devices interface (PHD-IF): The Continua PHD-IF connects one or more Personal Health Device (e.g., sensor/actuator) client components to one or more Personal Health Device (sensor/actuator) service components using transport media such as USB, Bluetooth LE, Bluetooth BR/EDR, ZigBee or NFC. Examples of sensor service components include glucose meters, weighing scales and heart rate monitors.
- **3.2.17 Continua services interface**: The Continua services interface is an interface between a Personal Health Gateway (e.g., smart phone, tablet or dedicated hub) and a Health & Fitness Service (e.g., disease management service, ageing independently service or wellness service). The Health & Fitness Service could be hosted in the cloud. IP based connectivity is assumed between the Personal Health Gateway and the Health & Fitness Service and Continua focuses on defining the behavior of the OSI layers above IP.
- **3.2.18 Continua Healthcare Information System interface (HIS-IF)**: HIS-IF is an interface between a Health & Fitness Service (e.g., disease management service, ageing independently service and wellness service) and a Healthcare Information System (HIS) such as an electronic medical record (EMR), an electronic health record (EHR) or a pharmacy information system.
- **3.2.19 continuous data collection**: Continuous data collection takes samples at regular intervals. It is complementary to episodic data collection.

- **3.2.20 control**: Control messages provide a mechanism to exchange commands and responses (e.g., get/set commands). These commands may be associated with physiology information or with equipment functionality.
- **3.2.21 counter**: A counter is used to measure relative times (see the definition for relative time). Each counter tick is a very short length of time and may vary from counter to counter. It must be possible to query for the duration of each tick used by a counter.
- **3.2.22 counter synchronization**: Refers to the process of synchronizing two or more counters within the environment. This is useful to ensure that the relative times from multiple devices can be correlated with one another.
- **3.2.23 cross-enterprise document media interchange** (**XDM**): The XDM protocol is published by the IHE. It provides a transport protocol for indirect communication of documents (e.g., PHR, EHR, EMR) transferred over the HIS interface.
- **3.2.24 cross-enterprise document reliable interchange** (**XDR**): The XDR protocol is published by the IHE. It provides a transport protocol for direct communication of documents (e.g., PHR, EHR, EMR) transferred over the HIS interface.
- **3.2.25 device**: A device is a physical entity (box) and contains one or more functional components and capabilities.
- **3.2.26 disease management**: One of the three vertical domains supported by Continua. It is complementary to health & fitness and aging independently.
- **3.2.27 document**: A document holds summaries, reports, or histories for printing or sharing with other parties. It is complementary to event and sensor information.
- **3.2.28 electronic health record (EHR)**: The electronic health record (EHR) is a longitudinal electronic record of patient health information generated by one or more encounters in any care delivery setting. Included in this information are patient demographics, progress notes, problems, medications, vital signs, past medical history, immunizations, laboratory data and radiology reports. The EHR automates and streamlines the clinician's workflow. The EHR has the ability to generate a complete record of a clinical patient encounter as well as supporting other care-related activities directly or indirectly via an interface including evidence-based decision support, quality management and outcomes reporting.
- **3.2.29 electronic medical record (EMR)**: EMRs are computerized legal clinical records created in care delivery organizations (CDOs) such as hospitals and physician offices. An electronic medical record is owned by the organization, practice or corporation that provided the health care be it a clinic, a hospital or a doctor.
- **3.2.30 episodic data collection**: Episodic data collection corresponds to an episode, usually at irregular intervals. The time between samples can vary widely from seconds to weeks or longer. It is complementary to continuous data collection.
- **3.2.31 event**: The occurrence of a condition. An event is complementary to alert and alarm.
- **3.2.32 health device profile (HDP)**: Bluetooth HDP is a standard profile defined by the Bluetooth SIG for health devices that use Bluetooth as an underlying transport standard. Bluetooth HDP may be used by Continua PHDs.
- **3.2.33 health & fitness**: One of the three vertical domains supported by Continua. It is complementary to disease management and aging independently.
- **3.2.34 Health & Fitness Service (HFS)**: A Health & Fitness Service is a remote monitoring service (e.g., disease management, ageing independently and fitness service), hosted on a remote server (in the cloud), that may implement at least one of the Continua defined capabilities in order

- to communicate with a Personal Health Gateway (PHG) and/or Healthcare Information System (HIS).
- **3.2.35 Health & Fitness Service application**: This is an application running on the Health & Fitness service. The application may implement a number of Health & Fitness Service components and/or HIS client components for purposes such as data collection, analysis and sharing.
- **3.2.36 Healthcare Information System (HIS)**: This is a reference capability class that implements at least one HIS-IF service component. An example of a HIS-IF service component is a General Physician EMR that is able to receive personal health monitoring (PHM) documents from a HIS-IF client component.
- **3.2.37 IHE transaction**: (definition adapted from [IHE PCD-TF-1]) An IHE transaction is a set of interactions between IHE actors that transfers required information through standards-based messages.
- **3.2.38 integrity**: A part of system reliability that relates to information consistency and assuring that information will not be accidentally or maliciously altered or destroyed. Incorrect, corrupted data cannot be mistaken for correct data.
- **3.2.39 interoperability**: The ability of client components in a device to communicate and share data with service components in an unambiguous and predictable manner to exchange data accurately, effectively and consistently; and to understand and use the information that is exchanged.
- **3.2.40** interface: An interface is an information interchange point between two components.
- **3.2.41 local time**: Local time refers to a time (and date) that is specific to a geographic location. The time zone for that location may or may not be known. If it is known, converting to Universal Time is straightforward.
- **3.2.42 measurement**: A measurement is a measurable observation that is received from a device.
- **3.2.43 non-certified interface**: This term represents any interface whose service and client components will not be certified by Continua. In some cases, these are proprietary interfaces that are unlikely to become certified at any time in the future. In other cases, it may represent an interface that has not been addressed by Continua yet, but could be in the future.
- **3.2.44 notification**: Information is sent to one or more components in the environment via regular packets in a data stream, or via some non-deterministic mode such as publishing events and measurements to subscribers. Notification is complementary to command and response.
- **3.2.45 observation**: An observation is an observable datum from the physical world.
- **3.2.46 Personal Health Gateway (PHG)**: One of the Continua reference capability classes. A Personal Health Gateway is a central point of control in the Continua architecture. The Personal Health Gateway contains a number of client components that use Personal Health Device interfaces (PHD-IFs) and services interfaces (Service-IFs) to access one or more services on other devices to coordinate data collection, data analysis, data sharing and alerting.
- **3.2.47 PHG application**: This is an application or a piece of software/program that is running on the PHG. The application implements a specific capability and implements one or more (client and/or service) components for the purposes of data collection, analysis and sharing.
- **3.2.48 Personal Health Device (PHD)**: A Personal Health Device is a device that houses a PHD interface service component that exposes the PHD interface. Examples of PHDs are glucose meters or blood pressure monitors.
- **3.2.49 Personal Health Devices interface (PHD-IF)**: Interface between a Personal Health Device (PHD) and Personal Health Gateway (PHG). See Continua PHD interface.

- **3.2.50 persistent session**: A component in the conceptual model of a Personal Health Gateway (PHG) that is administratively created. A persistent session stores and forwards observations to a Health & Fitness Service (HFS). Observations enter a persistent session for forwarding when the observation meets a set of criteria defined in admission rules associated with the particular persistent session.
- **3.2.51 personal healthcare monitoring report (PHMR, PHM report, PHM document)**: An XML document conforming to [HL7 CDA-PHMR]. The personal healthcare monitoring report is a document that carries personal health monitoring data. The data transmitted from the Sender is either in the form of a summary or in the form of raw data. The summarization may be a result of analysis by an authentic disease management service provider. The data has multiple characteristics including: representation of measurements captured by devices; representation of notes, summaries and other types of narrative information that may be added by caregivers or by the user themselves; and representation of graphs that may be added by intermediary devices that represent user health trends.
- **3.2.52 personal health record (PHR)**: The personal health record (PHR) is an electronic, universally available, lifelong resource of health information needed by individuals to make health decisions. Individuals own and manage the information in the PHR, which comes from healthcare providers and the individual. The PHR is maintained in a secure and private environment, with the individual determining rights of access. The PHR is separate from and does not replace the legal record of any provider.
- **3.2.53 privacy**: An aspect of system security (preventing undesired system use) that deals with providing access to the parties to which the information belongs and to parties that have explicitly been allowed access to certain information (also known as confidentiality).
- **3.2.54 quality of service (QoS)**: Quality of service is the collection of properties that define characteristics of an interface connection. The set of these properties includes aspects of the communication link such as reliability, latency, bandwidth, etc.
- **3.2.55 reference capability class**: The basis of the CDG framework includes a number of reference capability classes (PHD, PHG, HFS and HIS) where topology constraints are explicitly noted.
- **3.2.56** sensor: See sensor service component.
- **3.2.57** sensor information: The information provided by a sensor service component.
- **3.2.58 sensor service component**: A sensor service component allows access to digital representations of external conditions and events. This includes measurements of temperature, motion or electrical conditions.
- **3.2.59 service component**: A service component is a specific type of component used in the Continua architecture for any component that provides a service to a client component.
- **3.2.60** Services interface: See Continua Services interface.
- **3.2.61** simplicity: Simplicity is the property, condition, or quality of being simple or un-combined.
- **3.2.62 store and forward**: This is a technique that is often used by a device when the connection to a partner may be intermittent. The sender stores the data and transmits all stored data to its partner at a later moment in time (e.g., when the connection is available again). The most typical use of store and forward is with episodic data; however, technically this can also be used with continuous data.
- **3.2.63 streaming communication**: A continuous, uninterrupted flow of data (e.g., measurements and/or events) from one component to another. Typically, this data is sent in near real-time and contains data sampled at regular intervals. Multiple samples may be placed in a single

communication packet to utilize the network bandwidth efficiently. It is complementary to transaction communication and batch communication.

- **3.2.64 time code**: When relative time data is communicated, a time code is added to the data to indicate the relative time at which the data was collected, transmitted, or received.
- **3.2.65 time mark**: The term time mark is used in instances where either a time code or timestamp can be used.
- **3.2.66 timestamp**: When comparable local time or Universal Time data is communicated, a timestamp is added to indicate the time at which the data was collected, transmitted or received.
- **3.2.67 transaction communication**: A communication method where one component exchanges acknowledged notifications or command and responses with another component to ensure reliability. It is complementary to streaming communication and batch communication.
- **3.2.68 Universal Time**: This represents time (and date) with respect to some well-known reference point (e.g., UTC). Once synchronized, all devices that support Universal Time report the same time within the limits of clock drift error. Universal Time is complementary to relative time.

## 4 Abbreviations and acronyms

The CDG use the following abbreviations and acronyms:

AA HL7 Acknowledgement Accepted

AES Advanced Encryption Standard

AHD Application Hosting Device

AI Ageing Independently

AMM Adherence Medication Monitor
APB Authenticated Persistent Binding

APBI Authenticated Persistent Binding Identifiers

APDU Application Protocol Data Unit

API Application Programming Interface

APS Authenticated Persistent Session

ASN.1 Abstract Syntax Notation One - joint standard from ISO/ITU/IEC

ASTM American Society for Testing and Materials

ATNA Audit Trail and Node Authentication

BLE Bluetooth LE Interface

BMI Body Mass Index
BO Base Offset (time)

BPM Blood Pressure Monitor

BR/EDR Basic Rate/Enhanced Data Rate

CCC Certified Capability Class

CCCC Continua Certified Capability Class

CCD Continuity of Care Document

CCR Continuity of Care Record

CDA Clinical Document Architecture

CDG Continua Design Guidelines

CDO Care Delivery Organization

CE Compute Engine (deprecated)

CGM Continuous Glucose Monitor

CO Carbon monoxide

CRC Cyclic Redundancy Check

CTS Current Time Service (Bluetooth-SIG)

DEC Device Enterprise Communications

DEN Document Encryption

DG Design Guideline

DIM Device Information Model (from IEEE 11073)

DMO Disease Management Organization

DOC Device Observation Consumer

DOR Device Observation Reporter

DST Daylight Savings Time

E2E End-to-End

ebXML electronic business using extensible Markup Language

ECC Error Correcting Code

ECG Electrocardiograph

EDI Electronic Data Interchange

EHR Electronic Health Record

EMR Electronic Medical Record

EUI Extended Unique Identifier

FCS Frame Check Sequence

FIFO First-in, first-out

FTP File Transfer Protocol

GMDN Global Medical Device Nomenclature

GUID Globally Unique Identifier

HC Health Care

HCP Health Care Profile (Zigbee)

HDH hData Hierarchy

HDP Health Device Profile

HF Health & Fitness

HFS Health & Fitness Service

HIE Healthcare Information Exchange

HIPAA Health Insurance Portability and Accountability Act

HIS Healthcare Information System

HIS-IF Healthcare Information System Interface

HR Health Report

**HRF** hData Record Format

**HTTP** Hypertext Transfer Protocol

**HTTPS** Hypertext Transfer Protocol over Secure Socket Layer

IF Interface

IIHI Individually Identifiable Health Information

**INR International Normalized Ratio** 

ITI IT Infrastructure N-IF **Network Interface** ΙP Internet Protocol

L2CAP Logic Link Control and Adaptation Protocol

LE Low Energy

LED Light Emitting Diode

LIS **Laboratory Information Systems** 

LP Low Power

**MAC** Media Access Control

**MCAP** Multi-Channel Adaptation Protocol

**MDEP** MCAP Data End Point

**MDS** Medical Device System

**MITM** Man In The Middle

Message Queuing Telemetry Transport **MQTT** 

**MSH** Message Header

MTOM Message Transmission Optimization Mechanism

Nationwide Health Information Network **NHIN** 

**NFC** Near-field communication

OBR Observation request OBX

Observation result

Original Equipment Manufacturer **OEM** 

**Open Systems Interconnection** OSI

OUI Organizationally Unique Identifier

PC Personal Computer

**PCC** Patient Care Coordination

**PCD** Patient Care Device

PCD-01 IHE Patient Care Device Transaction 01 **PERS** Personal Emergency Response System

PHD Personal Health Device PHD-IF Personal Health Device Interface

**PHDC** Personal Healthcare Device Class

**PHG** Personal Health Gateway

**PHM** Personal Healthcare Monitoring

**PHMR** Personal Healthcare Monitoring Report

PHR Personal Health Record

PID Patient Identifier

PIN Personal Identification Number

**POTS** Plain Old Telephone Service

**PROM** Patient Reported Outcome Measure

**PSM** Power Status Monitor

**QFD Ouestionnaire Form Definition** 

QoS Quality of Service

**QRD** Questionnaire Response Document

**REST** Representational State Transfer

**RHIO** Regional Health Information Organization

**RLUS** Retrieve, Locate and Update Service

**RPM** Remote Patient Monitoring

**SABTE** Sleep Apnoea Breathing Therapy Equipment

**SAML** Security Assertion Markup Language

**SDP** Service Discovery Protocol

**SDU** Service Data Unit

**SDWG** Structured Documents Workgroup

SIG Special Interest Group **SMS Short Message Service** 

SOAP Simple Object Access Protocol

SpO2 Percentage of Oxygen Saturation in blood

SSL Secure Socket Layer **SSP** Secure Simple Pairing

ST

**STS** Security Token Service

Shoulder Tap

**TCP** Transmission Control Protocol

**TCWG** Test and Certification Working Group

**TLS Transport Level Security** 

**TWG Technical Working Group** 

UCUM Unified Code for Units of Measure

**UDH** User Data Header UDP User Datagram Protocol

USB Universal Serial Bus

UTC Coordinated Universal Time

v1Version 1

**VMD** Virtual Medical Device

Web Services Description Language WSDL

**XDM** cross-enterprise Document Media interchange

**XDR** cross-enterprise Document Reliable interchange

**XDS** cross-enterprise Document Sharing

XDS.b cross-enterprise Document Sharing-b

XMI. extensible Markup Language

XUA cross enterprise User Assertion

**ZHC** ZigBee Healthcare

#### 5 **Conventions**

This clause defines the format and terminology for the Design Guidelines (DGs) where the term Continua is used to designate the functionality and architectural elements defined in the DGs, or devices that are implemented according to it.

#### 5.1 DG terminology and conventions

#### 5.1.1 **DG** compliance classifiers

The details of each design guideline (DG) will carry a compliance classifier from the following set (adapted from [b-IETF RFC 2119]):

- **Shall** This term designates the minimum set of requirements that ensure interoperability and/or robust operation between components. All components and interfaces are expected to comply with these requirements when expressed in unconditional form. A conditional requirement expressed in the form, "If X, then Y" shall be implemented, means that the requirement "Y" must be met when the conditional aspect "X" applies to a given implementation.
- **Should** This term designates strongly recommended items. Under most circumstances, implementations include "should" requirements; however, it is recognized that there may exist valid reasons in particular circumstances where it is preferable not to implement a "should" requirement. These conditions must be carefully understood and weighed up given that this may reduce the interoperability of that product.
- May The use of this term highlights to product implementers features that "may" exist in the marketplace. All products must be prepared to interoperate with implementations that have and have not implemented the requirement. If optional features are included in a product, they must comply with the requirement to ensure interoperability with other implementations.

#### 5.1.2 **DG** font usage conventions

The following font usage conventions are used within the CDG to provide additional clarity:

Requirement terms are in **bold** font. The terms described in clause 5.1.1 are in **bold** font when used in the requirement sense.

## 5.1.3 DG format

This clause details the format of a DG, see an example in Table 5-1.

Table 5-1 – Design guideline example

Name	Description	Comments
PHD-IF-USB-Personal- Healthcare-v1.0	Continua USB service and client components <b>shall</b> implement the USB Personal Healthcare Device Class v1.0 plus the 15 Feb. 2008 errata, subject to the requirements listed below.	

The design guideline table heading categories are as follows:

- Name A unique label for the design guideline
- Description Text that describes the design guideline
- Comments Supplementary information about a design guideline such as a justification for it, dependencies, etc.

## **6** System overview

## **6.1 E2E** system architecture

This clause defines the end-to-end (E2E) architecture for the Continua ecosystem. The Continua architecture is used for several purposes:

- definition of common concepts
- definition of topology constraints for the Continua ecosystem
- serve as a basis for the guidelines framework by providing a basic structure, providing rules for refinement and extension of this structure and the association of guidelines with elements in this structure.

NOTE – In the CDG, "Continua architecture" and "Continua E2E architecture" are used interchangeably.

## 6.1.1 Devices, components, applications and interfaces

The Continua architecture distinguishes devices (physical entities) from components (logical entities) and applications (a software program). This distinction is general and not specific for Continua reference capability classes, Continua certified capability classes, or Continua logo-ed capability classes that are defined later in this document (see clause 6.1.4). Devices may host zero or more applications. An application may have one or more capabilities. A capability may then implement client and/or service components depending on the use case.

Devices, components and applications are depicted in Figure 6-1.

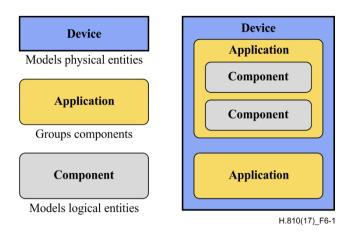


Figure 6-1 – Device, component and application

Components implement and require the implementation of a number of interfaces as shown in Figure 6-2.

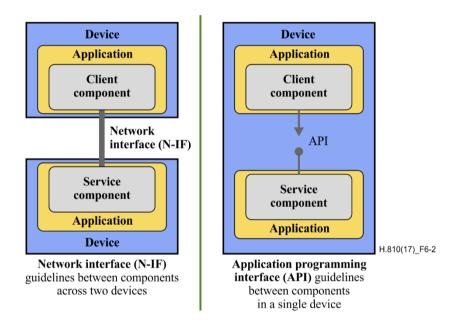


Figure 6-2 – Interfaces between components

The CDG makes the distinction between network interface (N-IF) guidelines and application programming interface (API) guidelines.

The graphical notation for a component implementing an API is shown in Figure 6-3.

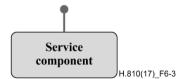


Figure 6-3 – Component implements API

The graphical notation for a component requiring the implementation of an API is shown in Figure 6-4.

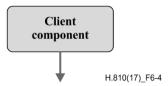


Figure 6-4 – Component requires the implementation of an API

The graphical notation for a component implementing a network interface specification is shown in Figure 6-5.

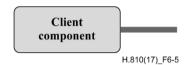


Figure 6-5 – Component implements a network interface

The graphical notation for a component requiring the implementation of a network interface is shown in Figure 6-6.



Figure 6-6 – Component requires implementation of a network interface

The main difference between an API and N-IF is that an API is an interface between components within a single device and N-IF is the interface between components on multiple devices.

For these design guidelines, the focus is on the interoperability between devices. Interoperability is enabled via the characteristic behaviour of devices found in a communications system. There are fundamental characteristics that manifest as part of the interface specifications that define the configuration and formats to facilitate interoperability. These specifications are the contracts between devices that ensure that a dialogue can occur.

Figure 6-7 shows the current focus of Continua design guidelines. For Continua the current focus is on the interoperability between two devices i.e., network interface guidelines. In future versions of Continua there might be a need for a common middleware, which would provide interfaces to different applications running on the same device, hence the API guidelines might fall under the scope of Continua.

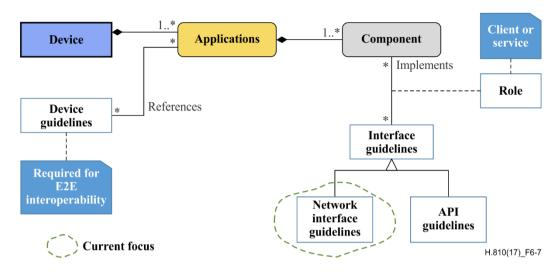


Figure 6-7 – Current focus of Continua design guidelines

## 6.1.2 Design guideline types

Interface guidelines are implemented by zero or more components and a component may implement zero or more interface guidelines. Interface guidelines can be created for APIs as well as N-IFs.

For the CDG, the focus is on device interoperability. This implies a focus on N-IF guidelines. In future versions of the CDG, there may be a need for common middleware that gives a unified view for services and clients on the different service N-IFs. The API guidelines will then fall under the CDG scope as well.

Interface guidelines enable interoperability across a single interface. Device guidelines are specified to enable E2E interoperability (interoperability across interfaces) and interaction with the environment.

This version of the CDG contains both interface guidelines and device guidelines.

## 6.1.3 Reference capability classes and system topology

Devices are physical entities that can host a number of applications, where an application is a program that implements a specific functionality and implements one or more (client and/or service) components. The Continua E2E architecture distinguishes different reference capability classes based on the component classes hosted on that device.

The current Continua E2E architecture distinguishes the following reference capability classes:

- Personal Health Device (PHD): This is a reference capability class that implements at least one PHD-IF service component. Real word examples of PHD-IF service components include pulse oximeter, blood pressure monitor, thermometer or weighing scales capabilities classes, where the physical transport media could be BLE, ZigBee, Bluetooth BR/EDR, USB or NFC.
- Personal Health Gateway (PHG): This is a reference capability class that implements at least one PHD-IF client component or services-IF client component. An example of a PHD-IF client component is an app (e.g., running on smart phone) that collects observations (e.g., vital signs measurements) from PHD-IF service components.
- Health & Fitness Service (HFS): This is a reference capability class that implements at least one services-IF service component or HIS-IF client component. An example of a services-IF service component is a remote server that collects observations (e.g., vital signs

- measurements from PHD devices or questionnaire responses) from a services-IF client component.
- Healthcare Information System (HIS): This is a reference capability class that implements at least one HIS-IF service component. An example of a HIS-IF service component is a General Physician EMR that is able to receive personal health monitoring (PHM) documents from a HIS-IF client component.

Figure 6-8 shows the definitions and graphical notation of reference capability classes.

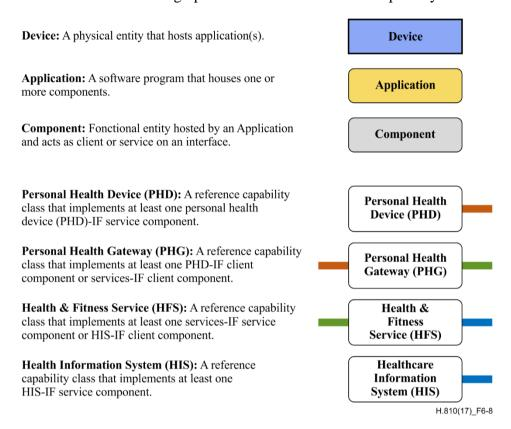


Figure 6-8 – Definitions and graphical notation

The distinction between the different interfaces is based on architectural dimensions (e.g., whostakeholders, where-geography and what-functions and features). The highest level (the basis for the reference device classes) has the following dimensions:

- Personal Health Devices interface. This is the interface used by Personal Health Devices (e.g., blood pressure meter, pulse oximeter, thermometer) in order to report observations (measurements) taken by these devices to a Personal Health Gateway (e.g., a health and fitness app on a smartphone or tablet or dedicated hub) usually in the home but not necessarily. The key stakeholder here is the user (e.g., a user suffering from a chronic condition such as COPD or diabetes).
- Services interface. This is the interface used by a Personal Health Gateway (e.g., a health and fitness app on a smartphone, tablet or dedicated hub) in order to forward collected observations (or measurements) from Personal Health Devices to a remote HFS service provider. An example of the remote health and fitness service is a telehealth service provided by a home health agency (HHA). The HFS could be hosted in the cloud. Some of the key stakeholders could be a skilled nurse or a remote coach for diet or fitness.
- Healthcare Information System interface. This is the interface used by a HFS in order to report and share patient data with a Healthcare Information System (HIS). Examples of

HISs are EMR, PHRs, EHRs, laboratory information systems (LIS), etc. One of the key stakeholders for HIS are the care providers such as general physicians.

The topology constraints for the Continua ecosystem are defined using the reference capability classes described above. These reference capability classes provide an abstract model for real-world devices and are the basis for further specialization. A Personal Health Device could be further specialized on the type of transport media being used such as NFC, Bluetooth, ZigBee and USB.

The Continua reference topology imposes a number of constraints on how reference capability classes are physically connected. Figure 6-9 shows the Continua reference topology.



Figure 6-9 – Reference topology

This reference topology gives the following rules for the topology of the Continua ecosystem:

- Personal Health Device "can serve" 0 or more Personal Health Gateways at a time.
- A Personal Health Gateway "can use" 0 or more Personal Health Devices at a time.
- Health & Fitness Services "can serve" 0 or more Personal Health Gateways at a time.
- Health & Fitness Service "can use" 0 or more Healthcare Information Systems at a time.
- Healthcare Information System "can serve" 0 or more Health & Fitness Services at a time.

### 6.1.4 Reference, certified and logo-ed capability classes

Reference capability classes form the (abstract) basis for the guidelines framework. Based on the reference capability classes, a large number of specializations are possible. These include certified capability classes and logo-ed capability classes.

It is desirable to define a number of certifiable guidelines. Certification only makes sense for entities that are part of the Continua E2E architecture (reference capability classes). However, there is a requirement for further specialization of these classes. An example is the certification of a PHD weighing scales capability instead of just a Personal Health Device. The architecture does not define the certified capability classes but does impose the constraint that the certified capability classes are a specialization (possibly indirect) of at least one reference capability class. Vendors can create a product that satisfies the associated guidelines for more than one certified capability class. These products (e.g., a Personal Health Gateway that supports the collection of observations from a

range of PHD capabilities (e.g., pulse oximeter, weighing scales) can receive multiple CDG-compliant certificates. Product literature should clearly denote the certified capability classes supported by that product.

The need or desire to add logos to physical devices or applications is recognized as it signifies interoperability. Adding logos only makes sense if a device or application implements a Continua capability class and it is certified (certified capability classes). Usually a certified capability class will match a logo-ed certified capability class, however this is not always the case. For example, authenticated persistent session certified device class will be an un-logo-ed certified device class as it is an infrastructure component and does not deliver full out of the box interoperability between the two certified devices.

For the rest of the certified capability classes in this version of the CDG, the logo-ed capability classes match the certified capability classes. In addition to the Continua logo for implementing a certified capability, a device or application may use a logo from other base standard bodies such as for example, Bluetooth, USB or ZigBee. A device or application shall list the capabilities for which it has obtained the certification.

#### 6.1.5 Other views of the architecture

Continua has defined its own architectural concepts for the personal health ecosystem based on the use cases provided by the member companies in this domain. The concepts have been defined taking into account different stakeholders such as users of the system, operators of the system and providers of the system. However different views of the Continua reference architecture and capabilities defined within this architecture are possible. Figure 6-10 below depicts key concepts pertaining to systems and their architectures as a context for understanding the practice of architecture description. For more background information, consult [b-ISO/IEC IEEE 42010].

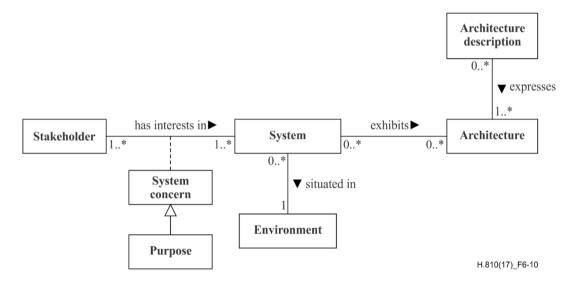


Figure 6-10 – Context of architecture description [b-ISO/IEC IEEE 42010]

Figure 6-11 describes the conceptual model for an architecture description. It is used to describe an architecture for a system of interest. For more background information, consult [b-ISO/IEC IEEE 42010].

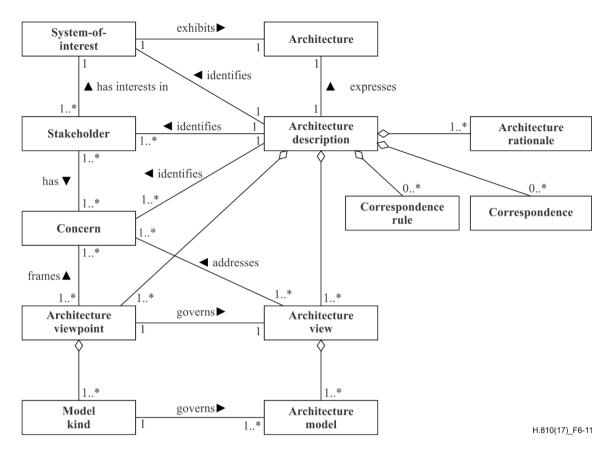


Figure 6-11 – Conceptual model of an architecture description

For example, Continua reference architecture and concepts can be easily translated and represented using concepts and views defined by Integrating Healthcare Enterprise (IHE). IHE has the following concepts:

- Integration profile: The integration profile solves specific integration problems and is a representation of a real-world capability that is supported by a set of actors that interact through transactions. It avoids having two different mechanisms to do the same thing.
- Actor: An actor is an information system or a component of an information system that
  produces, manages or acts on categories of information required by operational activities in
  the enterprise. Actors are assigned to profiles when they have a role to fill.
- Transaction: A transaction is an interaction between actors that communicate the required information through standard-based messages. A transaction should complete a specific task and should usually select a single standard for one single task.

### 6.1.5.1 PHD-IF: Communicate PCHA data transaction

The following sub-clauses show how to represent Continua PHD-IF capabilities using IHE concepts and terminologies.

### 6.1.5.1.1 Scope

A "communicate PCHA data transaction" is used to transfer measurement data from PHD sensor data source actors to an appropriate consumer in a standardized manner. This transaction allows a single sensor data consumer actor to process data from any compliant sensor device (blood pressure cuffs, glucose meters, coagulation meters, sleep apnea breathing therapy equipment, etc.)

This transaction is typically the only point at which a human is involved. Once the measurement data is received by the sensor data consumer, the process of delivering the data to its final destination in its final form at a content consumer is automated [IHE RPM Profile].

### **6.1.5.1.2** Actor roles

Figure 6-12 shows a diagram of the "communicate PCHA data transaction" use case.

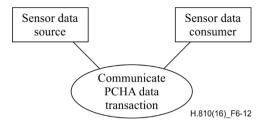


Figure 6-12 – Use case diagram

Table 6-1 – Actor roles

Actor:	Sensor data source
Role:	This actor is responsible for taking the measurement on the patient, packaging it into a standardized form and sending it to a consumer in a standardized manner.
Actor:	Sensor data consumer
Role:	This actor receives measurement data from one or more sensor data source actors (sensor devices)

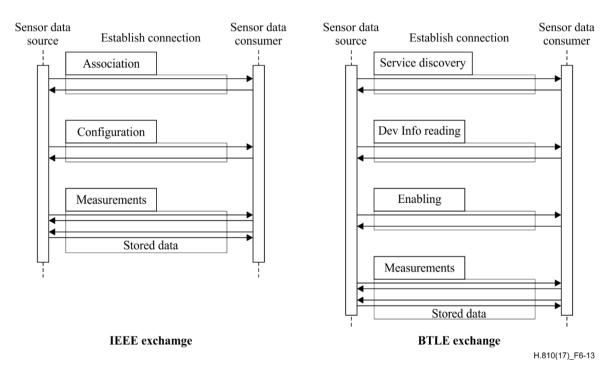


Figure 6-13 – PHD-IF communicate PCHA data transaction

Figure 6-13 illustrates the sequence of events that take place in the two different implementations of the PCHA transaction. In both cases there is a series of exchanges that allow the sensor data consumer to either receive or request measurement data from the sensor data source. It should be noted that the sensor data consumer only requests data from the sensor data source if the sensor data source indicates that it has permanently stored data.

### 6.1.6 Compatibility

### 6.1.6.1 Compatibility definitions

### **Extensibility**

This is the ability to extend a system (design-time) with new capabilities and applications over time with minimal effort (sometimes confused with forward compatibility).

### **Backward compatibility**

This is the ability of a system to interoperate (run-time) with other systems that were designed for earlier versions of that system. See Figure 6-14.

### Forward compatibility (robustness, future-proofness):

This is the ability of a system to accept input (run-time) from other systems that were designed for later versions of that system. See Figure 6-14.

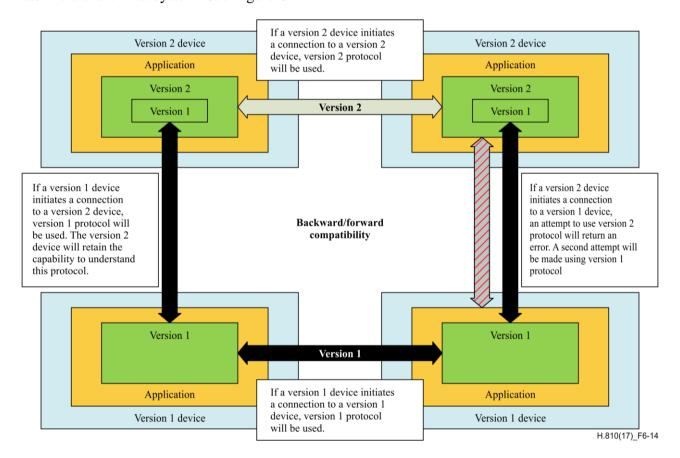


Figure 6-14 – Backward compatibility and forward compatibility philosophy

#### **6.1.6.2** Compatibility philosophy

The Continua E2E architecture should have the flexibility to incorporate reasonable future changes. On the other hand, devices need to maintain interoperability (as much as possible) when guidelines evolve over time. Additionally, devices based on different versions also need to interoperate. This clause provides a logical analysis of the principles to be taken into account in the definition of network interface specifications. These principles address the proper definition of a network interface specification, as well as the constraints on the evolution of these specifications. The aim is

that two devices based on different versions of the guidelines are compatible and together they provide the functionality expected from the oldest version of the guidelines involved.

A network interface specification consists of:

- interoperable protocol
- semantics of command and messages
- common data format and data specializations
- commands and exchange protocol
- consistent communication framework
- transport / network protocol
- network

Network interface specifications will evolve over time. For extensibility and compatibility, multiple versions of a network interface specification are considered. This provides guidance on how the network interface specifications were allowed to evolve.

To address the concerns with respect to extensibility and compatibility, the following are guidelines for the definition and evolution of network interface specifications:

- A component should have well-specified behaviour for all possible inputs. Only unknown portions of messages / commands are ignored. A component should not crash on any input (forward compatible). When a message (or parts thereof) is not understood, a warning should be returned.
- Messages / commands are extended in later versions. Semantics of the extended messages / commands should include the semantics of the original message (extensibility).
- Semantics of messages / commands should not change in later versions (backward compatible).
- Messages / commands are not removed in later versions (backward compatible).
- The consistent communication framework is only replaced by a backward compatible framework in later versions (backward compatible).
- The transport / network protocol are only replaced by a backward compatible protocol in later versions (backward compatible).
- The network is only replaced by a backward compatible network in later versions (e.g., USB 1.0 by USB 2.0) (backward compatible).

NOTE – The guidelines listed above allow for vendor-specific extensions (first bullet). The last five bullets targeting backward compatibility are probably not realistic to maintain indefinitely. However, messages, commands, consistent communication framework, transport / network protocol and network are supported by components for at least two versions after they were marked as deprecated.

### **6.1.7** Quality of service strategy

#### 6.1.7.1 General overview

The ability to transfer quality of service (QoS) information from component to component is an important requirement on the Continua architecture. This clause defines the CDG approach to enable the transfer of QoS information between components.

Quality of service (QoS) is a very broad area with numerous attributes. A representative list of QoS attributes includes:

1. reliability

- 2. latency
- 3. bandwidth
- 4. forward and reverse channel set up / tear down times
- 5. monetary cost
- 6. energy cost (often useful in wireless communications).

There are certainly others. All attributes are not equally applicable to all applications or to all transport technologies.

In the area of healthcare communications, reliability and latency are considered the most important attributes that need to be managed effectively and thus are addressed in the design guidelines. It is envisioned that other QoS attributes are addressed as the Continua ecosystem grows, expands and develops new uses.

### 6.1.7.2 Reliability and latency

At the extreme, there is a trade-off between the application reliability and latency attributes when deciding which of these two attributes is more important to a particular piece of data.

- 1. There are times when *low* latency is more important than reliability. It is acceptable to drop "some" data as a trade-off to getting the data quickly. For example, when sending real-time waveform data, it is more important to get the data sent quickly versus an absolute guarantee that all data has been delivered.
- 2. There are times when the *best* reliability is more important than timeliness. For instance, sometimes it is required that all data is transmitted correctly and it is acceptable to wait for data to be retransmitted (delayed) to achieve this correctness guarantee.

Table 6-2 maps the data transfers involved in CDG use cases across latency and reliability vectors. The boxes with icons denote the latency and reliability combinations that are, or could be utilized by CDG use cases. For more detail on the meaning and use of the reliability/latency pairs in these boxes, see clause 6.1.7.5. Best results would be achieved if all transport technologies could operate in the lower right corner of Table 6-2 (i.e., best reliability and low latency, such as a processor bus with an error correcting code (ECC). However, typical inter-device transport technologies cannot achieve this.

Reliability.latency bin		Relative reliability		
		Good	Better	Best
Latency	Very high			best.veryhigh
(overall E2E)	High			best.high
	Medium	good.medium	better.medium	best.medium
	Low	good.low		

Table 6-2 – Reliability and latency

### **6.1.7.3** Reliability vector

The reliability terms **good**, **better** and **best** from Table 6-2 are not absolute definitions, but rather 'relative' definitions based upon the transport technology of interest. In other words, **best** reliability  $\geq$  **better** reliability  $\geq$  **good** reliability with respect to the statistical likelihood of transmitting the data successfully. While there are no absolute definitions, notice that:

- 1. The *good* application reliability requirement corresponds to the "no guarantees" data path or the "lossy" data path options of any given transport technology (i.e., the least stringent reliability characteristics option).
- 2. The *best* application reliability requirement corresponds to a given transport technology's most reliable data transfer mechanism. This is typically an acknowledged transport data transfer service that is explicitly aware of the successfully transferred data.

The following is a casual definition (by way of example) for the use of these three healthcare application reliability modes. Consider a viewable waveform, a blood pressure measurement and a "life threatening" alarm.

- 1. For the viewable waveform, it is acceptable for 'some' data to be lost in transmission. The waveform information is continuously flowing and the loss of 'some' data in the waveform display does not cause any degradation in the clinician's ability to interpret the waveform. This maps to *good* reliability.
- 2. A "life threatening" alarm is an asynchronous and significant event. Every moment counts in response to this alarm. The highest reliability and the most robust data path are typically used for these events. This maps to *best* reliability.
- 3. For a blood pressure measurement, the measurement is an infrequent, but repeatable, event. If a single measurement was lost in transmission, while not desirable by any means, it would typically not have a dramatic impact on the person. This maps to *better* reliability.

Thus, from the overall application point of view, **best** reliability  $\geq$  **better** reliability  $\geq$  **good** reliability.

### 6.1.7.4 Latency vector

The terms very high, high, medium and low from Table 6-2 are also relative definitions based upon the transport technology of interest. In the context of personal healthcare, very high latency typically refers to a maximum of 100 seconds, high latency typically refers to a maximum of 10 seconds, medium latency typically refers to a maximum of 1 second, and low latency typically refers to a maximum of 100 milliseconds. However, these latencies are transport-dependent and the actual values may change based on the transport.

### 6.1.7.5 Reliability.Latency pairs

The following text provides further details on the six bins identified in Table 6-2.

NOTE – In the current version of the CDG, only the good.medium and best.medium bins are utilized. Future versions of the CDG could use additional bins.

- 1. **good.low:** This bin provides 'good' reliability with low end-to-end transport latency. Some additional characteristics are:
  - 'good' relative reliability needs
  - the sampled analogue data can easily be grouped together
  - overall end-to-end latency =  $\sim 100$  ms (relative to transport).
- 2. **good.medium:** This bin provides 'good' reliability with medium end-to-end transport latency. Some additional characteristics are:
  - 'good' relative reliability needs
  - the sampled analogue data can easily be grouped together
  - overall end-to-end latency =  $\sim 1$  s (relative to transport).
- 3. **better.medium:** This bin provides 'better' reliability with medium end-to-end transport latency. Some additional characteristics are:
  - 'better' relative reliability needs

- a measured parameter (blood pressure, blood oxygen saturation (SpO2), heart rate, etc.)
- overall end-to-end latency =  $\sim 1$  s (relative to transport).
- 4. **best.medium:** This bin provides 'best' reliability with medium end-to-end transport latency. Some additional characteristics are:
  - 'best' relative reliability needs
  - also known as get/set device parameters; also known as events and/or notifications; also known as request/response
  - control/status of both physiological and equipment functionality
  - overall end-to-end latency =  $\sim$ 1 s (relative to transport).
- 5. **best.high:** This bin provides 'best' reliability with high end-to-end transport latency. Some additional characteristics are:
  - 'best' relative reliability needs
  - both physiological driven alarms and equipment issued alarms
  - overall end-to-end latency =  $\sim 10$  s (relative to transport).
- 6. **best.veryhigh:** This bin provides 'best' reliability with very high end-to-end transport latency. Some additional characteristics are:
  - 'best' relative reliability needs
  - print, transfer or exchange of summaries, reports or histories
  - overall end-to-end latency =  $\sim 100$  s (relative to transport).

### 6.1.8 End-to-end security

Security is essential in dealing with medical information that is very sensitive in nature. The design guidelines have been developed so that it supports the development of secure systems.

Security, for its own sake, may be excessive, making it unnecessarily expensive, or it may be insufficient, creating unacceptable risk. Furthermore, security requirements are not static and tend to become more stringent over time. Therefore, security must be considered holistically.

Table 6-3 lists the confidentiality, integrity and availability requirements considered in the design guidelines. Advanced security and privacy requirements such as identity management, non-repudiation of origin and consent management are included. Confidentiality signifies that data is accessible only to those who have the right to know. Integrity is the assurance that data has not been tampered with or modified in any way to undermine its authenticity. Availability denotes having timely access to information. Identity management enables the management of user identities across the Continua E2E architecture, hence associating health information with the right individuals. Non-repudiation of origin is provided through the use of digital signatures and guarantees that the sender of information cannot later deny (or repudiate) having sent the information. Consent management enables patients to provide and manage their consent preferences, which serves as a basis for governing access to and usage of their individual identifiable health information.

Table 6-3 – An overview of security technologies used in the design guidelines

Standard bodies	Security standard	Security requirements	Interface
IETF	TLS v1.0 [IETF RFC 2246]	Confidentiality, integrity and authentication	HIS-IF
IHE, IETF	IHE XDM (S/MIME) [IHE ITI TF-1 XDM]	Confidentiality, integrity and	HIS-IF

Table 6-3 – An overview of security technologies used in the design guidelines

Standard bodies	Security standard	Security requirements	Interface
		authentication	
IHE, OASIS	[IHE ITI TF-1 XUA], [IHE TFS XUA++]	Entity authentication	HIS-IF
IHE, HL7	IHE ITI-44: Patient Identity Feed HL7 V3, IHE ITI-45: PIXV3 Query transaction, IHE ITI-47: Patient Demographics Query HL7 V3 transaction [IHE ITF PIX PDQ]	Identity management	HIS-IF
HL7	IG for HL7 CDA R2 Consent Directive [HL7 CDA CD]	Consent management	Services-IF, HIS-IF
IHE, W3C, IETF	XML Encryption Specification [W3C XMLENC] IHE Document Encryption (DEN) Profile [IHE ITI DEN]	Consent enforcement	Services-IF
IHE, IETF	IHE Document Encryption (DEN) Profile [IHE ITI DEN]	Consent enforcement	HIS-IF
IHE, W3C	IHE Document Digital Signature (DSG) [IHE TFS DSG]	Non-repudiation of origin	HIS-IF
IHE	IHE ATNA [IETF RFC 3881]	Auditing	Services-IF, HIS-IF
OASIS, IETF	WS-I BSP (TLS v1.0) [OASIS WS-I BSP], TLS v1.1 [IETF RFC 4346]	Confidentiality, integrity and service authentication	Services-IF
IETF, OASIS	WS-I BSP (WS-Security + SAML 2.0) [OASIS WS-I BSP], OAuth 2.0 [IETF RFC 6749]	Entity authentication	HIS-IF
Bluetooth SIG, Inc., Zigbee Alliance	ZigBee security [ZigBee HCP], Bluetooth security [Bluetooth HDPv1.1]	Confidentiality, integrity and authentication	PHD-IF

### 6.1.9 Overview of standards used across PHD-IF

Table 6-4 provides an overview of standards used across PHD-IF, along with the purpose of using a specific standard.

Table 6-4 - An overview of standards used across PHD-IF

Standards body	Specific standard	Functionality / Purpose of using this standard	Which of the ISO/OSI 7 layers?
ISO/IEEE	11073-104xx	Application level services, protocol, data semantics and formats for PHD devices	

Table 6-4 - An overview of standards used across PHD-IF

Standards body	Specific standard	Functionality / Purpose of using this standard	Which of the ISO/OSI 7 layers?
Bluetooth SIG	Core specification	Wireless transport connection (in two transport technologies – BR/EDR and LE)	Layer 1 to 4: Transport Network
	Health device profile (HDP)	Shim between Bluetooth and IEEE 11073	Layer 4: Transport
	Gatt profiles and services	Application level services, protocol, data semantics and formats for medical and sport & fitness devices	Layer 5 to 7: Session Application
	PHD Transcoding White Paper	Maps BLE observations to IEEE 11073 observations	Layer 7 / Application
ZigBee	ZigBee specification	Wireless transport link	Layer 1 to 4: Transport Network
	Health care profile (HCP)	Shim between ZigBee and IEEE 11073	Layer 4: Transport
USB	USB 2.0	Wired transport connection	Layer 1 to 4: Transport Network
	USB device class definition for personal healthcare devices (PHDC)	Shim between USB and IEEE 11073	Layer 4: Transport
NFC Forum	NFC Data Exchange Format (NDEF) Technical Specification, Version 1.0	Touch transport	Layer 1 to 4: Transport Network
	NFC logical link control protocol (LLCP) technical specification, Version 1.1		
	Personal health device communication (PHDC)	Shim between NFC and IEEE 11073	Layer 4: Transport

## **Bibliography**

[b-ATOM Schema] The Atom Syndication Format schema.

https://web.archive.org/web/20150307045002/http://www.kbcafe.com/rss/atom.

xsd.xml (web archive version)

[b-Bluetooth Discovery] Bluetooth SIG (2008), Bluetooth Discovery White Paper,

Version 1.0.

https://www.bluetooth.org/DocMan/handlers/DownloadDoc.ashx?doc\_id=14484

1& ga=1.22308216.2145017682.1452074883

[b-Bluetooth HDPIP] Bluetooth SIG, Health Device Profile Implementation Guidance

Whitepaper, Version 1.0.

https://www.bluetooth.org/docman/handlers/downloaddoc.ashx?doc\_id=225927

[b-Bluetooth SSP UI] Bluetooth SIG (2007), Bluetooth User Interface Flow Diagrams

for Bluetooth Secure Simple Pairing Devices White Paper,

Version 1.0.

https://www.bluetooth.org/Technical/Specifications/whitepapers.htm

[b-Bluetooth SSP UM] Bluetooth SIG (2007), Bluetooth Secure Simple Pairing Usability

Metric White Paper, Version 1.0.

https://www.bluetooth.org/Technical/Specifications/whitepapers.htm

[b-Bluetooth SSP UT] Bluetooth SIG (2007), Bluetooth Secure Simple Pairing User

Terminology White Paper, Version 1.0.

https://www.bluetooth.org/Technical/Specifications/whitepapers.htm

[b-CHA CMG] Personal Connected Health Alliance (2012-10), Implementation

Guidelines for Cellular Modems Embedded into Medical Devices

1.0.

http://www.continuaalliance.org/sites/default/files/Implementation Guidelines fo

r\_Cellular\_Modems\_Embedded\_into\_Medical\_Devices.pdf

[b-CHA UI] Personal Connected Health Alliance (2007-12),

Recommendations for Proper User Identification in Continua

Version 1—PAN and xHR Interfaces, Version 1.0. https://cw.continuaalliance.org/document/dl/download/3734

[b-CHA USB-PHDC] Personal Connected Health Alliance (2012-03),

Recommendations for Continua USB PHDC Device Driver

Interoperability, Version 1.0.

http://www.continuaalliance.org/sites/default/files/WP\_ContinuaUSB-

PHDC Interop.pdf

[b-DIRECT] US Department of Health and Human Services Health

Information Technology DIRECT Project

http://www.healthit.gov/policy-researchers-implementers/direct-project

[b-FIPS PUB 180-2] NIST FIPS PUB 180-2 (2002-08), Secure Hash Signature

Standard (SHS).

http://csrc.nist.gov/publications/PubsFIPS.html#fips180-4

[b-GSM/UMTS] ETSI TS 123 040 V11.3.0 (2012-10), Digital cellular

telecommunications system (Phase 2+); Universal Mobile

Telecommunications System (UMTS); Technical realization of the Short Message Service (SMS) (Equivalent to 3GPP TS 23.040

version 11.3.0 Release 11)

http://www.etsi.org/deliver/etsi\_ts/123000\_123099/123040/11.03.00\_60/ts\_1230

40v110300p.pdf

[b-HL7 CDA IHE HSC] Health Level Seven (2012-07), HL7 Implementation Guide for CDA Release 2: IHE Health Story Consolidation, DSTU Release 1.1 (US Realm) http://www.hl7.org/implement/standards/product\_brief.cfm?product\_id=258 [b-HL7 V3IG MSSP] Health Level Seven (2013-04), HL7 Version 3 Implementation Guide: Medication Statement Service Profile Using hData, Release 1. http://www.hl7.org/implement/standards/product\_brief.cfm?product\_id=299 IEEE Std 802.15.4 (2011), IEEE Standard for Local and [b-IEEE 802.15.4] metropolitan area networks. Part 15.4: Low-Rate Wireless Personal Area Networks (LR-WPANs). http://dx.doi.org/10.1109/IEEESTD.2011.6012487 [b-IETF RFC 2119] IETF RFC 2119 (1997), Key words for use in RFCs to Indicate Requirement Levels. http://tools.ietf.org/html/rfc2119 [b-IETF RFC 2437] IETF RFC 2437 (1998), PKCS #1: RSA Cryptography Specifications Version 2.0. http://tools.ietf.org/html/rfc2437 [b-IETF RFC 3370] IETF RFC 3370 (2002), Cryptographic Message Syntax (CMS) Algorithms. https://datatracker.ietf.org/doc/rfc3370/ [b-IETF RFC 5321] IETF RFC 5321 (2008), Simple Mail Transfer Protocol (SMTP) Protocol. https://datatracker.ietf.org/doc/rfc5321/ [b-IHE ITI TF-1 PDQ] IHE TF-1 PDQ (2009), IHE Patient Demographic Query (PDQ) profile. http://wiki.ihe.net/index.php?title=Patient Demographics Query [b-IHE ITI TF 2 R4] IHE ITI TF 2 R4 (2007), IT Infrastructure Technical Framework Volume 2 (ITI TF-2) Transactions Revision 4.0, Final Text. http://www.ihe.net/Technical Framework/upload/IHE ITI TF 4.0 Vol2 FT 200 7-08-22.pdf [b-IHE PCC TF 2] IHE PCC TF-2/Bindings, IHE Patient Care Coordination Bindings. http://wiki.ihe.net/index.php?title=PCC\_TF-2/Bindings [b-ISO 27000] ISO 27000 (2012), Information technology – Security techniques - Information security management systems - Overview and vocabulary. http://www.iso.org/iso/catalogue\_detail?csnumber=56891 [b-ISO/IEEE 11073-10101] ISO/IEEE 11073-10101: 2004, *Health informatics – Point-of*care medical device communication – Part 10101: Nomenclature. https://www.iso.org/standard/37890.html [b-ISO/IEEE 11073-30200] ISO/IEEE 11073-30200: 2004, *Health informatics – Pont-of-care* medical device communication – Part 30200: Transport profile -Cable connected. https://www.iso.org/standard/33669.html [b-ISO/IEC IEEE 42010] ISO/IEC/IEEE 42010:2011, Systems and software engineering -Architecture description. https://www.iso.org/standard/50508.html ONC DIRECT Project (2012-07), Applicability Statement for [b-ONC-DIRECT-AS] Secure Health Transport Version 1.1.1 http://wiki.directproject.org/Applicability+Statement+for+Secure+Health+Transp

[b-ONC-DIRECT-X] ONC-DIRECT Project (2011-03), XDR and XDM for Direct

Messaging.

http://wiki.directproject.org/XDR+and+XDM+for+Direct+Messaging

[b-SNOMED CT] International Health Terminology Standards Development

Organization, SNOMED CT (Systematized Nomenclature of

Medicine - Clinical Terms).

http://www.ihtsdo.org/

[b-UCUM] The Unified Code for Units of Measure, Gunther Schadow,

Clement J. McDonald, 1998-2008.

http://unitsofmeasure.org/trac/

# SERIES OF ITU-T RECOMMENDATIONS

Series A	Organization of the work of ITU-T
Series D	Tariff and accounting principles and international telecommunication/ICT economic and policy issues
Series E	Overall network operation, telephone service, service operation and human factors
Series F	Non-telephone telecommunication services
Series G	Transmission systems and media, digital systems and networks
Series H	Audiovisual and multimedia systems
Series I	Integrated services digital network
Series J	Cable networks and transmission of television, sound programme and other multimedia signals
Series K	Protection against interference
Series L	Environment and ICTs, climate change, e-waste, energy efficiency; construction, installation and protection of cables and other elements of outside plant
Series M	Telecommunication management, including TMN and network maintenance
Series N	Maintenance: international sound programme and television transmission circuits
Series O	Specifications of measuring equipment
Series P	Telephone transmission quality, telephone installations, local line networks
Series Q	Switching and signalling, and associated measurements and tests
Series R	Telegraph transmission
Series S	Telegraph services terminal equipment
Series T	Terminals for telematic services
Series U	Telegraph switching
Series V	Data communication over the telephone network
Series X	Data networks, open system communications and security
Series Y	Global information infrastructure, Internet protocol aspects, next-generation networks, Internet of Things and smart cities
Series Z	Languages and general software aspects for telecommunication systems