TELECOMMUNICATION STANDARDIZATION SECTOR OF ITU

H.450.6

SERIES H: AUDIOVISUAL AND MULTIMEDIA SYSTEMS Supplementary services for multimedia

Call waiting supplementary service for H.323

ITU-T Recommendation H.450.6

(Previously CCITT Recommendation)

## ITU-T H-SERIES RECOMMENDATIONS

## **AUDIOVISUAL AND MULTIMEDIA SYSTEMS**

Characteristics of transmission channels used for other than telephone purposes	H.10–H.19
Use of telephone-type circuits for voice-frequency telegraphy	H.20-H.29
Telephone circuits or cables used for various types of telegraph transmission or simultaneous transmission	H.30-H.39
Telephone-type circuits used for facsimile telegraphy	H.40-H.49
Characteristics of data signals	H.50-H.99
CHARACTERISTICS OF VISUAL TELEPHONE SYSTEMS	H.100-H.199
INFRASTRUCTURE OF AUDIOVISUAL SERVICES	
General	H.200-H.219
Transmission multiplexing and synchronization	H.220-H.229
Systems aspects	H.230-H.239
Communication procedures	H.240-H.259
Coding of moving video	H.260-H.279
Related systems aspects	H.280-H.299
Systems and terminal equipment for audiovisual services	H.300-H.399
Supplementary services for multimedia	H.450-H.499

 $For {\it further details, please refer to ITU-TList of Recommendations.}$ 

#### **ITU-T RECOMMENDATION H.450.6**

#### CALL WAITING SUPPLEMENTARY SERVICE FOR H.323

## **Summary**

This Supplementary Service describes the procedures and the signalling protocol for the Call Waiting supplementary service (SS-CW) in H.323 (Packet based multimedia communications systems) networks.

SS-CW permits a served user while being busy to be informed of an incoming call with an indication. The user then has the choice of accepting, rejecting or ignoring the waiting call. The user calling the busy party is informed about the call waiting condition.

This Recommendation makes use of the "Generic functional protocol for the support of supplementary services in H.323" as defined in Recommendation H.450.1.

#### **Source**

ITU-T Recommendation H.450.6 was prepared by ITU-T Study Group 16 (1997-2000) and was approved under the WTSC Resolution No. 1 procedure on 27 May 1999.

#### **FOREWORD**

ITU (International Telecommunication Union) is the United Nations Specialized Agency in the field of telecommunications. The ITU Telecommunication Standardization Sector (ITU-T) is a permanent organ of the ITU. The ITU-T is responsible for studying technical, operating and tariff questions and issuing Recommendations on them with a view to standardizing telecommunications on a worldwide basis.

The World Telecommunication Standardization Conference (WTSC), which meets every four years, establishes the topics for study by the ITU-T Study Groups which, in their turn, produce Recommendations on these topics.

The approval of Recommendations by the Members of the ITU-T is covered by the procedure laid down in WTSC Resolution No. 1.

In some areas of information technology which fall within ITU-T's purview, the necessary standards are prepared on a collaborative basis with ISO and IEC.

#### NOTE

In this Recommendation the term *recognized operating agency (ROA)* includes any individual, company, corporation or governmental organization that operates a public correspondence service. The terms *Administration, ROA* and *public correspondence* are defined in the *Constitution of the ITU (Geneva, 1992)*.

#### INTELLECTUAL PROPERTY RIGHTS

The ITU draws attention to the possibility that the practice or implementation of this Recommendation may involve the use of a claimed Intellectual Property Right. The ITU takes no position concerning the evidence, validity or applicability of claimed Intellectual Property Rights, whether asserted by ITU members or others outside of the Recommendation development process.

As of the date of approval of this Recommendation, the ITU had received notice of intellectual property, protected by patents, which may be required to implement this Recommendation. However, implementors are cautioned that this may not represent the latest information and are therefore strongly urged to consult the TSB patent database.

#### © ITU 2000

All rights reserved. No part of this publication may be reproduced or utilized in any form or by any means, electronic or mechanical, including photocopying and microfilm, without permission in writing from the ITU.

## **CONTENTS**

			Page		
1	Scope		1		
2	References				
3	Terms and definitions				
4	Abbreviations and acronyms				
5	Description				
6	Messages and information elements				
7		ires	3		
7.1	7.1.1	at the served endpoint B	3		
7.0		Exceptional procedures	3		
7.2		at the calling endpoint C	4		
7.3		eper actions	4		
8		rking considerations	4		
8.1	Interwor	rking with SCN	4		
8.2	Interwor	rking with other supplementary services	4		
		Call Diversion (H.450.3)	4		
		Call Hold (H.450.4)	4		
	8.2.3	Call Park and Call Pickup (H.450.5)	4		
9	Dynamic description				
9.1	Operation	onal models and signalling flows for SS-CW	5		
9.2	Commu	nication between Served endpoint and Served endpoint User	6		
	9.2.1	Table of primitives	6		
	9.2.2	Primitive definition	6		
	9.2.3	Parameter definition	6		
	9.2.4	Call states	6		
9.3	Communication between Calling endpoint and Calling endpoint User				
	9.3.1	Table of primitives	6		
	9.3.2	Primitive definition	7		
	9.3.3	Parameter definition	7		
	9.3.4	Call states	7		
9.4	Timers .		7		

		Page
10	ASN.1 Operations in support of SS-Call Waiting	7
11	Specification and Description Language (SDL) Diagrams	8
11.1	Served endpoint SDLs	9
11.2	Calling endpoint SDLs	10

#### **Recommendation H.450.6**

#### CALL WAITING SUPPLEMENTARY SERVICE FOR H.323

(Geneva, 1999)

## 1 Scope

This Recommendation specifies the Call Waiting Supplementary Service (SS-CW), which is applicable to various basic services supported by H.323 Multimedia Endpoints.

#### 2 References

The following ITU-T Recommendations and other references contain provisions which, through reference in this text, constitute provisions of this Recommendation. At the time of publication, the editions indicated were valid. All Recommendations and other references are subject to revision; all users of this Recommendation are therefore encouraged to investigate the possibility of applying the most recent edition of the Recommendations and other references listed below. A list of the currently valid ITU-T Recommendations is regularly published.

- ITU-T Recommendation H.225.0 (1998), Call signalling protocols and media stream packetization for packet-based multimedia communication systems.
- ITU-T Recommendation H.245 (1998), Control protocol for multimedia communication.
- ITU-T Recommendation H.323 (1998), Packet based multimedia communication systems.
- ITU-T Recommendation H.450.1 (1998), Generic functional protocol for the support of supplementary services in H.323.

#### **3** Terms and definitions

This Recommendation defines the following terms:

**3.1 Busy, busy condition**: User B is engaged with one or more other calls ("real-time busy"). In this busy condition, a further incoming call can only be accepted after freeing some resources, e.g. by releasing an existing call or by putting an existing call on hold.

The maximum number of calls (active calls, held calls, alerting calls, etc.) an endpoint can handle before a busy condition is encountered is implementation dependent and is therefore out of the scope of this Recommendation.

As an option, a busy condition may be encountered if a user is engaged with other applications like writing email. This kind of busy condition is also known as "workflow-busy".

- **3.2** Camp-on: An incoming call while being busy is indicated to the served user.
- **3.3** Endpoint; terminal; user: See Recommendation H.323.
- **3.4 H.323 Call**: Refer to Recommendation H.323.
- **3.5** User B, served user: User B is a user who has activated the Call Waiting supplementary service for his endpoint.
- **3.6** User C, calling user: User C is the user who has originated a call to user B that causes the SS-CW to be invoked.
- **3.7** User A: User A is a user who is engaged in a call with user B.

## 4 Abbreviations and acronyms

This Recommendation uses the following abbreviations:

APDU Application Protocol Data Unit ASN.1 Abstract Syntax Notation One

GK Gatekeeper

NFE Network Facility Extension

PISN Private Integrated Services Network

SCN Switched Circuit Network

SDL Specification and Description Language

SS-CFB Supplementary Service Call Forwarding Busy

SS-CW Supplementary Service Call Waiting

## 5 Description

The CW supplementary service (SS-CW) permits a busy user B to be informed of an incoming call while being engaged with one or more other calls. That is SS-CW operates in case of an incoming call when a busy condition within the endpoint is encountered. As an option, a busy condition may also be encountered if the user is busy with workflow applications (e.g. writing emails).

When a user C (calling user) attempts to call a busy user B, user B is given an appropriate indication of the waiting call.

The calling user C may be informed about SS-CW being invoked at the destination by being provided with an appropriate indication.

After receiving the call waiting indication, user B has the choice of accepting, rejecting or ignoring the waiting call.

During the call waiting condition, the calling user C has the option to release the call or to invoke other supplementary services, e.g. message waiting callback.

The maximum number of calls that can be handled (e.g. active, held, alerting, waiting) for each endpoint is an implementation option. SS-CW occurs only when an attempt is made to exceed these limits.

#### **Provision and withdrawal**

SS-CW provision and withdrawal is a local endpoint configuration matter.

Call waiting may be offered with the following configuration options (see Table 1).

**Table 1/H.450.6 – Configuration options** 

Configuration option	Value
Calling user receives an indication that their call is waiting due to SS-CW being invoked at the served endpoint	No; Yes
Maximum number of calls which can be waiting	One, N, where N is more than one
Optional Call Waiting timer (T-CW) (Note)	min. 30 seconds
NOTE – H.225.0 Timer T301 (min. 180 seconds) operates at the calling user side.	

SS-Call Waiting applies to the complete H.323 call for which the supplementary service is being invoked. SS-Call Waiting for a T.120 call is for further study.

#### **6** Messages and information elements

The operations specified for SS-CW in clause 10 shall be sent within h4501SupplementaryService APDUs contained within H.225.0 ALERTING message.

When conveying the Invoke APDU of operations defined in clause 10, the destinationEntity data element of the NFE shall contain the value "endpoint".

When conveying the Invoke APDU of operations defined in clause 10, the Interpretation APDU shall contain the value "discardAnyUnrecognizedInvokePdu".

#### 7 Procedures

## 7.1 Actions at the served endpoint B

## 7.1.1 Normal procedures

When an incoming H.225.0 SETUP message from user C arrives, encounters a busy condition and SS-CW is provided for the served user, the served endpoint B shall return an ALERTING message towards the calling user C and optionally start timer T-CW.

Before sending ALERTING, a SETUP ACKNOWLEDGE or CALL PROCEEDING message (in accordance with H.225.0 basic call procedures) may be sent.

Depending on the local configuration options of user B, a **callWaiting** Invoke APDU may be included within the ALERTING message. The **callWaiting** Invoke APDU may be accompanied with argument nbOfAddWaitingCalls and with manufacturer specific information.

The served endpoint shall locally provide a call waiting indication to the user B.

The busy User B can free resources to accept a waiting call by:

- releasing an existing call according to the procedures of Recommendation H.225.0;
- using the call hold supplementary service on an existing call according to the procedures of Recommendation H.450.4;
- using the SS-PARK supplementary service on the existing call according to the procedures of Recommendation H.450.5.

If the served user B accepts the waiting call, the served endpoint shall stop timer T-CW, if running, send CONNECT message to the calling user and proceed with normal call establishment procedures as described in Recommendation H.323 or H.225.0.

#### 7.1.2 Exceptional procedures

After the ALERTING message has been sent, this new incoming call may be rejected by user B by the sending of a RELEASE COMPLETE message with the ReleaseCompleteReason set to "destinationRejection".

If the optional timer T-CW is running and T-CW expires, the call shall be cleared towards the calling user by the sending of a RELEASE COMPLETE message with ReleaseCompleteReason set to "destinationRejection".

If the calling user C clears the call attempt before the call has been established, then call clearing of the waiting call shall be performed in accordance with H.225.0 basic call clearing.

## 7.2 Actions at the calling endpoint C

On receipt of an ALERTING message from endpoint B containing a **callWaiting** Invoke APDU in response to a SETUP message, the calling endpoint may provide a call waiting indication to the calling user.

The calling user in this situation has the following options:

- wait until the waiting call gets accepted (connected) by the served user B;
- release the call;
- invoke other supplementary services, e.g. message waiting callback (for further study);
- perform other actions which are out of the scope of this Recommendation (e.g. sending email).

## 7.3 Gatekeeper actions

In the case of a gatekeeper routed model, the gatekeeper shall pass on SS-CW operations transparently.

A gatekeeper that has appropriate knowledge about the served endpoint B status may act on behalf of the served endpoint by means of inserting a **callWaiting** Invoke APDU into an ALERTING message received from endpoint B before sending on the ALERTING message towards the calling endpoint.

## 8 Interworking considerations

#### 8.1 Interworking with SCN

SS-CW may interwork with corresponding supplementary services as defined by other standards making use of gateway interworking functions. The specification of detailed gateway interworking procedures is out of the scope of this Recommendation and will be specified within other Recommendations.

## 8.2 Interworking with other supplementary services

#### **8.2.1** Call Diversion (H.450.3)

If the served user has subscribed to SS-CW and also has SS-CFB active, then SS-CFB shall take precedence.

#### 8.2.2 Call Hold (H.450.4)

The served user may invoke SS-HOLD on the existing call, in order to be able to accept the waiting call.

## 8.2.3 Call Park and Call Pickup (H.450.5)

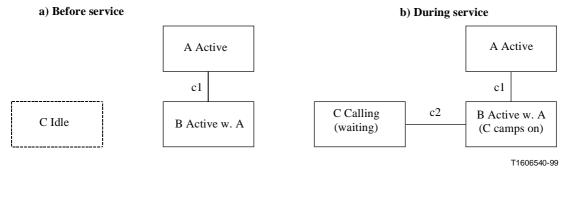
The served user may invoke SS-PARK on the existing call, in order to be able to accept the waiting call.

A waiting call may be subject to SS-PICKUP.

## 9 Dynamic description

## 9.1 Operational models and signalling flows for SS-CW

See Figures 1 and 2.



#### c) After service

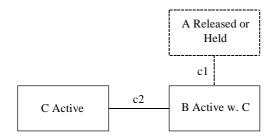
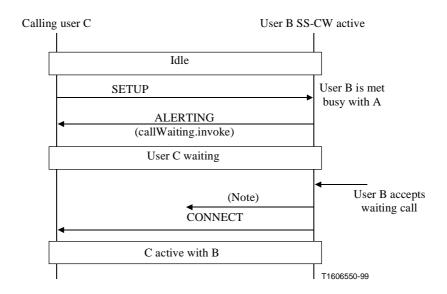


Figure 1/H.450.6 – Operational model



NOTE – Endpoint B, for example, releases call with User A or places User A on hold.

Figure 2/H.450.6 – Signalling flow

## 9.2 Communication between Served endpoint and Served endpoint User

## **9.2.1** Table of primitives

See Table 2.

Table 2/H.450.6 – Primitives at the Served endpoint

Generic name		Ту	pe	
	Request (req)	Indication (ind)	Response (resp)	Confirm (conf)
callWaiting	PARAMETERS	_	_	(Note 4)
		(Notes 1, 2)	(Note 3)	

NOTE 1 – "–" means no parameters (manufacturer specific parameters may be present).

NOTE 2 – Local indication to served user.

NOTE 3 – Local response from served user (callWaiting.resp\_ack or callWaiting.resp\_rej).

NOTE 4 – This primitive is not defined.

#### 9.2.2 Primitive definition

The callWaiting.Request primitive is used to request the sending of a **callWaiting** Invoke APDU to the calling User C.

The callWaiting.Indication primitive is locally sent to the served user to indicate to the served user that a call is camped on.

The callWaiting.Response primitive is locally sent to the served user to indicate acceptance or rejection of the waiting call.

#### 9.2.3 Parameter definition

callWaiting.Request parameters:

nbOfAddWaitingCalls: Indicates to the calling user the number of waiting calls at served User B in addition to the call to which this APDU applies (e.g. if the user C is the only call which camps on at user B, the value "0" shall be sent).

#### 9.2.4 Call states

Call\_Waiting\_Idle: The served endpoint is enabled for SS-CW, but SS-CW is not in progress.

Call\_Waiting\_Invoked: An incoming call has met User B busy, and User C has camped on User B.

## 9.3 Communication between Calling endpoint and Calling endpoint User

## 9.3.1 Table of primitives

See Table 3.

Table 3/H.450.6 – Primitives at the Calling endpoint

Generic name		Ту	pe	
	Request (req)	Indication (ind)	Response (resp)	Confirm (conf)
callWaiting	(Note)	PARAMETERS	(Note)	
NOTE – This primitive is not defined.				

#### 9.3.2 Primitive definition

The callWaiting.Indication primitive is used to indicate to the calling user C that SS-CW has been invoked at the served endpoint.

#### 9.3.3 Parameter definition

callWaiting.Indication parameters:

Refer to 9.2.3, Parameter definition for primitives at the served endpoint.

#### 9.3.4 Call states

Call\_Waiting\_Idle: The calling endpoint has been enabled to inform the calling user about SS-CW being invoked for this call at the served endpoint.

#### 9.4 Timers

T-CW: Call Waiting Timer (value: min. 30 seconds).

The timer is started in the served endpoint when an ALERTING message with a **callWaiting** Invoke APDU is sent. The timer is stopped when a CONNECT message is sent or when the call is released.

If timer T-CW expires, call clearing shall occur by the sending of a RELEASE COMPLETE message with the ReleaseCompleteReason set to "destinationRejection".

## 10 ASN.1 Operations in support of SS-Call Waiting

```
Call-Waiting-Operations
            {itu-t recommendation h 450 6 version1(0) call-waiting-operations(0)}
DEFINITIONS AUTOMATIC TAGS ::=
BEGIN
          OPERATION, ERROR FROM Remote-Operations-Information-Objects
IMPORTS
            { joint-iso-itu-t remote-operations (4) informationObjects (5) version1(0) }
            EXTENSION, Extension { }
            FROM Manufacturer-specific-service-extension-definition
                              {itu-t recommendation h 450 1 version1(0) msi-definition(18)}
            MixedExtension FROM Call-Hold-Operations
            {itu-t recommendation h 450 4 version1(0) call-hold-operations(0)};
CallWaitingOperations
                              OPERATION ::=
{callWaiting}
callWaiting OPERATION ::=
{-- sent from served endpoint to the calling endpoint in ALERTING message
            ARGUMENT
                              CallWaitingArg
                                                      OPTIONAL TRUE
            RETURN RESULT
                                                      FALSE
            ALWAYS RESPONDS
                                                      FALSE
            CODE
                              local: 105
CallWaitingArg ::= SEQUENCE
                                                      INTEGER (0..255) OPTIONAL,
                              nbOfAddWaitingCalls
                              -- indicates the number of waiting calls at the served user
                              -- in addition to the call to which this operation applies.
            extensionArg
                                    SEQUENCE SIZE (0..255) OF MixedExtension OPTIONAL,
END
            -- of Call-Waiting-Operations
```

## 11 Specification and Description Language (SDL) Diagrams

The procedures for Call Waiting signalling entities are described in SDL form from Figures 4 to 6.

The SDLs only show SS-CW specific information transported on an H.225.0 connection. H.245 procedures (e.g. terminal capability exchange, master/slave determination, opening and closing of logical channels, etc.) are not shown.

ROSE APDUs sent via the network are indicated using bold letters with the following abbreviations:

(.inv) Invoke APDU

For primitives and their meaning, refer to subclauses 9.2 and 9.3.

In case of a conflict between SDLs and the text within the previous clauses, the text shall take precedence.

The symbols used in the following SDLs are defined in Figure 3, SDL Symbols.

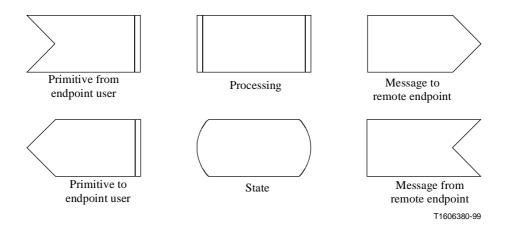
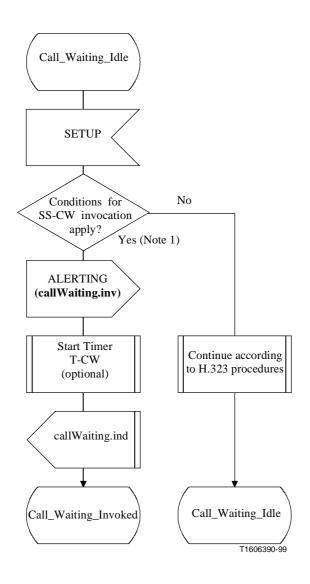


Figure 3/H.450.6 – SDL symbols

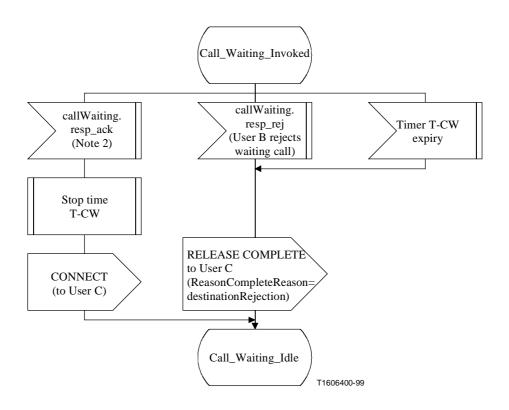
## 11.1 Served endpoint SDLs

See Figures 4 and 5.



NOTE 1 – User B is met busy and has configured SS-CW.

Figure 4/H.450.6 – Served endpoint SDLs (sheet 1 of 2)



NOTE 2 – User B accepts waiting call; in order to free resources, User B may have released User A, may have put User A on hold, may have parked User A or may have performed other actions (depending on implementation).

Figure 5/H.450.6 – Served endpoint SDLs (sheet 2 of 2)

## 11.2 Calling endpoint SDLs

See Figure 6.

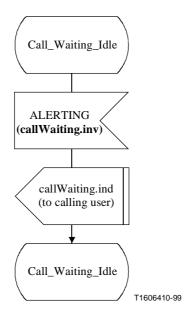


Figure 6/H.450.6 – Calling endpoint SDLs

# ITU-T RECOMMENDATIONS SERIES

Series A	Organization of the work of the ITU-T
Series B	Means of expression: definitions, symbols, classification
Series C	General telecommunication statistics
Series D	General tariff principles
Series E	Overall network operation, telephone service, service operation and human factors
Series F	Non-telephone telecommunication services
Series G	Transmission systems and media, digital systems and networks
Series H	Audiovisual and multimedia systems
Series I	Integrated services digital network
Series J	Transmission of television, sound programme and other multimedia signals
Series K	Protection against interference
Series L	Construction, installation and protection of cables and other elements of outside plant
Series M	TMN and network maintenance: international transmission systems, telephone circuits, telegraphy, facsimile and leased circuits
Series N	Maintenance: international sound programme and television transmission circuits
Series O	Specifications of measuring equipment
Series P	Telephone transmission quality, telephone installations, local line networks
Series Q	Switching and signalling
Series R	Telegraph transmission
Series S	Telegraph services terminal equipment
Series T	Terminals for telematic services
Series U	Telegraph switching
Series V	Data communication over the telephone network
Series X	Data networks and open system communications
Series Y	Global information infrastructure and Internet protocol aspects
Series Z	Languages and general software aspects for telecommunication systems