

TELECOMMUNICATION STANDARDIZATION SECTOR OF ITU



SERIES H: AUDIOVISUAL AND MULTIMEDIA SYSTEMS Infrastructure of audiovisual services – Supplementary services for multimedia

Call transfer supplementary service for ITU-T H.323 systems

Recommendation ITU-T H.450.2

1-0-1



ITU-T H-SERIES RECOMMENDATIONS AUDIOVISUAL AND MULTIMEDIA SYSTEMS

CHARACTERISTICS OF VISUAL TELEPHONE SYSTEMS	H.100–H.199
INFRASTRUCTURE OF AUDIOVISUAL SERVICES	
General	H.200–H.219
Transmission multiplexing and synchronization	H.220–H.229
Systems aspects	H.230–H.239
Communication procedures	H.240–H.259
Coding of moving video	H.260–H.279
Related systems aspects	H.280–H.299
Systems and terminal equipment for audiovisual services	H.300–H.349
Directory services architecture for audiovisual and multimedia services	H.350–H.359
Quality of service architecture for audiovisual and multimedia services	H.360–H.369
Supplementary services for multimedia	H.450–H.499
MOBILITY AND COLLABORATION PROCEDURES	
Overview of Mobility and Collaboration, definitions, protocols and procedures	H.500-H.509
Mobility for H-Series multimedia systems and services	H.510–H.519
Mobile multimedia collaboration applications and services	H.520–H.529
Security for mobile multimedia systems and services	H.530–H.539
Security for mobile multimedia collaboration applications and services	H.540–H.549
Mobility interworking procedures	H.550–H.559
Mobile multimedia collaboration inter-working procedures	H.560–H.569
BROADBAND, TRIPLE-PLAY AND ADVANCED MULTIMEDIA SERVICES	
Broadband multimedia services over VDSL	H.610–H.619
Advanced multimedia services and applications	H.620–H.629
IPTV MULTIMEDIA SERVICES AND APPLICATIONS FOR IPTV	
General aspects	H.700–H.719
IPTV terminal devices	H.720–H.729
IPTV middleware	H.730–H.739
IPTV application event handling	H.740–H.749
IPTV metadata	Н.750-Н.759
IPTV multimedia application frameworks	H.760–H.769
IPTV service discovery up to consumption	H.770–H.779

For further details, please refer to the list of ITU-T Recommendations.

Recommendation ITU-T H.450.2

Call transfer supplementary service for ITU-T H.323 systems

Summary

Recommendation ITU-T H.450.2 describes the procedures and the signalling protocol for the call transfer supplementary service (SS-CT) in ITU-T H.323 (packet-based multimedia communications systems) networks.

SS-CT is a supplementary service which enables the served user A to transform an existing call (user A-user B) into a new call between user B and a user C selected by user A. User A may or may not have a call established with user C prior to call transfer.

This Recommendation makes use of the "Generic functional protocol for the support of supplementary services in ITU-T H.323 systems" as defined in Recommendation ITU-T H.450.1

The procedures and the signalling protocol of this Recommendation are derived from the call transfer supplementary service specified in ISO/IEC 13865 and ISO/IEC 13869.

This revision corrects errors discovered in the initial publication.

History

Edition	Recommendation	Approval	Study Group
1.0	ITU-T H.450.2	1998-02-06	16
2.0	ITU-T H.450.2	2011-05-14	16

i

FOREWORD

The International Telecommunication Union (ITU) is the United Nations specialized agency in the field of telecommunications, information and communication technologies (ICTs). The ITU Telecommunication Standardization Sector (ITU-T) is a permanent organ of ITU. ITU-T is responsible for studying technical, operating and tariff questions and issuing Recommendations on them with a view to standardizing telecommunications on a worldwide basis.

The World Telecommunication Standardization Assembly (WTSA), which meets every four years, establishes the topics for study by the ITU-T study groups which, in turn, produce Recommendations on these topics.

The approval of ITU-T Recommendations is covered by the procedure laid down in WTSA Resolution 1.

In some areas of information technology which fall within ITU-T's purview, the necessary standards are prepared on a collaborative basis with ISO and IEC.

NOTE

In this Recommendation, the expression "Administration" is used for conciseness to indicate both a telecommunication administration and a recognized operating agency.

Compliance with this Recommendation is voluntary. However, the Recommendation may contain certain mandatory provisions (to ensure, e.g., interoperability or applicability) and compliance with the Recommendation is achieved when all of these mandatory provisions are met. The words "shall" or some other obligatory language such as "must" and the negative equivalents are used to express requirements. The use of such words does not suggest that compliance with the Recommendation is required of any party.

INTELLECTUAL PROPERTY RIGHTS

ITU draws attention to the possibility that the practice or implementation of this Recommendation may involve the use of a claimed Intellectual Property Right. ITU takes no position concerning the evidence, validity or applicability of claimed Intellectual Property Rights, whether asserted by ITU members or others outside of the Recommendation development process.

As of the date of approval of this Recommendation, ITU had not received notice of intellectual property, protected by patents, which may be required to implement this Recommendation. However, implementers are cautioned that this may not represent the latest information and are therefore strongly urged to consult the TSB patent database at <u>http://www.itu.int/ITU-T/ipr/</u>.

© ITU 2012

All rights reserved. No part of this publication may be reproduced, by any means whatsoever, without the prior written permission of ITU.

1	Scope	
	Refere	nces
3	Defini	tions
	3.1	Terms defined elsewhere
	3.2	Terms defined in this Recommendation
	Abbre	viations and acronyms
	Descri	ption
)	Messa	ges and information elements
7	Action	s at the transferring endpoint (user A)
	7.1	Normal procedures if only the primary call exists
	7.2	Normal procedures if also the secondary call exists
	7.3	Exceptional procedures
8	Action	s at the transferred endpoint (user B)
	8.1	Normal procedures
	8.2	Exceptional procedures
	Action	s at the transferred-to endpoint (user C)
	9.1	Normal procedures
	9.2	Exceptional procedures
0	Additi	onal procedures
	10.1	Interworking with non-ITU-T H.323 terminals
	10.2	Hold and consultation
	10.3	Transfer without rerouting (i.e., transfer by join)
	10.4	Further actions at transferred and transferred-to endpoints
	10.5	Interactions with ITU-T H.323 ad hoc conference
	10.6	Gatekeeper actions
	10.7	Interactions with ITU-T H.225.0 parameters
1	Dynan	nic description of transfer with rerouting
	11.1	Transfer with rerouting without secondary call
	11.2	Transfer with secondary call
	11.3	Communication between transferring signalling entity TRGSE and TRGSE user
	11.4	Communication between transferred signalling entity TRDSE and TRDSE user
	11.5	Communication between transferred-to signalling entity TRTSE and TRTSE user
	11.6	Peer-to-peer communication for transfer with rerouting
12	Operat	tions in support of SS-CT

Page

13	Specif	ication and description language (SDL) diagrams	32
	13.1	Call transfer block diagram	32
	13.2	Call transfer substructure diagram	32
	13.3	Transferring signalling entity SDLs	34
	13.4	Transferred signalling entity SDLs	37
	13.5	Transferred-to signalling entity SDLs	40

Recommendation ITU-T H.450.2

Call transfer supplementary service for ITU-T H.323 systems

1 Scope

This Recommendation describes the call transfer supplementary service (SS-CT), which is applicable to various basic services supported by ITU-T H.323 multimedia endpoints. SS-CT is based on the equivalent supplementary service for private integrated services networks (PISN) specified in [ISO/IEC 13865] and [ISO/IEC 13869].

2 References

The following ITU-T Recommendations and other references contain provisions which, through reference in this text, constitute provisions of this Recommendation. At the time of publication, the editions indicated were valid. All Recommendations and other references are subject to revision; users of this Recommendation are therefore encouraged to investigate the possibility of applying the most recent edition of the Recommendations and other references listed below. A list of the currently valid ITU-T Recommendations is regularly published. The reference to a document within this Recommendation does not give it, as a stand-alone document, the status of a Recommendation.

[ITU-T H.225.0]	Recommendation ITU-T H.225.0 (2009), Call signalling protocols and media stream packetization for packet-based multimedia communication systems.
[ITU-T H.245]	Recommendation ITU-T H.245 (2009), Control protocol for multimedia communication.
[ITU-T H.323]	Recommendation ITU-T H.323 (2009), Packet-based multimedia communications systems.
[ITU-T H.450.1]	Recommendation ITU-T H.450.1 (2011), Generic functional protocol for the support of supplementary services in ITU-T H.323 systems.
[ITU-T I.112]	Recommendation ITU-T I.112 (1993), Vocabulary of terms for ISDNs.
[ITU-T I.210]	Recommendation ITU-T I.210 (1993), Principles of telecommunication services supported by an ISDN and the means to describe them.
[ITU-T Y.2201]	Recommendation ITU-T Y.2201 (2009), <i>Requirements and capabilities for ITU-T NGN</i> .
[ISO/IEC 13865]	ISO/IEC 13865:2003, Information technology – Telecommunications and information exchange between systems – Private Integrated Services Network – Specification, functional model and information flows – Call Transfer supplementary service.
[ISO/IEC 13869]	ISO/IEC 13869:2003, Information technology – Telecommunications and information exchange between systems – Private Integrated Services Network – Inter-exchange signalling protocol – Call Transfer supplementary service.

3 Definitions

3.1 Terms defined elsewhere

This Recommendation uses the following terms defined elsewhere:

- **3.1.1 endpoint**: [ITU-T H.323].
- **3.1.2 terminal**: [ITU-T H.323].

1

3.1.3 user: [ITU-T Y.2201].

3.2 Terms defined in this Recommendation

This Recommendation defines the following terms:

3.2.1 primary call: Call between the transferring user A and the transferred user B.

3.2.2 secondary call: Call between the transferring user A and the transferred-to user C associated with the primary call (this association is an implementation matter within endpoint A).

3.2.3 transferred call: Call between transferred user B and transferred-to user C which results from successful completion of call transfer.

3.2.4 transferring endpoint; user A: User/endpoint transferring a call with a terminal B, to a user C.

3.2.5 transferred endpoint; user B: The remote endpoint/user of the call with user A which is transferred by user A to a user C.

3.2.6 transferred-to endpoint; user C: The endpoint/user, to which a user B, originally having a call to user A, is transferred.

4 Abbreviations and acronyms

This Recommendation uses the following abbreviations:

APDU	Application Protocol Data Unit
ASN.1	Abstract Syntax Notation One
СТ	Call Transfer
GK/GKp/GKs	Gatekeeper/Gatekeeper on primary call/Gatekeeper on secondary call
MC	Multipoint Controller
MM	MultiMedia
NFE	Network Facility Extension
PISN	Private Integrated Services Network
SCN	Switched Circuit Network
SDL	Specification and Description Language
SS-CT	Supplementary Service Call Transfer
TRDSE	Transferred Signalling Entity
TRGSE	Transferring Signalling Entity
TRTSE	Transferred-to Signalling Entity

5 Description

Call transfer (SS-CT) is a supplementary service which enables the served user (user A or transferring user) to transform an existing call with user B (primary call) into a new call between user B and a user C (transferred-to user) selected by user A. User A may or may not have a call established with user C (secondary call) prior to transfer. Each call can either be an incoming call to user A or an outgoing call from user A. On successful completion of SS-CT, user B and user C can communicate with each other and user A will no longer be able to communicate with user B or user C.

The initial call between user A and user B (primary call) must be answered before transfer can be initiated. On invocation of call transfer, if a call between user A and user C exists (secondary call), the transferred-to endpoint is informed of the pending call transfer, and transfer only proceeds if this endpoint is able to participate. In this case, the transferred-to endpoint returns a temporary identifier to be used in the subsequent transfer procedure to identify the secondary call.

The transferring endpoint (user A) requests the transferred endpoint (user B) to call the transferred-to endpoint (user C). The transferred endpoint then establishes a call to the transferred-to endpoint (transfer by rerouting) and includes the temporary identifier for the secondary call if this call exists. User B's gatekeeper may establish the call if it is handling the call transfer.

The primary call is retained until the first acknowledgment has been received from the transferred-to endpoint (user C), and is then released. This means that the primary call remains in place if call transfer fails before that stage. If the secondary call exists, it is retained until the new call request arrives at the transferred-to endpoint and is then released.

Upon answer from user C (if no secondary call exists) or successful association of user C with the new call (if user C was already involved in the secondary call), user B and user C can communicate with each other. The media exchange capabilities of the new call should be equal to those of the primary call as far as possible.

If call transfer fails after the primary call was released, the action taken is for further study.

NOTE – Use of call transfer supplementary service for transferring only a subset of ITU-T H.323 media streams or for transferring ITU-T T.120 calls is for further study.

6 Messages and information elements

The APDUs of call transfer operations are transported within user-to-user information elements in call control and FACILITY messages as defined in [ITU-T H.450.1]. The call transfer operations are described in clause 12.

When conveying the invoke APDU of the operations defined in clause 12, the destinationEntity data element of the network facility extension (NFE) shall contain the value "endpoint".

When conveying the invoke APDU of operations callTransferAbandon, callTransferUpdate, callTransferComplete, callTransferActive and subaddressTransfer, the Interpretation APDU shall contain value discardAnyUnrecognizedInvokePdu.

When conveying the invoke APDU of operation callTransferSetup, the Interpretation APDU shall contain value clearCallIfAnyInvokePduNotRecognized in case of transfer with consultation. In case of call transfer without consultation, the interpretation APDU shall be set to value discardAnyUnrecognizedInvokePdu.

When conveying the invoke APDU of operation callTransferIdentify or callTransferInitiate, the interpretation APDU shall be omitted or shall contain value rejectAnyUnrecognizedInvokePdu.

7 Actions at the transferring endpoint (user A)

In the procedures below, "clearing" or "release" of a call means the release of all resources associated with the call, as specified in [ITU-T H.323] (i.e., all logical channels, ITU-T H.245 control channel, call signalling channel, call reference, etc.).

7.1 Normal procedures if only the primary call exists

In order to initiate call transfer, the transferring endpoint shall send a callTransferInitiate invoke APDU in a FACILITY message to the transferred endpoint, using the call reference of the primary call, start timer CT-T3 and enter state CT-Await-Initiate-Response. The invoke APDU shall contain element reroutingNumber with the address of user C as selected by user A. Element callIdentity shall be empty.

On receipt of a callTransferInitiate return result APDU on the primary call, the transferring endpoint shall stop timer CT-T3, clear the primary call and enter state CT-Idle.

If the primary call is released while in state CT-Await-Initiate-Response, the transferring endpoint shall stop timer CT-T3 and enter state CT-Idle.

7.2 Normal procedures if also the secondary call exists

In order to initiate call transfer, the transferring endpoint shall send a callTransferIdentify invoke APDU in a FACILITY message to the transferred-to endpoint, using the call reference of the secondary call, start timer CT-T1 and enter state CT-Await-Identify-Response.

On receipt of a callTransferIdentify return result APDU on the secondary call, the transferring endpoint shall stop timer CT-T1, send a callTransferInitiate invoke APDU in a FACILITY message to the transferred endpoint, using the call reference of the primary call, start timer CT-T3 and enter state CT-Await-Initiate-Response. The invoke APDU shall contain elements reroutingNumber and callIdentity with the values received in callTransferIdentify return result.

On receipt of a callTransferInitiate return result APDU on the primary call, the transferring endpoint shall stop timer CT-T3, clear the primary and secondary call if not already cleared, and enter state CT-Idle.

If the primary and/or secondary call is released while in state CT-Await-Identify-Response or CT-Await-Initiate-Response, the transferring endpoint shall stop the relevant timer, as an option clear the other call if not already cleared, and enter state CT-Idle.

7.3 Exceptional procedures

On receipt of a callTransferIdentify reject or return error APDU while in state CT-Await-Identify-Response, the transferring endpoint shall stop timer CT-T1 and enter state CT-Idle.

On receipt of a callTransferInitiate reject or return error APDU while in state CT-Await-Initiate-Response, the transferring endpoint shall send a callTransferAbandon invoke APDU in a FACILITY message on the secondary call if this call exists, stop timer CT-T3 and enter state CT-Idle.

On expiry of timer CT-T1 or CT-T3, the transferring endpoint shall send a callTransferAbandon invoke APDU in a FACILITY message on the secondary call if this call exists, and enter state CT-Idle.

8 Actions at the transferred endpoint (user B)

8.1 Normal procedures

On receipt of a callTransferInitiate invoke APDU on the primary call, the transferred endpoint shall determine whether it can participate in the call transfer. If it can it shall use the address contained in element reroutingNumber to initiate call establishment towards the transferred-to endpoint, include in the SETUP message a callTransferSetup invoke APDU with the same value of callIdentity as received in the callTransferInitiate invoke APDU, and enter state CT-Await-Setup-Response. The callTransferSetup invoke APDU may also include the address of user A in element transferringNumber. Optionally, timer CT-T4 may be started.

On receipt of an ALERTING or CONNECT message with a callTransferSetup return result APDU from the transferred-to endpoint, the transferred endpoint shall stop timer CT-T4 if running, send a RELEASE COMPLETE message with a callTransferInitiate return result APDU on the primary call to the transferring endpoint and enter state CT-Idle. Further connection establishment between user B and user C shall follow standard ITU-T H.323 procedures, whereby media properties may be inherited from the primary call or automatically negotiated between endpoints B and C.

8.2 Exceptional procedures

If, on receipt of a callTransferInitiate invoke APDU, the transferred endpoint cannot participate in call transfer, a callTransferInitiate return error APDU shall be sent in a FACILITY message on the primary call.

On expiry of timer CT-T4, or on receipt of a clearing indication on the new call while in state CT-Await-Setup-Response, the transferred endpoint shall send a callTransferInitiate return error APDU in a FACILITY message on the primary call, stop timer CT-T4 if running, and enter state CT-Idle. If a callTransferSetup return error APDU was received from the transferred-to endpoint, the same error value shall be used in the callTransferInitiate return error APDU.

If the primary call is cleared while in state CT-Await-Setup-Response, the transferred endpoint shall stop timer CT-T4 if running, clear the new call and enter state CT-Idle.

8.2.1 Transfer without consultation with transferred-to endpoint C not supporting ITU-T H.450.2

- a) When receiving a CONNECT message from endpoint C (that does not include a response to the callTransferSetup Invoke APDU) while being in state CT-Await-Setup-Response, the transferred endpoint B should continue as if a callTransferSetup return result APDU had been received. This allows endpoint B to successfully continue with the call transfer procedures (including appropriate internal call transfer state handling and clearing of the primary call to the transferred-to endpoint A). This exceptional procedure enables successful call transfer even if the transferred-to endpoint C does not support ITU-T H.450 at all.
- b) When a RELEASE COMPLETE message as a response to a SETUP message containing callTransferSetup invoke APDU is received at endpoint B on the transferred call attempt, possibly containing callTransferSetup return error or reject APDU, then endpoint B may retry call establishment to endpoint C using a normal basic call. Upon receiving the CONNECT message from endpoint C, endpoint B may continue with the procedures as described in a) above.

Note that this procedure may apply if endpoint C supports ITU-T H.450.1 but not ITU-T H.450.2 and if endpoint B has not selected the recommended Interpretation APDU value discardAnyUnrecognizedInvokePdu but has set the value to clearCallIfAnyInvokePduNotRecognized.

9 Actions at the transferred-to endpoint (user C)

9.1 Normal procedures

On receipt of a callTransferIdentify invoke APDU on the secondary call, the transferred-to endpoint shall determine whether it can participate in the call transfer. If it can, it shall send a callTransferIdentify return result APDU in a FACILITY message on the secondary call, start timer CT-T2 and enter state CT-Await-Setup. The return result APDU shall contain user C's address in element reroutingNumber and a local identifier for the secondary call in element callIdentity.

On receipt of a SETUP message with a callTransferSetup invoke APDU from the transferred endpoint, the transferred-to endpoint shall, if in state CT-Await-Setup, stop timer CT-T2, check the destination address information of the SETUP message and element callIdentity received in the callTransferSetup invoke APDU, and continue with call establishment if they correctly identify the secondary call. The secondary call shall be cleared using normal ITU-T H.323 procedures.

If the callTransferSetup invoke APDU is received in state CT-Idle, call set-up shall continue if element callIdentity is empty and if call transfer to user C is acceptable.

Either the ALERTING or the CONNECT message on the new call shall include a callTransferSetup return result APDU.

9.2 Exceptional procedures

If, on receipt of a callTransferIdentify invoke APDU, the transferred-to endpoint cannot participate in call transfer, a callTransferIdentify return error APDU shall be sent in a FACILITY message on the secondary call.

If, on receipt of a callTransferSetup invoke APDU with an empty element callIdentity, the transferred-to endpoint cannot accept call transfer to user C, the endpoint shall return a RELEASE COMPLETE message with a callTransferSetup return error APDU.

If, on receipt of a callTransferSetup invoke APDU with a non-empty element callIdentity, the transferred-to endpoint cannot match the identifier with a secondary call, the endpoint shall return a RELEASE COMPLETE message with a callTransferSetup return error APDU.

If, in state CT-Await-Setup, a callTransferAbandon invoke APDU is received on the secondary call, or if the secondary call is cleared, the transferred-to endpoint shall stop timer CT-T2 and enter state CT-Idle.

On expiry of timer CT-T2, the transferred-to endpoint shall enter state CT-Idle.

10 Additional procedures

10.1 Interworking with non-ITU-T H.323 terminals

In the specification of procedures above, the term "endpoint" means any entity that processes ITU-T H.225 call signalling. Examples are "terminal" or "gateway".

If user B or user C are non-ITU-T H.323 terminals, the gateway on the route to user B or user C will act as transferred endpoint or transferred-to endpoint, respectively.

10.2 Hold and consultation

Call transfer procedures do not demand a particular hold state for the primary or secondary call; i.e., user B or user C may or may not be put on hold prior to call transfer, depending on the capabilities of terminal A and the specific implementation.

With existing (e.g., PISN) implementations, call transfer is frequently performed by user A putting user B on hold, setting up the secondary call to user C ("consultation call") and then invoking transfer. This method is also shown in an example in clause 11.6.

10.3 Transfer without rerouting (i.e., transfer by join)

[ISO/IEC 13869] defines two procedures for call transfer:

- 1) transfer by rerouting; and
- 2) transfer by join.

In this Recommendation, where the transferring endpoint typically is the terminal rather than a private integrated network exchange, the transfer by rerouting procedure was chosen as the primary procedure (it is not expected from an ITU-T H.323 terminal to join two calls in which it no longer participates).

However, the transfer by join procedure may be used in this Recommendation if a gatekeeper performs the transfer (e.g., if the terminals do not support ITU-T H.450.2 call transfer by rerouting) or in case of gateway interworking with the corresponding SCN transfer by join procedure (see also clauses 10.6.1 and 11.2.2.2).

10.4 Further actions at transferred and transferred-to endpoints

Together with the callTransferSetup invoke APDU, a callTransferUpdate invoke APDU may be sent in the SETUP message from the transferred endpoint to the transferred-to endpoint. Within the argument, optional elements redirectionNumber and basicCallInfoElements may be conveyed. If a callTransferUpdate invoke APDU is received by the transferred-to endpoint, this information may be conveyed to the transferred-to user.

Together with the callTransferSetup return result APDU, a callTransferUpdate invoke APDU may be sent in the ALERT or CONNECT message from the transferred-to endpoint to the transferred endpoint. Within the argument, optional elements redirectionNumber and basicCallInfoElements may be conveyed. If a callTransferUpdate invoke APDU is received by the transferred endpoint, this information may be conveyed to the transferred user.

If during CT-Idle, a FACILITY message containing a subaddressTransfer invoke APDU is received, the endpoint may relay the subaddress on to the local user.

10.5 Interactions with ITU-T H.323 ad hoc conference

Call transfer may be used in the context of conference.

An ITU-T H.323 endpoint A (that does not have the active MC) may transfer its connection to the conference to another endpoint D. For this purpose, the endpoint A shall send a FACILITY message containing a callTransferInitiate invoke APDU towards the conference entity B containing the Active MC (may be the GK or another endpoint). The entity B may then issue a new SETUP callTransferSetup message to endpoint D, containing a invoke APDU and conferenceGoal = "invite". After successful establishment of the ITU-T H.225 channel between entity B (active MC) and the new endpoint D, the call between entity B and endpoint A (transferring endpoint) is released following normal call transfer procedures. Establishment of the ITU-T H.245 channel and of logical channels between entity B and endpoint D follows clause 8.4.3 of [ITU-T H.323].

An ITU-T H.323 endpoint A that contains the active MC may transfer an endpoint B to an endpoint C, if the call between the endpoints A and B is a two-party conference call at the time of call transfer request.

An ITU-T H.323 endpoint that has the active MC shall reject a call transfer request, if the active MC serves a multipoint conference at the time of call transfer request.

10.6 Gatekeeper actions

In the case of the gatekeeper routed model, the gatekeeper shall either transparently transport (see also Figure 4) or act on the operations defined in clause 12 (see clause 10.6.1).

10.6.1 Call transfer performed by gatekeeper

A gatekeeper may decide to become the destination for a callTransferInitiate invoke APDU. In this case, the gatekeeper shall perform the actions applicable for the transferred endpoint with the additions described in clause 10.6.1.1.

A gatekeeper may decide to become the destination for a callTransferIdentify invoke APDU. In this case, the gatekeeper shall perform the actions applicable for the transferred-to endpoint with the additions described in clause 10.6.1.2.

A gatekeeper may be able to act as the destination for both sides of the call transfer, in which case it performs actions appropriate for both transferred and transferred-to endpoints, with the exception that messages to be exchanged between transferred endpoint and transferred-to endpoint become information flows internal to the gatekeeper.

When a gatekeeper is handling the call transfer signalling on behalf of an endpoint, the gatekeeper may choose to relay call transfer APDUs (callTransferComplete, callTransferActive, callTransferUpdate) to the endpoint.

10.6.1.1 Gatekeeper actions on the primary call

The callTransferInitiate invoke APDU sent from the transferring endpoint A to endpoint B may be intercepted by the GK, i.e., the callTransferInitiate invoke APDU does not reach the transferred endpoint B. The GK shall perform further procedures as defined for a transferred endpoint in clause 8. This includes the sending of a SETUP message with a callTransferSetup invoke APDU and an optional callTransferUpdate invoke APDU to the transferred-to endpoint C, the reception of the ALERTING or CONNECT message with a callTransferSetup return result APDU and, optionally, a callTransferUpdate invoke APDU as well as the sending of a RELEASE COMPLETE message on the primary call to endpoint A, including a callTransferInitiate return result APDU.

In addition to the call transfer procedures defined in clause 8, the gatekeeper may send a FACILITY message with a callTransferComplete invoke APDU to endpoint B to inform endpoint B that it has been transferred ("joining"). The callTransferComplete invoke APDU shall be sent upon reception of an ALERTING or a CONNECT message from the transferred-to endpoint C. Argument redirectionNumber shall contain the number of the transferred-to user C, argument endDesignation shall have the value "primaryEnd", argument callStatus shall be set to either "answered" (if CONNECT was received) or "alerting" (if ALERTING was received).

If the transferred-to endpoint initially responded to the SETUP with an ALERTING message, a FACILITY message containing a callTransferActive invoke APDU may be sent to endpoint B upon reception of a CONNECT message from the transferred-to endpoint.

For the call which was originally active between endpoints A (the transferring party) and B (the transferred party), endpoint B shall be instructed to connect a new set of media channels, assuming that media channels were not connected to the gatekeeper acting as an MCU. To accomplish this, the gatekeeper shall use the ITU-T H.323 procedures for third party rerouting. This requires the gatekeeper to send an empty terminal capability set (one which indicates that the remote entity has no receive capabilities) to endpoints A and B, causing A and B to close their logical channels. The gatekeeper shall then exchange the ITU-T H.245 command "end session" with endpoint A and send a RELEASE COMPLETE message containing callTransferInitiate return result APDU to release the call signalling channel.

When the gatekeeper receives a non-empty terminal capability set from endpoint C, the gatekeeper shall forward the capability set to endpoint B to cause it to reset its ITU-T H.245 associated state to that which it was in when ITU-T H.245 has just completed (the first) terminal capability set exchange in the initial call establishment sequence; it shall take part in master/slave determination, and open appropriate logical channels with endpoint C.

10.6.1.2 Gatekeeper actions on the secondary call

The callTransferIdentify invoke APDU sent from the transferring endpoint A to endpoint C may be intercepted by a GK, i.e., the callTransferIdentify invoke APDU does not reach the transferred-to endpoint C. The gatekeeper shall perform further procedures as defined for a transferred-to endpoint in clause 9. This includes sending ALERTING and CONNECT messages (as appropriate to reflect the state of the secondary call) in response to the SETUP with a callTransferSetup invoke APDU received from endpoint B. In addition, the gatekeeper shall perform procedures specified in this subclause.

The gatekeeper must ensure that it is able to receive and handle call signalling from the transferred-to endpoint (or its gatekeeper).

If media channels associated with the secondary call are already open at the time of sending the callTransferSetup return result APDU (typically in case of transfer into active, but may also apply to transfer into alerting), they need to be closed. For this purpose, the gatekeeper shall instruct endpoint C to close its media channels to endpoint A using the ITU-T H.323 procedures for third party rerouting. This requires the gatekeeper to send an empty terminal capability set (one which indicates that the remote entity has no receive capabilities) to endpoints A and C, causing them to close their logical channels. The gatekeeper shall exchange the ITU-T H.245 command "end session" with endpoint A and send a RELEASE COMPLETE message to release the call signalling channel.

If no media channels associated with the secondary call are open at the time of sending the callTransferSetup return result APDU (may be true, e.g., in case of transfer into alerting), the gatekeeper shall exchange the ITU-T H.245 command "end session" with endpoint A (if an ITU-T H.245 channel was established between endpoints A and C) and send a RELEASE COMPLETE message to endpoint A to release the call signalling channel. The CONNECT message received from endpoint C shall be sent towards the transferred endpoint B.

In addition to the call transfer procedures defined in clause 9, the gatekeeper may send a FACILITY message with a callTransferComplete invoke APDU to endpoint C to inform it that it has been transferred ("joining"). The callTransferComplete invoke APDU shall be sent to the transferred-to endpoint C at the time the first of either an ALERTING or a CONNECT message containing a callTransferSetup return result APDU is sent to the transferred endpoint B. Argument redirectionNumber shall contain the number of the transferred user B, argument endDesignation shall have the value "secondaryEnd", and argument callStatus shall be set to "answered".

When ITU-T H.245 control signalling is established with the transferred terminal (terminal B or its gatekeeper), the gatekeeper shall send a TerminalCapabilitySet representing endpoint C's capabilities.

10.7 Interactions with ITU-T H.225.0 parameters

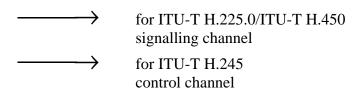
The ITU-T H.225.0 CallIdentifier value of the transferred call shall use a new value, rather than the value that was used in the primary call.

The ITU-T H.225.0 ConferenceIdentifier of a transferred call may use a new value. However, the ConferenceIdentifier of an existing conference (multipoint conference) shall not be altered.

11 Dynamic description of transfer with rerouting

The following subclauses show examples of call transfer scenarios by describing the operational model and corresponding signalling flows.

The following notation is used:



NOTE – Within this clause, "ct" is used as an abbreviation for the term "callTransfer" as part of call transfer operation names (Example: ctInitiate.Invoke refers to callTransferInitiate invoke APDU).

11.1 Transfer with rerouting without secondary call

11.1.1 Operational model for transfer if no gatekeeper is involved in the service

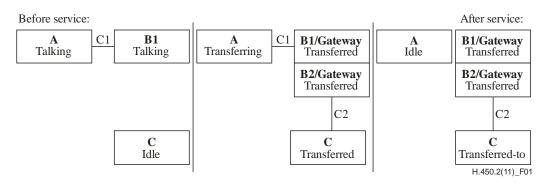


Figure 1 – Model for transfer with rerouting without secondary call

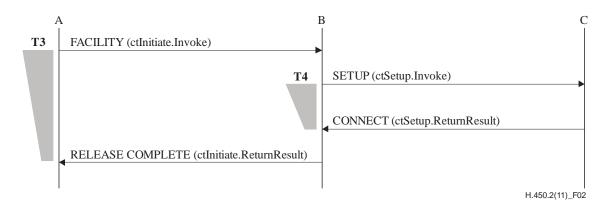
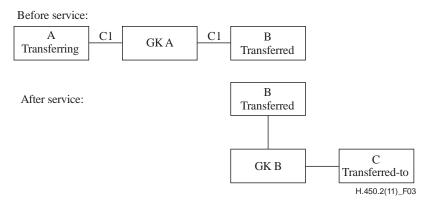


Figure 2 – Signalling flow for transfer with rerouting without secondary call

11.1.2 Operational model for transfer using gatekeeper routed model

11.1.2.1 Gatekeeper is transparent for call transfer operations



NOTE – In this example, gatekeeper routed model is used for the call between endpoints A and B as well as for the call between endpoint B and endpoint C. In this example, the endpoints A, B are registered with different gatekeepers.

Figure 3 – Operational model for transfer using gatekeeper routed model – GK is transparent for call transfer operations

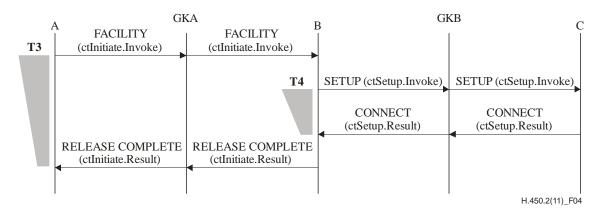
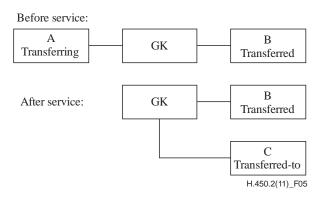


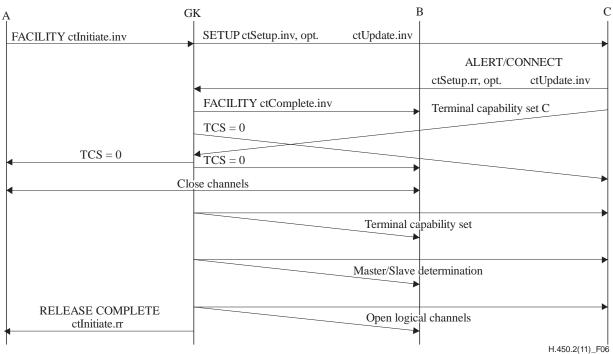
Figure 4 – Signalling flow for transfer using gatekeeper routed model – GK is transparent for call transfer operations

11.1.2.2 Call transfer supplementary service performed by gatekeeper



NOTE – In this example, gatekeeper routed model is used for the call between endpoints A and B. The gatekeeper intercepts the call TransferInitiate.inv apdu.

Figure 5 – Operational model for transfer using gatekeeper routed model – GK intercepts call transfer APDUs

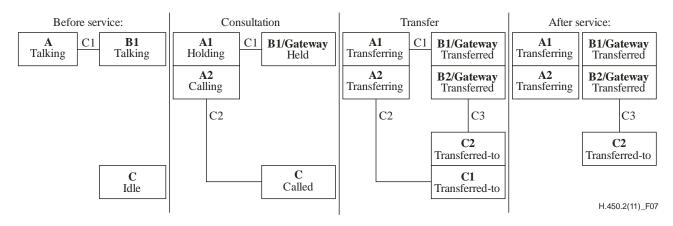


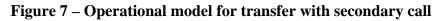
TCS = 0 means empty terminal capability set

Figure 6 – Signalling flow for transfer using gatekeeper routed model – GK intercepts call transfer

11.2 Transfer with secondary call

11.2.1 Operational model for transfer if no gatekeeper is involved in the service





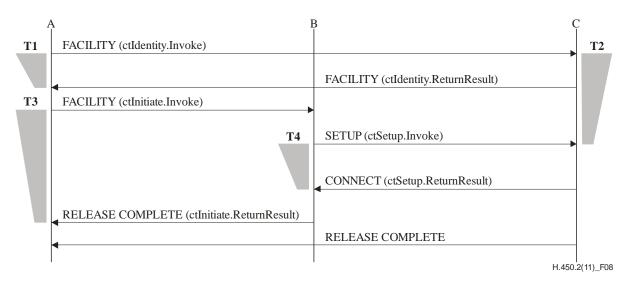


Figure 8 – Signalling flow for transfer with secondary call

11.2.2 Operational model for transfer using gatekeeper routed model

It is possible to have a mixed model where one gatekeeper involved in the transfer handles the call transfer for its endpoint (as described in clause 11.2.2.2) while another gatekeeper involved in the same transfer allows transparent operation (see clause 11.2.2.1).

11.2.2.1 Gatekeeper is transparent for call transfer operations

Figures 9 and 10 show signalling paths where each end of both the primary and secondary calls is gatekeeper routed. Where an end of a call uses direct signalling, that end reduces to the model shown in clause 11.2.1 without a gatekeeper.

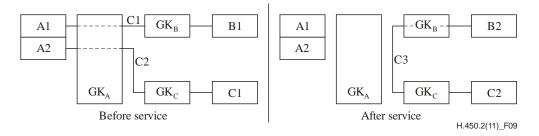


Figure 9 – Operational model for call transfer with consultation – GK is transparent for call transfer operations

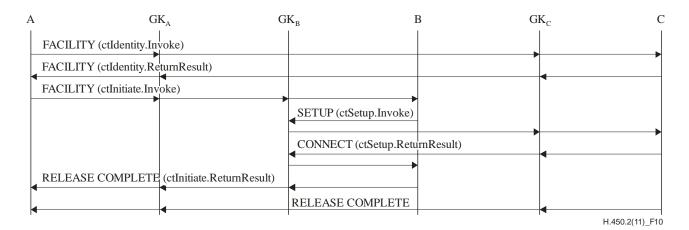


Figure 10 – Signalling flow for call transfer with consultation – Gatekeeper is transparent for call transfer operations

11.2.2.2 Call transfer supplementary service performed by gatekeeper

This clause gives examples on call models for call transfer with secondary call with one or more gatekeepers performing the call transfer supplementary service. In Figures 11, 12 and 13, there may be one or more gatekeepers on the call signalling path. The call transfer signalling may be handled by any gatekeeper on the path. For that reason, only the gatekeeper handling the call transfer is shown (as GK_p on the primary call, and GK_s on the secondary call). Other gatekeepers on the call signalling path which are not shown are transparent for call transfer APDUs.

Note that in Figures 12 and 13, appropriate signalling to establish gatekeeper routing at the transferred-to endpoint (user C) is required.

For some selected call models, signalling flows are given in Figures 11 to 18.

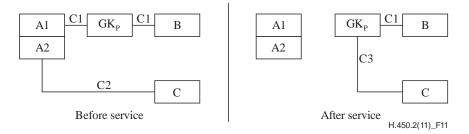
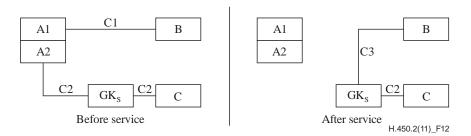
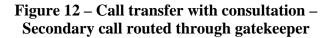


Figure 11 – Call transfer with consultation – Primary call routed through gatekeeper





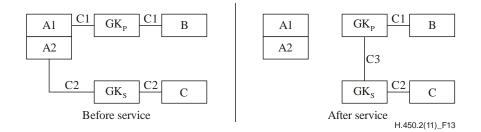


Figure 13 – Call transfer with consultation – Primary and secondary calls routed through different gatekeepers

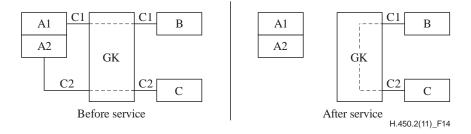


Figure 14 – Call transfer with consultation – Primary and secondary calls routed through common gatekeeper

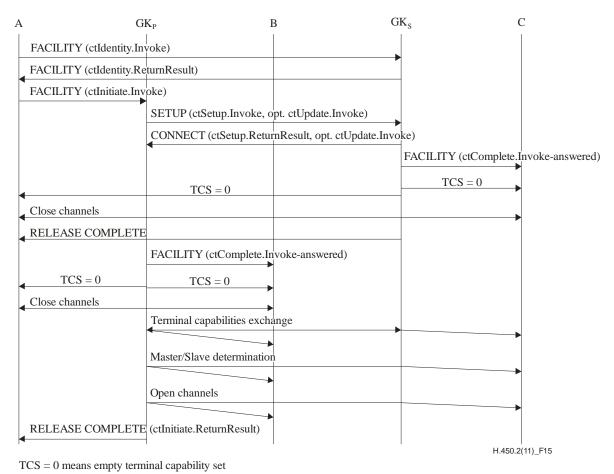
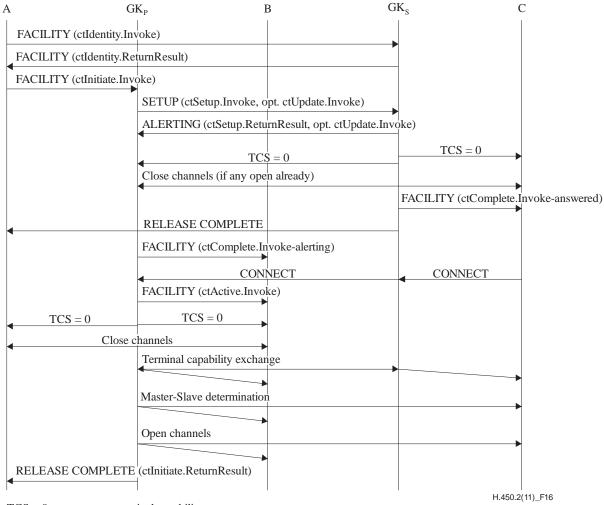
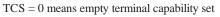
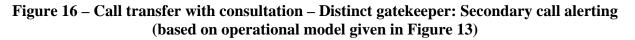


Figure 15 – Call transfer with consultation – Distinct gatekeeper: Secondary call connected (based on operational model given in Figure 13)







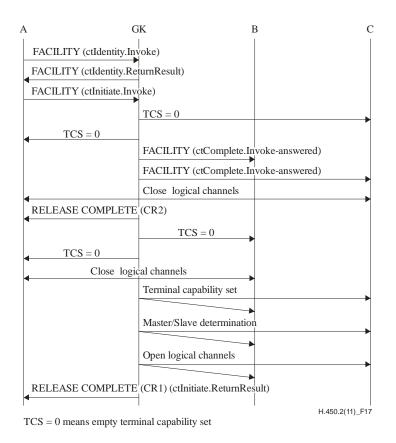


Figure 17 – Call transfer with consultation – Common gatekeeper: Secondary call connected (based on operational model given in Figure 14)

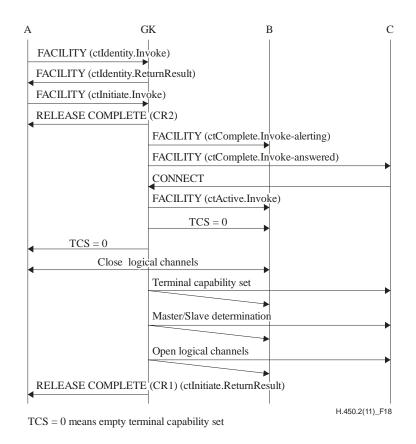


Figure 18 – Call transfer with consultation – Common gatekeeper: Secondary call alerting (based on operational model given in Figure 14)

11.3 Communication between transferring signalling entity TRGSE and TRGSE user

11.3.1 Table of primitives

Communication between the TRGSE and TRGSE user is performed using the primitives shown in Table 1.

Generic name	Туре							
Generic name	request	indication	response	confirm				
CTInitiate	PARAMETERS	Not defined ^{a)}	Not defined	_b)				
CTIdentify ^{c)}	_	Not defined	Not defined	PARAMETERS				
CTAbandon	Not defined	Not defined						
a) "Not defined" means that this primitive is not defined.								

Table 1 – TRGSE primitives

^{b)} "–" means no parameters.

^{c)} Only applicable in case of transfer with secondary call.

11.3.2 Primitive definition

The definition of these primitives is as follows:

- a) The CTInitiate.request primitive is used to make the transfer request.
- b) The CTInitiate.confirm primitive is used to indicate the result of the transfer request.
- c) The CTIdentify.request primitive is used to request a call identity from TRTSE.
- d) The CTIdentify.confirm primitive is used to confirm the call identity of TRTSE.
- e) The CTAbandon.indication primitive is used to indicate transfer unsuccessful notification to the TRTSE.

11.3.3 Parameter definition

CTInitiate.req parameters

- callIdentity: call identifier of secondary call;
- reroutingNumber: address of user C;
- extension: Placeholder for vendor-specific extensions.

CTIdentify.conf parameters

- callIdentity: call identifier of secondary call;
- reroutingNumber: address of user C;
- extension: Placeholder for vendor-specific extensions.

11.3.4 States

The following states are used to specify the allowed sequence of primitives between the TRGSE and TRGSE user:

CT-Idle

Supplementary service call transfer is not operating.

CT-Await-Identify-Response

A callTransferIdentify invoke APDU has been sent to the TRTSE. This state is used during transfer by rerouting with secondary call.

CT-Await-Initiate-Response

A callTransferInitiate invoke APDU has been sent to the TRDSE. This state is used during transfer by rerouting.

11.4 Communication between transferred signalling entity TRDSE and TRDSE user

11.4.1 Table of primitives

Communication between the TRDSE and TRDSE user is performed using the primitives shown in Table 2.

Generic name	Туре							
Generic name	request	indication	response	confirm				
CTInitiate	Not defined ^{a)}	PARAMETERS	_b)	Not defined				
CTSetup	PARAMETERS	Not defined	Not defined	_				
SubaddressTransfer	PARAMETERS	PARAMETERS	Not defined	Not defined				
CTUpdate	PARAMETERS	PARAMETERS	Not defined	Not defined				
CTComplete	PARAMETERS ^{c)}	PARAMETERS ^{d)}	Not defined	Not defined				
CTActive	PARAMETERS ^{c)}	PARAMETERS ^{d)}	Not defined	Not defined				

 Table 2 – TRDSE primitives

^{a)} "Not defined" means that this primitive is not defined.

^{b)} "–" means no parameters.

^{c)} Applicable only for a gatekeeper, if it performs the call transfer (see clause 10.6.1).

^{d)} Applicable for the transferred endpoint, if a gatekeeper performs the call transfer procedures.

11.4.2 Primitive definition

The definition of these primitives is as follows:

- a) The CTInitiate.indication primitive is used to notify about transfer initiate request.
- b) The CTInitiate.response primitive is used to indicate success of the transfer.
- c) The CTSetup.request primitive is used to request call establishment to TRTSE.
- d) The CTSetup.confirm primitive is used to indicate success of call establishment from TRTSE.
- e) The CTUpdate.request primitive is used to request sending of identification information to the TRTSE.
- f) The CTUpdate.indication primitive is used to notify TRDSE user about TRTSE identification.
- g) The SubaddressTransfer.request primitive is used to request transmission of TRDSE subaddress to the TRTSE.
- h) The SubaddressTransfer.indication primitive is used to notify TRTSE subaddress to the TRDSE user.
- i) The CTComplete.request primitive is used to request sending of call transfer information from the TRDSE located in gatekeeper to the TRDSE located in the transferred terminal endpoint (i.e., gatekeeper performs call transfer for the transferred endpoint).
- j) The CTComplete.indication primitive is used to indicate call transfer information from the TRDSE to the TRDSE user (i.e., gatekeeper has performed call transfer for the transferred endpoint).

- k) The CTActive.request primitive is used to request sending of call transfer active information from TRDSE located in a gatekeeper to the TRDSE located in the transferred terminal endpoint (i.e., gatekeeper performs transfer ringing for the transferred endpoint with secondary call existing).
- 1) The CTActive.indication primitive is used to indicate to the transferred user that the TRTSE user has become active (only if gatekeeper performs call transfer).

11.4.3 Parameter definition

CTInitiate.ind parameters

- callIdentity: call identifier of secondary call;
- reroutingNumber: address of user C;
- extension: Placeholder for vendor-specific extensions.

CTSetup.req parameters

- callIdentity: call identifier of secondary call;
- transferringNumber: address of user A (optional);
- extension: Placeholder for vendor-specific extensions.

SubaddressTransfer.xxx parameters

- redirectionSubaddress: Party subaddress;
- extension: Placeholder for vendor-specific extensions.

CTUpdate.xxx parameters

- redirectionNumber: address of remote party (B or C);
- redirectionInfo: name information of remote party (B or C);
- ITU-T H.225.0 Information element (optional);
- extension: Placeholder for vendor-specific extensions.

CTComplete.xxx parameters

- redirectionNumber: address of new connected party (party C);
- basicCallInfoElements: ITU-T H.225.0 Information element (optional);
- redirectionInfo: name information of new connected party (party C);
- callStatus: reflects the ITU-T H.225.0 call state of the new connected party;
- extension: Placeholder for vendor-specific extensions.

CTActive.xxx parameters

- connectedAddress: address of user C;
- basicCallInfoElements: ITU-T H.225.0 Information element (optional);
- connectedInfo: name information of user C (optional);
- extension: Placeholder.

11.4.4 States

The following states are used to specify the allowed sequence of primitives between the TRDSE and TRDSE user.

CT-Idle

Supplementary service Call Transfer is not operating.

CT-Await-Setup-Response

A callTransferSetup invoke APDU has been sent to the TRTSE. This state is used during transfer by rerouting.

CT-Await-Connect

The Primary Call has been transferred to an alerting TRTSE, and the TRDSE has been notified. A CONNECT message indicating answering by the TRTSE is awaited.

Communication between transferred-to signalling entity TRTSE and TRTSE user 11.5

11.5.1 Table of primitives

Communication between the TRTSE and TRTSE user is performed using the primitives shown in Table 3.

Conorio nomo	Туре						
Generic name	request	indication	response	confirm			
CTSetup	Not defined ^{a)}	PARAMETERS	_b)	Not defined			
CTUpdate	PARAMETERS	PARAMETERS	Not defined	Not defined			
CTAbandon	Not defined	_	Not defined	Not defined			
CTIdentify ^{c)}	Not defined	_	PARAMETERS	Not defined			
SubaddressTransfer	PARAMETERS	PARAMETERS	Not defined	Not defined			
CTComplete	PARAMETERS	PARAMETERS	Not defined	Not defined			
^{a)} "Not defined" means that this primitive is not defined.							
^{b)} "-" means no parameters.							

Table 3 – TRTSE primitives

means no parameters.

c) Only applicable in case of transfer with secondary call.

11.5.2 Primitive definition

The definition of these primitives is as follows:

- The CTSetup.indication primitive is used to notify about setup request. a)
- The CTSetup.response primitive is used to indicate acceptance of the call. b)
- The CTUpdate.request primitive is used to request update of identification information. c)
- The CTUpdate.indication primitive is used to notify about updated identification d) information.
- e) The CTIdentify.indication primitive is used to indicate a call identification.
- The CTIdentify response primitive is used to give response to identify request. f)
- The CTAbandon.indication primitive is used to notify about unsuccessful transfer attempt. g)
- The SubaddressTransfer.request primitive is used to request transmission of subaddress to h) the TRDSE.
- The SubaddressTransfer.indication primitive is used to notify TRDSE subaddress to the i) TRTSE user.
- The CTComplete.request primitive may be used by a GKs to request sending of call j) transfer information to the transferred-to endpoint.
- The CTComplete.indication primitive is used to indicate call transfer information to the k) transferred-to user.

11.5.3 Parameter definition

CTSetup.ind parameters

- callIdentity: identifier of secondary call;
- transferringNumber: address of user A (optional);
- extension: Placeholder for vendor-specific extensions.

SubaddressTransfer.xxx parameters

- redirectionSubaddress: Party subaddress;
- extension: Placeholder for vendor-specific extensions.

CTUpdate.xxx parameters

- redirectionNumber: address of party C;
- redirectionInfo: name information of party B or C;
- basicCallInfoElements: ITU-T H.225.0 Information element (optional);
- extension: Placeholder for vendor-specific extensions.

CTComplete.xxx parameters

- redirectionNumber: address of new connected party (party B);
- basicCallInfoElements: ITU-T H.225.0 Information element (optional);
- redirectionInfo: name information of new connected party (party B);
- callStatus: reflects the ITU-T H.225.0 call state of the new connected party;
- extension: Placeholder for vendor-specific extensions.

11.5.4 States

The following states are used to specify the allowed sequence of primitives between the TRTSE and TRTSE user.

CT-Idle

Supplementary service Call Transfer is not operating.

CT-Await-Setup

A callTransferIdentify return result APDU has been sent to the TRGSE. This state is used during transfer by rerouting.

11.6 Peer-to-peer communication for transfer with rerouting

11.6.1 Messages

The FACILITY message may be used to request or acknowledge a supplementary service. For more information, see [ITU-T H.450.1].

The SETUP message is sent by a calling entity to indicate its desire to set up a connection to a called entity. For more information, see clause 7.3.11 of [ITU-T H.225.0].

The CONNECT message is sent by the called entity to the calling entity to indicate acceptance of the call by the called entity. For more information, see clause 7.3.3 of [ITU-T H.225.0].

The RELEASE COMPLETE message is sent by a terminal to indicate release of the call if the reliable call signalling channel is open. For more information, see clause 7.3.10 of [ITU-T H.225.0].

11.6.2 Timers

CT-T1 – Timer CT-T1 shall operate at the TRGSE during state CT-Await-Identify-Response. Its purpose is to protect against the absence of a response to CTIdentify.invoke.

CT-T2 – Timer CT-T2 shall operate at the TRTSE during state CT-Await-Setup. Its purpose is to protect against failure of completion of the call transfer operation.

CT-T3 – Timer CT-T3 shall operate at the TRGSE during state CT-Await-Initiate-Response. Its purpose is to protect against failure to establish the new connection.

CT-T4 – Timer CT-T4 may optionally operate at the TRDSE during state CT-Await-Setup-Response. Its purpose is to protect against failure to establish the new connection.

NOTE – Default value ranges for timers are for further study.

11.6.3 Counters

No counter variables are used for the Call Transfer supplementary service.

11.6.4 Message flow examples

11.6.4.1 Transfer with rerouting (without consultation)

Description from user point of view:

User A (transferring party): communicating with B; selects C; request B to connect to C (media inherited); transfer accepted; idle.

User B (transferred party): communicating with A; receives request of transfer; confirms media; communicating with C.

User C (transferred-to party): idle; receives notification of incoming call; accepts call; confirms media; communicating with B.

See Table 4.

11.6.4.2 Failing case of transfer with rerouting (without secondary call)

Scenario description from user point of view:

User A (transferring party): communicating with B; selects C; request B to connect to C (media inherited); unsuccessful transfer; communicating with B.

User B (transferred party): communicating with A; receives request for transfer; unsuccessful transfer; communicating with A.

User C (transferred to party): idle; unsuccessful call establishment from B; idle.

See Table 5.

11.6.4.3 Transfer with secondary call (consultation)

Description from user point of view:

User A (transferring party): communicating with B; B on hold (optional); user selects C and media; requests connection to C; consultation active; request B to connect to C; transfer accepted; idle.

User B (transferred party): communicating with A; receives request for transfer; confirms media; communicating with C.

User C (transferred-to party): idle; receives notification of incoming call; accepts call; confirms media; communicating with A; receives notification of incoming call; accepts call; confirms media; communicating with B.

See Table 6.

Row No.	User/Application action	a) Primitiveb) Statec) Timer	Note	ITU-T H.225.0, ITU-T H.323, ITU-T H.245, ITU-T H.450.1	Note	a) Primitiveb) Statec) Timer	User/Application action
1	MM	Terminal A		Network		MM Terminal	B/Gateway
2	Active Basic Call between TE A and TE B Capabilities exchanged ITU-T H.225.0 connection still exists UDP path for audio open						
3	Request terminal B to transfer call to C enter state: CT-Await-Initiate- Response	 a) Transferring/TRGSE <ctinitiate.req></ctinitiate.req> b) CT-Await_Initiate-Response c) CT-T3 		ITU-T H.225.0 <facility> H4501SupplementaryService APDU: invoke callTransferInitiate reroutingNumber=address C callIdentity (=empty)</facility>		 a) Transferred TRDSE <ctinitiate.ind></ctinitiate.ind> b) CT-Idle c) None 	Receive transfer_request
4	MM Tern	ninal B/Gateway		Network		MM Terminal C	
5			Estc	ublish TCP path for ITU-T H.225.0 call signalli	ng		
6	Request for call establishment to User C Select Media User C address	 a) Transferred TRDSE <ctsetup.req></ctsetup.req> <ctupdate.req></ctupdate.req> b) CT-Await_Setup_Response c) T4 (optional) 		ITU-T H.225.0 <setup> H4501SupplementaryService APDU: invoke - callTransferSetup - callTransferUpdate - redirectionNumber</setup>		 a) Transferred to TRTSE <ctsetup.ind></ctsetup.ind> <ctupdate.ind_ ind=""></ctupdate.ind_> b) CT-Idle c) None 	Receive ITU-T H.225.0 setup.indication
7	Indication to Appl/User B of MM Terminal C general availability	 a) Transferred TRDSE <ctsetup.conf></ctsetup.conf> <ctupdate.ind></ctupdate.ind> b) CT-Idle c) None 		ITU-T H.225.0 <connect> H4501SupplementaryService APDU: returnResult - callTransferSetup invoke - callTransferUpdate - redirectionNumber</connect>		 a) Transferred to TRTSE <ctsetup.resp></ctsetup.resp> <ctupdate.req></ctupdate.req> b) CT-Idle c) None 	Call accept by user C or by Application C
8	MM Terminal A Network MM Terminal B/Gateway						B/Gateway
9	Close logical channels						

$Table \; 4-Transfer \; with \; rerouting \; (without \; consultation)$

Row No.	User/Application action	a) Primitive b) State c) Timer	Note	ITU-T H.225.0, ITU-T H.323, ITU-T H.245, ITU-T H.450.1	Note	a) Primitive b) State c) Timer	User/Application action
10	Receive ITU-T H.225.0 release.indication	 a) Transferring TRGSE <ctinitiate_conf></ctinitiate_conf> b) CT-Idle c) None 		ITU-T H.225.0 <release complete=""> H4501SupplementaryService APDU: returnResult - callTransferInitiate</release>		 a) Transferred TRDSE <ctinitiate_resp></ctinitiate_resp> b) CT-Idle c) None 	Release call to TE A
11	MM Terminal B/Gateway Network MM Terminal C						
12	Exchange terminal capabilities open logical channels (ITU-T H.245)						

 $Table \; 4-Transfer \; with \; rerouting \; (without \; consultation)$

Table 5 – Failing case of transfer with rerouting (without secondary call)

Row No.	User/Application action	a) Primitive b) State c) Timer	Note	ITU-T H.225.0, ITU-T H.323, ITU-T H.245, ITU-T H.450.1	Note	a) Primitive b) State c) Timer	User/Application action	
13	MM Terminal A			Network		MM Terminal	B/Gateway	
14	Active Basic Call between TE A and TE B Capabilities exchanged ITU-T H.225.0 connection still exists UDP path for audio open							
15	Request terminal B to transfer call to C enter state: CT-Await-Initiate- Response	 a) Transferring TRGSE <ct-initiate-req></ct-initiate-req> b) CT-Await-Initiate- Response c) CT-T3 		ITU-T H.225.0 <facility> H4501SupplementaryService APDU: invoke - callTransferInitiate - reroutingNumber=address C - callIdentity (=empty)</facility>		 a) Transferred TRDSE <ctinitiate.ind></ctinitiate.ind> b) CT-Idle c) None 	Receive transfer_request	
16	MM Terminal A/Gateway			Network		MM Terminal C		
17	Request for call establishment to TE C	Establishment of basic call fails						
18	MM Terminal A			Network		MM Terminal B/Gateway		
19		 a) Transferring TRGSE <ctinitiate_ resp_rej></ctinitiate_ b) CT-idle c) None 		ITU-T H.225.0 <facility> H4501SupplementaryService APDU: returnError – callTransferInitiate</facility>		 a) Transferred TRDSE <ctinitiate.conf_rej></ctinitiate.conf_rej> b) CT-idle c) None 		
20	A communicating with B	A communicating with B						

Row No.	User/Application action	a) Primitive b) State c) Timer	Note	ITU-T H.225.0, ITU-T H.323, ITU-T H.245, ITU-T H.450.1	Note	a) Primitive b) State c) Timer	User/Application action	
21	MM Terminal A			Network		MM Terminal B		
22	Active Basic Call between TE A and TE B Capabilities exchanged ITU-T H.225.0 connection still exists UDP path for audio open							
23	MM	Terminal A		Network		MM Terminal C		
24	Establishment of basic call							
25	Consultation active							
26	Identification of TE C	 a) Transferring TRGSE <ctidentify.req></ctidentify.req> b) CT-Await_ Identify-Response c) CT-T1 		ITU-T H.225.0 <facility> H4501SupplementaryService APDU: invoke – callTransferIdentify</facility>	1	 a) Transferred-to TRTSE <ctidentify.ind></ctidentify.ind> b) CT-Idle c) None 		
27	Receive Identification	 a) Transferring TRGSE <ctidentify.conf></ctidentify.conf> b) CT-Idle c) None 		ITU-T H.225.0 <facility> H4501SupplementaryService APDU: returnResult - callTransferIdentify - callIdentity - reroutingNumber=address C</facility>	2	 a) Transferred-to TRTSE <ctidentify.resp></ctidentify.resp> b) CT-Await-Setup c) CT-T2 	Determine ability of CT enter state: CT-Await- Setup	
28	MM Terminal A			Network		MM Terminal B/Gateway		
29			Transfe	er with rerouting (Table 4 with non-empty call	(dentity)	l		
30	MM Terminal A			Network		MM Terminal C		
31	Close logical channels							
32	Receive ITU-T H.225.0 release.indication	a) Transferring TRGSE <release.ind> b) CT-Idle c) None</release.ind>		ITU-T H.225.0 <release complete=""></release>		a) Transferred-to TRTSE <release.req> b) CT-Idle c) None</release.req>		
-	tional tional							

Table 6 – Transfer with secondary call (consultation)

12 Operations in support of SS-CT

The following operations defined in Abstract Syntax Notation No. 1 shall apply:

```
Call-Transfer-Operations
{itu-t recommendation h 450 2 version2(1) call-transfer-operations(0)}
DEFINITIONS AUTOMATIC TAGS ::=
BEGIN
IMPORTS
         OPERATION, ERROR FROM Remote-Operations-Information-Objects
                   {joint-iso-itu-t remote-operations(4)
                   informationObjects(5) version2(1) }
         EXTENSION, Extension{} FROM
                   Manufacturer-specific-service-extension-definition
                   {itu-t recommendation h 450 1 version2(1) msi-definition(18)}
         notAvailable, supplementaryServiceInteractionNotAllowed,
         invalidCallState FROM H4501-General-Error-List
                   {itu-t recommendation h 450 1 version2(1) general-error-
list(1)
         EndpointAddress, PartySubaddress FROM Addressing-Data-Elements
                   {itu-t recommendation h 450 1 version2(1)
                   addressing-data-elements(9) }
         NonStandardParameter FROM H323-MESSAGES {itu-t(0) recommendation(0)
h(8) h225-0(2250) version(0) 7 h323-messages(0) } -- see ITU-T H.225.0
         H225InformationElement FROM H225-generic-parameters-definition
                   {itu-t recommendation h 450 1 version2(1)
                   h225-generic-parameters(6) };
H323CallTransferOperations OPERATION ::=
      {    callTransferIdentify | callTransferAbandon | callTransferInitiate |
    callTransferSetup | callTransferUpdate | subaddressTransfer |
    callTransferComplete | callTransferActive }
callTransferIdentify
                                 OPERATION
                                               ::=
  {-- sent from transferring endpoint to transferred-to endpoint
    ARGUMENT DummyArg OPTIONAL TRUE
    RESULT
                   CTIdentifyRes
                        notAvailable | invalidCallState |
    ERRORS
                   {
                        supplementaryServiceInteractionNotAllowed | unspecified
}
    CODE
              local:7
  }
                       OPERATION ::=
callTransferAbandon
                   -- sent from transferring to transferred-to endpoint
  Ł
    ARGUMENT DummyArg OPTIONAL TRUE
    RETURN RESULT
                             FALSE
    ALWAYS RESPONDS
                           FALSE
    CODE
              local:8
  }
callTransferInitiate
                                      OPERATION ::=
  { -- sent from transfering to transferred endpoint
    ARGUMENT CTInitiateArg
    RESULT
                  DummyRes OPTIONAL
                                       TRUE
                       notAvailable | invalidCallState | invalidReroutingNumber
    ERRORS
                   {
                        unrecognizedCallIdentity | establishmentFailure |
                        supplementaryServiceInteractionNotAllowed | unspecified
}
```

```
CODE
              local:9
  }
callTransferSetup
                       OPERATION ::=
                   -- sent from transferred to transferred-to endpoint
  Ł
    ARGUMENT CTSetupArg
    RESULT
                   DummyRes OPTIONAL TRUE
    ERRORS
                       notAvailable | invalidCallState | invalidReroutingNumber
                   {
                        unrecognizedCallIdentity | unspecified |
                        supplementaryServiceInteractionNotAllowed }
    CODE
              local:10
  }
callTransferUpdate
                       OPERATION ::=
  \{-- may be sent from transferred to transferred-to endpoint (in SETUP) and
    -- vice versa (in CONNECT)
    ARGUMENT CTUpdateArg
    RETURN RESULT
                       FALSE
    ALWAYS RESPONDS
                          FALSE
    CODE
              local:13
  }
subaddressTransfer OPERATION ::=
  {-- may be sent from transferred to the transferred-to endpoint and vice versa
    ARGUMENT SubaddressTransferArg
    RETURN RESULT
                       FALSE
    ALWAYS RESPONDS
                           FALSE
             local:14
    CODE
  }
callTransferComplete
                       OPERATION ::=
\{-- sent from GK to the transferred endpoint, if GK performs call transfer
  -- (see 10.6.1).
    ARGUMENT CTCompleteArg
    RETURN RESULT FALSE
    ALWAYS RESPONDS
                                 FALSE
    CODE
             local:12
}
callTransferActive OPERATION ::=
{-- sent from gatekeeper to the transferred endpoint, in case of transfer
ringing
  -- after transferred-to endpoint has answered the call (only in case of
  -- transfer performed by gatekeeper)
    ARGUMENT CTActiveArg
    RETURN RESULT FALSE
    ALWAYS RESPONDS
                                 FALSE
    CODE
             local:11
}
DummyArg ::= CHOICE
                                           ExtensionSeq,
              {
                   extensionSeq
                   nonStandardData
                                          NonStandardParameter }
DummyRes ::= CHOICE
              {
                   extensionSeq
                                          ExtensionSeq,
                   nonStandardData
                                          NonStandardParameter }
CTInitiateArg ::= SEQUENCE
              Ł
              callIdentity
                                           CallIdentity,
              reroutingNumber
                                          EndpointAddress,
              argumentExtension
                                           CHOICE
               {extensionSeq
                                      ExtensionSeq,
```

```
nonStandardData
                                             NonStandardParameter } OPTIONAL,
               . . .
               }
CTSetupArg
              ::= SEQUENCE
               {
               callIdentity
               callIdentity CallIdentity,
transferringNumber EndpointAddress OPTIONAL,
                                             CallIdentity,
               argumentExtension
                                             CHOICE
               {extensionSeq
                                        ExtensionSeq,
               nonStandardData
                                        NonStandardParameter }
     OPTIONAL,
               }
CTIdentifyRes ::= SEQUENCE
               {
               callIdentity
                                           CallIdentity,
               reroutingNumber
                                           EndpointAddress,
              resultExtension
{extensionSeq
nonStandardData
                                            CHOICE
                                     ExtensionSeq,
                                        NonStandardParameter }
     OPTIONAL,
               }
                   SEQUENCE
CTUpdateArg ::=
               {
              {
redirectionNumber
                                           EndpointAddress,
                                           BMPString (SIZE(1..128))
               redirectionInfo
                                                                          OPTIONAL,
              basicCallInfoElements
                                           H225InformationElement
     OPTIONAL,
                -- Information element
                -- Progress indicator may be conveyed
              argumentExtension CHOICE
{extensionSeq ExtensionSeq,
nonStandardData NonStanda
                                           NonStandardParameter } OPTIONAL,
               }
                                   ::=
SubaddressTransferArg
                                           SEQUENCE
               {
              redirectionSubaddress PartySuba
argumentExtension CHOICE
{extensionSeq ExtensionSeq,
nonStandardData NonStanda
                                            PartySubaddress,
                                       NonStandardParameter } OPTIONAL,
               . . .
               }
CTCompleteArg ::= SEQUENCE
     Ł
    redirectionNumber
                                   EndDesignation,
                                   EndpointAddress,
      -- number of new connected user
                                       H225InformationElementOPTIONAL,
    basicCallInfoElements
      -- Information element Progress indicator may be conveyed
    redirectionInfo
                                       BMPString (SIZE(1..128)) OPTIONAL,
                                        CallStatus DEFAULT answered,
     callStatus
                                  CHOICE
     argumentExtension
           Ł
          extensionSeq ExtensionSeq,
nonStandardData NonStanda
                                      NonStandardParameter }OPTIONAL,
           }
```

```
EndDesignation::= ENUMERATED
              {
              primaryEnd(0),
               secondaryEnd(1),
              }
CallStatus
              ::= ENUMERATED
              {
               answered(0),
               alerting(1),
              }
CTActiveArg ::=
                  SEQUENCE
         {
         connectedAddress
                                          EndpointAddress,
          -- number of new connected user
                                         H225InformationElement OPTIONAL,
         basicCallInfoElements
         connectedInfo BMPString (SIZE(1..128))
argumentExtension CHOICE
          -- Information element Progress indicator may be conveyed
                                                                OPTIONAL,
              { extensionSeq
                                          ExtensionSeq,
              nonStandardData
                                          NonStandardParameter } OPTIONAL,
    . . .
    }
CallIdentity ::=
                      NumericString (SIZE(0..4))
         -- size 0 means 'empty'
                 ::= SEQUENCE OF Extension{{ExtensionSet}}
ExtensionSeq
                       EXTENSION ::= \{\ldots\}
ExtensionSet
    -- Actual values defined by individual manufacturers
                       ERROR
unspecified
                                ::=
  {
    PARAMETER CHOICE
                   {extension Extension{{ExtensionSet}},
                  nonStandard NonStandardParameter
                  }
    CODE
              local:1008
 }
invalidReroutingNumber ERROR
                                ::=
  { -- used when establishment of the new connection fails
     -- because the reroutingNumber is not a valid alias address
    CODE
            local:1004
 }
unrecognizedCallIdentity
                                ERROR
                                         ::=
  { -- used when establishment of the new connection fails because it
    -- could not be associated with a SS-CT entity at the
    -- transferred-to endpoint
             local:1005
    CODE
  }
establishmentFailure
                          ERROR
                                    ::=
  { -- used when establishment of the new connection fails and
    -- no other error applies
    CODE local:1006
  }
```

13 Specification and description language (SDL) diagrams

The procedures for call transfer signalling entities are described in SDL form in Figures 21 to 23.

NOTE 1 – In case of conflict with the text, the text shall take precedence.

NOTE 2 – The SDLs only show call transfer messages transported on ITU-T H.225.0 reliable connection. ITU-T H.245 procedures (e.g., terminal capability exchange, master/slave determination, opening and closing of logical channels, etc.) are not shown.

NOTE 3 – Specific gatekeeper SDLs for call transfer using call transfer by join as given in clause 10.6.1 are not provided.

NOTE 4 – Within this clause, "ct" is used as an abbreviation for the term "callTransfer" as part of call transfer operation names (example: ctInitiate.Invoke refers to callTransferInitiate invoke APDU).

13.1 Call transfer block diagram

Figure 19 shows the block of supplementary service call transfer and its interfaces to other blocks. The substructure of this block is given in Figure 20.

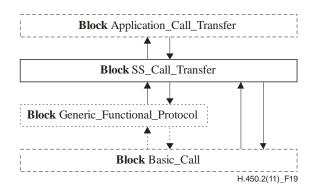


Figure 19 – Call Transfer block diagram

13.2 Call transfer substructure diagram

The Substructure SS_Call_Transfer consists of the processes TRGSE, TRDSE, and TRTSE. The interface signals to these blocks are shown in the Figure 20.

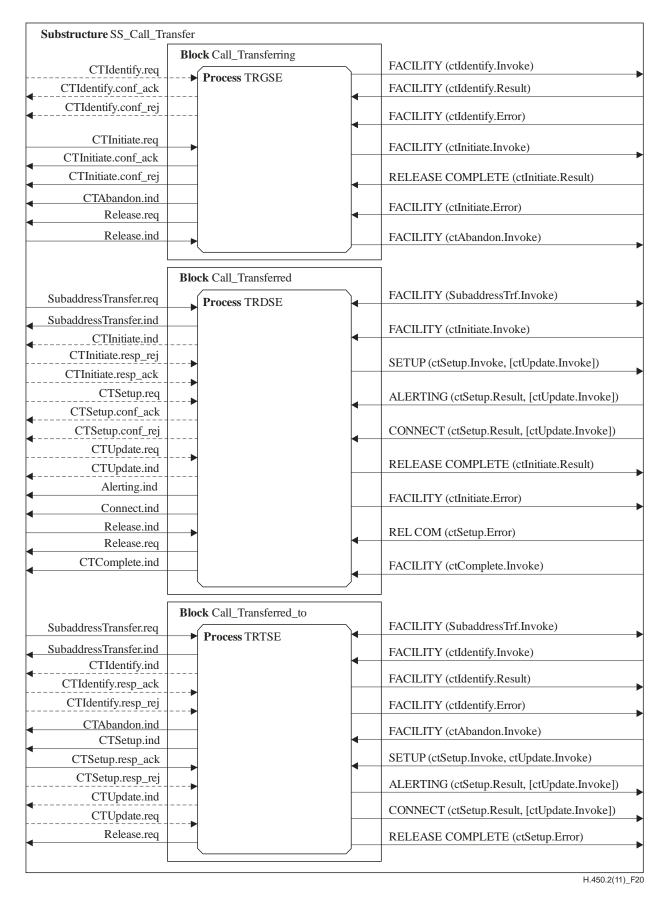


Figure 20 – Call transfer substructure diagram

13.3 Transferring signalling entity SDLs

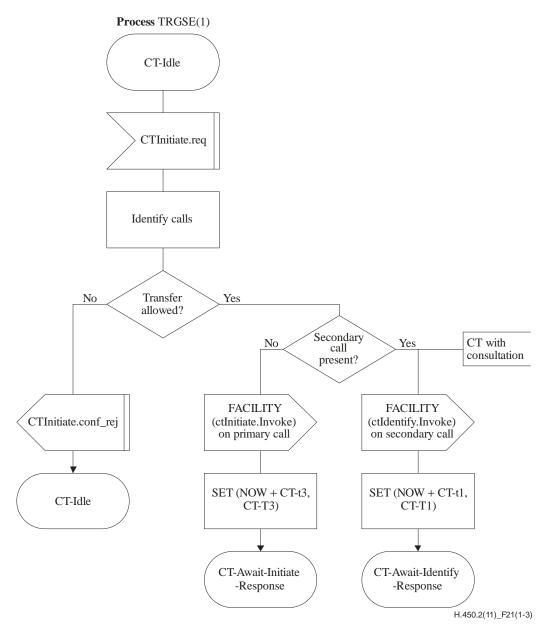


Figure 21 – Transferring signalling entity (sheet 1 of 3)

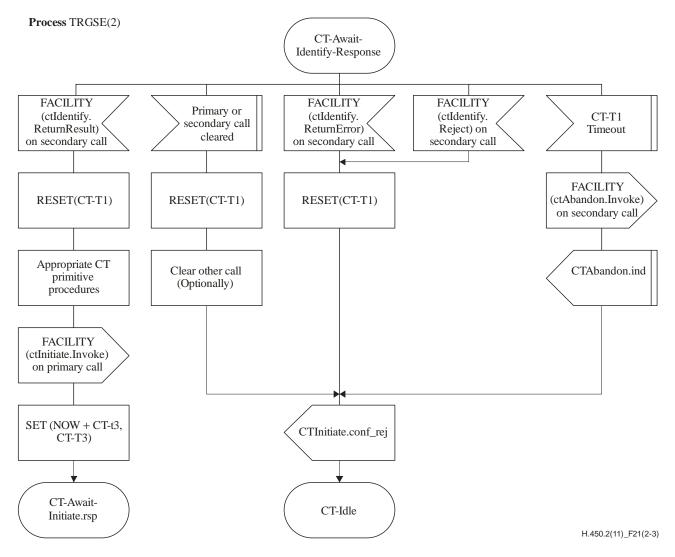
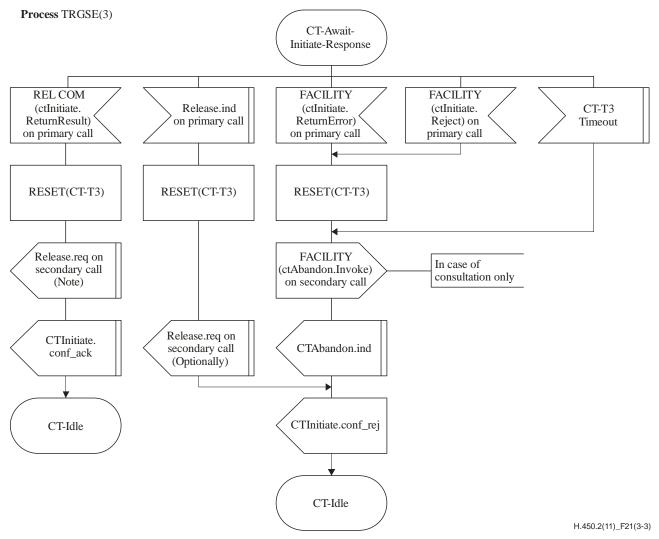


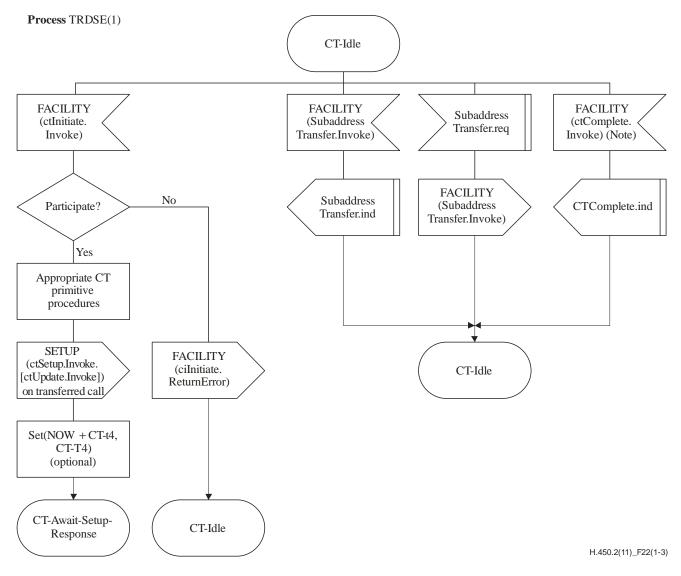
Figure 21 – Transferring signalling entity (sheet 2 of 3)



NOTE - Will cause clearing of secondary call if not cleared already.

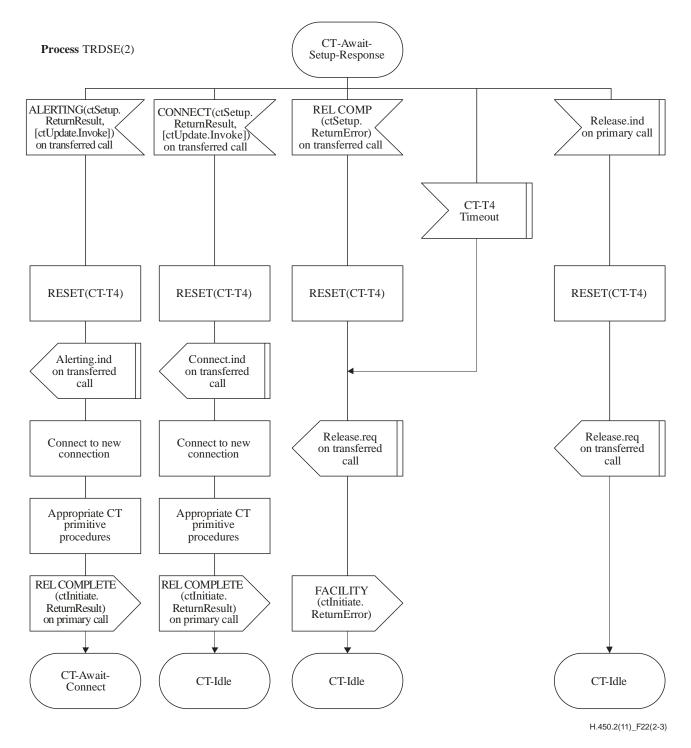
Figure 21 – Transferring signalling entity (sheet 3 of 3)

13.4 Transferred signalling entity SDLs

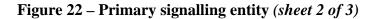


NOTE – May be received from GK in GK routed mode, if call transfer is performed by GK. Subsequenly, a ctActive invoke APDU may be received in case of call transfer alerting.

Figure 22 – Primary signalling entity (sheet 1 of 3)



NOTE - In case of call transfer performed by gatekeeper, a ctComplete inv.apdu shall be sent from the gatekeeper to the transferred endpoint after receiving ctSetup return result apdu.



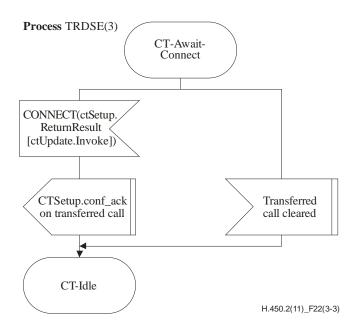
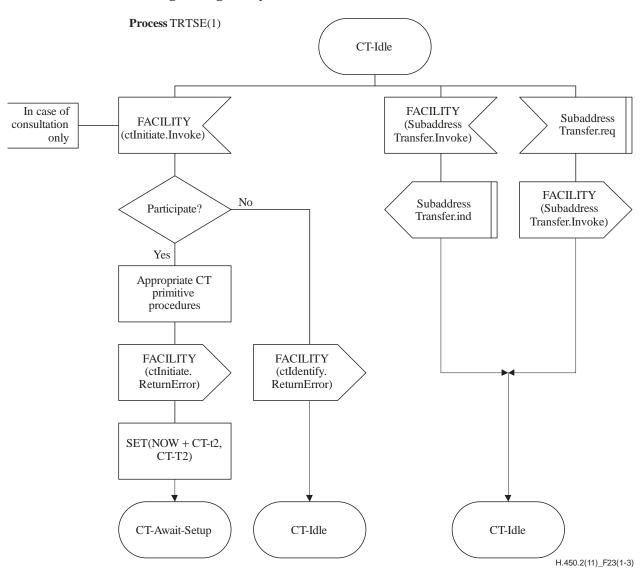


Figure 22 – Primary signalling entity (sheet 3 of 3)



13.5 Transferred-to signalling entity SDLs

Figure 23 – Secondary signalling entity (sheet 1 of 3)

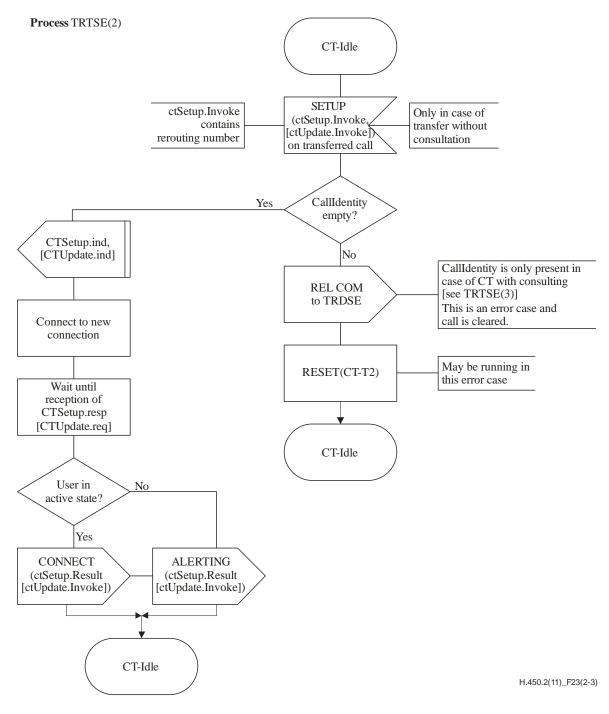


Figure 23 – Secondary signalling entity (sheet 2 of 3)

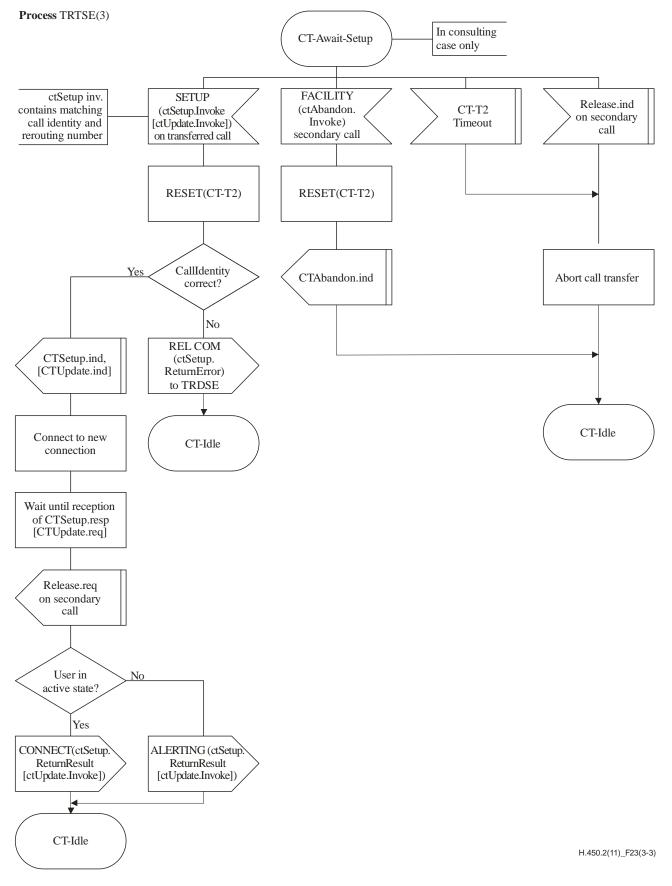


Figure 23 – Secondary signalling entity (sheet 3 of 3)

SERIES OF ITU-T RECOMMENDATIONS

- Series A Organization of the work of ITU-T
- Series D General tariff principles
- Series E Overall network operation, telephone service, service operation and human factors
- Series F Non-telephone telecommunication services
- Series G Transmission systems and media, digital systems and networks
- Series H Audiovisual and multimedia systems
- Series I Integrated services digital network
- Series J Cable networks and transmission of television, sound programme and other multimedia signals
- Series K Protection against interference
- Series L Construction, installation and protection of cables and other elements of outside plant
- Series M Telecommunication management, including TMN and network maintenance
- Series N Maintenance: international sound programme and television transmission circuits
- Series O Specifications of measuring equipment
- Series P Terminals and subjective and objective assessment methods
- Series Q Switching and signalling
- Series R Telegraph transmission
- Series S Telegraph services terminal equipment
- Series T Terminals for telematic services
- Series U Telegraph switching
- Series V Data communication over the telephone network
- Series X Data networks, open system communications and security
- Series Y Global information infrastructure, Internet protocol aspects and next-generation networks
- Series Z Languages and general software aspects for telecommunication systems