# ITU-T

G.8152.1/Y.1375.1

TELECOMMUNICATION STANDARDIZATION SECTOR OF ITU (01/2021)

SERIES G: TRANSMISSION SYSTEMS AND MEDIA, DIGITAL SYSTEMS AND NETWORKS

Packet over Transport aspects – MPLS over Transport aspects

SERIES Y: GLOBAL INFORMATION INFRASTRUCTURE, INTERNET PROTOCOL ASPECTS, NEXT-GENERATION NETWORKS, INTERNET OF THINGS AND SMART CITIES

Internet protocol aspects – Transport

Operation, administration, maintenance (OAM) management information and data models for the MPLS-TP network element

Recommendation ITU-T G.8152.1/Y.1375.1



## ITU-T G-SERIES RECOMMENDATIONS

# TRANSMISSION SYSTEMS AND MEDIA, DIGITAL SYSTEMS AND NETWORKS

INTERNATIONAL TELEPHONE CONNECTIONS AND CIRCUITS	G.100-G.199
GENERAL CHARACTERISTICS COMMON TO ALL ANALOGUE CARRIER-TRANSMISSION SYSTEMS	G.200–G.299
INDIVIDUAL CHARACTERISTICS OF INTERNATIONAL CARRIER TELEPHONE SYSTEMS ON METALLIC LINES	G.300-G.399
GENERAL CHARACTERISTICS OF INTERNATIONAL CARRIER TELEPHONE SYSTEMS ON RADIO-RELAY OR SATELLITE LINKS AND INTERCONNECTION WITH METALLIC LINES	G.400–G.449
COORDINATION OF RADIOTELEPHONY AND LINE TELEPHONY	G.450-G.499
TRANSMISSION MEDIA AND OPTICAL SYSTEMS CHARACTERISTICS	G.600-G.699
DIGITAL TERMINAL EQUIPMENTS	G.700-G.799
DIGITAL NETWORKS	G.800-G.899
DIGITAL SECTIONS AND DIGITAL LINE SYSTEM	G.900-G.999
MULTIMEDIA QUALITY OF SERVICE AND PERFORMANCE – GENERIC AND USER-RELATED ASPECTS	G.1000–G.1999
TRANSMISSION MEDIA CHARACTERISTICS	G.6000-G.6999
DATA OVER TRANSPORT – GENERIC ASPECTS	G.7000-G.7999
PACKET OVER TRANSPORT ASPECTS	G.8000-G.8999
Ethernet over Transport aspects	G.8000-G.8099
MPLS over Transport aspects	G.8100-G.8199
Synchronization, quality and availability targets	G.8200-G.8299
Mobile network transport aspects	G.8300-G.8399
Service Management	G.8600-G.8699
ACCESS NETWORKS	G.9000-G.9999

 $For {\it further details, please refer to the list of ITU-T Recommendations.}$ 

### **Recommendation ITU-T G.8152.1/Y.1375.1**

# Operation, administration, maintenance (OAM) management information and data models for the MPLS-TP network element

#### **Summary**

Recommendation ITU-T G.8152.1/Y.1375.1 specifies the operation, administration, maintenance (OAM) information model and data models for multi-protocol label switching – transport profile (MPLS-TP) transport network element (NE) to support specific interface protocols and specific management and control functions. The information model is interface protocol neutral and derived from pruning and refactoring the ITU-T G.7711/Y.1702 core information model and ITU-T G.8152/Y.1375 foundation MPLS-TP NE information model. The data models are interface protocol specific and translated from the information model with the assistance of an automated translation tool. The specific data models considered in this Recommendation include, but are not limited to, yet another new generation (YANG) data models. The specific management and control functions covered by this Recommendation are the ITU-T G.8113.1/Y.1372.1 specific OAM functions. The YANG modules of this Recommendation are intended to be compatible with the relevant base generic YANG modules from the IETF for the ITU-T G.8113.1/Y.1372.1 OAM functionality.

# **History**

Edition	Recommendation	Approval	Study Group	Unique ID*
1.0	ITU-T G.8152.1/Y.1375.1	2021-01-13	15	11.1002/1000/14559

#### **Keywords**

Data model, information model, MPLS-TP, OAM, protocol-neutral, transport resource, UML, YANG.

\_

<sup>\*</sup> To access the Recommendation, type the URL http://handle.itu.int/ in the address field of your web browser, followed by the Recommendation's unique ID. For example, <a href="http://handle.itu.int/11.1002/1000/11830-en">http://handle.itu.int/11.1002/1000/11830-en</a>.

#### **FOREWORD**

The International Telecommunication Union (ITU) is the United Nations specialized agency in the field of telecommunications, information and communication technologies (ICTs). The ITU Telecommunication Standardization Sector (ITU-T) is a permanent organ of ITU. ITU-T is responsible for studying technical, operating and tariff questions and issuing Recommendations on them with a view to standardizing telecommunications on a worldwide basis.

The World Telecommunication Standardization Assembly (WTSA), which meets every four years, establishes the topics for study by the ITU-T study groups which, in turn, produce Recommendations on these topics.

The approval of ITU-T Recommendations is covered by the procedure laid down in WTSA Resolution 1.

In some areas of information technology which fall within ITU-T's purview, the necessary standards are prepared on a collaborative basis with ISO and IEC.

#### NOTE

In this Recommendation, the expression "Administration" is used for conciseness to indicate both a telecommunication administration and a recognized operating agency.

Compliance with this Recommendation is voluntary. However, the Recommendation may contain certain mandatory provisions (to ensure, e.g., interoperability or applicability) and compliance with the Recommendation is achieved when all of these mandatory provisions are met. The words "shall" or some other obligatory language such as "must" and the negative equivalents are used to express requirements. The use of such words does not suggest that compliance with the Recommendation is required of any party.

## INTELLECTUAL PROPERTY RIGHTS

ITU draws attention to the possibility that the practice or implementation of this Recommendation may involve the use of a claimed Intellectual Property Right. ITU takes no position concerning the evidence, validity or applicability of claimed Intellectual Property Rights, whether asserted by ITU members or others outside of the Recommendation development process.

As of the date of approval of this Recommendation, ITU had not received notice of intellectual property, protected by patents/software copyrights, which may be required to implement this Recommendation. However, implementers are cautioned that this may not represent the latest information and are therefore strongly urged to consult the appropriate ITU-T databases available via the ITU-T website at <a href="http://www.itu.int/ITU-T/ipr/">http://www.itu.int/ITU-T/ipr/</a>.

#### © ITU 2021

All rights reserved. No part of this publication may be reproduced, by any means whatsoever, without the prior written permission of ITU.

# **Table of Contents**

			Page
1	Scope	>	1
2	Refer	ences	1
3	Defin	itions	2
	3.1	Terms defined elsewhere	2
4	Abbre	eviations and acronyms	2
5	Conve	entions	4
	5.1	Information modelling conventions	4
	5.2	Equipment function conventions	4
	5.3	Colour code conventions	5
6	Funct	ions of MPLS-TP OAM	5
	6.1	Proactive OAM for performance measurement	7
	6.2	On-demand for performance measurement	8
	6.3	Proactive fault management	9
	6.4	On-demand fault management	10
7	Inforr	nation model of MPLS-TP OAM	10
	7.1	Required object classes	12
	7.2	Required attributes and operations	14
	7.3	OAM functions modelling	18
	7.4	UML model files	22
8	Data 1	models of MPLS-TP OAM	22
	8.1	MPLS-TP YANG data models	22
App	endix I –	Overview of the MPLS-TP OAM model configuration cases	23
	I.1	MEP and MIP configuration	23
	I.2	OAM Pac configuration	24
App	endix II	- Analysis of ITU-T G.8152 attributes and operations for ITU-T G.8152.1	25
Bibl	iography	7	40

#### **Recommendation ITU-T G.8152.1/Y.1375.1**

# Operation, administration, maintenance (OAM) management information and data models for the MPLS-TP network element

# 1 Scope

This Recommendation specifies the operation, administration, maintenance (OAM) information model and data models for multi-protocol label switching – transport profile (MPLS-TP) transport network element (NE) to support specific interface protocols and specific management and control functions. The information model is interface protocol neutral and derived from pruning and refactoring the [ITU-T G.7711] core information model and [ITU-T G.8152] foundation MPLS-TP NE information model. The data models are interface protocol specific and translated from the information model with the assistance of an automated translation tool. The specific data models considered in this Recommendation include, but are not limited to, yet another new generation (YANG) data models. The specific management and control functions covered by this Recommendation are the [ITU-T G.8113.1] specific OAM functions.

The YANG modules of this Recommendation are aimed to be compatible with the relevant base generic YANG modules from the IETF for the [ITU-T G.8113.1] OAM functionality.

#### 2 References

The following ITU-T Recommendations and other references contain provisions which, through reference in this text, constitute provisions of this Recommendation. At the time of publication, the editions indicated were valid. All Recommendations and other references are subject to revision; users of this Recommendation are therefore encouraged to investigate the possibility of applying the most recent edition of the Recommendations and other references listed below. A list of the currently valid ITU-T Recommendations is regularly published. The reference to a document within this Recommendation does not give it, as a stand-alone document, the status of a Recommendation.

[ITU-T G.7711]	Recommendation ITU-T G.7711/Y.1702 (2018), Generic protocol-neutral information model for transport resources.
[ITU-T G.8013]	Recommendation ITU-T G.8013/Y.1731 (2015), Operation, administration and maintenance (OAM) functions and mechanisms for Ethernet-based networks.
[ITU-T G.8113.1]	Recommendation ITU-T G.8113.1/Y.1372.1 (2015), Operations, administration and maintenance mechanisms for MPLS-TP in packet transport networks.
[ITU-T G.8121]	Recommendation ITU-T G.8121/Y.1381 (2018), <i>Characteristics of MPLS-TP equipment functional blocks</i> .
[ITU-T G.8121.1]	Recommendation ITU-T G.8121.1/Y.1381.1 (2018), <i>Characteristics of MPLS-TP equipment functional blocks supporting ITU-T G.8113.1/Y.1372.1 OAM mechanisms</i> .
[ITU-T G.8151]	Recommendation ITU-T G.8151/Y.1374 (2020), Management aspects of the MPLS-TP network element.
[ITU-T G.8152]	Recommendation ITU-T G.8152/Y.1735 (2018), <i>Protocol-neutral</i> management information model for the MPLS-TP network element.
[IETF RFC 6371]	IETF RFC 6371 (2011), Operations, Administration, and Maintenance Framework For MPLS-Based Transport Networks.

[IETF RFC 6991]	IETF RFC 6691 (2013), Common YANG Data Types.
[IETF RFC 7950]	IETF RFC 7950 (2016), The YANG 1.1 Data Modeling Language.
[IETF RFC 8340]	IETF RFC 8340 (2018), YANG Tree Diagrams.
[IETF RFC 8342]	IETF RFC 8342 (2018), Network Management Datastore Architecture (NMDA).
[IETF RFC 8531]	IETF RFC 8531 (2019), Generic YANG Data Model for Connection-Oriented Operations, Administration, and Maintenance(OAM) Protocols.

#### 3 Definitions

## 3.1 Terms defined elsewhere

This Recommendation uses the following terms defined elsewhere:

- **3.1.1** maintenance entity (ME): [ITU-T G.8013]
- **3.1.2** maintenance entity group (MEG): [ITU-T G.8013]
- **3.1.3 MEG end point (MEP)**: [ITU-T G.8013]
- **3.1.4 MEG intermediate point (MIP)**: [ITU-T G.8013]
- **3.1.5 on-demand monitoring**: [ITU-T G.8013]
- **3.1.6** proactive monitoring: [ITU-T G.8013]
- 3.1.7 maintenance domain (MD): [IETF RFC 8531]
- 3.1.8 maintenance association (MA): [IETF RFC 8531]
- **3.1.9 session**: [IETF RFC 8531]

# 4 Abbreviations and acronyms

This Recommendation uses the following abbreviations and acronyms:

Tills Recoil	inicidation uses the following above viations
1DM	One-way Delay Measurement
1DMo	On-demand one-way Delay Measurement
1DMp	Proactive one-way Delay Measurement
TH	One-way Throughput Test
AIS	Alarm Indication Signal
APS	Automatic Protection Switching
CCM	Continuity Check Message
CTP	Connection Termination Point
DM	Delay Measurement
DMo	On-demand Delay Measurement
DMp	Proactive Delay Measurement
DMM	Delay Measurement Message

Diagnostic Test

Delay Measurement Reply

**DMR** 

DT

LCK Locked

LM Loss Measurement

LMo On-demand Loss Measurement

LMp Proactive Loss Measurement

LMM Loss Measurement Message

LMR Loss Measurement Reply

LOC Loss of Continuity

LSP Label Switched Path

LT Link Trace

MCC Management Communication Channel

ME Maintenance Entity

MEG Maintenance Entity Group

MEP Maintenance entity group End Point

MD Maintenance Domain

MA Maintenance Association
MI Management Information

MIB Management Information Base

MIP Maintenance entity group Intermediate Point

MPLS Multi-Protocol Label Switching

MPLS-TP Multi-Protocol Label Switching – Transport Profile

NC Network Connection

NE Network Element

OAM Operation, Administration and Maintenance

PDU Protocol Data Unit

PM Performance Monitoring

PW Pseudowire

RDI Remote Defect Indication

RT Route Trace

SCC Signalling Communication Channel

Sk Sink

SLA Service Level Agreement

SL Synthetic Loss Measurement

SLp Proactive Synthetic Loss Measurement

SLo On-demand Synthetic Loss Measurement

SN Sub-Network

SNC Sub-Network Connection

SNCP Sub-Network Connection Protection

SNMP Simple Network Management Protocol

So Source

SQ Sequence

TCM Tandem Connection MonitoringTCS Traffic Conditioning and Shaping

TH Throughput

TST Test

TP Termination Point
TT Trail Termination

TTL Time-To-Live

TTP Trail Termination Point

UML Unified Modelling LanguageYANG Yet Another New Generation

### **5** Conventions

## 5.1 Information modelling conventions

See clause 5.1 of [ITU-T G.7711].

# 5.1.1 UML modelling conventions

See clause 5.1 of [ITU-T G.7711].

# 5.1.2 Model artefact lifecycle stereotypes conventions

See clause 5.2 of [ITU-T G.7711].

### **5.1.3** Forwarding entity terminology conventions

See clause 5.3 of [ITU-T G.7711].

## **5.1.4** Conditional package conventions

See clause 5.4 of [ITU-T G.7711].

# 5.1.5 Pictorial diagram conventions

See clause 5.5 of [ITU-T G.7711].

# **5.2** Equipment function conventions

## **5.2.1** Maintenance entity group end point (MEP) [ITU-T G.8121]

See clause 5.2.1 of [ITU-T G.8152].

# **5.2.2** Maintenance entity group intermediate point (MIP) [ITU-T G.8121]

See clause 5.2.2 of [ITU-T G.8152].

# 5.2.3 MEPs and MIPs along a maintenance entity

See clause 5.2.3 of [ITU-T G.8152].

### **5.3** Colour code conventions

The following "colour code" is used in this Recommendation:

**Table 5-1 – Colour code convention** 

"colour code"	ITU-T G.8152.1 object class	
	Object classes imported from [ITU-T G.8152]	
	Object classes reverse-engineered from IETF	
	Preliminary or experimental object classes in this Recommendation	
	Object classes in this Recommendation	
	Abstract object classes in this Recommendation	

### **6** Functions of MPLS-TP OAM

The specific functions covered by this Recommendation are OAM functions of [ITU-T G.8121], [ITU-T G.8121.1] and [ITU-T G.8113.1]. The OAM capability support is listed in Table 6-1. The right-most column is used to describe the involved object instances of the OAM functions.

Table 6-1 – OAM capability support

# Consolidation of Tables 7-1 of [ITU-T G.8152] and 7-1 of [ITU-T G.8113.1]

OAM function [ITU-T G.8113.1]		OAM mechanism [ITU-T G.8121] and [ITU-T G.8121.1]	Involved object instances	
Proactive performance measuremen t (PM)		Direct near-end loss	CCM (Dual-ended) 8.8.4 of [ITU-T G.8121] 8.8.1 of [ITU-T G.8121.1] 8.2.1 of [ITU-T G.8113.1]	Both the A-end MEP and Z-end MEP
	Loss measurement (LM)	Direct near-end loss & far-end loss	LM (Single-ended) 8.8.4 of [ITU-T G.8121] 8.8.4 of [ITU-T G.8121.1] 8.2.6 of [ITU-T G.8113.1]	Single MEP
		Synthetic near-end loss	Not supported	
		Synthetic near-end loss & far-end loss	Not supported	
		1-way near-end delay	1DM (dual-ended) 8.8.6 of [ITU-T G.8121] 8.8.6 of [ITU-T G.8121.1] 8.2.7 of [ITU-T G.8113.1]	Both the A-end MEP and Z-end MEP
	Delay measurement (DM)	<ul> <li>2-way delay,</li> <li>1-way near-end delay</li> <li>1-way far-end delay</li> </ul>	DM (single-ended) 8.8.6 of [ITU-T G.8121] 8.8.6 of [ITU-T G.8121.1] 8.2.8 of [ITU-T G.8113.1]	Single MEP

# Table 6-1 – OAM capability support

# Consolidation of Tables 7-1 of [ITU-T G.8152] and 7-1 of [ITU-T G.8113.1]

	OAM function [ITU-T G.8113.1]		OAM mechanism [ITU-T G.8121] and [ITU-T G.8121.1]	Involved object instances
		Direct near-end loss & far-end loss	LM (single-ended) 8.8.5 of [ITU-T G.8121] 8.8.5 of [ITU-T G.8121.1] 8.2.6 of [ITU-T G.8113.1]	Single MEP
	Loss measurement (LM)	Synthetic near-end loss	Not supported	
		Synthetic near-end loss & far-end loss	Not supported	
On-demand performance measuremen t (PM)	Delay measurement	1-way near-end delay	1DM (dual-ended) 8.8.7 of [ITU-T G.8121] 8.8.7 of [ITU-T G.8121.1] 8.2.7 of [ITU-T G.8113.1]	Both the A-end MEP and Z-end MEP
	(DM)	<ul><li>way near-end delay</li><li>way far-end delay</li><li>2-way delay</li></ul>	DM (single-ended) 8.8.7 of [ITU-T G.8121] 8.8.7 of [ITU-T G.8121.1] 8.2.8 of [ITU-T G.8113.1]	Single MEP
	Throughput	1-way throughput test (1TH)	TST (dual-ended) 8.8.8 of [ITU-T G.8121] 8.8.8 of [ITU-T G.8121.1] 8.2.5 of [ITU-T G.8113.1]	Both the A-end MEP and Z-end MEP
Proactive fault management (FM)	Continuity check and connectivity verification (CC of ITU-T CV)		CCM 8.8.1 of [ITU-T G.8121.1] 8.2.1 of [ITU-T G.8113.1]	Gen: A-end MEP of the LSP (or PW or TCM or Section) to Z-end MEP Rec: Z-end MEP
	Remote defect indication (RDI)		RDI bit of CCM 8.8.2 of [ITU-T G.8121.1] 8.2.1 of [ITU-T G.8113.1]	Gen: Z-end MEP of the LSP (or PW or TCM or Section) to A-end MEP Rec: A-end MEP
	Alarm indication signal (AIS)		AIS 8.6.2 and 8.8.10 of [ITU-T G.8121] 8.6.2 and 8.8.10 of [ITU-T G.8121.1] 8.2.3 of [ITU-T G.8113.1]	Gen: Intermediate TP of the LSP (or PW or TCM) to downstream Rec: Downstream MEP
	Locked signal (lock r	eport) (LCK)	LCK 8.6.3 and 8.8.10 of [ITU-T G.8121] 8.6.3 and 8.8.10 of [ITU-T G.8121.1] 8.2.4 of [ITU-T G.8113.1]	Gen: Intermediate TP of the LSP (or PW or TCM) to both upof [ITU-T down stream Rec: Downstream MEP Rec: Upstream MEP

Table 6-1 – OAM capability support

Consolidation of Tables 7-1 of [ITU-T G.8152] and 7-1 of [ITU-T G.8113.1]

OAM function [ITU-T G.8113.1]		OAM mechanism [ITU-T G.8121] and [ITU-T G.8121.1]	Involved object instances
	Client signal failure (CSF)	CSF 8.7.3 of [ITU-T G.8121] 8.7.3 of [ITU-T G.8121.1] 8.2.9 of [ITU-T G.8113.1]	Gen: A-end MEP to Z-end MEP Rec: Z-end MEP
	Connectivity verification (CV)	LB 8.8.3 of [ITU-T G.8121] 8.8.3 of [ITU-T G.8121.1] 8.2.2 of [ITU-T G.8113.1]	Gen: A-end MEP of the LSP (or PW or TCM or Section) to Z-end MEP Rec: Z-end MEP or Intermediate MIP
	Lock instruction (LKI) – Out of scope of this Recommendation		-
On-demand fault management (FM)	Route tracing (RT) – For further study	RT 8.8.9 of [ITU-T G.8121] 8.8.9 of [ITU-T G.8121.1] 7.2.1.3 of [ITU-T G.8113.1]	For further study
	Diagnostic test (DT)	LB (bidirectional) 8.8.3 of [ITU-T G.8121.1] 8.2.2 of [ITU-T G.8113.1] TST (unidirectional) 8.8.8 of [ITU-T G.8121.1] 8.2.5 of [ITU-T G.8113.1]	Gen: A-end MEP of the LSP (or PW or TCM or Section) to Z-end MEP Rec: Z-end MEP and Respond back to A-end MEP
OAM for	Automatic protection switching (APS) – Out of scope of this Recommendation		
other applications	Management communication channel (MCC)of ITU-T signalling communication channel (SCC) – Out of scope of this Recommendation		_

In Table 6-1, there are five types of MPLS-TP OAM, include proactive OAM for performance measurement, on-demand OAM for performance measurement, proactive OAM for fault management and on-demand OAM for fault management and OAM for other applications. The functions of OAM for other applications are out of the scope of this Recommendation. All these MPLS-TP OAM functions are applicable to MPLS-TP sections, label switched paths (LSPs) and pseudowires (PWs).

### 6.1 Proactive OAM for performance measurement

The proactive OAM for performance measurement is used for performance monitoring purposes. There are two types of functions in Table 6-1: proactive loss measurement and proactive delay measurement.

#### **6.1.1** Proactive loss measurement (LM)

The proactive loss measurement (LM) function is used to measure packet loss on a connection for performance-monitoring purposes. It is performed continuously, and its result is used to verify the performance of the connection against the service level agreement (SLA). This function can be

performed by two methods: dual-ended proactive LM by continuity check message (CCM) and single-ended proactive LM by loss measurement message/loss measurement reply (LMM/LMR). The CCM process for dual-ended proactive LM is defined in clauses 8.8.4 of [ITU-T G.8121] and 8.8.1 of [ITU-T G.8121.1]. This process calculates the number of transmitted and lost packets per second. The LMM/LMR process for single-ended LM is defined in clause 8.8.4 of [ITU-T G.8121.1]. This process counts the number of transmitted and received packets.

#### **6.1.2** Proactive delay measurement

The proactive delay measurement is used to measure packet delay (PD) and packet delay variation (PDV) on a connection for performance-monitoring purposes. It is performed continuously, and its result is used to verify the performance of the connection against the service level agreement (SLA). This function can be performed by two methods: single-ended DM by delay measurement message/delay measurement reply (DMM/DMR) and dual-ended DM by one-way delay measurement (1DM). The DMM/DMR process for single-ended proactive DM is defined in clauses 8.8.6.3-8.8.6.6 of [ITU-T G.8121.1]. A source maintenance entity group end point (MEP) sends frames with delay measurement message (DMM) to its peer sink MEP and receives frames with DM reply (DMR) information from its peer sink MEP to carry out two-way frame delay and two-way frame delay variation measurements. The 1DM process for dual-ended proactive DM is defined in clauses 8.8.6 of [ITU-T G.8121] and 8.8.6.7-8.8.6.10 of [ITU-T G.8121.1]. A source MEP sends frames with 1DM packet to its peer sink MEP and sink MEP enables 1DM to calculate one-way frame delay and one-way frame delay variation. This method needs the clocks between the two MEPs should be synchronized.

#### 6.2 On-demand for performance measurement

The on-demand OAM for performance measurement is used for maintenance purposes. It is performed during a configured specific time interval and its result can be used for diagnosis and analysis. There are three types of functions in Table 6-1: on-demand loss measurement, on-demand delay measurement and throughput measurement.

#### 6.2.1 On-demand loss measurement

The on-demand loss measurement is used to measure packet loss for direct near-end and far-end. This function commonly be performed by the method of single-ended on demand LM with LMM/LMR. The LMM/LMR process for single-ended LM is defined in clause 8.8.5 of [ITU-T G.8121] and [ITU-T G.8121.1] and OAM protocol data unit (PDU) formats are defined in clause 8.2.6 of [ITU-T G.8113.1].

#### **6.2.2** On-demand delay measurement

The on-demand delay measurement is used to measure packet delay for near-end and far-end. This function can be performed by two methods: single-ended DM by DMM/DMR and dual-ended DM by 1DM. The DMM/DMR process for single-ended proactive DM is defined in clauses 8.8.7.3-8.8.7.6 of [ITU-T G.8121.1] and OAM PDU format is defined in clause 8.2.8 of [ITU-T G.8113.1]. A source MEP sends frames with delay measurement message (DMM) to its peer sink MEP and receives frames with DM reply (DMR) information from its peer sink MEP to carry out two-way frame delay and two-way frame delay variation measurements. The 1DM process for dual-ended proactive DM is defined in clauses 8.8.7 of [ITU-T G.8121] and 8.8.7.7-8.8.7.10 of [ITU-T G.8121.1] and OAM PDU format is defined in clause 8.2.7 of [ITU-T G.8113.1]. A source MEP sends frames with 1DM packet to its peer sink MEP and sink MEP enables 1DM to calculate one-way frame delay and one-way frame delay variation. This method needs the clocks between the two MEPs should be synchronized.

### **6.2.3** Throughput measurement

Throughput measurement is a test function for measuring the rate of receiving packet percentage at sink MEP when source MEP sends OAM test packets at an increasing rate. This function can be performed by two methods: single-ended throughput and dual-ended throughput. This function commonly is performed by the method of dual-ended throughput test (TST) 1-way throughput test (1TH). The TST (1TH) process for dual-ended throughput is defined in clauses 8.8.8 of [ITU-T G.8121] and 8.8.8.2-8.8.8.5 of [ITU-T G.8121.1] and OAM PDU format is defined in clause 8.2.5 of [ITU-T G.8113.1].

# 6.3 Proactive fault management

The proactive OAM for fault measurement is used for fault management for monitoring purposes. In Table 6-1, there are five types of functions: continuity check and connectivity verification (CC/CV), remote defect indication (RDI), alarm indication signal (AIS), locked signal (LCK) and client signal failure (CSF).

### 6.3.1 Continuity check and connectivity verification (CC/CV)

The proactive continuity check and connectivity verification (CC/CV) function is used for fault monitoring. The source (So) MEP sends continuity check/connectivity verification (CC/CV) OAM packets periodically at the configured rate. Then the sink (Sk) MEP monitors the arrival of these CC/CV OAM packets at the configured rate and detects the defect of loss of continuity (LOC). The CC/CV function is defined in clause 7.2.1.1.1 of [ITU-T G.8113.1] and OAM PDU format is defined in clause 8.2.1 of [ITU-T G.8113.1]. The CCM process is defined in clauses 8.8.1.2-8.8.1.3 of [ITU-T G.8121.1].

### **6.3.2** Remote defect indication (RDI)

The proactive remote defect indication (RDI) is an indicator which can be used by a MEP to communicate to its peer MEPs. When a MEP detects a signal fail condition, it sends an RDI to its peer MEPs. An RDI is used only when proactive CC/CV bidirectional transmission is enabled. The RDI function is defined in clause 7.2.1.1.2 of [ITU-T G.8113.1] and OAM PDU format is defined in clause 8.2.1 of [ITU-T G.8113.1]. The CCM process for RDI is defined in clauses 8.8.1.2 and 8.8.1.3 of [ITU-T G.8121.1].

#### 6.3.3 Alarm indication signal (AIS)

The proactive alarm indication signal (AIS) function is used to suppress alarms from a server MEP to the downstream sink client MEP. The AIS function is defined in clause 7.2.1.1.3 of [ITU-T G.8113.1] and OAM PDU format is defined in clause 8.2.3 of [ITU-T G.8113.1]. The AIS process is defined in clauses 8.6.2 and 8.8.10 of [ITU-T G.8121] and [ITU-T G.8121.1].

### 6.3.4 Locked signal (Lock report) (LCK)

The proactive locked signal (LCK) function is used to communicate to the client (sub-)layer MEPs the administrative locking of a server (sub-)layer MEP and consequential interruption of data traffic forwarding in the client (sub-)layer. The LCK function is defined in clause 7.2.1.1.4 of [ITU-T G.8113.1] and OAM PDU format is defined in clause 8.2.4 of [ITU-T G.8113.1]. The LCK process is defined in clauses 8.6.3 and 8.8.10 of [ITU-T G.8121] and [ITU-T G.8121.1].

#### 6.3.5 Client signal failure (CSF)

The proactive client signal fail (CSF) function is used to process client defects and propagate a client signal defect to the associated remote MEPs using OAM packets. This function is usually used when the client of the MPLS-TP trail does not support a native defect/alarm indication mechanism. The CSF function is defined in clause 7.2.1.1.5 of [ITU-T G.8113.1] and OAM PDU

format is defined in clause 8.2.9 of [ITU-T G.8113.1]. The CSF process is defined in clause 8.7.3 of [ITU-T G.8121] and [ITU-T G.8121.1].

## 6.4 On-demand fault management

The on-demand OAM for fault measurement is used in fault management for maintenance purposes. In Table 6-1, there are six types of functions: CV, LKI, RT, DT. LKI is out of the scope this Recommendation.

# **6.4.1** Connectivity verification (CV)

On-demand connectivity verification (CV) function is used to detect failures in the path for trouble-shooting purposes. It can be used to check in end-to-end MEG or just between an MEP and a specific MIP. This function is defined in clause 7.2.1.2.1 of [ITU-T G.8113.1] and OAM PDU format is defined in clause 8.2.1 of [ITU-T G.8113.1]. The CVM/CVR process is defined in clause 8.8.3 of [ITU-T G.8121] and [ITU-T G.8121.1].

#### 6.4.2 Diagnostic test (DT)

The on-demand DT function is used to estimate fault location by sending OAM DT packets on one direction of the MEG, such as packet loss and bit errors estimation. DT can be performed by two methods: bidirectional loopback (LB) and unidirectional TST. LB procedure for DT is defined in clause 9.1.2 of [ITU-T G.8113.1] and its OAM PDU format is defined in clause 8.2.2 of [ITU-T G.8113.1]. TST process is defined in clause 8.8.8 of [ITU-T G.8121.1] and its OAM PDU format is defined in clause 8.2.5 of [ITU-T G.8113.1].

#### 7 Information model of MPLS-TP OAM

This clause contains the UML information model of the MPLS-TP OAM functions identified in clause 6. This information model is derived through pruning and refactoring the Recommendation [ITU-T G.7711] core information model and Recommendation [ITU-T G.8152] foundation MPLS-TP NE information model.

IETF has developed the ietf-connection-oriented-oam YANG model, defined in [IETF RFC 8531], which is the generic YANG model for OAM intended to be used as the basis for technology-specific (e.g., MPLS-TP OAM) augmentations. Therefore, the first step to model the ITU-T G.8152.1 information model is to reverse-engineer the UML model from [IETF RFC 8531] YANG model. Figure 7-1 shows object classes reverse-engineered from the [IETF RFC 8531] YANG model.

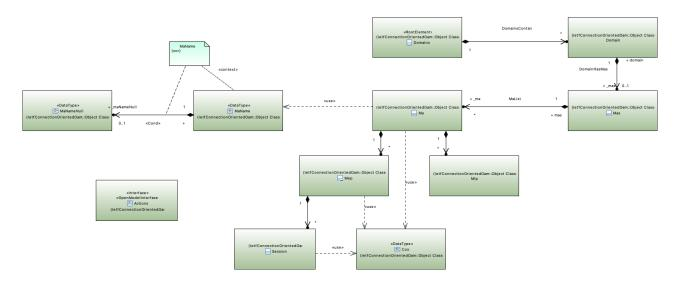


Figure 7-1 – Object classes reverse-engineered from the IETF RFC 8531 YANG model

In order to extract from [ITU-T G.8152] for the [ITU-T G.8113.1] OAM specific properties, and to simplify the models of ITU-T G.8152.1, a few Pac classes are defined by pruning and refactoring the [ITU-T G.8152] TTP and CTP to specify the TerminationSpec and ConnectionPointAndAdapterSpec, following [ITU-T G.8152]'s usage of the [ITU-T G.7711] model. The [ITU-T G.8113.1] related OAM attributes and operations of the [ITU-T G.8152] UML model are retained in the pruning and refactoring.

#### a. OAM function Pacs:

They are re-factored from Mep, MT TTP and MT CTP of [ITU-T G.8152]. See Table II.2 and Table II.3 in Appendix II. These Pac classes are used to manage the OAM functions listed in clause 6.

#### b. Measurement Job Pacs:

They are re-factored from the measurement job classes of [ITU-T G.8152], see Figure 7-3. These Pac classes are used to manage the performance measurement functions listed in clause 6.

The measurement job Pacs are composite to the SessionSpec, which is used to augment the IETF session object class.

## c. Mep and Mip:

In ITU-T G.8152.1, the IETF Mep and Mip are used. In order to augment IETF Mep and Mip with [ITU-T G.8113.1] OAM functions, the MtMepSpec and MtMipSpec are used. The MtMepSpec contains OAM function Pacs.

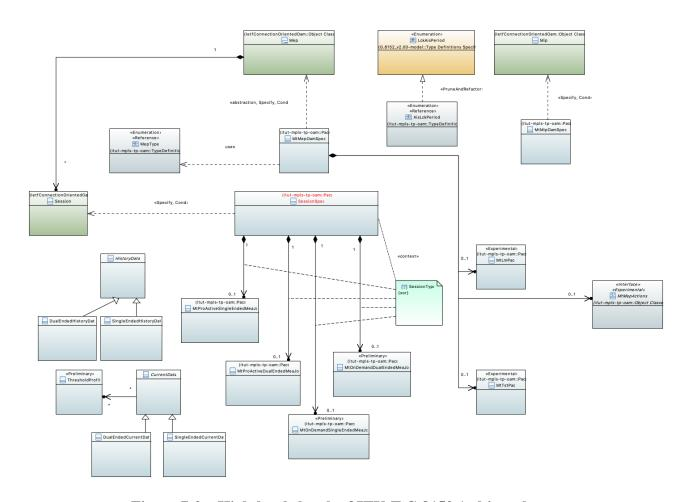


Figure 7-2 – High-level sketch of ITU-T G.8152.1 object classes

Figure 7-2 shows a high-level sketch of ITU-T G.8152.1 object classes. From clause 7.1 to clause 7.4, the intent of all these clauses is to prune and refactor [ITU-T G.8113.1] OAM properties from [ITU-T G.8152] UML model.

# 7.1 Required object classes

To manage the carrier MPLS-TP OAM functions identified in clause 6, the following object classes are required:

- MT\_TrailTerminationPoint/Bidirectional/Sink/Source and the subordinate Pacs
- MT\_ConnectionTerminationPoint/Bidirectional/Sink/Source and the subordinate Pacs
- Mep/Bidirectional/Sink/Source
- Mip/Bidirectional/Sink/Source
- MepControl
- MipControl
- OnDemandMeasurementJobControl
- OnDemandSingleEndedMeasuremnetJobControl
- OnDemandSingleEndedMeasuremnetJobControlSource
- OnDemandDualEndedMeasurementJobControlSink
- ProactiveMeasurementJobControl
- ProactiveDualEndedMeasurementJobControlSink
- ProactiveDualEndedMeasurementJobControlSource
- ProactiveSingleEndedMeasurementJobControlSink
- ProactiveSingleEndedMeasurementJobControlSource
- ProactiveSingleEndedMeasurementJobControlSinkG8113Dot1
- ProactiveSingleEndedMeasurementJobControlSourceG8113Dot1
- MT CurrentData
- ProactiveDmCurrent/HistoryData
- ProactiveLmCurrentData/HistoryData
- Proactive1LmCurrentData/HistoryData
- Proactive1DmCurrentData/HistoryData
- ThresholdProfile

The concepts ME, MEG, MEP, and MIP are described in both of [ITU-T G.8113.1] and [IETF RFC 6371]. Note that the information model in [ITU-T G.8152] is an NE-view information model and therefore it does not explicitly model the ME and MEG, which are beyond the scope of an NE-view. Rather, as depicted in Figure 7-2.A, the MEP object class has the attribute megId, which identifies the MEG that the MEP belongs to.

 $NOTE-The\ MEG$  is modeled in [IETF RFC 8531] as a MD with a single MA. The MD name is null and the MA name provides the MEG-ID, which augments the MA name choice.

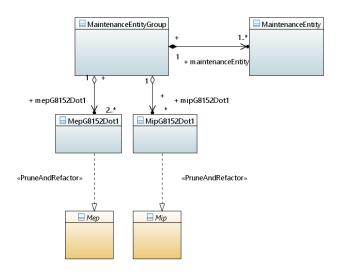


Figure 7-2.A – High-level MEG class diagram

- From the definition in [ITU-T G.8113.1], a MEP is the end point of a MEG, and a MIP is a point between the two MEPs within a MEG.
- From the definition in [ITU-T G.8113.1], a ME can be viewed as an association between two MEPs.
- A ME may contain zero or more MIPs.
- A MEG can contain MEP and MIP instances, leaving ME only references of MEP and MIP.
- An attribute 'mepId' is defined in the MEP class of [ITU-T G.8152], it could identify the MEP instances. So a 'mepId' is a good candidate for referring to a MEP instance, two of which could represent an association between two MEPs.

As Figure 7-2.B depicts, the [IETF RFC 8531] uses MD and MA concepts to manage MEPs and MIPs. In order to augment the IETF MA class, an MtMaSpec class is designed to contain MPLS-TP specific attributes.

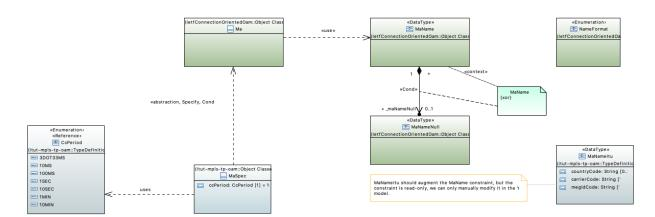


Figure 7-2.B – High-level MA class diagram

The required object classes and their relationships are shown in Figure 7-3.

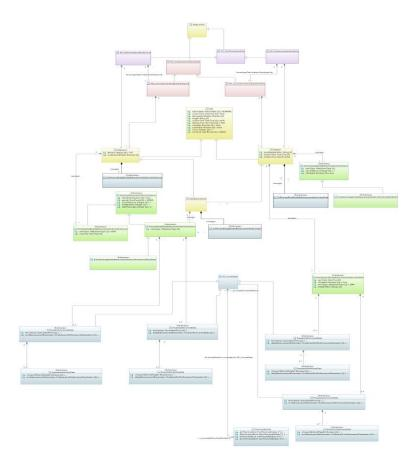


Figure 7-3 – ITU-T G.8152 object classes considered for ITU-T G.8152.1 MPLS-TP OAM model

# 7.2 Required attributes and operations

This clause identifies which attributes and operations of the clause 7.1 object classes should be pruned and which should remain.

## 7.2.1 Termination points

The required object classes are pruned and refactored from the [ITU-T G.8152] information model, which augment the TerminationSpec and ConnectionPointAndAdapterSpec of LpSpec of [ITU-T G.7711] with the MPLS-TP TTP and connection termination point (CTP) as shown in Figure 7-4.

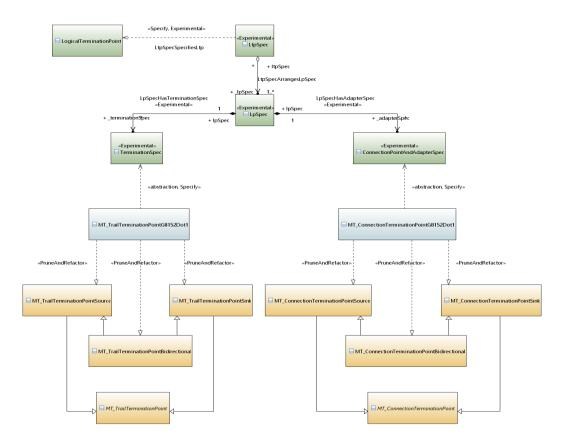


Figure 7-4 – Termination point augmentation and pruning/refactoring

- OAM related attributes of trail termination point (TTP) and CTP are refactored into OAM function Pacs (showed in Figure 7-4), such as MtCcPac, MtAisPac or MtTstPac, and other attributes are pruned.
- [ITU-T G.8152] MT\_TrailTerminationPointBidirectional and MT\_ConnectionTerminationPointBidirectional both have attributes \_mepBidirectional and \_mipBidirectional in order to manage Mep and Mip. MT\_TrailTerminationPointSource (or MT\_ConnectionTerminationPointSource) and MT\_TrailTerminationPointSink (or MT\_ConnectionTerminationPointSink) do not have attributes refer to MepSource or MepSink. It is implicit that [ITU-T G.8152] only supports bidirectional MEP.

Figure 7-4 provides a few Pacs to prune and refactor attributes from TTP and CTP object classes, and Table II.1 of Appendix II has listed all attributes to be pruned and refactored in details.

#### 7.2.2 MEP attributes

The required object classes that support the MPLS-TP OAM functions for CC/CV, AIS, LCK, CSF, DM and LM are listed as follows and shown in Figure 7-5.

# ProactiveSingleEndedMeaJob:

It contains only one instance of ProactiveSingleEndedMeasurementJobControl class, which can control a two-way proactive measurement job by sending request from source Mep to sink Mep, and waiting for replies from sink Mep, then reporting result at the source Mep.

#### ProactiveDualEndedMeaJob:

It contains two instances of each proactive measurement job classes: ProactiveDualEndedMeasurementJobControlSource and ProactiveDualEndedMeasurementJobControlSink, which can control a one-way proactive

measurement job by sending request from source Mep to sink Mep, and reporting result at the sink Mep.

For the above two measurement jobs, ProactiveSingleEndedMeasurementJobControl and ProactiveDualEndedMeasurementJobControlSource inherit from abstract class ProactiveMeasurementJobControl, because they have common attributes.

#### OnDemandSingleEndedMeaJob:

It contains only one instance of OnDemandSingleEndedMeasurementJobControl class, which can control a two-way ondemand measurement job by sending request from source Mep to sink Mep, and waiting for replies from sink Mep, then reporting result at the source Mep.

## OnDemandDualEndedMeaJob:

It contains two instances of each ondemand measurement job class:

OnDemandDualEndedMeasurementJobControlSource and

OnDemandDualEndedMeasurementJobControlSink, which can control a one-way ondemand measurement job by sending request from source Mep to sink Mep, and reporting result at the sink Mep.

For the above two measurement jobs, OnDemandSingleEndedMeasurementJobControl and OnDemandDualEndedMeasurementJobControlSource inherit from abstract class OnDemandMeasurementJobControl, because they have common attributes.

The above four measurement jobs cannot be enabled at the same time, so there is an 'xor' constraint on them.

Also, for a dual ended measurement job, when the measurement session is establishing, one end of the session can and only can be configured as source, and another end of the session can and only can be configured as sink. So, there is an 'xor' constraint on the source and sink measurement job control classes.

In the IETF reverse-engineered UML model, a Mep can has zero, one or more sessions. A Session Spec is designed to be a composite of these four measurement jobs, and augments to the IETF Session in order to make the IETF Mep have ability to do [ITU-T G.8113.1] measurement jobs.

MtAisPac, MtLckPac, MtTstPac, and MtLmPac are used to package MPLS-TP OAM related attributes. Cc and Cv related attributes are already defined in [IETF RFC 8531], so they are pruned from [ITU-T G.8152].

MtAisPac and MtLckPac use the Cos from IETF and LckAisPeriod refactored from [ITU-T G.8152]. An MtMepOamSpec is a composite of these Pacs, and augments the IETF Mep. MtMepOamSpec uses MepType to identify the UP, DOWN and Node Mep.

Because IETF Mep already has a 'name' to identify Mep, the mepId attribtue is not needed in MtMepOamSpec.

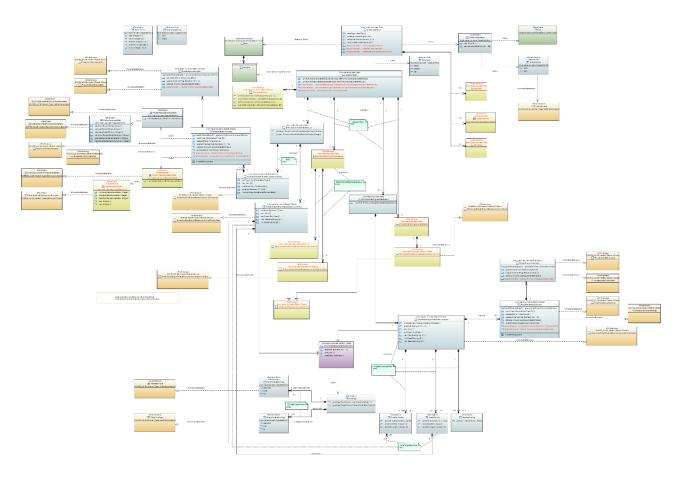


Figure 7-5 – MPLS-TP MEP OAM augmentation and pruning/refactoring

The pruning/refactoring of the attributes of MEP is listed in Table II.2.

## 7.2.3 MIP attributes

Since IETF Mip already has a 'name' to identify mip, so mipId is not needed in MtMipOamSpec. In addition, for the isFullMip attribute, it is convenient to directly use it in MtMipOamSpec which is used to augment the IETF Mip. Figure 7-6 shows MPLS-TP MIP OAM augmentation and pruning/refactoring

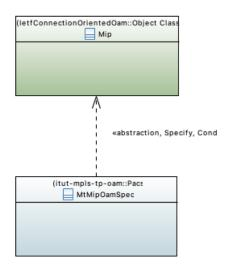


Figure 7-6 – MPLS-TP MIP OAM augmentation and pruning/refactoring

## 7.2.4 MEP and MIP operations

The required operations to support MPLS-TP OAM functions for CC/CV, AIS, LCK, CSF, DM and LM.

As Figure 7-7 depicts, a MtMepActions interface is designed to contain all the operations of the MPLS-TP OAM functions, and the MtMepSpec contains zero or one MtMepActions instance in order to augment the IETF Mep with these operations.

A detailed diagram of pruning and refactoring is shown in Figure 7-7.

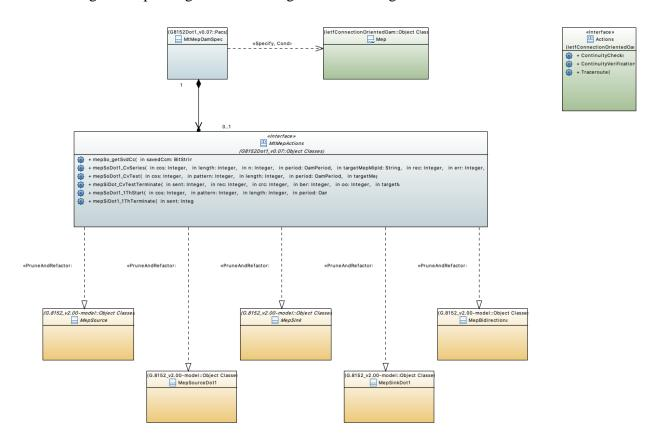


Figure 7-7 – MEP/MIP OAM operations pruning/refactoring

The pruning/refactoring of the operations of MEP and MIP is listed in the Table II.4.

# 7.3 OAM functions modelling

### 7.3.1 Proactive OAM for performance measurement

The procative OAM for performance measurement functions mainly use two object classes: MtProactiveDualEndedMeasurementJobPac and MtProactiveSingleEndedMeasurementJobPac. They are pruned and refactored from object classes of [ITU-T G.8152] as follows:

MtProactiveDualEndedMeasurementJobPac

- ProactiveMeasurementJobControlSource::isEnabled
- ProactiveMeasurementJobControlSource::period
- ProactiveMeasurementJobControlSource::classOfService
- ProactiveMeasurementJobControlSource::testOfIdentifier
- ProactiveMeasurementJobControlSource::dataTlvLength
- ProactiveDualEndedMeasurementJobControlSource::oamType

- ProactiveDualEndedMeasurementJobControlSource::oamTool
- ProactiveDualEndedMeasurementJobControlSink::oamTool
- ProactiveDualEndedMeasurementJobControlSink::isEnabled
- ProactiveDualEndedMeasurementJobControlSink::oamType
- ProactiveDualEndedMeasurementJobControlSink::testIdentifier

## Mt Proactive Single Ended Measurement Job Pac

- ProactiveMeasurementJobControlSource::isEnabled
- ProactiveMeasurementJobControlSource::period
- ProactiveMeasurementJobControlSource::classOfService
- ProactiveMeasurementJobControlSource::testOfIdentifier
- ProactiveMeasurementJobControlSource::dataTlvLength
- ProactiveSingleEndedMeasurementJobControlSource::oamType
- ProactiveSingleEndedMeasurementJobControlSink::oamType
- ProactiveSingleEndedMeasurementJobControlSink::classOfService
- ProactiveSingleEndedMeasurementJobControlSink::isEnabled

The attributes of ProactiveMeasurementJobControlSource are all refactored into an abstract class ProactiveMeasurementJobControl.

## 7.3.1.1 Proactive loss measurement (LM)

The dual-ended proactive LM by CCM uses MtProactiveDualEndedMeasurementJobPac and single-ended proactive LM by LMM/LMR uses MtProactiveSingleEndedMeasurementJobPac.

#### 7.3.1.2 Proactive delay measurement (DM)

The single-ended DM by DMM/DMR uses MtProactiveSingleEndedMeasurementJobPac and dual-ended DM by 1DM uses MtProactiveDualEndedMeasurementJobPac.

### 7.3.2 On-demand OAM for performance measurement

The functions of on-demand OAM for performance measurement mainly use two object classes: MtOnDemandDualEndedMeasurementJobPac and MtOnDemandSingleEndedMeasurementJobPac. They are pruned and refactored from object classes of [ITU-T G.8152] as follows:

#### MtOnDemandDualEndedMeasurementJobPac

- OnDemandMeasurementJobControl::startTime
- OnDemandMeasurementJobControl::stopTime
- OnDemandMeasurementJobControl::oamPduGenerationType
- OnDemandMeasurementJobControl::measurementInterval
- OnDemandMeasurementJobControl::messagePeriod
- OnDemandMeasurementJobControl::repetitionPeriod
- OnDemandMeasurementJobControl::classOfService
- OnDemandMeasurementJobControl::testIdentifier
- OnDemandMeasurementJobControl::dataTlvLength
- OnDemandDualEndedMeasurementJobControlSink::oamType
- OnDemandDualEndedMeasurementJobControlSink::onDemandPerformanceData

- OnDemandDualEndedMeasurementJobControlSink::startTime
- OnDemandDualEndedMeasurementJobControlSink::stopTime
- OnDemandDualEndedMeasurementJobControlSink::testIdentifier

## MtOnDemand Single Ended Measurement Job Pac

- OnDemandMeasurementJobControl::startTime
- OnDemandMeasurementJobControl::stopTime
- OnDemandMeasurementJobControl::oamPduGenerationType
- OnDemandMeasurementJobControl::measurementInterval
- OnDemandMeasurementJobControl::messagePeriod
- OnDemandMeasurementJobControl::repetitionPeriod
- OnDemandMeasurementJobControl::classOfService
- OnDemandMeasurementJobControl::testIdentifier
- OnDemandMeasurementJobControl::dataTlvLength
- OnDemandSingleEndedMeasurementJobControlSource::oamType
- OnDemandSingleEndedMeasurementJobControlSink::oamType
- OnDemandSingleEndedMeasurementJobControlSink::onDemandPerformanceData

The attributes of [ITU-T G.8152] class OnDemandMeasurementJobControl are all refactored into an abstract class OnDemandMeasurementJobCotrol in ITU-T G.8152.1.

#### 7.3.2.1 On-demand loss measurement

This function is commonly performed by the method of single-ended on demand LM with LMM/LMR, so only MtOnDemandSingleEndedMeasurementJobPac is used.

### 7.3.2.2 On-demand delay measurement

The single-ended DM by DMM/DMR uses MtOnDemandSingleEndedMeasurementJobPac and dual-ended DM by 1DM uses MtOnDemandDualEndedMeasurementJobPac.

#### 7.3.2.3 Throughput measurement

The single-ended throughput function uses MtOnDemandSingleEndedMeasurementJobPac and the dual-ended throughput function uses MtOnDemandDualEndedMeasurementJobPac.

#### 7.3.3 Proactive fault management

The attributes of this function can be set as MepControl creates the Mep instances by using createMep operation.

## 7.3.3.1 Continuity check and connectivity verification (CC/CV)

This function mainly uses two object classes: MtProactiveCcCvPac and MtOnDemandCcCvPac. They are pruned and refactored from [ITU-T G.8152] information models as follows:

#### MtProactiveCcCvPac

- Mep::ccEnable
- Mep::ccPeriod
- Mep::ccCos
- Mep::cvpEnable

#### MtOnDemandCcCvPac

MepSourceDot1::CvSeries()

All these attributes are pruned from [ITU-T G.8152], because [IETF RFC 8531] already has them.

#### **7.3.3.2** Remote defect indication (RDI)

This function mainly uses object class MtProactiveCcCvPac. It is pruned and refactored from the [ITU-T G.8152] information model as follows:

#### MtProactiveCcCvPac

Mep::rdiOamTool

# 7.3.3.3 Alarm indication signal (AIS)

This function mainly uses object class MtAisPac. It is pruned and refactored from the [ITU-T G.8152] information model as follows:

#### MtAisPac

- MT\_CtpSi::aisPeriod
- MT\_CtpSi::aisCos

## 7.3.3.4 Locked signal (Lock report)

This function mainly uses object class MtLckPac. It is pruned and refactored from the [ITU-T G.8152] information model as follows:

#### MtLckPac

- MT\_CtpSi::lckPeriod
- MT\_CtpSi::lckCos

## 7.3.3.5 Client signal failure (CSF)

The MtCcPac for CSF defined in clause 7.3.3.1 can be used.

#### 7.3.4 On-demand fault management

### 7.3.4.1 Connectivity verification (CV)

The MtCvPac for proactive CV defined in clause 7.3.3.1 can be used.

## 7.3.4.2 Diagnostic test (DT)

Bidirectional loopback(LB) for DT, the MtCvPac defined in clause 7.3.3.1 can be used.

Unidirectional TST for DT, the MtTstPac is pruned and refactored from the ITU-T G.8152 information model as follows:

#### MtTstPac

- Mep::1ThOamTool
- MepSo::ttlValue
- Mip::ttlValue
- MepSourceDot1::1ThStart()
- MepSourceDot1::1ThTermination()
- MepSinkDot1::1ThStart()
- MepSinkDot1::1ThTermination()

#### 7.4 UML model files

The UML model for this Recommendation, developed using the Papyrus open-source modelling tool can be found at:

https://www.itu.int/ITU-T/formal-language/itu-t/g/g8152.1/2021/g8152.1\_v1.00\_uml.zip

This zip file contains the following:

- The ITU-T G.8152.1 uml model, which consists of the following files:
  - The papyrus project file
    - .project
  - The .di, .notation, and .uml files of the linear protection module:
    - G.8152.1\_v0.08.di
    - G.8152.1 v0.08.notation
    - G.8152.1\_v0.08.uml
- The UML Profiles, which defines the properties of the UML artefacts:
  - The OpenModelProfile folder, which contains the .di, .notation, and uml of the open model profile
  - The OpenInterfaceModelProfile folder, which contains the .di, .notation, and uml of the open model interface profile
  - The ProfileLifecycleProfile folder, which contains the .di, .notation, and uml of the profile lifecycle profile
  - The ClassDiagramStyleSheet.css style sheet
- The UML models that are needed (i.e., imported) by the ITU-T G.8152.1 model.
  - ITU-T G.7711 core information model
  - ITU-T G.8152 base MPL-TP information model
  - IETF RFC 8531 UML models that is reverse-engineered from the IETF Yang data model

#### 8 Data models of MPLS-TP OAM

This clause contains the interface-protocol-specific data models of the MPLS-TP OAM functions identified in clause 6. These data models are translated from the interface-protocol-neutral UML information specified in clause 7.

#### 8.1 MPLS-TP YANG data models

This clause contains the ITU-T G.8152.1 YANG data model.

The YANG data models defined in this version of the Recommendation uses the YANG 1.1 language defined in [IETF RFC 7950]. The tree format defined in [IETF RFC 8340] is used for the YANG data model tree representation. The YANG data model(s) defined in this Recommendation conforms to the network management datastore architecture in [IETF RFC 8342].

The ITU-T G.8152.1 YANG model is translated from the UML information provided in clause 7.4. The translation is done with the assistance of the Open Source translation tooling xmi2yang, which is developed according to the [b-ONF TR-531] mapping guidelines.

At the time of publication of this Recommendation, the xmi2yang mapping tool is still a work in progress. Therefore, manual modifications on the tool-generated YANG are necessary. The YANG with such manual modifications can be found at: <a href="https://www.itu.int/ITU-T/formal-language/itu-t/g/g8152.1/2021/g8152.1\_v1.00\_yang.zip">https://www.itu.int/ITU-T/formal-language/itu-t/g/g8152.1/2021/g8152.1\_v1.00\_yang.zip</a>

# Appendix I

# Overview of the MPLS-TP OAM model configuration cases

(This appendix does not form an integral part of this Recommendation.)

The information model of this Recommendation contains ME, MEG, MEP, MIP, and several OAM function Pacs. In a specific case of OAM configuration, it is necessary to describe how these object classes are used.

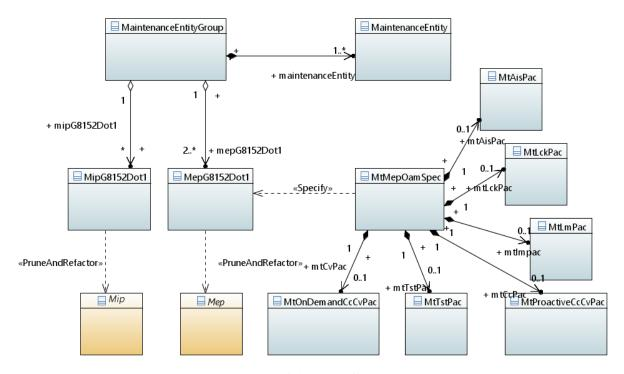


Figure I.1 – OAM configuration

From the Figure I.1, some constraints need to be considered:

- In case of an unidirectinal ME, it uses a MepSource at the head-end and MepSink at the tail-end, the MepBidirectional is not used.
- In case of a bidirectional ME, it uses a MepBidirectional at the head-end and the tail-end, the MepSource and MepSink are not used.
- In case of point-to-multipoint MEG, several MEs could share MepSource at root end.

### I.1 MEP and MIP configuration

[IETF RFC 6371] provided four types of ME and the [ITU-T G.8110.1] provided point-to-point and point-to-multipoint MEGs, the Table I.1 concludes all configuration cases.

Table I.1 - MEP and MIP configuration

Case	ME and MEG	MEP	MIP
A unidirectional point-to-point transport path	A single unidirectional ME in the point-to-point MEG	A pair of MepSource and MepSink (the MepSource is at the head-end of the path and the MepSink is at the tail-end of the path).	Zero or several pairs of MipSink and MipSource
Associated bidirectional point-to-point transport paths	Two independent unidirectional MEs in the point-to-point MEG	A pair of MepSource and MepSink for each direction of the path (the MepSource is at the head-end of the path and the MepSink is at the tail-end of the path).	Zero or several pairs of MipSink and MipSource
Co-routed bidirectional point-to-point transport paths	A single bidirectional ME in the point-to-point MEG	A pair of MepBidirectional	Zero or serveral MepBidirectional
Unidirectional point-to-multipoint transport path	A single unidirectional ME for each leaf in point-to-multipoint MEG	A pair of MepSource and MepSink for the path of each of the leaves (the MepSource is at the root and the MepSink is at the leaf. Can use/share a common MepSource at the root.).	Zero or several pairs of MipSink and MipSource

NOTE 1 – The OAM mechanism in [ITU-T G.8113.1] only supports co-routed bidirectional point-to-point MPLS-TP connections.

# I.2 OAM Pac configuration

All OAM function attributes are pruned and refactored from the [ITU-T G.8152] model to form MtCc/Cv/Lck/AisPacs in this Recommendation, and anchor to the MtMepOamSpec class. When configuring a specific OAM function on a transport path, Mep could be enhanced by using one or more Pacs of MtMepOamSpec.

# **Appendix II**

# Analysis of ITU-T G.8152 attributes and operations for ITU-T G.8152.1

(This appendix does not form an integral part of this Recommendation.)

Table II.1 summarizes the analysis and disposition of the attributes and operations of the base ITU-T G.8152 model on whether they should be retained, refactored or pruned for this Recommendation, and the rationale of doing so.

Table II.1 – MT TTP and CTP pruning/refactoring

Source artefact	To be pruned or moved to	Rationale
Inherited by MT_ConnectionTermin	nationPoint/Sink/	Source/Bidirectional
Address::address	Pruned	Not needed.
GOLFAY IGI I IVIV	P 1	It can be inherited from LTP.
G8152LocalClass::localIdList	Pruned	Not needed. It can be inherited from LTP.
LocalClass::localId	Pruned	Not needed. It can be inherited from LTP.
G8152LayerProtocol::layerProtocolName	Pruned	Not needed.
G8152LayerProtocol::_lpSpec	Pruned	No Spec is needed so far.
G8152LayerProtocol::configuredClientCapacity	Pruned	Not needed. This attribute is from the core model LayerProtocol. The client LTP association should provide all necessary detail hence this attribute is questionable, even in the core model.
G8152LayerProtocol::lpDirection	Pruned	Not needed. Already have explicit Bi/Sink/Source object class instances (although in most case is Bidirectional), so no need for the attribute lpDirection (which is Bi/Si/So/UndefinedOrUnknown).
G8152LayerProtocol::terminationState	Pruned	Indicates whether the layer is terminated and if so how. For MT CTP, it is not terminated.
State_Pac::lifecycleState	Pruned	It can be inherited from the LTP.
State_Pac::administrativeState	Pruned	It can be inherited from the LTP.
State_Pac::administrativeControl	Pruned	It can be inherited from the LTP.
State_Pac::operationalState	Pruned	It can be inherited from the LTP.
Extension::extension	Pruned	Not needed.
		It can be inherited from LTP.
Label::label	Pruned	Not needed.
		It can be inherited from LTP.
Name::name	Pruned	Not needed. It can be inherited from LTP.

Table II.1 – MT TTP and CTP pruning/refactoring

Source artefact	To be pruned or moved to	Rationale		
ClientLayerSpecificAdaptationMi_Pac::clientlayers pecificadaptationmi_pac	Pruned	Not needed. Not complete in [ITU-T G.8152] model.		
AdminState::adminState	Retained	Used in Selector process defined in clause 8.6.1 of [ITU-T G.8121].		
MT_ConnectionTe	rminationPointS	ink		
tc2PhbMapping	Pruned	Qos is out of scope of ITU-T G.8152.1.		
		Used in TC/Label process defined in clause 8.2 of [ITU-T G.8121] to support E-LSP and L-LSP.		
qosDecodingMode	Pruned	Qos is out of scope of ITU-T G.8152.1. Used in TC/Label process defined in clause 8.2 of [ITU-T G.8121] to support E-LSP and L-LSP.		
lckOamTool lckOamTool:OamTool → move to ITU-T G.8152.1 MtLckPac	refactored: MtLckPac	MT CTP Sink Pac aggregates (new extended composite) new MtLckSiPac, which has three attributes: lckOamTool:OamTool, lckPeriod::LckAisPeriod and lckCos::Integer.		
lckPeriod lckPeriod::LckAisPeriod → move to ITU-T G.8152.1 MtLckPac	refactored: MtLckPac			
lckCos lckCos::Integer → move to ITU-T G.8152.1 MtLckPac	Refactored: MtLckPac			
aisOamTool aisOamTool:OamTool → move to ITU-T G.8152.1 MtAisPac	Refactored: MtAisPac	MT CTP Sink Pac aggregates (new extended composite) new MtAisSiPac, which has three attributes: aisOamTool:OamTool, aisPeriod::LckAisPeriod and aisCos::Integer.		
aisPeriod aisPeriod:LckAisPeriod → move to ITU-T G.8152.1 MtAisPac	Refactored: MtAisPac			
aisCos aisCos:Integer → move to ITU-T G.8152.1 MtAisPac	Refactored: MtAisPac			
MT_ConnectionTeri	MT_ConnectionTerminationPointSource			
tc2PhbMapping	Pruned	Qos is out of scope of ITU-T G.8152.1.		
qosDecodingMode	Pruned	Qos is out of scope of ITU-T G.8152.1.		
apsOamCos	Pruned	APS is out of scope of ITU-T G.8152.1.		

Table II.1 – MT TTP and CTP pruning/refactoring

Source artefact	To be pruned or moved to	Rationale
MT_ConnectionTermin	nationPointBidire	ectional
_mepBidirectional	Retained & Refactored	In ITU-T G.8152.1 model, MepG8152Dot1 is used instead of [ITU-T G.8152] class MepBidirectional.
_mipBidirectional	Retained & Refactored	In ITU-T G.8152.1 model, MipG8152Dot1 is used instead of [ITU-T G.8152] class MipBidirectional.
Inherited by MT_TrailTermination	onPoint/Sink/Sou	rce/Bidirectional
G8152LocalClass::localId	Pruned	Not needed. It can be inherited from LTP.
G8152GlobalClass::localIdList	Pruned	Not needed. It can be inherited from LTP.
G8152LocalClass::localIdList	Pruned	Not needed. It can be inherited from LTP.
G8152GlobalClass::uuid	Pruned	Not needed. It can be inherited from LTP.
G8152LayerProtocol::layerProtocolName	Pruned	The object class already indicates it is MT TTP.  Not needed.  It can be inherited from LTP.
G8152LayerProtocol::_lpSpec	Pruned	No Spec is needed so far.  Not needed.  It can be inherited from LTP.
G8152LayerProtocol::configuredClientCapacity	Pruned	Not needed. This attribute is from the core model LayerProtocol. The client LTP association should provide all necessary detail hence this attribute is questionable, even in the core model.
G8152LayerProtocol::lpDirection	Pruned	Not needed. Already have explicit Bi/Sink/Source object class instances (although in most case is Bidirectional), so no need for the attribute lpDirection (which is Bi/Si/So/UndefiedOrUnknown).
G8152LayerProtocol::terminationState	Pruned	Not needed. MT TTP is terminated. Not needed. It can be inherited from LTP.
Pacs::Tp_Pac::alarmStatus	Pruned	In [ITU-T G.8152] v2.00, Tp_Pac is incomplete.
Pacs::Tp_Pac::crossConnectionObjectPointer	Pruned	In [ITU-T G.8152] v2.00,

Table II.1 – MT TTP and CTP pruning/refactoring

		T	
Source artefact	To be pruned or moved to	Rationale	
		Tp_Pac is incomplete.	
Pacs::Tp_Pac::currentProblemList	Pruned	In [ITU-T G.8152] v2.00, Tp_Pac is incomplete.	
Pacs::Tp_Pac::alarmSeverityAssignmentProfilePoin ter	Pruned	In [ITU-T G.8152] v2.00, Tp_Pac is incomplete.	
Serverlayerspecificadaptationmi_pac	Pruned	In [ITU-T G.8152] v2.00, Tp_Pac is incomplete.	
mt_connectionterminationpoint	Pruned	Not needed.	
MT_TrailTermi	nationPointSink		
lmTfMin lmTfMin:Boolean → move to ITU-T G.8152.1 MtLmPac	refactored: MtLmPac	These four attributes are defined in clause 6.1.3.3 of [ITU-T G.8121] for Degrade	
lmDegm lmDegm:Integer → move to ITU-T G.8152.1 MtLmPac	refactored: MtLmPac	signal defect (dDEG) to monitor connectivity of a MT trail.  According to Figure 9-6 of [ITU-T G.8121.1], these attributes	
lmM lmM:Integer → move to ITU-T G.8152.1 MtLmPac	refactored: MtLmPac	are used for defect generation after a proactive oam sink control	
lmDegThr lmDegThr:Integer → move to ITU-T G.8152.1 MtLmPac	refactored: MtLmPac	process.  So they are moved to MtLmPac, because loss measurement could generate dDEG defect.	
currentProblemList	Retained & Refactored	OAM process can generate defects, but we should check enumeration literals of MT_TtpProblemList to retain only OAM defects defined in [ITU-T G.8121].	
MT_TrailTerminationPointSource			
ttlValue	Retained	From source Mep to Mip, and from Mip to sink Mep, "Time To Live" value is inserted in the outer shim header's TTL field within the MT_AI traffic unit.	
MT_TrailTerminationPointBidirectional			
_sccTp	Pruned	Assume not in the scope of ITU-T G.8152.1.	
_mccCtp	Pruned	Assume not in the scope of ITU-T G.8152.1.	
_mepBidirectional	Retained & Refactored	In ITU-T G.8152.1 model, a class MepG8152Dot1 is used instead of [ITU-T G.8152] class MepBidirectional.	
_ethConnectionTerminationPoint	Pruned	Not needed.	

Table II.2 – MT MEP classes pruning/refactoring

Source artefact	To be pruned or moved to	Rationale
G8152LocalClass::localId	Pruned	Not needed. It can be inheried from LTP.
	MEP	
Mep::adminState	Retained	Used in Selector process defined in clause 8.6.1 of [ITU-T G.8121].
Mep::mepMac	Pruned	It does not exist in [ITU-T G.8152] model.
Mep::mel	Pruned	It does not exist in [ITU-T G.8152] model.
G8152LocalClass::localIdList	Pruned	Not needed. It can be inheried from LTP.
Mep::megId	Retained	This attribute identifies the MEG instance that the subject MEP belongs to.
Mep::mepId	Retained	This attribute models the MI_MEP_ID signal defined in [ITU-T G.8121] and configured as specified in [ITU-T G.8151].
Mep::cvOamTool	MtOnDemand CcCvPac	As is demonstrated in clause 8.8.3 and Figure 9-28 of [ITU-T G.8121], cvOamTool is used for ondemand OAM CV function.
Mep::cvpEnable	Refactored: MtProactive CcCvPac	As can be seen from Table 9-3 of [ITU-T G.8121], cvpEnable is used for proactive OAM CV function.
Mep::ccEnable	Refactored: MtProactive CcCvPac	Based on the statement of clause 8.8.1 and Figure 9-11 of [ITU-T G.8121], ccEnable, ccPeriod,
Mep::ccPeriod	Refactored: MtProactive CcCvPac	ccCos and ccOamTool are used for proactive OAM CC function.
Mep::ccCos	Refactored: MtProactive CcCvPac	
Mep::ccOamTool	Refactored: MtProactive CcCvPac	
Mep::dpLoopbackEnable	Pruned	dpLoopback is for [ITU-T G.8113.2], is out of scope of [ITU-T G.8113.10].
Mep::rdiOamTool	Refactored: MtProactive CcCvPac	According to the statement of clause 8.8.2, RDI is associated with proactive CC/CV.

Table~II.2-MT~MEP~classes~pruning/refactoring

Source artefact	To be pruned or moved to	Rationale
Mep::1ThOamTool	Refactored: MtTstPac	Based Table 6-1 of ITU-T G.8152.1 and Figure 9-28 of [ITU-T G.8121], 1ThOamTool is used for ondemand PM function, it is not belonged to DM or LM, it's for testing throughput.
I I	MEP Sink	
MepSink::peerMepIdentifier	Retained	MepId and peerMepIdentifier can identify a ME.
MepSink::aisOamTool	Refactored: MtAisPac	The aisOamTool is used for AIS process as demonstrated in clause 8.6.2 of [ITU-T G.8121], MI_AIS_Period and MI_AIS_Cos are also needed while modelling. As seen from Table 6-1 of ITU-T G.8152.1, AIS is a proactive FM function.
MepSink::lckOamTool	Refactored: MtLckPac	The lckOamTool is used for LCK process as stated in clause 8.6.3, MI_LCK_Period and MI_LCK_Cos are also needed while modelling.  As seen from Table 6-1 of ITU-T G.8152.1, LCK is a proactive FM function.
MepSink::remoteLockRequest	Pruned	As Table 6-1 of ITU-T G.8152.1 shows that, LKI is out of scope of ITU-T G.8152.1. The remoteLockRequest models for MI_Admin_State_Request defined
		in clause 8.8.11 of [ITU-T G.8121] for Lock Instruct process.
M	EP Source	
MepSource::ttlValue	Retained	From source Mep to Mip, and from Mip to sink Mep, "Time To Live" value is inserted in the outer shim header's TTL field within the MT_AI traffic unit.
MepSource::lockInstructEnable	Pruned	As Table 6-1 of ITU-T G.8152.1 shows that, LKI is out of scope of ITU-T G.8152.1.  The remoteLockRequest models for MI_Admin_State_Request defined in clause 8.8.11 of [ITU-T G.8121] for Lock Instruct process.

Table II.2 – MT MEP classes pruning/refactoring

Source artefact	To be pruned or moved to	Rationale
MepSource::adminState	Retained	Used in Selector process defined in clause 8.6.1 of [ITU-T G.8121].
MEP E	Bidirectional	

Table II.3 summarises MT MIP classes pruning/refactoring.

**Table II.3 – MT MIP Classes Pruning/Refactoring** 

Source artefact	To be pruned or moved to	Rationale	
G8152LocalClass::localId	Pruned	It can be inherited from LTP.	
N	MIP .		
G8152LocalClass::localIdList	Pruned	It can be inherited from LTP.	
Mip::mipId	Retained	For identify a Mip instance.	
Mip::ttlValue	Retained	From source Mep to Mip, and from Mip to sink Mep, "Time To Live" value is inserted in the outer shim header's TTL field within the MT_AI traffic unit.	
Mip::cvOamTool	Refactored: MtOnDemand CcCvPac	Used for Ondemand OAM CV process.	
Mip::dpLoopbackEnable	Pruned	It is defined in [ITU-T G.8113.2], is out of scope of [ITU-T G.8113.1].	
MII	P Sink		
MIP Source			
MIP Bidirectional			
Mip::isFullMip	Retained		

Table II.4 summarises pruning/refactoring of MEP/MIP operations.

**Table II.4 – Pruning/refactoring of MEP/MIP operations** 

Source artefact	To be pruned or moved to	Rationale		
MtMepInterface				
mepSi_establishOnDemandDualEndedMeasurementJobSink	Pruned	Achieved via object creation of an instance of OnDemandDualEndedMeaJob and a subtending OnDemandDualEndedMeasur		

Table~II.4-Pruning/refactoring~of~MEP/MIP~operations

Source artefact	To be pruned or moved to	Rationale
		ementJobControl instance.
mepSi_establishProactiveDualEndedMeasurementJob Sink	Pruned	Achieved via object creation of an instance of ProactiveDualEndedMeaJob and a subtending ProactiveDualEndedMeasurem entJobControl instance.
mepSi_getSvdCc	Retained	Cc is a Proactive FM function using CCM which is an ITU-T OAM mechanism.
$mep So\_establish On Demand Dual Ended Measurement J\\ob Source$	Pruned	Achieved via object creation of an instance of OnDemandDualEndedMeaJob and a subtending OnDemandDualEndedMeasur ementJobControl instance.
mepSo_establishProactiveDualEndedMeasurementJob Source	Pruned	Achieved via object creation of an instance of ProactiveDualEndedMeaJob and a subtending ProactiveDualEndedMeasurem entJobControl instance.
mepSo_CvSeries	Pruned	Achieved via mepSoDot1_CvSeries.
$mep Bi\_establish On Demand Dual Ended Measurement Job$	Pruned	Achieved via object creation of an instance of OnDemandDualEndedMeaJob and a subtending OnDemandDualEndedMeasur ementJobControl instance.
$mep Bi\_establish Proactive Dual Ended Measurement Job$	Pruned	Achieved via object creation of an instance of ProactiveDualEndedMeaJob and a subtending ProactiveDualEndedMeasurem entJobControl instance.
mepSoDot1_1ThStart	Retained	1Th is an On-demand PM function using TST which is an ITU-T OAM mechanism.
mepSoDot1_1ThTerminate	Retained	1Th is an On-demand PM function using TST which is an ITU-T OAM mechanism.
mepSoDot1_CvSeries	Retained	Cv is a Proactive FM function using CCM or an On-demand FM function using LB which both are ITU-T OAM mechanisms.

**Table II.4 – Pruning/refactoring of MEP/MIP operations** 

Source artefact	To be pruned or moved to	Rationale	
mepSoDot1_CvTest	Retained	Cv is a Proactive FM function using CCM or an On-demand FM function using LB which both are ITU-T OAM mechanisms.	
mepSoDot1_CvTestTerminate	Retained	Cv is a Proactive FM function using CCM or an On-demand FM function using LB which both are ITU-T OAM mechanisms.	
mepSiDot1_1ThStart	Retained	1Th is an On-demand PM function using TST which is an ITU-T OAM mechanism.	
mepSiDot1_1ThTerminate	Retained	1Th is an On-demand PM function using TST which is an ITU-T OAM mechanism.	
mepControl_createMep	Pruned	Achieved via object creation of an instance of Mep.	
mepControl_deleteMep	Pruned	Achieved via object deletion of an instance of Mep.	
mepControl_getAllContainedMeps	Pruned	Achieved via retrieval of all object instances of Mep.	
mepControl_modifyMep	Pruned	Achieved via object modification of an instance of Mep.	
onDemandDualEndedMeaJobControlSink_getInterme diateReport	Retained	This is an ITU-T measurement job.	
onDemandSingleEndedMeaJobControl_getIntermediat eReport	Retianed	This is an ITU-T measurement job.	
MtMipInterface			
mipControl_createMip	Pruned	Achieved via object creation of an instance of Mip.	
mipControl_modifyMip	Pruned	Achieved via object modification of an instance of Mip.	
mipControl_deleteMip	Pruned	Achieved via object deletion of an instance of Mip.	
mipControl_getAllContainedMips	Pruned	Achieved via retrieval of all contained instances of Mip.	

Table II.5 summarises MT measurement job classes pruning/refactoring.

Table II.5 – MT measurement job classes pruning/refactoring

Source artefact	To be pruned or moved to	Rationale
Inherited by ProactiveSingleEndedMeasurementJobControlSource/Sink/SourcG8113Dot1/SinkG8113Dot1		
G8152LocalClass::localIdList	Pruned	Not needed.
State_Pac::lifecycleState	pruned	It can be inherited from the LTP.
State_Pac::administrativeState	pruned	It can be inherited from the LTP.
State_Pac::administrativeControl	pruned	It can be inherited from the LTP.
State_Pac::operationalState	pruned	It can be inherited from the LTP.
Extension::extension	pruned	Not needed.
Label::label	pruned	Not needed.
Name::name	pruned	Not needed.
ProactiveSingleEndedMeasur	ementJobControlSo	urce
oamType ProactiveSingleEndedMeasurementJobControlSource:: oamType→ move to ITU-T G.8152.1 ProactiveSingleEndedMeasJob	refactored: ProactiveSingleEn dedMeaJob	ProactiveSingleEndedMeaJ ob is used for 2-way measurement.
isEnabled ProactiveSingleEndedMeasurementJobControlSource:: isEnabled→ move to ITU-T G.8152.1 ProactiveSingleEndedMeasJob	refactored: ProactiveSingleEn dedMeaJob	
period ProactiveSingleEndedMeasurementJobControlSource:: period→ move to ITU-T G.8152.1 ProactiveSingleEndedMeasJob	refactored: ProactiveSingleEn dedMeaJob	
classOfService ProactiveSingleEndedMeasurementJobControlSource:: classOfService→ move to ITU-T G.8152.1 ProactiveSingleEndedMeasJob	refactored: ProactiveSingleEn dedMeaJob	
testIdentifier  ProactiveSingleEndedMeasurementJobControlSource:: testIdentifier→ move to ITU-T G.8152.1 ProactiveSingleEndedMeasJob	refactored: ProactiveSingleEn dedMeaJob	
dataTlvLength ProactiveSingleEndedMeasurementJobControlSource:: dataTlvLength→ move to ITU-T G.8152.1 ProactiveSingleEndedMeasJob	refactored: ProactiveSingleEn dedMeaJob	

Table II.5 – MT measurement job classes pruning/refactoring

Source artefact	To be pruned or moved to	Rationale	
ProactiveSingleEndedMeasurementJobControlSink			
oamType ProactiveSingleEndedMeasurementJobControlSink::oa mType→ move to ITU-T G.8152.1 ProactiveSingleEndedMeaJob	refactored: ProactiveSingleEn dedMeaJob	ProactiveSingleEndedMeaJ ob is used for 2-way measurement.	
isEnabled ProactiveSingleEndedMeasurementJobControlSink::is Enabled→ move to ITU-T G.8152.1 ProactiveSingleEndedMeaJob	refactored: ProactiveSingleEn dedMeaJob		
period ProactiveSingleEndedMeasurementJobControlSink:: period→ move to ITU-T G.8152.1 ProactiveSingleEndedMeaJob	refactored: ProactiveSingleEn dedMeaJob		
ProactiveSingleEndedMeasurementJobCon	trolSourceG8113Do	t1/SinkG8113Dot1	
Inherited by ProactiveDualEnded	MeasurementJobSou	ırce/Sink	
G8152LocalClass::localIdList	Pruned	Not needed.	
State_Pac::lifecycleState	pruned	It can be inherited from the LTP.	
State_Pac::administrativeState	pruned	It can be inherited from the LTP.	
State_Pac::administrativeControl	pruned	It can be inherited from the LTP.	
State_Pac::operationalState	pruned	It can be inherited from the LTP.	
Extension::extension	pruned	Not needed.	
Label::label	pruned	Not needed.	
Name::name	pruned	Not needed.	
G8152LocalClass::localIdList	Pruned	Not needed.	
State_Pac::lifecycleState	pruned	It can be inherited from the LTP.	
State_Pac::administrativeState	pruned	It can be inherited from the LTP.	
State_Pac::administrativeControl	pruned	It can be inherited from the LTP.	
State_Pac::operationalState	pruned	It can be inherited from the LTP.	
Extension::extension	pruned	Not needed.	
ProactiveDualEndedMeasurementJobControlSource			
oamType ProactiveDualEndedMeasurementJobControlSource::o amType→ move to ITU-T G.8152.1 MtProactiveDualEndedMeaJob oamTool	refactored: MtProactiveDual EndedMeaJob refactored:	MtProactiveDualEndedMea Job is used for 1-way measurement.	
Odili I OOI	iciacioicu.		

Table~II.5-MT~measurement~job~classes~pruning/refactoring

Source artefact	To be pruned or moved to	Rationale
ProactiveDualEndedMeasurementJobControlSource::o amType→ move to ITU-T G.8152.1 MtProactiveDualEndedMeaJob	MtProactiveDual EndedMeaJob	
isEnabled ProactiveDualEndedMeasurementJobControlSource::is Enabled→ move to ITU-T G.8152.1 MtProactiveDualEndedMeaJob	refactored: MtProactiveDual EndedMeaJob	
period ProactiveDualEndedMeasurementJobControlSource::p eriod→ move to ITU-T G.8152.1 MtProactiveDualEndedMeaJob	refactored: MtProactiveDual EndedMeaJob	
classOfService ProactiveDualEndedMeasurementJobControlSource::cl assOfService→ move to ITU-T G.8152.1 MtProactiveDualEndedMeaJob	refactored: MtProactiveDual EndedMeaJob	
testIdentifier ProactiveDualEndedMeasurementJobControlSource::te stIdentifier→ move to ITU-T G.8152.1 MtProactiveDualEndedMeaJob	refactored: MtProactiveDual EndedMeaJob	
ProactiveDualEndedMeasur	ementJobControlSi	ink
oamType ProactiveDualEndedMeasurementJobControlSink::oa mType→ move to ITU-T G.8152.1 MtProactiveDualEndedMeaJob	refactored: MtProactiveDual EndedMeaJob	MtProactiveDualEndedMea Job is used for 1-way measurement.
isEnabled ProactiveDualEndedMeasurementJobControlSink::isE nabled→ move to ITU-T G.8152.1 MtProactiveDualEndedMeaJob	refactored: MtProactiveDual EndedMeaJob	
period ProactiveDualEndedMeasurementJobControlSink::peri od→ move to ITU-T G.8152.1 MtProactiveDualEndedMeaJob	refactored: MtProactiveDual EndedMeaJob	
testIdentifier ProactiveDualEndedMeasurementJobControlSink::test Identifier→ move to ITU-T G.8152.1 MtProactiveDualEndedMeaJob	refactored: MtProactiveDual EndedMeaJob	
Inherited by OnDemandSingleEndedMeasurementJobControl		
oamType OnDemandSingleEndedMeasurementJobControl::oam Type→ move to ITU-T G.8152.1 MtOnDemandSingleEndedMeaJob	refactored: MtOnDemandSin gleEndedMeaJob	MtOnDemandSingleEnded MeaJob is used for 2-way measurement.
startTime OnDemandSingleEndedMeasurementJobControl::start Time→ move to ITU-T G.8152.1 MtOnDemandSingleEndedMeaJob	refactored: MtOnDemandSin gleEndedMeaJob	

 $Table \ II.5-MT \ measurement \ job \ classes \ pruning/refactoring$ 

Source artefact	To be pruned or moved to	Rationale	
stopTime OnDemandSingleEndedMeasurementJobControl::stop Time→ move to ITU-T G.8152.1 MtOnDemandSingleEndedMeaJob	refactored: MtOnDemandSin gleEndedMeaJob		
oamPduGenerationType ProactiveDualEndedMeasurementJobControl::oamPdu GenerationType→ move to ITU-T G.8152.1 MtOnDemandSingleEndedMeaJob	refactored: MtOnDemandSin gleEndedMeaJob		
classOfService OnDemandSingleEndedMeasurementJobControl::class OfService→ move to ITU-T G.8152.1 MtOnDemandSingleEndedMeaJob	refactored: MtOnDemandSin gleEndedMeaJob		
testIdentifier OnDemandSingleEndedMeasurementJobControl::testI dentifier→ move to ITU-T G.8152.1 MtOnDemandSingleEndedMeaJob	refactored: MtOnDemandSin gleEndedMeaJob		
measurementInterval OnDemandSingleEndedMeasurementJobControl::meas urementInterval→ move to ITU-T G.8152.1 MtOnDemandSingleEndedMeaJob	refactored: MtOnDemandSin gleEndedMeaJob		
messagePeriod OnDemandSingleEndedMeasurementJobControl::mess agePeriod→ move to ITU-T G.8152.1 MtOnDemandSingleEndedMeaJob	refactored: MtOnDemandSin gleEndedMeaJob		
dataTlvLength OnDemandSingleEndedMeasurementJobControl::data TlvLength→ move to ITU-T G.8152.1 MtOnDemandSingleEndedMeaJob	refactored: MtOnDemandSin gleEndedMeaJob		
repetitionPeriod OnDemandSingleEndedMeasurementJobControl::repet itionPeriod→ move to ITU-T G.8152.1 MtOnDemandSingleEndedMeaJob	refactored: MtOnDemandSin gleEndedMeaJob		
onDemandPerformanceData OnDemandSingleEndedMeasurementJobControl::onD emandPerformanceData→ move to ITU-T G.8152.1 MtOnDemandSingleEndedMeaJob	refactored: MtOnDemandSin gleEndedMeaJob		
Inherited by OnDemandSingleEndedMeasurementJobControlSource			
oamType OnDemandSingleEndedMeasurementJobControlSourc e::oamType→ move to ITU-T G.8152.1 MtOnDemandDualEndedMeaJob	refactored: MtOnDemandDu alEndedMeaJob	MtOnDeamndDualEndedM eaJob is used for 1-way measurement.	
startTime OnDemandSingleEndedMeasurementJobControlSourc e::startTime→ move to ITU-T G.8152.1 MtOnDemandDualEndedMeaJob	refactored: MtOnDemandDu alEndedMeaJob		

Table~II.5-MT~measurement~job~classes~pruning/refactoring

Source artefact	To be pruned or moved to	Rationale
stopTime OnDemandSingleEndedMeasurementJobControlSourc e::stopTime→ move to ITU-T G.8152.1 MtOnDemandDualEndedMeaJob	refactored: MtOnDemandDu alEndedMeaJob	
oamPduGenerationType OnDemandSingleEndedMeasurementJobControlSourc e::oamPduGenerationType→ move to ITU-T G.8152.1 MtOnDemandDualEndedMeaJob	refactored: MtOnDemandDu alEndedMeaJob	
classOfService OnDemandSingleEndedMeasurementJobControlSourc e::classOfService→ move to ITU-T G.8152.1 MtOnDemandDualEndedMeaJob	refactored: MtOnDemandDu alEndedMeaJob	
testIdentifier OnDemandSingleEndedMeasurementJobControlSourc e::testIdentifier→ move to ITU-T G.8152.1 MtOnDemandDualEndedMeaJob	refactored: MtOnDemandDu alEndedMeaJob	
measurementInterval OnDemandSingleEndedMeasurementJobControlSourc e::measurementInterval → move to ITU-T G.8152.1 MtOnDemandDualEndedMeaJob	refactored: MtOnDemandDu alEndedMeaJob	
messagePeriod OnDemandSingleEndedMeasurementJobControlSourc e::messagePeriod→ move to ITU-T G.8152.1 MtOnDemandDualEndedMeaJob	refactored: MtOnDemandDu alEndedMeaJob	
dataTlvLength OnDemandSingleEndedMeasurementJobControlSourc e::dataTlvLength→ move to ITU-T G.8152.1 MtOnDemandDualEndedMeaJob	refactored: MtOnDemandDu alEndedMeaJob	
repetitionPeriod OnDemandSingleEndedMeasurementJobControlSourc e::repetitionPeriod→ move to ITU-T G.8152.1 MtOnDemandDualEndedMeaJob	refactored: MtOnDemandDu alEndedMeaJob	
onDemandPerformanceData OnDemandSingleEndedMeasurementJobControlSourc e::onDemandPerformanceData→ move to ITU-T G.8152.1 MtOnDemandDualEndedMeaJob	refactored: MtOnDemandDu alEndedMeaJob	
Inherited by OnDemandDualEndedMeasurementJobControlSink		
oamType OnDemandDualEndedMeasurementJobControlSink:: Type→ move to ITU-T G.8152.1 MtOnDemandDualEndedMeaJob	refactored: MtOnDemandDu alEndedMeaJob	MtOnDeamndDualEndedM eaJob is used for 1-way measurement.
startTime OnDemandDualEndedMeasurementJobControlSink:: startTime→ move to ITU-T G.8152.1 MtOnDemandDualEndedMeaJob	refactored: MtOnDemandDu alEndedMeaJob	

Table II.5 – MT measurement job classes pruning/refactoring

Source artefact	To be pruned or moved to	Rationale
stopTime OnDemandDualEndedMeasurementJobControlSink:: stopTime→ move to ITU-T G.8152.1 MtOnDemandDualEndedMeaJob	refactored: MtOnDemandDu alEndedMeaJob	
onDemandPerformanceData OnDemandDualEndedMeasurementJobControlSink:: onDemandPerformanceData→ move to ITU-T G.8152.1 MtOnDemandDualEndedMeaJob	refactored: MtOnDemandDu alEndedMeaJob	
testIdentifier OnDemandDualEndedMeasurementJobControlSink::te stIdentifier→ move to ITU-T G.8152.1 MtOnDemandDualEndedMeaJob	refactored: MtOnDemandDu alEndedMeaJob	

## Bibliography

[b-ONF TR-531]

ONF TR-531\_UML-YANG Mapping Guidelines. https://opennetworking.org/wp-content/uploads/2018/08/TR-531\_UML-YANG\_Mapping\_Gdls\_v1.1-1-1.pdf

## ITU-T Y-SERIES RECOMMENDATIONS

## GLOBAL INFORMATION INFRASTRUCTURE, INTERNET PROTOCOL ASPECTS, NEXT-GENERATION NETWORKS, INTERNET OF THINGS AND SMART CITIES

GLOBAL INFORMATION INFRASTRUCTURE	
General	Y.100-Y.199
Services, applications and middleware	Y.200-Y.299
Network aspects	Y.300-Y.399
Interfaces and protocols	Y.400–Y.499
Numbering, addressing and naming	Y.500-Y.599
Operation, administration and maintenance	Y.600-Y.699
Security	Y.700-Y.799
Performances	Y.800-Y.899
INTERNET PROTOCOL ASPECTS	1.000 1.077
General	Y.1000-Y.1099
Services and applications	Y.1100-Y.1199
Architecture, access, network capabilities and resource management	Y.1200-Y.1299
Transport	Y.1300-Y.1399
Interworking	Y.1400-Y.1499
Quality of service and network performance	Y.1500-Y.1599
Signalling	Y.1600-Y.1699
Operation, administration and maintenance	Y.1700-Y.1799
Charging	Y.1800-Y.1899
IPTV over NGN	Y.1900-Y.1999
NEXT GENERATION NETWORKS	1.1900-1.1999
Frameworks and functional architecture models	Y.2000-Y.2099
Quality of Service and performance	Y.2100-Y.2199
Service aspects: Service capabilities and service architecture	Y.2200-Y.2249
Service aspects: Service capabilities and service architecture  Service aspects: Interoperability of services and networks in NGN	Y.2250-Y.2299
Enhancements to NGN	Y.2300-Y.2399
Network management	Y.2400-Y.2499
Network management  Network control architectures and protocols	Y.2500-Y.2599
Packet-based Networks	Y.2600-Y.2699
	Y.2700-Y.2799
Security Generalized mobility	Y.2800-Y.2899
Carrier grade open environment	Y.2900-Y.2999
FUTURE NETWORKS	Y.3000-Y.3499
CLOUD COMPUTING	Y.3500-Y.3599
BIG DATA	Y.3600-Y.3799
QUANTUM KEY DISTRIBUTION NETWORKS INTERNET OF THINGS AND SMART CITIES AND COMMUNITIES	Y.3800-Y.3999
General General	V 4000 V 4040
	Y.4000-Y.4049 Y.4050-Y.4099
Definitions and terminologies	
Requirements and use cases	Y.4100–Y.4249
Infrastructure, connectivity and networks	Y.4250–Y.4399
Frameworks, architectures and protocols	Y.4400–Y.4549
Services, applications, computation and data processing	Y.4550–Y.4699
Management, control and performance	Y.4700–Y.4799
Identification and security	Y.4800–Y.4899
Evaluation and assessment	Y.4900-Y.4999

For further details, please refer to the list of ITU-T Recommendations.

## SERIES OF ITU-T RECOMMENDATIONS

Series A	Organization of the work of ITU-T
Series D	Tariff and accounting principles and international telecommunication/ICT economic and policy issues
Series E	Overall network operation, telephone service, service operation and human factors
Series F	Non-telephone telecommunication services
Series G	Transmission systems and media, digital systems and networks
Series H	Audiovisual and multimedia systems
Series I	Integrated services digital network
Series J	Cable networks and transmission of television, sound programme and other multimedia signals
Series K	Protection against interference
Series L	Environment and ICTs, climate change, e-waste, energy efficiency; construction, installation and protection of cables and other elements of outside plant
Series M	Telecommunication management, including TMN and network maintenance
Series N	Maintenance: international sound programme and television transmission circuits
Series O	Specifications of measuring equipment
Series P	Telephone transmission quality, telephone installations, local line networks
Series Q	Switching and signalling, and associated measurements and tests
Series R	Telegraph transmission
Series S	Telegraph services terminal equipment
Series T	Terminals for telematic services
Series U	Telegraph switching
Series V	Data communication over the telephone network
Series X	Data networks, open system communications and security
Series Y	Global information infrastructure, Internet protocol aspects, next-generation networks, Internet of Things and smart cities
Series Z	Languages and general software aspects for telecommunication systems