ITU-T

G.8011.2/Y.1307.2

TELECOMMUNICATION STANDARDIZATION SECTOR OF ITU (08/2013)

SERIES G: TRANSMISSION SYSTEMS AND MEDIA, DIGITAL SYSTEMS AND NETWORKS

Packet over Transport aspects – Ethernet over Transport aspects

SERIES Y: GLOBAL INFORMATION INFRASTRUCTURE, INTERNET PROTOCOL ASPECTS AND NEXT-GENERATION NETWORKS

Internet protocol aspects - Transport

Ethernet virtual private line service

Recommendation ITU-T G.8011.2/Y.1307.2



ITU-T G-SERIES RECOMMENDATIONS

TRANSMISSION SYSTEMS AND MEDIA, DIGITAL SYSTEMS AND NETWORKS

INTERNATIONAL TELEPHONE CONNECTIONS AND CIRCUITS	G.100-G.199
GENERAL CHARACTERISTICS COMMON TO ALL ANALOGUE CARRIER- TRANSMISSION SYSTEMS	G.200-G.299
INDIVIDUAL CHARACTERISTICS OF INTERNATIONAL CARRIER TELEPHONE SYSTEMS ON METALLIC LINES	G.300-G.399
GENERAL CHARACTERISTICS OF INTERNATIONAL CARRIER TELEPHONE SYSTEMS ON RADIO-RELAY OR SATELLITE LINKS AND INTERCONNECTION WITH METALLIC LINES	G.400–G.449
COORDINATION OF RADIOTELEPHONY AND LINE TELEPHONY	G.450-G.499
TRANSMISSION MEDIA AND OPTICAL SYSTEMS CHARACTERISTICS	G.600-G.699
DIGITAL TERMINAL EQUIPMENTS	G.700-G.799
DIGITAL NETWORKS	G.800-G.899
DIGITAL SECTIONS AND DIGITAL LINE SYSTEM	G.900-G.999
MULTIMEDIA QUALITY OF SERVICE AND PERFORMANCE – GENERIC AND USER- RELATED ASPECTS	G.1000–G.1999
TRANSMISSION MEDIA CHARACTERISTICS	G.6000-G.6999
DATA OVER TRANSPORT – GENERIC ASPECTS	G.7000-G.7999
PACKET OVER TRANSPORT ASPECTS	G.8000-G.8999
Ethernet over Transport aspects	G.8000-G.8099
MPLS over Transport aspects	G.8100-G.8199
Quality and availability targets	G.8200-G.8299
Service Management	G.8600-G.8699
ACCESS NETWORKS	G.9000-G.9999

For further details, please refer to the list of ITU-T Recommendations.

Recommendation ITU-T G.8011.2/Y.1307.2

Ethernet virtual private line service

Summary

Recommendation ITU-T G.8011.2/Y.1307.2 defines the service attributes and parameters for carrying Ethernet characteristic information over shared bandwidth, point-to-point connections provided by synchronous digital hierarchy (SDH), plesiochronous digital hierarchy (PDH), asynchronous transfer mode (ATM), multi-protocol label switching (MPLS), optical transport hierarchy (OTH), Ethernet MAC layer network (ETH) or Ethernet PHY layer network (ETY) server layer networks. This type of service is referred to as Ethernet virtual private line (EVPL) service. This Recommendation is based on the Ethernet service framework as defined in Recommendation ITU-T G.8011/Y.1307.

History

Edition	Recommendation	Approval	Study Group	Unique ID*
1.0	ITU-T G.8011.2/Y.1307.2	2005-09-22	15	11.1002/1000/8531-en
2.0	ITU-T G.8011.2/Y.1307.2	2009-01-13	15	11.1002/1000/9657-en
3.0	ITU-T G.8011.2/Y.1307.2	2013-08-29	15	11.1002/1000/12004-en

Keywords

Ethernet, Ethernet service, virtual private line.

^{*} To access the Recommendation, type the URL http://handle.itu.int/ in the address field of your web browser, followed by the Recommendation's unique ID. For example, http://handle.itu.int/11.1002/1000/11830-en.

FOREWORD

The International Telecommunication Union (ITU) is the United Nations specialized agency in the field of telecommunications, information and communication technologies (ICTs). The ITU Telecommunication Standardization Sector (ITU-T) is a permanent organ of ITU. ITU-T is responsible for studying technical, operating and tariff questions and issuing Recommendations on them with a view to standardizing telecommunications on a worldwide basis.

The World Telecommunication Standardization Assembly (WTSA), which meets every four years, establishes the topics for study by the ITU-T study groups which, in turn, produce Recommendations on these topics.

The approval of ITU-T Recommendations is covered by the procedure laid down in WTSA Resolution 1.

In some areas of information technology which fall within ITU-T's purview, the necessary standards are prepared on a collaborative basis with ISO and IEC.

NOTE

In this Recommendation, the expression "Administration" is used for conciseness to indicate both a telecommunication administration and a recognized operating agency.

Compliance with this Recommendation is voluntary. However, the Recommendation may contain certain mandatory provisions (to ensure, e.g., interoperability or applicability) and compliance with the Recommendation is achieved when all of these mandatory provisions are met. The words "shall" or some other obligatory language such as "must" and the negative equivalents are used to express requirements. The use of such words does not suggest that compliance with the Recommendation is required of any party.

INTELLECTUAL PROPERTY RIGHTS

ITU draws attention to the possibility that the practice or implementation of this Recommendation may involve the use of a claimed Intellectual Property Right. ITU takes no position concerning the evidence, validity or applicability of claimed Intellectual Property Rights, whether asserted by ITU members or others outside of the Recommendation development process.

As of the date of approval of this Recommendation, ITU had not received notice of intellectual property, protected by patents, which may be required to implement this Recommendation. However, implementers are cautioned that this may not represent the latest information and are therefore strongly urged to consult the TSB patent database at http://www.itu.int/ITU-T/ipr/.

© ITU 2014

All rights reserved. No part of this publication may be reproduced, by any means whatsoever, without the prior written permission of ITU.

Table of Contents

			Page
1	Scope		1
2	Refere	ences	1
3	Defini	tions	2
	3.1	Terms defined elsewhere	2
	3.2	Terms defined in this Recommendation	2
4	Abbre	viations and acronyms	3
5	Conventions		
6	Ethern	net virtual private lines	4
	6.1	Description	4
	6.2	EVPL service architecture	4
7	Ethern	net virtual connection (EVC) service attributes for EVPL	8
	7.1	Ethernet connection (EC) service attributes for EVPL	9
8	EVPL	UNI attributes	10
9	EVPL NNI attributes		
10	Conne	ectivity monitoring	11

Recommendation ITU-T G.8011.2/Y.1307.2

Networks.

Ethernet virtual private line service

1 Scope

This Recommendation defines the service attributes and parameters for carrying Ethernet characteristic information over shared-bandwidth, point-to-point connections provided by SDH, ATM, MPLS, PDH, ETY, OTH, ETH or ETY server layer networks. This type of service is referred to as Ethernet virtual private line (EVPL) service. This Recommendation is based on the Ethernet service framework as defined in [ITU-T G.8011] and [MEF 10.2], and is aligned with the EVPL specified in [MEF 6.1].

2 References

The following ITU-T Recommendations and other references contain provisions which, through reference in this text, constitute provisions of this Recommendation. At the time of publication, the editions indicated were valid. All Recommendations and other references are subject to revision; users of this Recommendation are therefore encouraged to investigate the possibility of applying the most recent edition of the Recommendations and other references listed below. A list of the currently valid ITU-T Recommendations is regularly published. The reference to a document within this Recommendation does not give it, as a stand-alone document, the status of a Recommendation.

tills Recommendation	on does not give it, as a stand-aione document, the status of a Recommendation.
[ITU-T G.809]	Recommendation ITU-T G.809 (2003), Functional architecture of connectionless layer networks.
[ITU-T G.8001]	Recommendation ITU-T G.8001/Y.1354 (2013), Terms and definitions for Ethernet frames over transport.
[ITU-T G.8010]	Recommendation ITU-T G.8010/Y.1306 (2004), <i>Architecture of Ethernet layer networks</i> .
[ITU-T G.8011]	Recommendation ITU-T G.8011/Y.1307 (2012), Ethernet service characteristics.
[ITU-T G.8011.1]	Recommendation ITU-T G.8011.1/Y.1307.1 (2013), <i>Ethernet private line service</i> .
[ITU-T G.8012]	Recommendation ITU-T G.8012/Y.1308 (2007), <i>Ethernet UNI and Ethernet NNI</i> .
[ITU-T G.8012.1]	Recommendation ITU-T G.8012.1/Y.1308.1 (2012), <i>Interfaces for the Ethernet transport network</i> .
[ITU-T G.8013]	Recommendation ITU-T G.8013/Y.1731 (2013), OAM functions and mechanisms for Ethernet based networks.
[ITU-T G.8021.1]	Recommendation ITU-T G.8021.1/Y.1341.1 (2012), Types and characteristics of Ethernet transport network equipment.
[IEEE 802.1AX]	IEEE 802.1AX-2008, IEEE Standard for Local and metropolitan area networks – Link Aggregation.
[IEEE 802.1D]	IEEE 802.1D-2004, IEEE Standard for local and metropolitan area networks – Media Access Control (MAC) Bridges.
[IEEE 802.1Q]	IEEE 802.1Q-2011, IEEE Standard for local and metropolitan area networks – Media Access Control (MAC) Bridges and Virtual Bridged Local Area

[IEEE 802.3]	IEEE 802.3-2012, IEEE Standard for Ethernet.
[MEF 6.1]	The Metro Ethernet Forum MEF (2008), <i>Ethernet Services Definitions – Phase 2</i> .
[MEF 6.1.1]	The Metro Ethernet Forum MEF (2012), <i>Layer 2 Control Protocol Handling Amendment to MEF 6.1.</i>
[MEF 10.2]	The Metro Ethernet Forum MEF (2009), <i>Ethernet Services Attributes – Phase 2</i> .
[MEF 12.1]	The Metro Ethernet Forum MEF (2010), Carrier Ethernet Network Architecture Framework Part 2: Ethernet Services Layer – Basic Elements.
[MEF 26.1]	The Metro Ethernet Forum MEF (2012), <i>External Network Network Interface</i> (ENNI) – Phase 2.
[MEF 30]	The Metro Ethernet Forum MEF (2012), Service OAM Fault Management Implementation Agreement.
[MEF 35]	The Metro Ethernet Forum MEF (2012), Service OAM Performance Monitoring Implementation Agreement.

3 Definitions

3.1 Terms defined elsewhere

This Recommendation uses the following terms defined elsewhere:

- **3.1.1** access link: [ITU-T G.8001].
- **3.1.2 customer**: [ITU-T G.8001].
- **3.1.3 ENNI**: [MEF 26.1].
- **3.1.4 ETH link**: See clause 6.6 of [ITU-T G.8010].
- **3.1.5** Ethernet connection (EC): [ITU-T G.8001].
- **3.1.6** Ethernet service: [ITU-T G.8001].
- **3.1.7** Ethernet service instance: [ITU-T G.8001].
- **3.1.8** Ethernet virtual connection (EVC): [ITU-T G.8001].
- **3.1.9 Ety-NNI**: [ITU-T G.8001].
- **3.1.10 Ety-UNI**: [ITU-T G.8001].
- **3.1.11 EVPL type 1**: [ITU-T G.8001].
- **3.1.12 EVPL type 2**: [ITU-T G.8001].
- **3.1.13 EVPL type 3**: [ITU-T G.8001].
- **3.1.14** operator virtual connection (OVC): [MEF 26.1].
- **3.1.15 OVC end point**: [MEF 26.1].
- **3.1.16 subnetwork**: See clause 6.3.2 of [ITU-T G.800].

3.2 Terms defined in this Recommendation

None.

4 Abbreviations and acronyms

This Recommendation uses the following abbreviations and acronyms:

ATM Asynchronous Transfer Mode

CBS Committed Burst Size

CI Characteristic Information
CIR Committed Information Rate

CL-PS Connectionless Packet Switched

CO-CS Connection Oriented Circuit Switched

CO-PS Connection Oriented Packet Switched

EC Ethernet Connection

EIR Excess Information Rate

EPL Ethernet Private Line

ETH Ethernet MAC layer network

ETH CI Ethernet MAC Characteristic Information

ETY Ethernet PHY layer network

EVC Ethernet Virtual Connection

MAC Media Access Control

MEF Metro Ethernet Forum

MPLS Multi-Protocol Label Switching

NNI Network-to-Network Interface

OAM Operations, Administration, Maintenance

OTH Optical Transport Hierarchy

OTN Optical Transport Network

OVC Operator Virtual Connection

PDH Plesiochronous Digital Hierarchy

PHY Physical device

SDH Synchronous Digital Hierarchy

UNI User Network Interface

5 Conventions

In this Recommendation, the Ethernet connection (EC) is functionally equivalent to the EC defined in [MEF 12.1]. The EC is used to describe the network underlying the Ethernet Private Line (EPL) service. To describe the EVPL service, this Recommendation uses the term Ethernet virtual connection (EVC) as equivalent to the EVC as defined in [MEF 10.2].

In this Recommendation, the term 'shared server layer' is equivalent to a server layer that is supporting Ethernet links with an ITU-T G.8011 Ethernet connection link type attribute of shared.

6 Ethernet virtual private lines

This Recommendation defines an Ethernet virtual private line (EVPL) service. This definition is based on the Ethernet transport architecture described in [ITU-T G.8010]. The base Ethernet services attributes are imported from [MEF 10.2] and the base definitions for EVPL are imported from [MEF 6.1] to ensure alignment. This Recommendation adds further explanation to some of these attributes to clearly show the relationship to [ITU-T G.8010]. In addition, several ITU specific attributes are defined to provide a superset definition.

6.1 Description

An EVPL service is a point-to-point service between two demarcation points as illustrated in Figure 6-1. The service is provided over connection-oriented or connectionless server layer networks. The service has a committed information rate (CIR), committed burst size (CBS), excess information rate (EIR) and excess burst size (EBS). Note that if a CO-PS or CL-PS server layer is used, traffic management is required to ensure that the CIR and EIR are maintained.

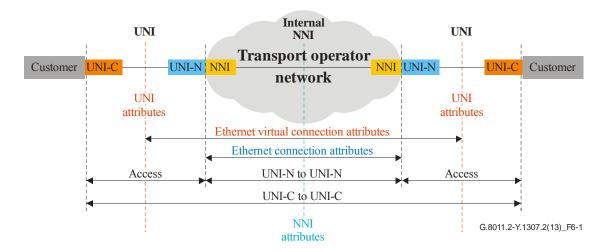


Figure 6-1 – Ethernet virtual private line

The [ITU-T G.8010] maintenance entities (ME) listed in Table 6-1 of [ITU-T G.8011] are shown at the bottom of Figure 6-1 and apply to EVPL. Additional details on the use of these for management of Ethernet services are described in [ITU-T G.8013].

6.2 EVPL service architecture

There are three types of EVPL described in this clause:

- EVPL type 1 (multiplexed access with dedicated server layer);
- EVPL type 2 (shared server layer with dedicated access);
- EVPL type 3 (shared server layer with multiplexed access).

These types are based on a combination of [ITU-T G.8011] attributes as shown in Table 6-1 below. The subtypes shown in the following clauses are degenerate cases of the base type.

Table 6-1 – EVPL types

Туре	Shared server layer	Multiplexed access
EVPL type 1	N	Y
EVPL type 2	Y	N
EVPL type 3	Y	Y
EPL (see [ITU-T G.8011.1])	N	N

The components used to support an EVPL service shown in the figures of this clause are:

- the Ety-UNIs (UNI-N, UNI-C);
- the Ety-NNI;
- the Ethernet virtual connection;
- the access link

The EVPL service uses an Ethernet UNI and is supported over Ethernet NNIs. EVPL type 1 service can specifically be supported over Ethernet-over-PDH, Ethernet-over-SDH, and Ethernet-over-OTH NNIs. EVPL type 1 service may also be supported over Ethernet-over-ATM with CIR and Ethernet-over-MPLS with CIR NNIs. EVPL type 2 and type 3 services can be supported over Ety-NNI in addition to those indicated for type 1. EVPL type 2 service may also be supported over Ethernet-over-ATM, Ethernet-over-Ethernet, and Ethernet-over-MPLS with CIR, EIR, CBS and EBS NNIs. The UNI and NNI are specified in [ITU-T G.8012] and [ITU-T G.8012.1].

6.2.1 EVPL type 1

Figure 6-2 shows the basic architecture of the EVPL type 1 service. The ETY layer is terminated at the UNI-N and the multiplexed ETH frames are forwarded over single ETH_FPs to the dedicated server layer. The UNI uses the VLAN tag for multiplexing at the demarcation point¹. Multiplexed access based on the Service Multiplexing ETH UNI service attribute (per clause 8.1 of [ITU-T G.8011]) indicates multiple service instances existing across a single Ethernet UNI demarcation. Since this is the principle feature on the ingress of EVPL type 1, it is also referred to as multiplexed access.

¹ Note that the choice of customer or provider VLAN tags is dependent on service provider agreements.

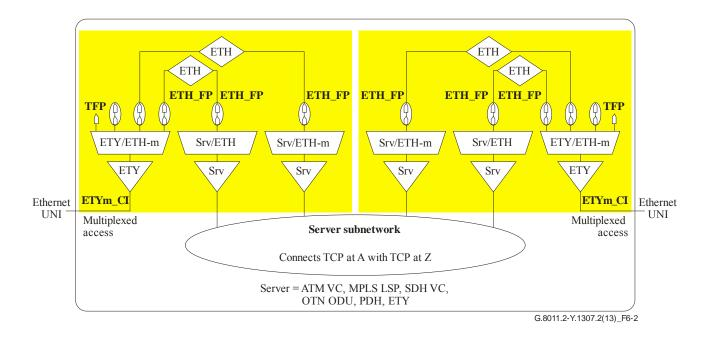


Figure 6-2 – Ethernet virtual private line type 1 (multiplexed access with dedicated server layer) architecture

6.2.1.1 EVPL type 1a

Figure 6-3 shows the basic architecture of the EVPL type 1a service. This shows a more typical case of EVPL type 1 with multiplexed access only on one side of the service.

In the case of type 1a service, the CIR of the multiplexed access Ethernet UNI must be equal to or greater than the sum of the individual CIRs of the Ethernet service instances running over the two UNIs. Additional details are outside the scope of this Recommendation.

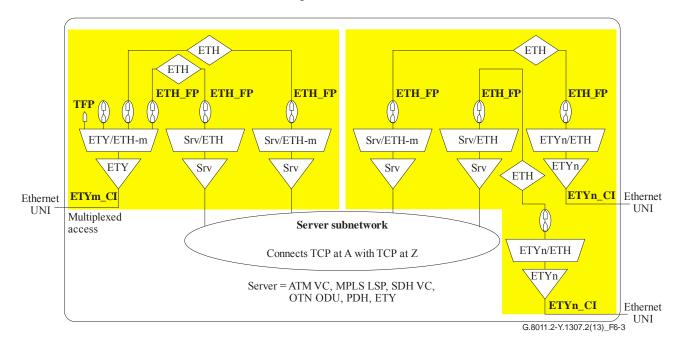


Figure 6-3 – Ethernet virtual private line type 1a (multiplexed access with dedicated server layer) architecture

6.2.2 EVPL type 2

Figure 6-4 shows the basic architecture of the EVPL type 2 service. Each service instance has dedicated access to the UNI-N. The ETY layer is terminated at the UNI-N and the ETH frames are forwarded over ETH_FPs to the shared server layer. A frame tag is associated with each frame in the server layer (i.e., logical separation) to perform the multiplexing. The tag is a service provider VLAN tag (S-VLAN).

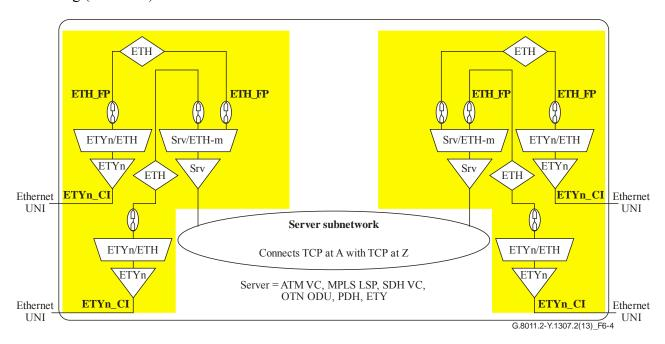


Figure 6-4 – Ethernet virtual private line type 2 (shared server layer with dedicated access) architecture

6.2.3 EVPL type 3

Figure 6-5 shows the basic architecture of the EVPL type 3 service. This specific figure shows a single Ethernet UNI and a single connection to the server layer with separate traffic conditioning per service instance The ETY layer is terminated at the UNI-N and the multiplexed ETH frames are forwarded over ETH_FPs to the shared server layer. In the combined multiplexing model, a frame tag is used for the multiplexing in the access network and in the server layer subnetwork. The access network may use VLAN tags and the server layer subnetwork may use VLAN tags (S-VLAN) or MPLS labels. For EVPL type 3, this results in two possible combinations resulting from a combination of type 1 and type 2 EVPLs, which are:

- 1) Access links use VLAN tags and the server layer subnetwork uses VLAN tags;
- 2) Access links use VLAN tags and the server layer subnetwork uses MPLS labels.

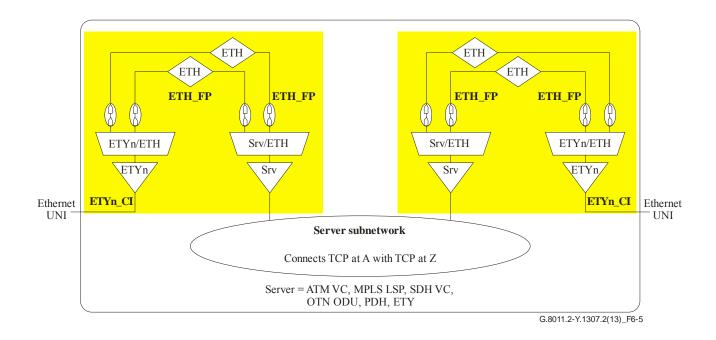


Figure 6-5 – Ethernet virtual private line type 3 (shared server layer with multiplexed access) architecture

Additional details on the server subnetwork, or EC, for supported server layers (including Ethernet bridging (ETH) per [IEEE 802.1Q] and [ITU-T G.8021.1]) are described in [ITU-T G.8012.1].

7 Ethernet virtual connection (EVC) service attributes for EVPL

The Ethernet virtual connection (EVC) service attributes are the same as the EVC attributes defined in [MEF 6.1] Table 16, as amended in [MEF 6.1.1], and are summarized in Table 7-1.

Table 7-1 – EVC service attributes

EVC service attribute	Service attribute parameters and values
EVC type	MUST be point-to-point
EVC ID	An arbitrary string, unique across the MEN, for the EVC supporting the service instance
UNI list	MUST list the two UNIs associated with the EVC. The UNI type MUST be Root for each UNI
Maximum number of UNIs	MUST be 2
EVC MTU size	MUST be $2000 \ge \text{Integer} \ge 1522$
CE-VLAN ID preservation	MUST be either Yes or No
CE-VLAN CoS preservation	MUST be either Yes or No
Unicast service frame delivery	Deliver Unconditionally or Deliver Conditionally. If Delivered Conditionally, MUST specify the delivery criteria
Multicast service frame delivery	Deliver Unconditionally or Deliver Conditionally. If Delivered Conditionally, MUST specify the delivery criteria
Broadcast service frame delivery	Deliver Unconditionally or Deliver Conditionally. If Delivered Conditionally, MUST specify the delivery criteria

Table 7-1 – EVC service attributes

EVC service attribute	Service attribute parameters and values
Layer 2 control protocols processing (only applies for L2CPs passed to the EVC)	MUST specify in accordance with section 8.1, 8.1.2 and 8.2 of [MEF 6.1.1]
EVC performance	At least one CoS is REQUIRED . MUST specify CoS ID, per section 6.8 of [MEF 10.2]. MUST list values for each of the following attributes {Frame Delay, Frame Delay Variation, Frame Loss Ratio, and Availability} for each CoS, where Not Specified (N/S) is an acceptable value
NOTE – The upper bound of 2000 bytes for EVC MTU size is not indicated in [MEF 10.2]. It only applies for transport server layers that impose this restriction (e.g., 802.3 PHYs per [IEEE 802.3]).	

7.1 Ethernet connection (EC) service attributes for EVPL

The Ethernet connection (EC) service attributes are described in the following clauses and are summarized in Table 7-2.

Table 7-2 – EC service attributes

EC service attribute	Service attribute parameters and values
Link type	Dedicated – EVPL type 1
	Shared – EVPL types 2, 3
Survivability	None, server specific

7.1.1 Link type

The server link is referred to as dedicated for EVPL type 1, as defined in clause 7.2.1.1 of [ITU-T G.8011]. The server link is referred to as shared for EVPL type 2 and 3, as defined in clause 7.2.1.2 of [ITU-T G.8011].

7.1.2 Survivability

The transport network can provide survivability for the EVPL. The survivability options for the ETH link are, for example:

- No protection;
- Protection by means of SDH or OTH or ATM or MPLS or ETH protection schemes;
- Restoration by means of SDH or OTH or ATM or MPLS or ETH restoration schemes.

Various ETH server layer protection and restoration mechanisms are listed in [ITU-T G.8011].

8 EVPL UNI attributes

This clause describes the UNI service attributes that modify the behaviour of a particular instance of an Ethernet service at the demarc of the UNI to characterize the service. There is a UNI defined at each of the ETH and ETY layers – the ETY interfaces are further specified in [ITU-T G.8012]. The base set of EVPL UNI attributes is the same as the UNI attributes defined in [MEF 6.1], Tables 14 and 15 as amended in [MEF 6.1.1]. These are summarized in Table 8-1 indicating to which layer each attribute applies.

Table 8-1 – UNI service attributes

Layer	UNI service attribute	Service attribute parameters and values
ETH	UNI identifier	Arbitrary text string to identify the UNI
	MAC layer	[IEEE 802.3]
	UNI MTU size	MUST be $2000 \ge \text{Integer} \ge 1522$
	Service multiplexing	EVPL type 1 and 3: SHOULD be supported at one or more UNIs. EVPL type 2: MUST be No
	Bundling	Yes or No. If Yes, then CE-VLAN ID Preservation MUST be Yes
	All to one bundling	MUST be No
	CE-VLAN ID for untagged and priority tagged service frames	MUST specify CE-VLAN ID for untagged and priority tagged service frames in the range of 1-4094
	Maximum number of EVCs	MUST be ≥ 1
	UNI EVC ID	A string formed by the concatenation of the UNI ID and the EVC ID
	CE-VLAN ID/EVC map	MUST specify mapping table of CE-VLAN IDs to the EVC ID
	Ingress bandwidth profile per UNI	OPTIONAL. If supported, MUST specify <cir, cbs,="" cf="" cm,="" ebs,="" eir,="">. MUST NOT be allowed if any other ingress bandwidth profile is applied at this UNI</cir,>
	Ingress bandwidth profile per EVC	OPTIONAL . If supported, MUST specify <cir, cbs,="" cf="" cm,="" ebs,="" eir,="">. MUST NOT be combined with any other type of ingress bandwidth profile</cir,>
	Ingress bandwidth profile per CoS ID	OPTIONAL. If supported, MUST specify <cir, cbs,="" cf="" cm,="" ebs,="" eir,="">. MUST NOT be allowed if any other ingress bandwidth profile is applied at this UNI for this EVC</cir,>
	Egress bandwidth profile per UNI	OPTIONAL. If supported, MUST specify <cir, cbs,="" cf="" cm,="" ebs,="" eir,="">. MUST NOT be combined with any other type of egress bandwidth profile</cir,>
	Egress bandwidth profile per EVC	MUST be No
	Egress bandwidth profile per CoS ID	MUST be No
	Layer 2 control protocol processing	MUST specify in accordance with clause 8.1, 8.1.2 and 8.2 of [MEF 6.1.1]

Table 8-1 – UNI service attributes

Layer	UNI service attribute	Service attribute parameters and values
ETY	Physical medium	UNI Type 2 Physical Interface, except for PON interfaces
	Speed	10 Mbit/s, 100 Mbit/s, 10/100 Mbit/s Auto-negotiation, 10/100/1000 Mbit/s Auto-negotiation, 1 Gbit/s, or 10 Gbit/s
	Mode	MUST be Full duplex

NOTE – The upper bound of 2000 bytes for UNI MTU size is not indicated in [MEF 10.2]. It only applies for transport server layers that impose this restriction (e.g., 802.3 PHYs per [IEEE 802.3]).

9 EVPL NNI attributes

The base set of EVPL ENNI attributes is the same as the ENNI attributes defined in [MEF 26.1] Table 2, and they are summarized in Table 9-1.

Table 9-1 – NNI service attributes

ENNI service attribute	Service attribute parameters and values	[MEF 26.1] reference
Operator ENNI identifier	A string that is unique across the Operator MEN	7.1.1
Physical layer	One of the PHYs listed in [R5] of [MEF 26.1]	7.1.2
Frame format	Frame formats as specified in section 7.1.3 of [MEF 26.1]	7.1.3
Number of links	An integer with value 1 or 2	7.1.4
Protection mechanism	Link Aggregation, none or other	7.1.5
ENNI maximum transmission unit size	An integer number of bytes greater than or equal to 1526	7.1.6
End-point map	A table with rows of the form <s-vlan end="" id="" identifier,="" point="" type="" value,=""></s-vlan>	7.1.7
Maximum number of OVCs	An integer greater than or equal to 1	7.1.8
Maximum number of OVC end-points per OVC	An integer greater than or equal to 1	7.1.9

10 Connectivity monitoring

Connectivity monitoring can either be proactive (sub-layer monitoring, inherent monitoring) or on-demand using tools to be specified in [ITU-T G.8013]. In some network implementations, the connectivity monitoring can rely on the server layer connectivity monitoring (inherent monitoring). It is also an option to not perform monitoring.

Additional specifications on the use of connectivity fault management (CFM) as service OAM for fault management are defined in [MEF 30], and for performance monitoring are defined in [MEF 35].

Service OAM fault management [MEF 30] and service OAM performance monitoring [MEF 35] are used to implement the "EVC performance" EVC attribute.

ITU-T Y-SERIES RECOMMENDATIONS

GLOBAL INFORMATION INFRASTRUCTURE, INTERNET PROTOCOL ASPECTS AND NEXT-GENERATION NETWORKS

GLOBAL INFORMATION INFRASTRUCTURE	
General	Y.100-Y.199
Services, applications and middleware	Y.200-Y.299
Network aspects	Y.300-Y.399
Interfaces and protocols	Y.400-Y.499
Numbering, addressing and naming	Y.500-Y.599
Operation, administration and maintenance	Y.600-Y.699
Security	Y.700-Y.799
Performances	Y.800-Y.899
INTERNET PROTOCOL ASPECTS	
General	Y.1000-Y.1099
Services and applications	Y.1100-Y.1199
Architecture, access, network capabilities and resource management	Y.1200-Y.1299
Transport	Y.1300-Y.1399
Interworking	Y.1400-Y.1499
Quality of service and network performance	Y.1500-Y.1599
Signalling	Y.1600-Y.1699
Operation, administration and maintenance	Y.1700-Y.1799
Charging	Y.1800-Y.1899
IPTV over NGN	Y.1900-Y.1999
NEXT GENERATION NETWORKS	
Frameworks and functional architecture models	Y.2000-Y.2099
Quality of Service and performance	Y.2100-Y.2199
Service aspects: Service capabilities and service architecture	Y.2200-Y.2249
Service aspects: Interoperability of services and networks in NGN	Y.2250-Y.2299
Enhancements to NGN	Y.2300-Y.2399
Network management	Y.2400-Y.2499
Network control architectures and protocols	Y.2500-Y.2599
Packet-based Networks	Y.2600-Y.2699
Security	Y.2700-Y.2799
Generalized mobility	Y.2800-Y.2899
Carrier grade open environment	Y.2900-Y.2999
FUTURE NETWORKS	Y.3000-Y.3499
CLOUD COMPUTING	Y.3500-Y.3999

 $For {\it further details, please refer to the list of ITU-T Recommendations}.$

SERIES OF ITU-T RECOMMENDATIONS

Series A	Organization of the work of ITU-T
Series D	General tariff principles
Series E	Overall network operation, telephone service, service operation and human factors
Series F	Non-telephone telecommunication services
Series G	Transmission systems and media, digital systems and networks
Series H	Audiovisual and multimedia systems
Series I	Integrated services digital network
Series J	Cable networks and transmission of television, sound programme and other multimedia signals
Series K	Protection against interference
Series L	Construction, installation and protection of cables and other elements of outside plant
Series M	Telecommunication management, including TMN and network maintenance
Series N	Maintenance: international sound programme and television transmission circuits
Series O	Specifications of measuring equipment
Series P	Terminals and subjective and objective assessment methods
Series Q	Switching and signalling
Series R	Telegraph transmission
Series S	Telegraph services terminal equipment
Series T	Terminals for telematic services
Series U	Telegraph switching
Series V	Data communication over the telephone network
Series X	Data networks, open system communications and security
Series Y	Global information infrastructure, Internet protocol aspects and next-generation networks
Series Z	Languages and general software aspects for telecommunication systems