TELECOMMUNICATION STANDARDIZATION SECTOR OF ITU

G.774.8

SERIES G: TRANSMISSION SYSTEMS AND MEDIA, DIGITAL SYSTEMS AND NETWORKS

Digital transmission systems – Terminal equipments – Operations, administration and maintenance features of transmission equipment

Synchronous Digital Hierarchy (SDH) management of radio-relay systems for the network element view

ITU-T Recommendation G.774.8

(Previously CCITT Recommendation)

ITU-T G-SERIES RECOMMENDATIONS

TRANSMISSION SYSTEMS AND MEDIA, DIGITAL SYSTEMS AND NETWORKS

INTERNATIONAL TELEPHONE CONNECTIONS AND CIRCUITS	G.100–G.199
INTERNATIONAL ANALOGUE CARRIER SYSTEM	
GENERAL CHARACTERISTICS COMMON TO ALL ANALOGUE CARRIER- TRANSMISSION SYSTEMS	G.200-G.299
INDIVIDUAL CHARACTERISTICS OF INTERNATIONAL CARRIER TELEPHONE SYSTEMS ON METALLIC LINES	G.300-G.399
GENERAL CHARACTERISTICS OF INTERNATIONAL CARRIER TELEPHONE SYSTEMS ON RADIO-RELAY OR SATELLITE LINKS AND INTERCONNECTION WITH METALLIC LINES	G.400–G.449
COORDINATION OF RADIOTELEPHONY AND LINE TELEPHONY	G.450-G.499
TRANSMISSION MEDIA CHARACTERISTICS	G.600-G.699
DIGITAL TRANSMISSION SYSTEMS	
TERMINAL EQUIPMENTS	G.700-G.799
General	G.700-G.709
Coding of analogue signals by pulse code modulation	G.710-G.719
Coding of analogue signals by methods other than PCM	G.720-G.729
Principal characteristics of primary multiplex equipment	G.730-G.739
Principal characteristics of second order multiplex equipment	G.740-G.749
Principal characteristics of higher order multiplex equipment	G.750-G.759
Principal characteristics of transcoder and digital multiplication equipment	G.760-G.769
Operations, administration and maintenance features of transmission equipment	G.770-G.779
Principal characteristics of multiplexing equipment for the synchronous digital hierarchy	G.780–G.789
Other terminal equipment	G.790-G.799
DIGITAL NETWORKS	G.800-G.899
DIGITAL SECTIONS AND DIGITAL LINE SYSTEM	G.900-G.999

 $For {\it further details, please refer to ITU-TList of Recommendations.}$

ITU-T RECOMMENDATION G.774.8

SYNCHRONOUS DIGITAL HIERARCHY (SDH) MANAGEMENT OF RADIO-RELAY SYSTEMS FOR THE NETWORK ELEMENT VIEW

Summary

This Recommendation provides an information model for the Synchronous Digital hierarchy (SDH) Radio-Relay Network Elements. This model describes the managed object classes and their properties for the Radio Synchronous Physical Interface and the protection function of sections having such a physical interface. These objects are useful to describe information exchanged across interfaces defined in Recommendation M.3010 [2] Telecommunications Management Network (TMN) architecture for the management of the Radio-Relay Network Elements.

Source

ITU-T Recommendation G.774.8 was prepared by ITU-T Study Group 15 (1997-2000) and was approved under the WTSC Resolution No. 1 procedure on the 8th of April 1997.

Keywords

Action, ASN.1, Attribute, Digital Radio-Relay Systems (DRRS), Information Model, Managed Object Class, Notification, Synchronous Digital Hierarchy.

FOREWORD

ITU (International Telecommunication Union) is the United Nations Specialized Agency in the field of telecommunications. The ITU Telecommunication Standardization Sector (ITU-T) is a permanent organ of the ITU. The ITU-T is responsible for studying technical, operating and tariff questions and issuing Recommendations on them with a view to standardizing telecommunications on a worldwide basis.

The World Telecommunication Standardization Conference (WTSC), which meets every four years, establishes the topics for study by the ITU-T Study Groups which, in their turn, produce Recommendations on these topics.

The approval of Recommendations by the Members of the ITU-T is covered by the procedure laid down in WTSC Resolution No. 1.

In some areas of information technology which fall within ITU-T's purview, the necessary standards are prepared on a collaborative basis with ISO and IEC.

NOTE

In this Recommendation, the expression "Administration" is used for conciseness to indicate both a telecommunication administration and a recognized operating agency.

INTELLECTUAL PROPERTY RIGHTS

The ITU draws attention to the possibility that the practice or implementation of this Recommendation may involve the use of a claimed Intellectual Property Right. The ITU takes no position concerning the evidence, validity or applicability of claimed Intellectual Property Rights, whether asserted by ITU members or others outside of the Recommendation development process.

As of the date of approval of this Recommendation, the ITU had/had not received notice of intellectual property, protected by patents, which may be required to implement this Recommendation. However, implementors are cautioned that this may not represent the latest information and are therefore strongly urged to consult the TSB patent database.

© ITU 1997

All rights reserved. No part of this publication may be reproduced or utilized in any form or by any means, electronic or mechanical, including photocopying and microfilm, without permission in writing from the ITU.

CONTENTS

	Pag		
Scope	1		
Structure of this Recommendation	1		
References	1		
Definitions			
Abbreviations			
SDH Radio TP fragment			
Object classes definitions	3		
5.1.1 Radio Synchronous Physical Interface	3		
Packages definitions	5		
Attributes definitions	6		
Name bindings definitions	7		
Object relations	8		
Supporting ASN.1	8		
SDH Radio Protection Fragment	9		
	9		
6.1.1 Generic Object definitions	9		
6.1.2 MS Tandem Connection Protection Object definitions	11		
6.1.3 High Order Path Connection Protection Object definitions	14		
6.1.4 Multiplex Section Trail Protection (by means of RPS) Object definitions	16		
Packages definitions			
Attributes definitions	19		
6.3.1 hitless	19		
	19		
1	19		
	20		
	20 20		
	20		
	21		
	21		
	22		
6.5.1 Radio Protection Status Parameter	22		
	22		
6.6.1 augSink	22		
	Structure of this Recommendation. References Definitions Abbreviations SDH Radio TP fragment Object classes definitions 5.1.1 Radio Synchronous Physical Interface. Packages definitions Attributes definitions Name bindings definitions. Object relations. Supporting ASN.1 SDH Radio Protection Fragment. Object classes definitions 6.1.1 Generic Object definitions 6.1.2 MS Tandem Connection Protection Object definitions. 6.1.3 High Order Path Connection Protection Object definitions. 6.1.4 Multiplex Section Trail Protection (by means of RPS) Object definitions. Attributes definitions 6.3.1 hitles 6.3.2 radioHoldOffTime. 6.3.3 rpsSummaryStatus. 6.3.4 exerciseOn. 6.3.5 privilegedChannel 6.3.6 radioProtectionStatus 6.3.7 radioUnprotectedCTPId 6.3.8 radioProtectedTTPId Actions definitions Parameters definitions		

			Page
	6.6.2	augSource	22
	6.6.3	msTcCTPSink	23
	6.6.4	msTcCTP Source	23
	6.6.5	msTcTTP Sink	23
	6.6.6	msTcTTP Source	23
	6.6.7	vc4HopcTTP Sink	24
	6.6.8	vc4HopcTTP Source	24
	6.6.9	au4HopcCTPSink	24
	6.6.10	au4HopcCTP Source	24
6.7	Suppor	ting ASN.1	25
Appen	dix I – F	igures	27

Recommendation G.774.8

SYNCHRONOUS DIGITAL HIERARCHY (SDH) MANAGEMENT OF RADIO-RELAY SYSTEMS FOR THE NETWORK ELEMENT VIEW

(Geneva, 1997)

The ITU-T,

considering

- a) that Recommendation G.707 is a specification for the Synchronous Digital Hierarchy (SDH) and the Network Node Interface (NNI);
- b) that Recommendations G.783 and G.784 form a coherent set of specifications for SDH multiplex equipment functions and management;
- c) that Recommendation M.3010 defines the principles for a Telecommunications Management Network (TMN);
- d) that Recommendation G.773 defines the protocol suites for Q-interfaces;
- e) that Recommendation M.3100 defines a Generic Network Information Model for the exchange of management information;
- f) that Recommendation G.774 defines an SDH Management information Model for the Network Element view,

recommends

that the management of radio-relay SDH equipment be carried out by using the information model defined in accordance with the details contained within this Recommendation.

1 Scope

This Recommendation provides an information model to be used at the interface between Network Elements and Management Systems, for the management of radio-relays equipment which use the Synchronous Digital Hierarchy (SDH). It identifies the Telecommunications Management Network (TMN) object classes required for the management of the Radio-Relay SDH network elements. These objects are relevant to information exchanged across standardized interfaces defined in the M.3010 TMN architecture [2].

1.1 Structure of this Recommendation

Clauses 5 to 6 describe the information model using the notation mechanisms defined in Recommendation X.722: Guidelines for the Definition of Managed Objects [6]. Subclauses 5.6 and 6.7 contain the syntax definitions of the information carried in the protocol using Abstract Syntax Notation One (ASN.1) defined in Recommendation X.208 [7]. Naming and Inheritance are diagrammatically shown in informative Appendix I.

2 References

The following ITU-T Recommendations and other references contain provisions which, through reference in this text, constitute provisions of this Recommendation. At the time of publication, the editions indicated were valid. All Recommendations and other references are subject to revision; all

users of this Recommendation are therefore encouraged to investigate the possibility of applying the most recent edition of the Recommendations and other references listed below. A list of the currently valid ITU-T Recommendations is regularly published.

- [1] ITU-T Recommendation G.707 (1996), Network node interface for the Synchronous Digital Hierarchy (SDH).
- [2] ITU-T Recommendation M.3010 (1996), Principles for a telecommunications management network.
- [3] ITU-T Recommendation M.3100 (1995), Generic network information model.
- [4] ITU-T Recommendation G.783 (1997), Characteristics of Synchronous Digital Hierarchy (SDH) equipment functional blocks.
- [5] ITU-T Recommendation G.784 (1994), Synchronous Digital Hierarchy (SDH) management.
- [6] CCITT Recommendation X.722 (1992), Information technology Open Systems Interconnection Structure of management information: Guidelines for the definition of managed objects.
- [7] CCITT Recommendation X.208 (1988), Specification of Abstract Syntax Notation One (ASN.1).
- [8] CCITT Recommendation X.720 (1992), Information technology Open Systems Interconnection Structure of management information: Management information model.
- [9] CCITT Recommendation G.774 (1992)/Cor.1 (1996), Synchronous Digital Hierarchy (SDH) management information model for the network element view.
- [10] ITU-T Recommendation G.803 (1997), Architecture of transport networks based on the Synchronous Digital Hierarchy (SDH).
- [11] ITU-T Recommendation X.721 (1992), Information technology Open Systems Interconnection Structure of management information: Definition of management information.

3 Definitions

None.

4 Abbreviations

This Recommendation uses the following abbreviations.

AIS Alarm Indication Signal

AP Access Point

ITU-T International Telecommunication Union

CMIP Common Management Information Protocol

CMIS Common Management Information Service

CP Connection Point

CTP Connection Termination Point

DRR Digital Radio-Relay

GTP Group Termination Point

HPA Higher order Path Adaptation

IA Indirect Adapter

IOS Intra-Office Section

ISO International Organization for Standardization

LOF Loss of Frame

LPA Lower order Path Adaptation

NE Network Element
OS Operation System

OSI Open Systems Interconnection

PDH Plesiochronous Digital Hierarchy

Pkg Packages

RF Radio Frequency

RPS Radio Protection Switching RRR Radio-Relay Regenerator

RRT Radio-Relay Terminal
RS Regenerator Section

RSPI Radio Synchronous Physical Interface

SDH Synchronous Digital Hierarchy

Snk Sink Src Source

STM-n Synchronous Transport Module n

STM-RR Synchronous Transport Module for Sub-STM-1 radio-relay

TMN Telecommunications Management Network

TP Termination Point

TTP Trail Termination Point

VC-n Virtual Container n

5 SDH Radio TP fragment

This clause provides Managed Objects required to model Radio SDH Physical interfaces.

5.1 Object classes definitions

5.1.1 Radio Synchronous Physical Interface

This subclause describes the object classes required to model the Radio SDH physical interface.

radioSPITTPBidirectional MANAGED OBJECT CLASS

 $DERIVED\ FROM\ "Recommendation\ M.3100:1995": trail Termination Point Bidirectional,$

radioSPITTPSink, radioSPITTPSource;

REGISTERED AS { g774-80bjectClass 1 };

radioSPITTPSink MANAGED OBJECT CLASS

DERIVED FROM "Recommendation M.3100:1995":trailTerminationPointSink;

CHARACTERIZED BY

- "Recommendation X.721":administrativeStatePackage,
- "Recommendation M.3100:1995":createDeleteNotificationsPackage,
- "Recommendation M.3100:1995":stateChangeNotificationPackage,
- "Recommendation M.3100:1995":tmnCommunicationsAlarmInformationPackage, radioSPIPackage,

radioSPITTPSinkPkg PACKAGE

BEHAVIOUR

radioSPITTPSinkPkgBehaviour BEHAVIOUR

DEFINED AS

"This managed object class represents the process of converting the incoming radio frequency signal into an internal logic level STM-N signal and the recovering of the timing from the incoming signal.

The upstream connectivity pointer is NULL for an instance of this class.

The aforementioned process is composed of two subfunctions, namely the RX subfunction and the Demodulation subfunction.

A communications Alarm notification shall be issued if the RX subfunction fails. The probable Cause parameter of the notification shall indicate rxFail.

A communications Alarm notification shall be issued if the Demodulation subfunction fails. The probable Cause parameter of the notification shall indicate demodulation Fail.

When an alarm is pending on an instance, its operationalState is disabled."

;;;;

CONDITIONAL PACKAGES

rxLOSNotificationPackage PRESENT IF "an instance supports it", demLOSNotificationPackage PRESENT IF "an instance supports it";

REGISTERED AS { g774-8ObjectClass 2 };

radioSPITTPSource MANAGED OBJECT CLASS DERIVED FROM "Recommendation M.3100:1995":trailTerminationPointSource; CHARACTERIZED BY

- "Recommendation X.721":administrativeStatePackage,
- "Recommendation M.3100:1995":createDeleteNotificationsPackage,
- "Recommendation M.3100:1995":stateChangeNotificationPackage,
- "Recommendation M.3100:1995":tmnCommunicationsAlarmInformationPackage, radioSPIPackage,

radioSPITTPSourcePkg PACKAGE

BEHAVIOUR

radioSPITTPSourcePkgBehaviour BEHAVIOUR

DEFINED AS

"This managed object class represents the process of converting an outgoing internal logic level STM-N signal into a radio frequency signal.

The downstream connectivity pointer is NULL for an instance of this class.

The aforementioned process is composed of two subfunctions, namely the TX subfunction and the Modulation subfunction.

A communications Alarm notification shall be issued if the TX subfunction fails. The probable Cause parameter of the notification shall indicate txFail.

A communications Alarm notification shall be issued if the Modulation subfunction fails. The probable Cause parameter of the notification shall indicate modulation Fail.

When an alarm is pending on an instance, its operationalState is disabled.";; ATTRIBUTES atpcImplemented GET;;;

```
CONDITIONAL PACKAGES
```

atpcPackage PRESENT IF "the ATPC is implemented and an instance supports it", txLOSNotificationPackage PRESENT IF "an instance supports it", modLOSNotificationPackage PRESENT IF "an instance supports it";

REGISTERED AS { g774-8ObjectClass 3 };

5.2 Packages definitions

atpcPackage PACKAGE

ATTRIBUTES

atpcEnabled GET-REPLACE;

REGISTERED AS { g774-8Package 1 };

radioSPIPackage PACKAGE

ATTRIBUTES

radioSPITTPId GET, radioFrequency GET,

"Recommendation G.774:1996":stmLevel GET;

REGISTERED AS { g774-8Package 2 };

rxLOSNotificationPackage PACKAGE

BEHAVIOUR

rxLOSNotificationPackageBehaviour BEHAVIOUR

DEFINED AS

"A communicationsAlarm notification shall be issued if a loss of the incoming signal for the RX subfunctions is detected. The probableCause parameter of the notification shall indicate rxLOS. The rxLOS probableCause in the communicationsAlarm notification should be used only when the distinction between the fail of the RX subfunction and the loss of the incoming signal can be carried out with sufficient degree of confidence."

::

REGISTERED AS { g774-8Package 3 };

demLOSNotificationPackage PACKAGE

BEHAVIOUR

demLOSNotificationPackageBehaviour BEHAVIOUR

DEFINED AS

"A communicationsAlarm notification shall be issued if a loss of the incoming signal for the Demodulation subfunctions is detected. The probableCause parameter of the notification shall indicate demLOS. The demLOS probableCause in the communicationsAlarm notification should be used only when the distinction between the fail of the Demodulation subfunction and the loss of the incoming signal can be carried out with sufficient degree of confidence."

..

REGISTERED AS { g774-8Package 4 };

txLOSNotificationPackage PACKAGE

BEHAVIOUR

txLOSNotificationPackageBehaviour BEHAVIOUR

DEFINED AS

"A communicationsAlarm notification shall be issued if a loss of the <u>OUT</u>going signal for the TX subfunctions is detected. The probableCause parameter of the notification shall indicate txLOS. The txLOS probableCause in the communicationsAlarm notification should be used only when the distinction between the fail of the TX subfunction and the loss of the incoming signal can be carried out with sufficient degree of confidence."

REGISTERED AS { g774-8Package 5 };

modLOSNotificationPackage PACKAGE

BEHAVIOUR

modLOSNotificationPackageBehaviourBEHAVIOUR

```
DEFINED AS
```

"A communicationsAlarm notification shall be issued if a loss of the <u>OUTgoing</u> signal for the Modulation subfunctions is detected. The probableCause parameter of the notification shall indicate modLOS. The modLOS probableCause in the communicationsAlarm notification should be used only when the distinction between the fail of the Modulation subfunction and the loss of the incoming signal can be carried out with sufficient degree of confidence."

REGISTERED AS { g774-8Package 6 };

5.3 Attributes definitions

atpcImplemented ATTRIBUTE
WITH ATTRIBUTE SYNTAX SDHRadioTpASN1.Boolean;
MATCHES FOR EQUALITY;
BEHAVIOUR
atpcImplementedBeh BEHAVIOUR

apcimplementedben BEHAVIOUI

DEFINED AS

"This attribute specifies whether the ATPC capability is present or not.

A value of TRUE indicates that the ATPC capability is present and a value of FALSE indicates that the ATPC capability is not present." ;;

REGISTERED AS {g774-8Attribute 1};

atpcEnabled ATTRIBUTE

WITH ATTRIBUTE SYNTAX

SDHRadioTpASN1.Boolean;

MATCHES FOR EQUALITY;

BEHAVIOUR

atpcEnabledBeh BEHAVIOUR

DEFINED AS

"This attribute specifies whether the ATPC device is currently allowed to work or not.

A value of TRUE indicates that the ATPC device is allowed to work and a value of FALSE indicates that the device is not allowed to work (i.e. the transmit power has a fixed value).";;

REGISTERED AS {g774-8Attribute 2};

radioFrequency ATTRIBUTE

WITH ATTRIBUTE SYNTAX SDHRadioTpASN1.RadioFrequency;

MATCHES FOR EQUALITY;

BEHAVIOUR

radioFrequencyBehaviour BEHAVIOUR

DEFINED AS

"This attribute is used to specify the carrier radio frequencies and optionally the related polarization states associated to instances of radioSPITTPSink, radioSPITTPSource and radioSPITTPBidirectional managed object Classes.

It also indicates if each specified radio frequency is used at transmit or receive side.

Frequency value are expressed in MHz.

For instances of radioSPITTPSink (radioSPITTPSource) managed object Class, the FrequencyUsage sub-field can take only the receive (transmit) value."

;

REGISTERED AS {g774-8Attribute 3};

radioSPITTPId ATTRIBUTE

WITH ATTRIBUTE SYNTAX SDHRadioTpASN1.NameType;

MATCHES FOR EQUALITY;

BEHAVIOUR

radioSPITTPIdBehaviour BEHAVIOUR

DEFINED AS

"This attribute is used as a RDN for naming instances of the radioSPITTP object classes."

•

REGISTERED AS {g774-8Attribute 4};

5.4 Name bindings definitions

radioSPITTPSink-managedElement NAME BINDING

SUBORDINATE OBJECT CLASS radioSPITTPSink AND SUBCLASSES;

NAMED BY

SUPERIOR OBJECT CLASS "Recommendation M.3100:1995":managedElement AND

SUBCLASSES;

WITH ATTRIBUTE radioSPITTPId:

BEHAVIOUR

radioSPITTPSink-managedElementBehaviour BEHAVIOUR

DEFINED AS

"The subordinate managed object may be automatically instantiated when the superior managed object is instantiated, according to the make-up and mode of operation of the equipment."

;;

REGISTERED AS { g774-8NameBinding 1};

radioSPITTPSource-managedElement NAME BINDING

SUBORDINATE OBJECT CLASS radioSPITTPSource AND SUBCLASSES;

NAMED BY

SUPERIOR OBJECT CLASS "Recommendation M.3100:1995":managedElement AND

SUBCLASSES;

WITH ATTRIBUTE radioSPITTPId;

BEHAVIOUR

radioSPITTPSource-managedElementBehaviour BEHAVIOUR

DEFINED AS

"The subordinate managed object may be automatically instantiated when the superior managed object is instantiated, according to the make-up and mode of operation of the equipment."

;;

REGISTERED AS { g774-8NameBinding 2};

rsCTPSink-radioSPITTPSink NAME BINDING

SUBORDINATE OBJECT CLASS "Recommendation G.774:1996":rsCTPSink AND SUBCLASSES;

NAMED BY

SUPERIOR OBJECT CLASS radioSPITTPSink AND SUBCLASSES;

WITH ATTRIBUTE "Recommendation G.774:1996":rsCTPId;

BEHAVIOUR

rsCTPSink-radioSPITTPSinkBehaviour BEHAVIOUR

DEFINED AS

"The subordinate managed object may be automatically instantiated when the superior managed object is instantiated, according to the make-up and mode of operation of the equipment."

;;

REGISTERED AS {g774-8NameBinding 3};

rsCTPSource-radioSPITTPSource NAME BINDING

SUBORDINATE OBJECT CLASS "Recommendation G.774:1996":rsCTPSource AND

SUBCLASSES;

NAMED BY

SUPERIOR OBJECT CLASS radioSPITTPSource AND SUBCLASSES;

WITH ATTRIBUTE "Recommendation G.774:1996":rsCTPId;

BEHAVIOUR

rsCTPSource-radioSPITTPSourceBehaviour BEHAVIOUR

```
DEFINED AS
    "The subordinate managed object may be automatically instantiated when the superior managed
    object is instantiated, according to the make-up and mode of operation of the equipment."
REGISTERED AS {g774-8NameBinding 4};
5.5
       Object relations
                                             SUBORDINATION RULE
radioSPITTPBidirectionalSubordination
 SUPERIOR OBJECT CLASS
   radioSPITTPBidirectional;
 NAMES SUBORDINATES
   rsCTPSink, rsCTPSource, rsCTPBidirectional;
 ACCORDING TO RULE
   SET SIZE(1) OF CHOICE {
     rsCTPSink, rsCTPSource, rsCTPBidirectional };
radioSPITTPSinkSubordination
                                  SUBORDINATION RULE
 SUPERIOR OBJECT CLASS
  radioSPITTPSink;
 NAMES SUBORDINATES
  rsCTPSink;
 ACCORDING TO RULE
  SET SIZE(1) OF rsCTPSink;
radioSPITTPSourceSubordination
                                  SUBORDINATION RULE
 SUPERIOR OBJECT CLASS
  radioSPITTPSource;
 NAMES SUBORDINATES
   rsCTPSource;
 ACCORDING TO RULE
   SET SIZE(1) OF rsCTPSource;
5.6
       Supporting ASN.1
SDHRadioManagement {itu-t(0) recommendation(0) g(7) g774(774) hyphen(127)
sdhRadioIM(8)}
DEFINITIONS IMPLICIT TAGS ::= BEGIN
-- EXPORTS Everything
sdhRadioManagement OBJECT IDENTIFIER::= {itu-t(0) recommendation(0) g(7)
g774(774) hyphen(127) sdhRadioIM(8) informationModel(0)}
g774-8ObjectClass OBJECT IDENTIFIER ::= {sdhRadioManagement managedObjectClass(3)}
g774-8Attribute OBJECT IDENTIFIER ::= {sdhRadioManagement attribute(7)}
g774-8NameBinding OBJECT IDENTIFIER ::= {sdhRadioManagement nameBinding(6)}
g774-8Action OBJECT IDENTIFIER ::= {sdhRadioManagement action(9)}
g774-8Notification OBJECT IDENTIFIER ::= {sdhRadioManagement notification(10)}
```

g774-8Package OBJECT IDENTIFIER ::= {sdhRadioManagement package(4)}

```
g774-8Parameter OBJECT IDENTIFIER ::= {sdhRadioManagement parameter(5)}
END
SDHRadioTpASN1 {itu-t(0) recommendation(0) g(7) g774(774) hyphen(127)
sdhRadioIM(8) informationModel(0) asn1Module(2) sdhRadioTp(0)}
DEFINITIONS IMPLICIT TAGS ::= BEGIN
-- EXPORTS Everything
IMPORTS
NameType FROM ASN1DefinedTypesModule {itu-t(0) recommendation(0) m(13)
gnm(3100)\ information Model(0)\ asn 1 Modules(2)\ asn 1 Defined Types Module(0)\}
ProbableCause FROM Attribute-ASN1Module {joint-iso-ccitt ms(9) smi(3)
part2(2) asn1Module(2) 1};
RadioFrequency ::= SEQUENCE OF SEQUENCE {
                        frequencyValue [0] INTEGER,
                        frequencyUsage [1] FrequencyUsage,
                        polarization [2] Polarization OPTIONAL
      }
Boolean ::= BOOLEAN
Integer ::= INTEGER
Polarization ::= ENUMERATED {vertical (0), horizontal (1),unspecified (2)}
FrequencyUsage ::= ENUMERATED {receive (0), transmit (1)}
-- The following value assignments specify the Probable Cause value related to Radio-Relay
-- management within the TMN application context. The chosen values are reserved by
-- Recommendation M.3100 for communication alarm-related probable causes.
rxFail ProbableCause ::= localValue : 30
rxLOS ProbableCause ::= localValue : 31
demodulationFail ProbableCause ::= localValue : 32
demLOS ProbableCause ::= localValue : 33
txFail ProbableCause ::= localValue : 34
txLOS ProbableCause ::= localValue : 35
modulationFail ProbableCause ::= localValue : 36
modLOS ProbableCause ::= localValue : 37
END
        SDH Radio Protection Fragment
This clause provides Managed Objects required to model the Radio Protection Switching function.
6.1
        Object classes definitions
6.1.1
        Generic Object definitions
6.1.1.1
          SDH Radio Protection Group
sdhRadioProtectionGroup MANAGED OBJECT CLASS
DERIVED FROM "Recommendation G.774.03:1996":protectionGroup;
      CHARACTERIZED BY
            sdhRadioProtectionGroupPkg PACKAGE
             BEHAVIOUR sdhRadioProtectionGroupBeh;
```

ATTRIBUTES

rpsSummaryStatus GET,

"Recommendation G.774.03:1996":protectionSwitchMode GET,

hitless GET:

NOTIFICATIONS

 ${\bf ``Recommendation~G.774.03:1996'':} protection Switch Reporting$

radioProtectionStatusParameter;;;

CONDITIONAL PACKAGES

"Recommendation G.774.03:1996":protectionMismatchStatusPkg PRESENT IF "An APS protocol is used",

radioHoldOffTimePkg PRESENT IF "the hitless functionality is not present and an instance supports it",

singleExercisePkg PRESENT IF "an instance supports it",

exerciseOnOffPkg PRESENT IF "an instance supports it";

REGISTERED AS {g774-8ObjectClass 4 };

sdhRadioProtectionGroupBeh BEHAVIOUR

DEFINED AS

"This object class is used to model all radio protection schemes envisaged for the Radio Protection Switch function. This object class is the focal point for management operations and notifications related to management of the protection system.

The protectionMismatchStatus indicates a mismatch between the provisioned protectionGroupType of this protectionGroup and the provisioned protectionGroupType of the far-end. It also indicates mismatch of uni-directional versus bi-directional switch provisioning between the two protection groups.

Actual signal flow across any specific transport entity is reflected by the connectivity pointers of the TPs involved in the protection scheme represented by an instance of this class.

For instances of this managed object class the REPLACE operation on the attributes revertive, waitToRestoreTime and protectionGroupType is not mandatorily required.

When the exerciseOnOffPkg package is present, it is possible to start and to stop the exercise procedure on the RPS acting on the exerciseOn boolean attribute. When the exerciseOn attribute is TRUE, possible malfunctioning of the exercise procedure shall be signalled setting the 'degraded' component in the availabilityStatus attribute.

If the attributeValueChangeNotification package is present, then changes to the exerciseOn and radioHoldOffTime (if they are present) shall cause an attributeValueChange notification to be emitted.

The protectionUnit sub-field of the protectionSwitchReportingInfo has no meaning in protectionSwitchReporting notification emitted by instances of this managed object class. The conditions for emitting the protectionSwitchReporting notifications are specified in the behaviour of the radioProtectionStatusParameter parameter.";

6.1.1.2 SDH Radio Protection Unit

sdhRadioProtectionUnit MANAGED OBJECT CLASS

DERIVED FROM "Recommendation G.774.03:1996":protectionUnit;

CHARACTERIZED BY

sdhRadioProtectionUnitPkg PACKAGE

BEHAVIOUR sdhRadioProtectionUnitBeh;

ATTRIBUTES

"Recommendation G.774.03:1996":channelNumber GET,

radioProtectionStatus GET,

"Recommendation G.774.03:1996":reliableResourcePointer PERMITTED VALUES SDHRadioProtASN1.SDHRadioResourcePointer,

"Recommendation G.774.03:1996":unreliableResourcePointer PERMITTED VALUES SDHRadioProtASN1.SDHRadioResourcePointer ;;;

CONDITIONAL PACKAGES

 $\label{lem:commendation} \begin{tabular}{ll} "Recommendation G.774.03:1996": extra Traffic Control Pkg PRESENT IF "extra traffic may be suspended and resumed ", \\ \end{tabular}$

privileged ChannelPkg

PRESENT IF "an instance supports it and the instance is protecting";

REGISTERED AS {g774-8ObjectClass 5 };

$sdh Radio Protection Unit Beh\ BEHAVIOUR$

DEFINED AS

"This object class is specific to SDH Radio Protection Systems. Instances of this object class are used to represent the assignment between an unreliable resource (termination point) and a reliable resource (termination point) for the purpose of protection of the transport entity involved in any particular RPS protection scheme.

If this is a protecting protection unit, the reliableResourcePointer points to the protected termination point for extra traffic or NULL if there is no extra traffic.

The channelNumber attribute value represents the number of the channel used by the automatic protection switching protocol, if any.";

6.1.2 MS Tandem Connection Protection Object definitions

This subclause provides the object classes required to model protection of Multiplex Section Tandem Connections.

6.1.2.1 MS Tandem Connection CTP

msTcCTPBidirectional MANAGED OBJECT CLASS

 $DERIVED\ FROM\quad "Recommendation\ G.774:1996": msCTP Bidirectional,$

msTcCTPSource,

msTcCTPSink;

CHARACTERIZED BY

msTcCTPBidirectionalPkg PACKAGE

BEHAVIOUR msTcCTPBidirectionalBeh;;;

REGISTERED AS {g774-8ObjectClass 6 };

msTcCTPBidirectionalBeh BEHAVIOUR

DEFINED AS

"The msTcCTPBidirectional object class is a class of objects that represents either the bidirectional protected resources or the bidirectional unprotected resources in a tandem connection made up of one or more link connections at multiplex section layer.

If a bidirectional SDH Radio Protection Switching function is present, this object class shall be supported.";

msTcCTPSink MANAGED OBJECT CLASS

DERIVED FROM "Recommendation G.774:1996": msCTPSink;

CHARACTERIZED BY

"Recommendation M.3100:1995": crossConnectionPointerPackage,

msTcCTPSinkPkg PACKAGE

BEHAVIOUR msTcCTPSinkBeh ;;;

REGISTERED AS {g774-8ObjectClass 7 };

$msTcCTPSinkBeh\ BEHAVIOUR$

DEFINED AS

"The msTcCTPSink object class is a class of objects that represents either the protected or the unprotected resources in a tandem connection made up of one or more link connections at multiplex section layer. An instance of this object class defines the tandem connection end-point which terminates a multiplex section connection.

An instance of this object class is pointed to by a reliableResourcePointer attribute or by an unreliableResourcePointer attribute in an instance of the protectionUnit object class according if it represents a protected or an unprotected tandem connection respectively.

The crossConnectionObjectPointer attribute in an instance of this object class points to its associated sdhRadioProtectionUnit instance which has the reliableResourcePointer or unreliableResourcePointer attribute pointing back to the instance of this object class.

If an instance of this object class represents a protected tandem connection, then the downStreamConnectivityPointer points to either null or its associated msTcCTP object instance(s) representing the unprotected tandem connection(s).

If an instance of this object class represents an unprotected tandem connection, then the downStreamConnectivityPointer points to either null or its associated msTcCTP or msTcTTP object instance representing the protected tandem connection.

When a signal is switched to another unit, the value of the pointer is updated.";

```
msTcCTPSource MANAGED OBJECT CLASS

DERIVED FROM "Recommendation G.774:1996": msCTPSource;
CHARACTERIZED BY
"Recommendation M.3100:1995": crossConnectionPointerPackage,
msTcCTPSourcePkg PACKAGE
BEHAVIOUR msTcCTPSourceBeh;;;
REGISTERED AS {g774-8ObjectClass 8 };
msTcCTPSourceBeh BEHAVIOUR
```

"The msTcCTPSource object class is a class of objects that represents either the protected resources or the unprotected resources in a tandem connection made up of one or more link connections at multiplex section layer. An instance of this object class defines the tandem connection end-point which originates a multiplex section connection.

An instance of this object class is pointed to by a reliableResourcePointer attribute or by an unreliableResourcePointer attribute in an instance of the sdhRadioProtectionUnit object class according if it represents a protected or an unprotected tandem connection respectively.

The crossConnectionObjectPointer attribute in an instance of this object class points to its associated sdhRadioProtectionUnit instance which has the reliableResourcePointer or unreliableResourcePointer attribute pointing back to the instance of this object class.

If an instance of this object class represents a protected tandem connection, then the upStreamConnectivityPointer points to either null or its associated msTcCTP object instance representing the unprotected tandem connection.

If an instance of this object class represents an unprotected tandem connection, then the upStreamConnectivityPointer points to either null or its associated msTcCTP or msTcTTP object instance representing the protected tandem connection.

When a signal is switched to another unit, the value of the pointer is updated.";

6.1.2.2 MS Tandem Connection TTP

```
msTcTTPBidirectional MANAGED OBJECT CLASS

DERIVED FROM "Recommendation G.774:1996": msTtPBidirectional,
msTcTTPSource,
msTcTTPSink;
CHARACTERIZED BY
msTcTTPBidirectionalPkg PACKAGE
BEHAVIOUR msTcTTPBidirectionalBeh;;;
REGISTERED AS {g774-80bjectClass 9 };
```

DEFINED AS

msTcTTPBidirectionalBeh BEHAVIOUR DEFINED AS

"The msTcTTPBidirectional object class is a class of objects that represents the bidirectional protected resources in a tandem connection made up of one or more link connections at multiplex section layer.

If a bidirectional SDH Radio Protection Switching function is present, this object class shall be supported.";

```
msTcTTPSink MANAGED OBJECT CLASS
```

DERIVED FROM "Recommendation G.774:1996": msTTPSink;

CHARACTERIZED BY

"Recommendation M.3100:1995": crossConnectionPointerPackage,

msTcTTPSinkPkg PACKAGE

BEHAVIOUR msTcTTPSinkBeh ;;;

REGISTERED AS {g774-8ObjectClass 10 };

$msTcTTPSinkBeh\ BEHAVIOUR$

DEFINED AS

"The msTcTTPSink object class is a class of objects that represents the protected resources in a tandem connection made up of one or more link connections at multiplex section layer. An instance of this object class defines the tandem connection end-point which terminates a multiplex section trail. An instance of this object class is pointed to by a reliableResourcePointer attribute in a instance of the sdhRadioProtectionUnit object class.

The crossConnectionObjectPointer attribute in an instance of this object class points to its associated sdhRadioProtectionUnit instance which has the reliableResourcePointer attribute pointing back to the instance of this object class.

The upStreamConnectivityPointer in an instance of this object class points to either null or its associated msTcCTP object instance representing the unprotected tandem connection. It indicates the actual signal flow and when a signal is switched to another unit, the pointer is updated.

If the attributeValueChangeNotification package is present, then a change in the value of supportedByObjectList shall cause an attributeValueChangeNotification.";

msTcTTPSource MANAGED OBJECT CLASS

DERIVED FROM "Recommendation G.774:1996": msTTPSource;

CHARACTERIZED BY

"Recommendation M.3100:1995": crossConnectionPointerPackage,

msTcTTPSourcePkg PACKAGE

BEHAVIOUR msTcTTPSourceBeh ;;;

REGISTERED AS {g774-8ObjectClass 11 };

msTcTTPSourceBeh BEHAVIOUR

DEFINED AS

"The msTcTTPSource object class is a class of objects that represents the protected resources in a tandem connection made up of one or more link connections at multiplex section layer. An instance of this object class defines the tandem connection end-point which originates a multiplex section trail. An instance of this object class is pointed to by a reliableResourcePointer attribute in a instance of the sdhRadioProtectionUnit object class.

The crossConnectionObjectPointer attribute in an instance of this object class points to its associated sdhRadioProtectionUnit instance which has the reliableResourcePointer attribute pointing back to the instance of this object class.

The downStreamConnectivityPointer in an instance of this object class points to either null or its associated msTcCTP object instance(s) representing the unprotected tandem connection(s). It indicates the actual signal flow and when a signal is switched to another unit, the pointer is updated.

If the attributeValueChangeNotification package is present, then a change in the value of supportedByObjectList shall cause an attributeValueChangeNotification.";

6.1.3 High Order Path Connection Protection Object definitions

This subclause provides the object classes required to model the High Order Path Connection Protection.

6.1.3.1 High Order Path Connection CTP

au4HopcCTPBidirectional MANAGED OBJECT CLASS

DERIVED FROM "Recommendation G.774:1996": au4CTPBidirectional,

au4HopcCTPSource,

au4HopcCTPSink;

CHARACTERIZED BY

au4HopcCTPBidirectionalPkg PACKAGE

BEHAVIOUR au4HopcCTPBidirectionalBeh;;;

REGISTERED AS {g774-8ObjectClass 12 };

au4HopcCTPBidirectionalBeh BEHAVIOUR

DEFINED AS

"The au4HopcCTPBidirectional object class is a class of objects that represents either the bidirectional protected resources or the bidirectional unprotected resources in a High Order Path Connection protected by an RPS function.

If a bidirectional SDH Radio Protection Switching function, acting as high order path connection protection, is present, this object class shall be supported.";

au4HopcCTPSink MANAGED OBJECT CLASS

DERIVED FROM "Recommendation G.774:1996": au4CTPSink;

CHARACTERIZED BY

"Recommendation M.3100:1995": crossConnectionPointerPackage,

au4HopcCTPSinkPkg PACKAGE

BEHAVIOUR au4HopcCTPSinkBeh ;;;

REGISTERED AS {g774-8ObjectClass 13 };

au4HopcCTPSinkBeh BEHAVIOUR

DEFINED AS

"The au4HopcCTPSink object class is a class of objects that represents either the protected or the unprotected resources in a High Order Path Connection protected by an RPS function. An instance of this object class defines the path connection end-point which terminates a High Order Path Connection.

An instance of this object class is pointed to by a reliableResourcePointer attribute or by an unreliableResourcePointer attribute in an instance of the sdhRadioProtectionUnit object class according if it represents a protected or an unprotected path connection respectively.

The crossConnectionObjectPointer attribute in an instance of this object class points to its associated sdhRadioProtectionUnit instance which has the reliableResourcePointer or unreliableResourcePointer attribute pointing back to the instance of this object class.

If an instance of this object class represents a protected path connection, then the downStreamConnectivityPointer points to either null or to its associated au4HopcCTP object instance(s) representing the unprotected path connection(s).

If an instance of this object class represents an unprotected path connection, then the downStreamConnectivityPointer points to either null or to its associated au4HopcCTP or to the vc4HopcTTP object instance representing the protected path connection.

When a signal is switched to another unit, the value of the downStreamConnectivityPointer is updated.";

```
au4HopcCTPSource MANAGED OBJECT CLASS

DERIVED FROM "Recommendation G.774:1996": au4CTPSource;
CHARACTERIZED BY
"Recommendation M.3100:1995": crossConnectionPointerPackage,
au4HopcCTPSourcePkg PACKAGE
BEHAVIOUR au4HopcCTPSourceBeh;;;
REGISTERED AS {g774-8ObjectClass 14 };
```

au4HopcCTPSourceBeh BEHAVIOUR DEFINED AS

"The au4HopcCTPSource object class is a class of objects that represents either the protected resources or the unprotected resources in a High Order Path Connection protected by an RPS function. An instance of this object class defines the path connection end-point which originates a High Order Path Connection.

An instance of this object class is pointed to by a reliableResourcePointer attribute or by an unreliableResourcePointer attribute in an instance of the sdhRadioProtectionUnit object class according if it represents a protected or an unprotected path connection respectively.

The crossConnectionObjectPointer attribute in an instance of this object class points to its associated sdhRadioProtectionUnit instance which has the reliableResourcePointer or unreliableResourcePointer attribute pointing back to the instance of this object class. If an instance of this object class represents a protected path connection then the upStreamConnectivityPointer points to either null or to its associated au4HopcCTP object instance representing the unprotected path connection.

If an instance of this object class represents an unprotected path connection, then the upStreamConnectivityPointer points to either null or to its associated au4HopcCTP or to the vc4HopcTTP object instance representing the protected path connection.

When a signal is switched to another unit, the value of the upStreamConnectivityPointer is updated.";

6.1.3.2 Protected High Order Path Connection TTP

```
vc4HopcTTPBidirectional MANAGED OBJECT CLASS

DERIVED FROM "Recommendation G.774:1996": vc4TTPBidirectional, vc4HopcTTPSource, vc4HopcTTPSink;

CHARACTERIZED BY vc4HopcTTPBidirectionalPkg PACKAGE
```

BEHAVIOUR vc4HopcTTPBidirectionalBeh ;;;

REGISTERED AS {g774-8ObjectClass 15 };

vc4HopcTTPBidirectionalBeh BEHAVIOUR DEFINED AS

"The vc4HopcTTPBidirectional object class is a class of objects that represents the bidirectional protected resources in a High Order Path Connection protected by an RPS function.

If a bidirectional SDH Radio Protection Switching function, acting as high order path connection protection, is present, this object class shall be supported.";

```
vc4HopcTTPSink MANAGED OBJECT CLASS

DERIVED FROM "Recommendation G.774:1996": vc4TTPSink;
CHARACTERIZED BY
"Recommendation M.3100:1995": crossConnectionPointerPackage,
vc4HopcTTPSinkPkg PACKAGE
BEHAVIOUR vc4HopcTTPSinkBeh;;;
REGISTERED AS {g774-8ObjectClass 16 };
```

vc4HopcTTPSinkBeh BEHAVIOUR DEFINED AS

"The vc4HopcTTPSink object class is a class of objects that represents the protected resources in a High Order Path Connection protected by an RPS function. An instance of this object class defines the path end-point which terminates a High Order trail. An instance of this object class is pointed to by a reliableResourcePointer attribute in a instance of the sdhRadioProtectionUnit object class.

The crossConnectionObjectPointer attribute in an instance of this object class points to its associated sdhRadioProtectionUnit instance which has the reliableResourcePointer attribute pointing back to the instance of this object class.

The upStreamConnectivityPointer in an instance of this object class points to either null or to its associated au4HopcCTP object instance representing the unprotected path connection. It indicates the actual signal flow and, when a signal is switched to another unit, it is updated.

If the attributeValueChangeNotification package is present, then a change in the value of supportedByObjectList shall cause an attributeValueChangeNotification.";

vc4HopcTTPSource MANAGED OBJECT CLASS

DERIVED FROM "Recommendation G.774:1996": vc4TTPSource;

CHARACTERIZED BY

"Recommendation M.3100:1995": crossConnectionPointerPackage,

vc4HopcTTPSourcePkg PACKAGE

BEHAVIOUR vc4HopcTTPSourceBeh ;;;

REGISTERED AS {g774-8ObjectClass 17 };

vc4HopcTTPSourceBeh BEHAVIOUR

DEFINED AS

"The vc4HopcTTPSource object class is a class of objects that represents the protected resources in a High Order Path Connection protected by an RPS function. An instance of this object class defines the path end-point which originates a high order trail. An instance of this object class is pointed to by a reliableResourcePointer attribute in a instance of the sdhRadioProtectionUnit object class.

The crossConnectionObjectPointer attribute in an instance of this object class points to its associated sdhRadioProtectionUnit instance which has the reliableResourcePointer attribute pointing back to the instance of this object class.

The downStreamConnectivityPointer in an instance of this object class points to either null or to its associated au4HopcCTP object instance(s) representing the unprotected tandem connection(s). It indicates the actual signal flow and when a signal is switched to another unit, it is updated.

If the attributeValueChangeNotification package is present, then a change in the value of supportedByObjectList shall cause an attributeValueChangeNotification.";

6.1.4 Multiplex Section Trail Protection (by means of RPS) Object definitions

6.1.4.1 Radio Unprotected CTP

radioUnprotectedCTPBidirectional MANAGED OBJECT CLASS

 $DERIVED\ FROM \quad "Recommendation\ M.3100:1995": connection Termination Point Bidirectional,$

radioUnprotectedCTPSource,

radioUnprotectedCTPSink;

CHARACTERIZED BY

radioUnprotectedCTPBidirectionalPkg PACKAGE

BEHAVIOUR radioUnprotectedCTPBidirectionalBeh;;;

REGISTERED AS {g774-8ObjectClass 18 };

$radio Unprotected CTP Bidirectional Beh\ BEHAVIOUR$

DEFINED AS

"The radioUnprotectedCTPBidirectional object class is a class of objects that represents the bidirectional unprotected resources in a protection scheme involving RPS function.":

radioUnprotectedCTPSink MANAGED OBJECT CLASS

DERIVED FROM "Recommendation M.3100:1995":connectionTerminationPointSink; CHARACTERIZED BY

"Recommendation M.3100:1995":crossConnectionPointerPackage,

radioUnprotectedCTPSinkPkg PACKAGE

BEHAVIOUR radioUnprotectedCTPSinkBeh;

ATTRIBUTES

radioUnprotectedCTPId GET;;;

REGISTERED AS {g774-8ObjectClass 19 };

radioUnprotectedCTPSinkBeh BEHAVIOUR

DEFINED AS

"The radioUnprotectedCTPSink object class is a class of objects that represents the unprotected resources in a protection scheme involving RPS function. An instance of this object class is pointed to by the unreliableResourcePointer attribute in an instance of the sdhRadioProtectionUnit object class. The crossConnectionObjectPointer attribute in an instance of this object class points to its associated sdhRadioProtectionUnit object instance which has the unreliableResourcePointer attribute pointing back to the instance of this object class.";

radioUnprotectedCTPSource MANAGED OBJECT CLASS

DERIVED FROM "Recommendation M.3100:1995":connectionTerminationPointSink; CHARACTERIZED BY

"Recommendation M.3100:1995":crossConnectionPointerPackage,

radioUnprotectedCTPSourcePkg PACKAGE

BEHAVIOUR radioUnprotectedCTPSourceBeh;

ATTRIBUTES

radioUnprotectedCTPId GET;;;

REGISTERED AS {g774-8ObjectClass 20 };

radioUnprotectedCTPSourceBeh BEHAVIOUR

DEFINED AS

"The radioUnprotectedCTPSource object class is a class of objects that represents the unprotected resources in a protection scheme involving RPS function. An instance of this object class is pointed to by the unreliableResourcePointer attribute in an instance of the sdhRadioProtectionUnit object class. The crossConnectionObjectPointer attribute in an instance of this object class points to its associated sdhRadioProtectionUnit object instance which has the reliableResourcePointer attribute pointing back to the instance of this object class.";

6.1.4.2 Radio Protected TTP

radioProtectedTTPBidirectional MANAGED OBJECT CLASS

 $\label{lem:problem:p$

radioProtectedTTPSink;

CHARACTERIZED BY

radioProtectedTTPBidirectionalPkg PACKAGE

BEHAVIOUR radioProtectedTTPBidirectionalBeh;;;

REGISTERED AS {g774-8ObjectClass 21};

radioProtectedTTPBidirectionalBeh BEHAVIOUR

DEFINED AS

"The radioProtectedTTPBidirectional object class is a class of objects that represents the bidirectional protected resources in a protection scheme involving RPS function.";

radioProtectedTTPSink MANAGED OBJECT CLASS

DERIVED FROM "Recommendation M.3100:1995":trailTerminationPointSink; CHARACTERIZED BY

"Recommendation M.3100:1995":crossConnectionPointerPackage, radioProtectedTTPSinkPkg PACKAGE

BEHAVIOUR radioProtectedTTPSinkBeh; ATTRIBUTES radioProtectedTTPId GET;;; REGISTERED AS {g774-8ObjectClass 22};

radioProtectedTTPSinkBeh BEHAVIOUR DEFINED AS

"The radioProtectedTTPSink object class is a class of objects that represents the protected resources in a protection scheme involving RPS function. An instance of this object class is pointed to by the reliableResourcePointer attribute in an instance of the sdhRadioProtectionUnit object class. The crossConnectionObjectPointer attribute in an instance of this object class points to its associated sdhRadioProtectionUnit instance which has the reliableResourcePointer attribute pointing back to the instance of this object class. The upstreamConnectivityPointer in an instance of this object class points to either null or its associated unprotected CTP object instance; it indicates the actual signal flow, and when a signal is switched to another unit, the value of the upstreamConnectivityPointer is updated. If the attributeValueChangeNotification package is present, then a change in the value of the supportedByObjectList shall cause an attributeValueChange notification.";

radioProtectedTTPSource MANAGED OBJECT CLASS

DERIVED FROM "Recommendation M.3100:1995":trailTerminationPointSource; CHARACTERIZED BY

"Recommendation M.3100:1995":crossConnectionPointerPackage, radioProtectedTTPSourcePkg PACKAGE

BEHAVIOUR radioProtectedTTPSourceBeh;

ATTRIBUTES

radioProtectedTTPId GET;;;

REGISTERED AS {g774-8ObjectClass 23};

radioProtectedTTPSourceBeh BEHAVIOUR

DEFINED AS

"The radioProtectedTTPSource object class is a class of objects that represents the protected resources in a protection scheme involving RPS function. An instance of this object class is pointed to by the reliableResourcePointer attribute in an instance of the sdhRadioProtectionUnit object class. The crossConnectionObjectPointer attribute in an instance of this object class points to its associated sdhRadioProtectionUnit object instance which has the reliableResourcePointer attribute pointing back to the instance of this object class. The downstreamConnectivityPointer in an instance of this object class points to either null or its associated unprotected CTP object instance(s); it indicates the actual signal flow, and when a signal is switched to another unit, the pointer is updated. If the attributeValueChangeNotification package is present, then a change in the value of the supportedByObjectList shall cause an attributeValueChange notification.";

6.2 Packages definitions

exerciseOnOffPkg PACKAGE
BEHAVIOUR exerciseOnOffPkgBeh;
ATTRIBUTES
exerciseOn GET-REPLACE;

REGISTERED AS {g774-8Package 7};

exerciseOnOffPkgBeh BEHAVIOUR

DEFINED AS "This package is used to start or stop a continous testing of the RPS functionality.";

singleExercisePkg PACKAGE

BEHAVIOUR singleExercisePkgBeh;

ACTIONS

invokeRadioExercise;

REGISTERED AS {g774-8Package 8};

singleExercisePkgBeh BEHAVIOUR

DEFINED AS "This package is used to perform a single test operation of the RPS functionality.";

privilegedChannelPkg PACKAGE

ATTRIBUTES

privilegedChannel GET-REPLACE;

REGISTERED AS {g774-8Package 9};

radioHoldOffTimePkg PACKAGE

ATTRIBUTES

radioHoldOffTime GET-REPLACE;

REGISTERED AS {g774-8Package 10};

6.3 Attributes definitions

6.3.1 hitless

hitless ATTRIBUTE

WITH ATTRIBUTE SYNTAX SDHRadioProtASN1.Boolean;

MATCHES FOR EQUALITY;

BEHAVIOUR hitlessBehaviour;

REGISTERED AS {g774-8Attribute 5 };

hitlessBehaviour BEHAVIOUR

DEFINED AS

"This attribute specifies whether the hitless capability is present or not. A value of TRUE indicates that the hitless capability is present in the protection system. A value of FALSE indicates that the hitless capability is not present.";

6.3.2 radioHoldOffTime

radioHoldOffTime ATTRIBUTE

WITH ATTRIBUTE SYNTAX SDHRadioProtASN1.Integer;

MATCHES FOR EQUALITY, ORDERING;

BEHAVIOUR radioHoldOffTimeBeh;

REGISTERED AS { g774-8Attribute 6} ;

radioHoldOffTimeBeh BEHAVIOUR

DEFINED AS

"This attribute specifies the amount of 10 ms. periods, within a valid range of 0... 10 s., which represents the time to wait before performing a protection switch after detection of an automatic switching initiation defect on either the protecting or protected protectionUnit.

The switch is performed only if the defect is still present after the holdOffTime has expired.";

6.3.3 rpsSummaryStatus

rpsSummaryStatus ATTRIBUTE

WITH ATTRIBUTE SYNTAX SDHRadioProtASN1.RPSSummaryStatus;

MATCHES FOR EQUALITY;

BEHAVIOUR rpsSummaryStatusBeh;

REGISTERED AS {g774-8Attribute 7 };

rpsSummaryStatusBeh BEHAVIOUR

DEFINED AS

"This single structured attribute represents the whole status of the RPS function.

The statusOfRxProtectionSwitches sub-field allows to know the whole status of the bridges in the Rx side. This is achieved by listing all the protecting protection units which are carrying an extra traffic or traffic from a protected unit. If a protecting unit is not listed, it is intended to be free.

The channelStatus sub-field allows to know information about the highest priority automatic switch request currently active on this protection unit instance together with the last operator switch command accepted (if any) for each protection unit. This is achieved by listing all the protection units which have the value of the channelASRequest sub-field different from 'noOne' and the value of radioSwitchStatus sub-field different from noRequest. If a protection unit is not listed, the status shall be considered (noOne, noRequest).";

6.3.4 exerciseOn

exerciseOn ATTRIBUTE
WITH ATTRIBUTE SYNTAX SDHRadioProtASN1.Boolean;
MATCHES FOR EQUALITY;
BEHAVIOUR exerciseOnBeh;
REGISTERED AS {g774-8Attribute 8 };

exerciseOnBeh BEHAVIOUR

DEFINED AS

"This attribute is used to start/stop the exercise procedure on a RPS function. If the value is TRUE the procedure is activated, otherwise it is deactivated.";

6.3.5 privilegedChannel

privilegedChannel ATTRIBUTE
WITH ATTRIBUTE SYNTAX SDHRadioProtASN1.Privileged;
MATCHES FOR EQUALITY;
BEHAVIOUR privilegedChannelBeh;
REGISTERED AS {g774-8Attribute 9 };

privilegedChannelBeh BEHAVIOUR DEFINED AS

"This attribute is used to indicate if the protected channel defined in the value of the attribute is permanently bridged in the TX side (in absence of any switching requests) to this protecting channel. A NULL value indicates that there is no bridge active.";

6.3.6 radioProtectionStatus

radioProtectionStatus ATTRIBUTE

WITH ATTRIBUTE SYNTAX SDHRadioProtASN1.RadioProtectionStatus; MATCHES FOR EQUALITY;

BEHAVIOUR radioProtectionStatusBeh;

REGISTERED AS {g774-8Attribute 10};

radioProtectionStatusBeh BEHAVIOUR

DEFINED AS

"This attribute is used to indicate the status of the radio protection switching in a protectionUnit instance.

The protectionUnitStatus sub-field contains information about the highest priority automatic switch request currently active on this protection unit instance together with the last operator switch command accepted (if any).

The associatedChannel sub-field indicates with the value 'itself' that there is no switch performed. In case of switch presence, the fromPU value is used for a protecting unit to indicate the protected unit which has been switched from; the toPU value is used for a protected unit to indicate the protecting unit which has been switched to.

The requestSource sub-field, when present, indicates if the switch request has been forwarded locally or remotely.";

6.3.7 radioUnprotectedCTPId

```
radioUnprotectedCTPId ATTRIBUTE
 WITH ATTRIBUTE SYNTAX ASN1DefinedTypesModule.NameType;
 MATCHES FOR EQUALITY;
 BEHAVIOUR
 radioUnprotectedCTPIdBehaviour BEHAVIOUR
  DEFINED AS
   "This attribute is used as a RDN for naming instances
   of the radioUnprotectedCTP object classes.'
REGISTERED AS { g774-8Attribute 11 };
       radioProtectedTTPId
```

6.3.8

```
radioProtectedTTPId ATTRIBUTE
 WITH ATTRIBUTE SYNTAX ASN1DefinedTypesModule.NameType;
 MATCHES FOR EQUALITY;
 BEHAVIOUR
 radioProtectedTTPIdBehaviour BEHAVIOUR
  DEFINED AS
  "This attribute is used as a RDN for naming instances
   of the radioProtectedTTP object classes."
REGISTERED AS { g774-8Attribute 12 };
```

6.4 **Actions definitions**

```
invokeRadioExercise ACTION
     BEHAVIOUR invokeRadioExerciseBeh;
     MODE CONFIRMED;
          WITH INFORMATION SYNTAX SDHRadioProtASN1.InvokeRadioExerciseArg;
          WITH REPLY SYNTAX SDHRadioProtASN1.InvokeRadioExerciseReply;
REGISTERED AS { g774-8Action 1} ;
```

invokeRadioExerciseBeh BEHAVIOUR

DEFINED AS

"The invokeRadioExercise action can be used to request a protection exercise routine to be performed on one or more protectionUnit instances contained in the protectionGroup object.

The action argument contains indications of the protected and protecting protectionUnits to which the request applies.

If a protecting protectionUnit is identified in the protectedUnit field or if a protected protectionUnit is identified in the protectingUnit field, the action fails.

The protectionEntity field may be absent, indicating that the request applies to all contained protectionUnits.

A single exercise consists in initiating a switching process without actually switching and, therefore, involves one protected and one protecting protectionUnit.

For an exercised protected protection Unit, the exercise result contains the list of each protecting protectionUnit to which the switching process has been applied together with the respective obtained result.

For an exercised protecting protectionUnit, the exercise result contains the list of each protected protectionUnit to which the switching process has been applied together with the respective obtained result.

While an exercise is in progress the value of the radioProtectionStatus attribute for both the involved protected and protecting units shall indicate No Request, on the contrary the exercise result will indicate a denied value.";

6.5 Parameters definitions

6.5.1 Radio Protection Status Parameter

radioProtectionStatusParameter PARAMETER

CONTEXT EVENT-INFO;

WITH SYNTAX SDHRadioProtASN1.RadioProtectionStatusParameter;

BEHAVIOUR radioProtectionStatusParameterBeh;

REGISTERED AS {g774-8Parameter 1 };

radioProtectionStatusParameterBeh BEHAVIOUR

DEFINED AS

"This parameter is included in the additional info parameters of the protection switching reporting notification.

The protectionSwitchReporting notification is emitted from the sdhRadioProtectionGroup object only in the following cases:

- a) when a failed protection switch request (an automatic request that cannot be satisfied) occurs and the severity of the alarm causing the request is highBER or signalFail.
- b) as a consequence of invoked or released switch requests sent by operator commands and successfully accepted.
- c) when a hardware forcing is performed or released locally on the NE.
- d) when a previously invoked manual switch is released by an automatic switch request.";

6.6 Name bindings definitions

6.6.1 augSink

augSink-msTcTTPSink NAME BINDING

SUBORDINATE OBJECT CLASS "Recommendation G.774:1996":augSink AND SUBCLASSES;

NAMED BY

SUPERIOR OBJECT CLASS msTcTTPSink AND SUBCLASSES;

WITH ATTRIBUTE "Recommendation G.774:1996":augId;

BEHAVIOUR augSink-msTcTTPSinkBeh;

REGISTERED AS {g774-8NameBinding 5 };

augSink-msTcTTPSinkBeh BEHAVIOUR

DEFINED AS

"The subordinate managed objects are instantiated when the radio protection switching function is present.";

6.6.2 augSource

augSource-msTcTTPSource NAME BINDING

SUBORDINATE OBJECT CLASS "Recommendation G.774:1996":augSource AND SUBCLASSES;

NAMED BY

SUPERIOR OBJECT CLASS msTcTTPSource AND SUBCLASSES;

WITH ATTRIBUTE "Recommendation G.774:1996": augId;

BEHAVIOUR augSource-msTcTTPSourceBeh;

REGISTERED AS {g774-8NameBinding 6 };

augSource-msTcTTPSourceBeh BEHAVIOUR

DEFINED AS

"The subordinate managed objects are instantiated when the radio protection switching function is present.";

6.6.3 msTcCTPSink

msTcCTPSink-rsTTPSink NAME BINDING

SUBORDINATE OBJECT CLASS msTcCTPSink AND SUBCLASSES;

NAMED BY SUPERIOR OBJECT CLASS "Recommendation G.774:1996":rsTTPSink AND SUBCLASSES:

WITH ATTRIBUTE "Recommendation G.774:1996": msCTPId;

BEHAVIOUR msTcCTPSink-rsTTPSinkBeh;

REGISTERED AS {g774-8NameBinding 7 };

msTcCTPSink-rsTTPSinkBeh BEHAVIOUR

DEFINED AS

"The subordinate managed objects are instantiated when the radio protection switching function is present. Instances of this object may also be instantiated when other types of tandem connection protections in multiplex section layer are present.";

6.6.4 msTcCTP Source

msTcCTPSource-rsTTPSource NAME BINDING

SUBORDINATE OBJECT CLASS msTcCTPSource AND SUBCLASSES;

NAMED BY SUPERIOR OBJECT CLASS "Recommendation G.774:1996": rsTTPSource AND SUBCLASSES:

WITH ATTRIBUTE "Recommendation G.774:1996": msCTPId;

BEHAVIOUR msTcCTPSource-rsTTPSourceBeh;

REGISTERED AS {g774-8NameBinding 8};

msTcCTPSource-rsTTPSourceBeh BEHAVIOUR

DEFINED AS

"The subordinate managed objects are instantiated when the radio protection switching function is present. Instances of this object may also be instantiated when other types of tandem connection protections in multiplex section layer are present.";

6.6.5 msTcTTP Sink

msTcTTPSink-sdhNE NAME BINDING

SUBORDINATE OBJECT CLASS msTcTTPSink AND SUBCLASSES;

NAMED BY SUPERIOR OBJECT CLASS "Recommendation G.774:1996":sdhNE;

WITH ATTRIBUTE "Recommendation G.774:1996": msTTPId;

BEHAVIOUR msTcTTPSink-sdhNEBeh;

REGISTERED AS {g774-8NameBinding 9};

msTcTTPSink-sdhNEBeh BEHAVIOUR

DEFINED AS

"The subordinate managed objects are instantiated when the radio protection switching function is present. Instances of this object may also be instantiated when other types of tandem connection protections in multiplex section layer are present.";

6.6.6 msTcTTP Source

msTcTTPSource-sdhNE NAME BINDING

SUBORDINATE OBJECT CLASS msTcTTPSource AND SUBCLASSES;

NAMED BY SUPERIOR OBJECT CLASS "Recommendation G.774:1996":sdhNE;

WITH ATTRIBUTE "Recommendation G.774:1996":msTTPId;

BEHAVIOUR msTcTTPSource-sdhNEBeh;

REGISTERED AS {g774-8NameBinding 10 };

msTcTTPSource-sdhNEBeh BEHAVIOUR

DEFINED AS

"The subordinate managed objects are instantiated when the radio protection switching function is present. Instances of this object may also be instantiated when other types of tandem connection protections in multiplex section layer are present.";

6.6.7 vc4HopcTTP Sink

vc4HopcTTPSink-sdhNE NAME BINDING

SUBORDINATE OBJECT CLASS vc4HopcTTPSink AND SUBCLASSES;

NAMED BY SUPERIOR OBJECT CLASS "Recommendation G.774:1996":sdhNE;

WITH ATTRIBUTE "Recommendation G.774:1996": vc4TTPId;

BEHAVIOUR vc4HopcTTPSink-sdhNEBeh;

REGISTERED AS {g774-8NameBinding 11 };

vc4HopcTTPSink-sdhNEBeh BEHAVIOUR

DEFINED AS

"The subordinate managed objects are instantiated when the radio protection switching function is present. Instances of this object may also be instantiated when other types of tandem connection protections in multiplex section layer are present.";

6.6.8 vc4HopcTTP Source

vc4HopcTTPSource-sdhNE NAME BINDING

SUBORDINATE OBJECT CLASS vc4HopcTTPSource AND SUBCLASSES;

NAMED BY SUPERIOR OBJECT CLASS "Recommendation G.774:1996":sdhNE;

WITH ATTRIBUTE "Recommendation G.774:1996": vc4TTPId;

BEHAVIOUR vc4HopcTTPSource-sdhNEBeh;

REGISTERED AS {g774-8NameBinding 12};

vc4HopcTTPSource-sdhNEBeh BEHAVIOUR

DEFINED AS

"The subordinate managed objects are instantiated when the radio protection switching function is present. Instances of this object may also be instantiated when other types of tandem connection protections in multiplex section layer are present.";

6.6.9 au4HopcCTPSink

au4HopcCTPSink-augSink NAME BINDING

SUBORDINATE OBJECT CLASS au4HopcCTPSink AND SUBCLASSES;

NAMED BY SUPERIOR OBJECT CLASS "Recommendation G.774:1996":augSink AND

SUBCLASSES:

WITH ATTRIBUTE "Recommendation G.774:1996": au4CTPId;

BEHAVIOUR au4HopcCTPSink-augSinkBeh;

REGISTERED AS {g774-8NameBinding 13};

$au 4 Hopc CTP Sink-aug Sink Beh \ BEHAVIOUR$

DEFINED AS

"The subordinate managed objects are instantiated when the radio protection switching function is present. Instances of this object may also be instantiated when other types of tandem connection protections in multiplex section layer are present.";

6.6.10 au4HopcCTP Source

au4HopcCTPSource-augSource NAME BINDING

SUBORDINATE OBJECT CLASS au4HopcCTPSource AND SUBCLASSES;

NAMED BY SUPERIOR OBJECT CLASS "Recommendation G.774:1996":augSource AND SUBCLASSES;

WITH ATTRIBUTE "Recommendation G.774:1996": au4CTPId;

BEHAVIOUR au4HopcCTPSource-augSourceBeh;

REGISTERED AS {g774-8NameBinding 14};

$au 4 Hopc CTP Source-aug Source Beh\ BEHAVIOUR$

DEFINED AS

"The subordinate managed objects are instantiated when the radio protection switching function is present. Instances of this object may also be instantiated when other types of tandem connection protections in multiplex section layer are present.";

6.7 Supporting ASN.1

```
SDHRadioProtASN1 {itu-t(0) recommendation(0) g(7) g774(774) hyphen(127)
sdhRadioIM(8)\ informationModel(0)\ asn1Module(2)\ sdhRadioProtASN1(1)\}
DEFINITIONS IMPLICIT TAGS ::=
BEGIN
-- EXPORTS everything
IMPORTS
RelativeDistinguishedName
FROM
InformationFramework {joint-iso-ccitt ds(5) modules(1) informationFramework(1)}
ProtectionEntity,
ResourcePointer,
RequestSource,
InvokeExerciseArg
FROM SDHProtASN1 { itu-t(0) recommendation(0) g(7) g774(774) hyphen(127) sdhProt(03)
      informationModel(0) asn1Module(2) sdhmsp(0) };
-- supporting productions
Boolean ::= BOOLEAN
Integer ::= INTEGER
InvokeRadioExerciseArg ::= InvokeExerciseArg
InvokeRadioExerciseReply ::= SET OF SEQUENCE {
            exercisedPU
                                    RelativeDistinguishedName,
            exerciseResult
                                    SEQUENCE OF SingleExerciseResult
SingleExerciseResult ::= SEQUENCE {
            protectionUnit
                                    RelativeDistinguishedName,
            result
                                    Result }
Result ::= ENUMERATED { success (0), denied (1), failed (2) }
Privileged ::= CHOICE {
            noBridge
                              [0] NULL,
            privilegedUnit
                              [1] RelativeDistinguishedName
}
RadioProtectionStatusParameter ::= RPSSummaryStatus
SDHRadioResourcePointer ::= ResourcePointer (SIZE(1))
RPSSummarvStatus ::= SEOUENCE {
      statusOfRxProtectionSwitches
                                          StatusOfRxProtectionSwitches,
      channelStatus
                                          ChannelStatus
}
```

```
StatusOfRxProtectionSwitches ::= SET OF SEQUENCE {
      protectingSectionId RelativeDistinguishedName,
      protectingSectionStatus ProtectingSectionStatus
}
ProtectingSectionStatus ::= CHOICE {
      extraTraffic
                        [0]
      protectedUnit
                        [1]
                              RelativeDistinguishedName
}
ChannelStatus
                        SET OF SEQUENCE {
                  ::=
     protUnitId
                        RelativeDistinguishedName,
     protUnitStatus
                        ProtUnitStatus
}
ProtUnitStatus ::= SEQUENCE {
      channelASRequest
                              Channel ASR equest,
      radioSwitchStatus
                              RadioSwitchStatus
}
ChannelASRequest ::= ENUMERATED {noOne(0), waitToRestore(1), earlyWarning(2),
     lowBER(3), highBER(4), signalFail(5)}
RadioSwitchStatus ::= ENUMERATED { noRequest(0), manualSwitch(1), forcedSwitch(2),
     lockout(3), hwForcing(4) }
RadioProtectionStatus ::= SEQUENCE {
      protectionUnitStatus
                              [0] ProtUnitStatus,
      associatedChannel
                              [1] Associated Channel,
      requestSource
                              [2] RequestSource OPTIONAL
}
AssociatedChannel ::= CHOICE {
     itself
                  [0] NULL,
                  [1] RelativeDistinguishedName,
     fromPU
      toPU
                  [2] RelativeDistinguishedName
}
END
```

APPENDIX I

Figures

Naming and Inheritance are diagrammatically shown in Figures I.1 to I.8.

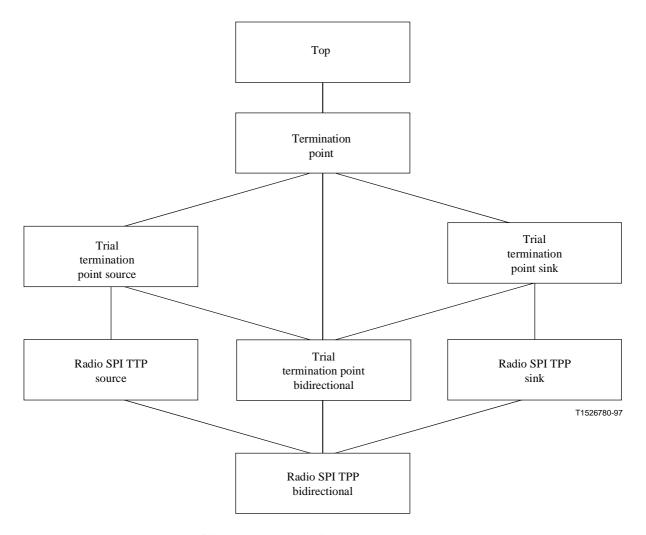


Figure I.1/G.774.8 – Radio fragment objects inheritance

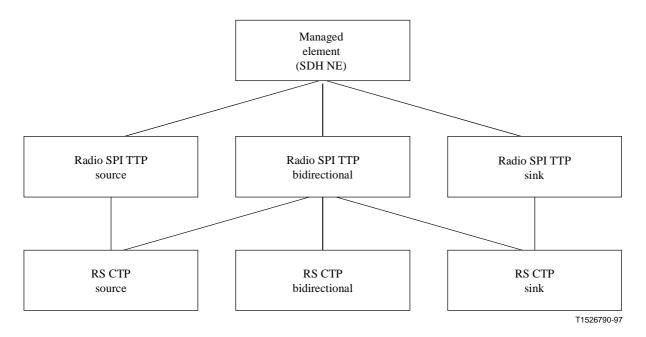
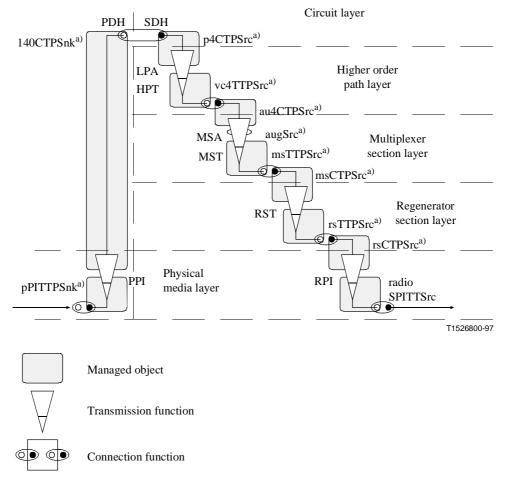


Figure I.2/G.774.8 – Radio fragment objects naming



a) Not defined in this Recommendation.

Figure I.3/G.774.8 – Example: 140 Mbit/s signals multiplexed to STM-1 signal

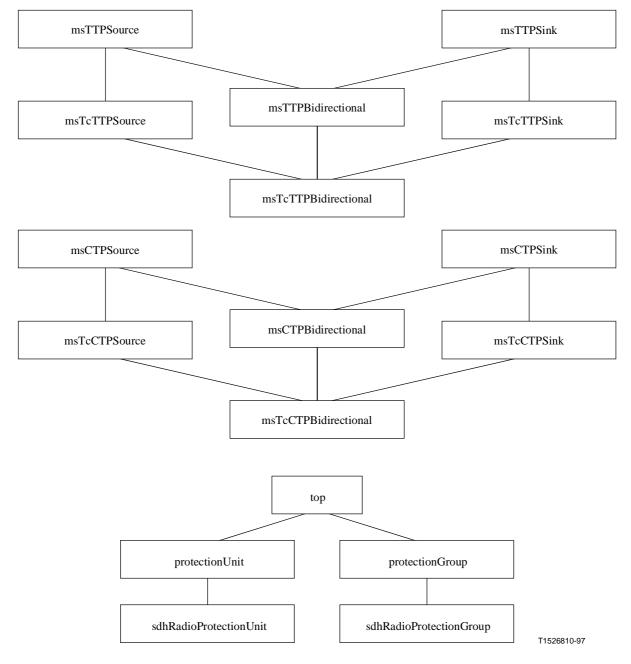


Figure I.4/G.774.8 – SDH radio protection inheritance diagram

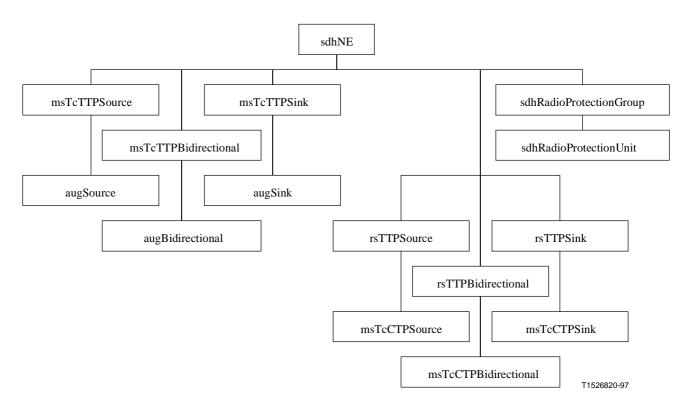


Figure I.5/G.774.8 – SDH radio protection naming diagram

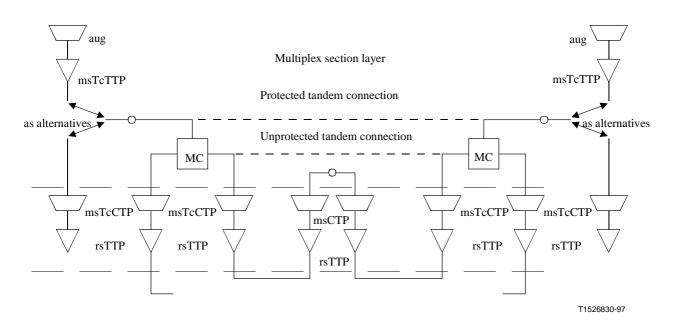
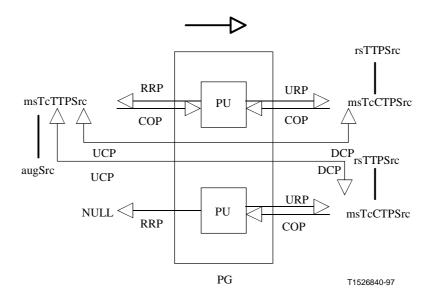


Figure I.6/G.774.8 – RPS applications for MS-tandem connection protection



SK Sink
Src Source
COP Cross connection
RRP Reliable Resource Pointer
PU Protection Unit
PG Protection Group
URP Unreliable resource pointer object pointer
UCP/DCP Up/Down stream Connectivity Pointer

Figure I.7/G.774.8 – Example: Radio section = multiplex section 1 + 1 protection – source side

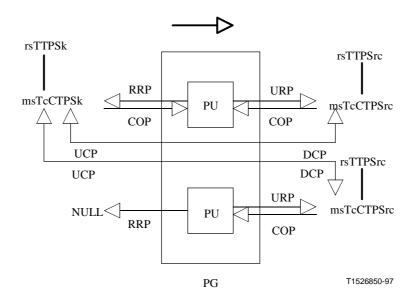


Figure I.8/G.774.8 – Example: Radio section = tandem connection of regenerator sections 1 + 1 protection – source side

ITU-T RECOMMENDATIONS SERIES

Series A	Organization of the work of the ITU-T
Series B	Means of expression: definitions, symbols, classification
Series C	General telecommunication statistics
Series D	General tariff principles
Series E	Overall network operation, telephone service, service operation and human factors
Series F	Non-telephone telecommunication services
Series G	Transmission systems and media, digital systems and networks
Series H	Audiovisual and multimedia systems
Series I	Integrated services digital network
Series J	Transmission of television, sound programme and other multimedia signals
Series K	Protection against interference
Series L	Construction, installation and protection of cables and other elements of outside plant
Series M	TMN and network maintenance: international transmission systems, telephone circuits telegraphy, facsimile and leased circuits
Series N	Maintenance: international sound programme and television transmission circuits
Series O	Specifications of measuring equipment
Series P	Telephone transmission quality, telephone installations, local line networks
Series Q	Switching and signalling
Series R	Telegraph transmission
Series S	Telegraph services terminal equipment
Series T	Terminals for telematic services
Series U	Telegraph switching
Series V	Data communication over the telephone network
Series X	Data networks and open system communication
Series Z	Programming languages