THE INTELLIGENT FUTURE OF DERMATOLOGY

LIZ ASAI – CEO 3DERM SYSTEMS, INC. +2 billion people live with dermatological conditions

On average there are **2.6 dermatologists** per 100,000 people

We're enabling access to care with automation.

Image



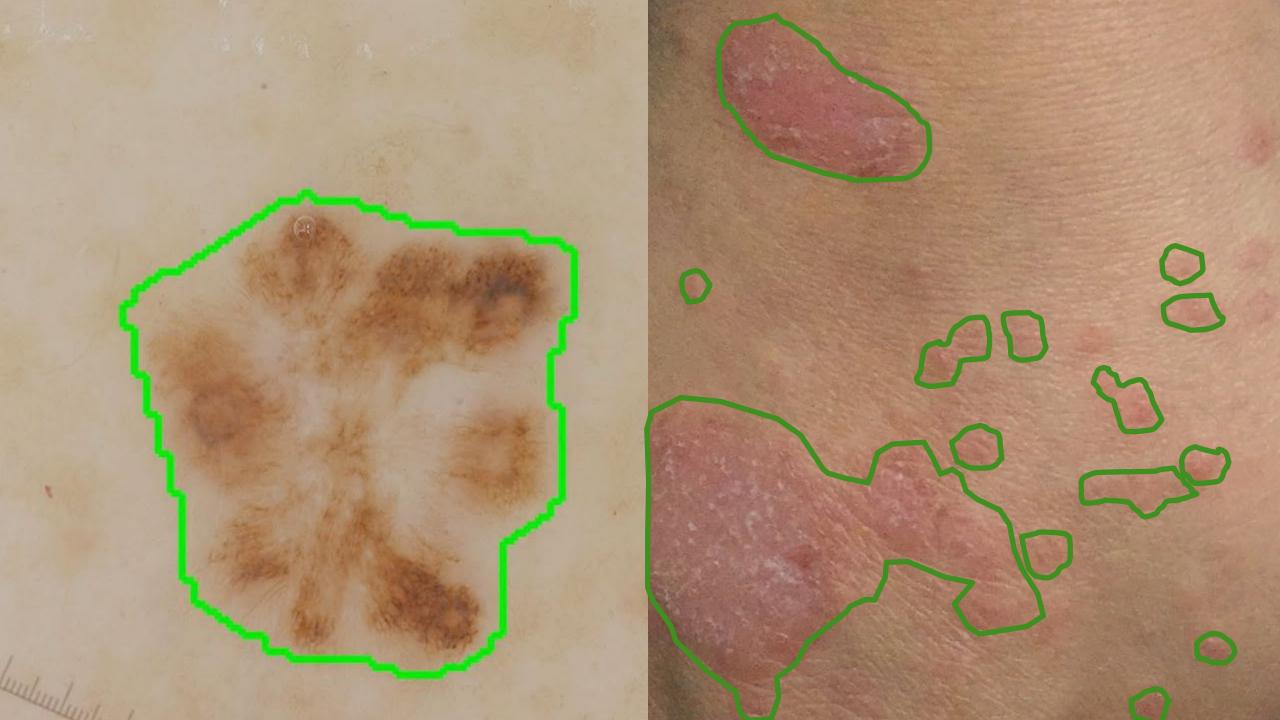
Answer



OVERVIEW OF 3DERM DERMATOLOGICAL AI PROGRAM



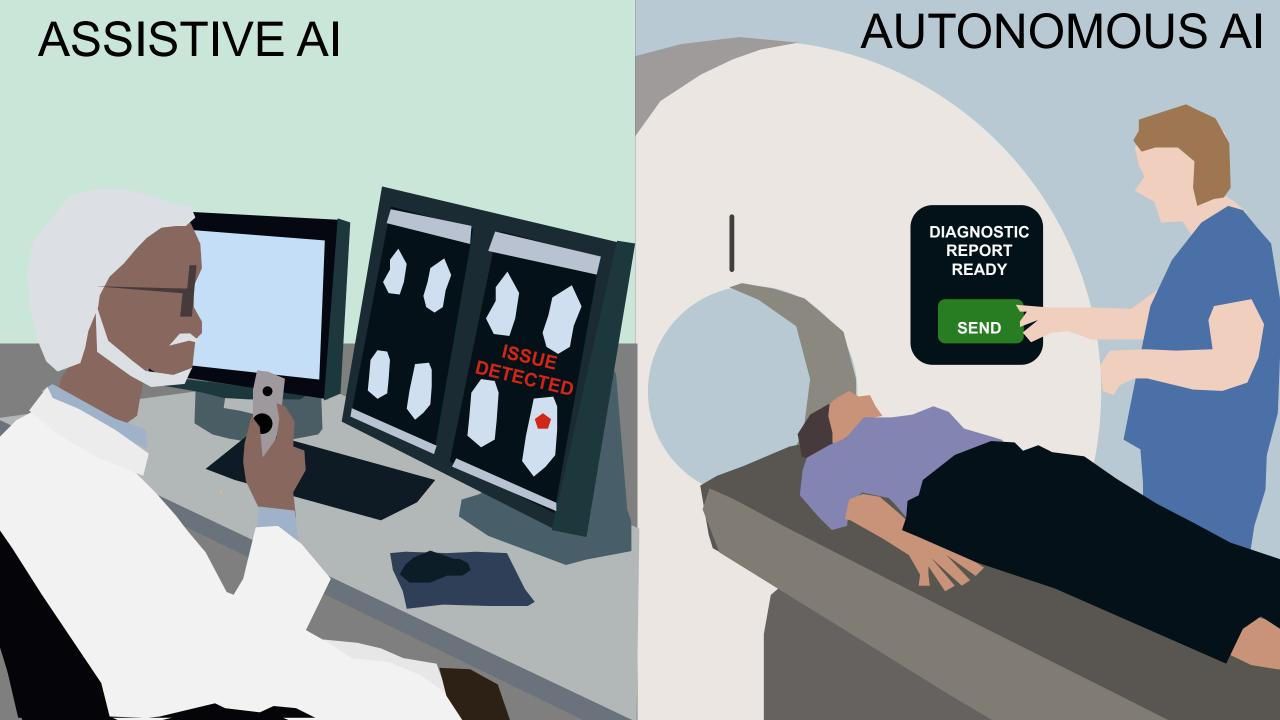


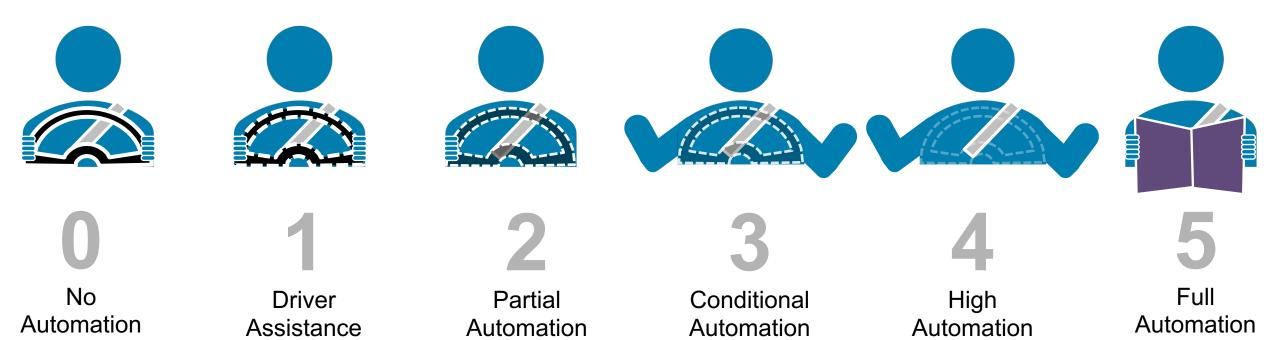


- √ Image Quality Threshold
- √ Hair Removal
- √ Segmented
- √ Hundreds of thousands of 300 x 300 images
- ✓ Algorithm determines features of interest
- ✓ Train on clinically valid features



ASSISTIVE VS. AUTONOMOUS AI





Human Monitors Driving Environment


AI Monitors Driving Environment











No Automation

Driver Assistance Partial Automation

Conditional Automation


High Automation

Full Automation


Human Monitors Driving Environment

AI Monitors Driving Environment

How Do WE Avoid This?

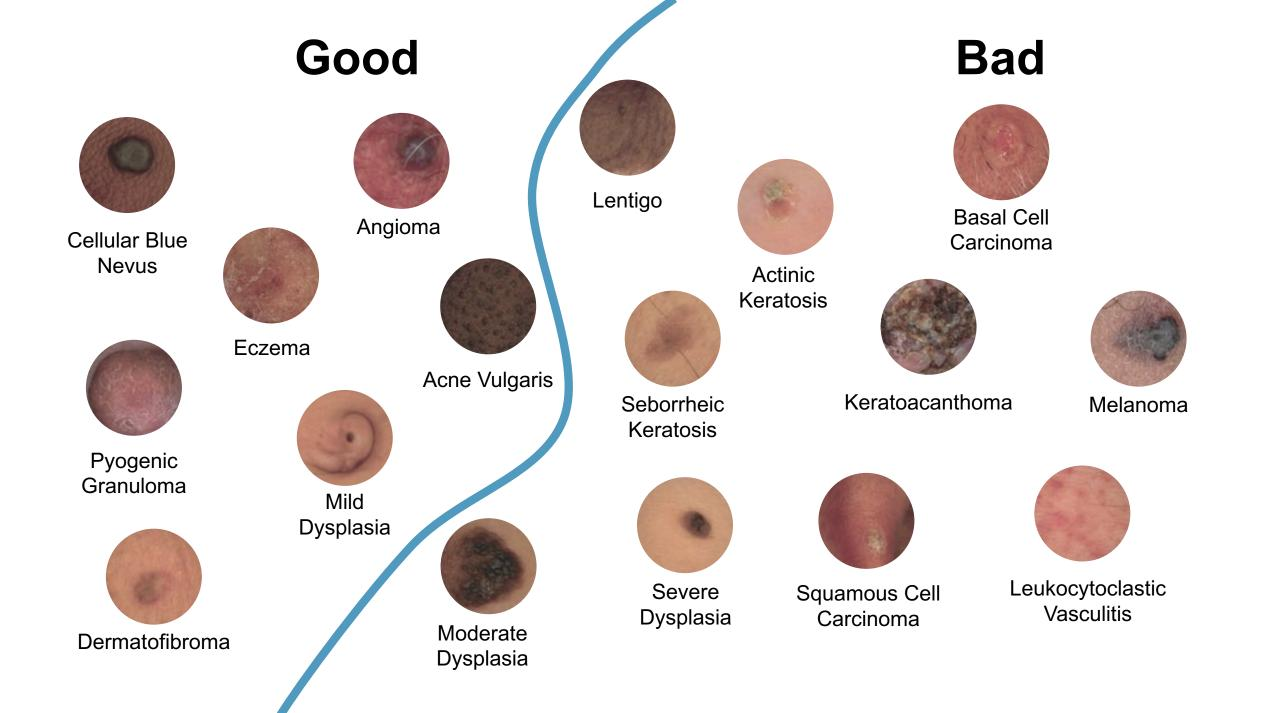


SENSITIVITY AND SPECIFICITY

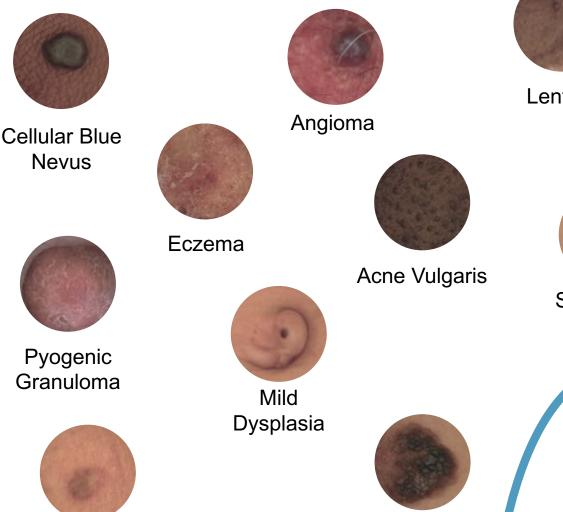


Good **Bad** Lentigo **Basal Cell** Angioma Cellular Blue Carcinoma Nevus **Actinic** Keratosis Eczema Acne Vulgaris Keratoacanthoma Seborrheic Melanoma Keratosis Pyogenic Granuloma Mild Dysplasia Leukocytoclastic Severe Squamous Cell Vasculitis Dysplasia Carcinoma Moderate Dermatofibroma

Dysplasia

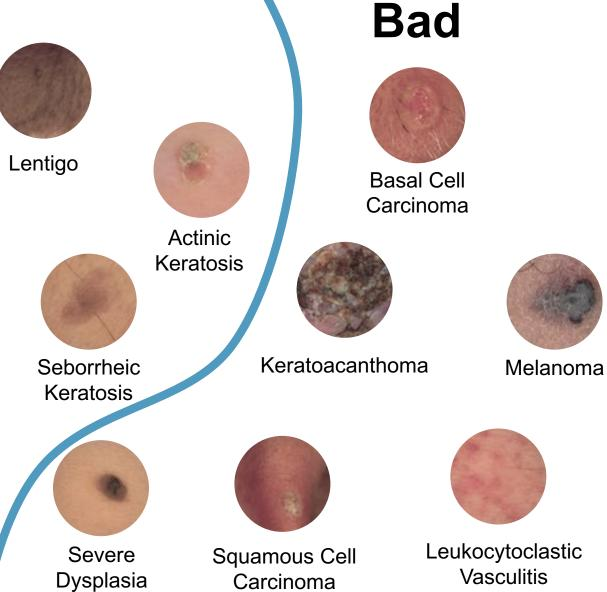


Good Angioma Cellular Blue Nevus

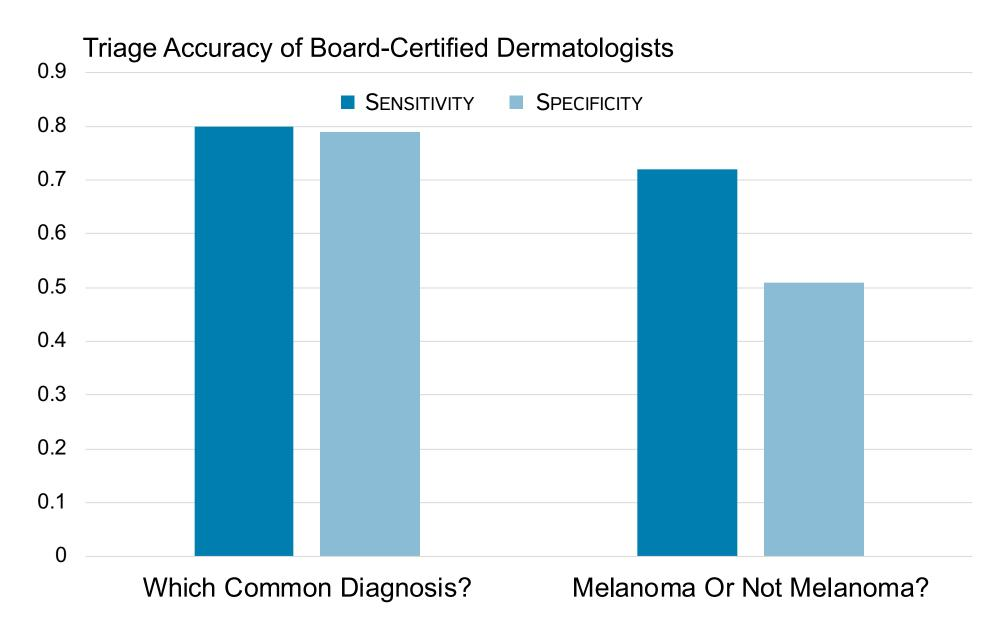


Dermatofibroma






What Accuracy is the Right Accuracy?



Using Systems in the Real World







Non-Specialist Users

Real-World Clinical Data

Inclusive Training
Data

Non-Specialist User

Textbook Quality



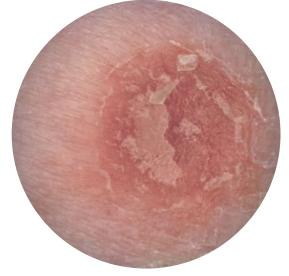
Source: (1) https://en.wikipedia.org/wiki/Melanoma; (2) Esteva et al. Dermatologist-level classification of skin cancer w/ deep neural networks. Nature 542, 115-118 (2017); (3) 3Derm

Different Visually Same Diagnosis

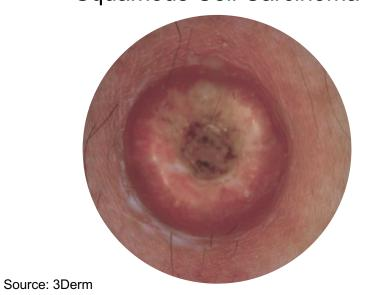
Same Visually
Different Diagnosis

Different Visually Based on Epidemiological Factors
Same Diagnosis

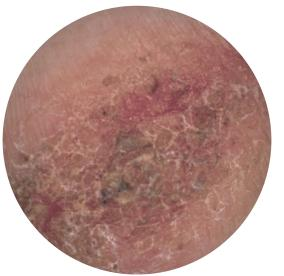
Squamous Cell Carcinoma



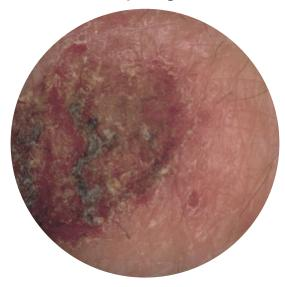
Squamous Cell Carcinoma



Nummular Dermatitis



Impetigo



T-Cell Lymphoma



T-Cell Lymphoma



HEALTH

AI-Driven Dermatology Could Leave Dark-Skinned Patients Behind

Machine learning has the potential to save thousands of people from skin cancer each year—while putting others at greater risk.

ANGELA LASHBROOK AUG 16, 2018

"If you don't teach the algorithm with a diverse set of images, then that algorithm won't work out in the public that is diverse,' says Adamson. "So there's risk, then, for people with skin of color to fall through the cracks."

FITZPATRICK SCALE VI

CONTROLLING FOR THE ENTIRE OPTICAL SYSTEM

JAMA Dermatology

Consensus Statement

May 2017

Proposed Technical Guidelines for the Acquisition of Clinical Images of Skin-Related Conditions

Anna Finnane, PhD^{1,2}; Clara Curiel-Lewandrowski, MD^{3,4}; Glen Wimberley, BDES¹; et al.

> Author Affiliations

JAMA Dermatol. 2017;153(5):453-457. doi:10.1001/jamadermatol.2016.6214

Standardized Images

Standardized Protocols



Overview



Macro images

Customized per condition type



Reducing shadows

Anatomic diagrams

Algorithms require tight constraints on input

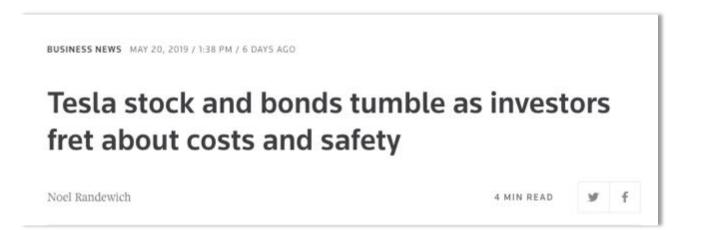


No Malignancy Detected



Malignancy Detected

FUTURE





THE WALL STREET JOURNAL.

W E P

Self-Driving Cars Encounter Political Roadblocks

New York City raises safety concerns, delaying GM tests; Pittsburgh tightens oversight of the vehicles

Los Angeles Times

AUTOS EUSINESS

The American public is still very afraid of self-driving cars, survey finds

By KEITH NAUGHTON | BLOOMBERG | MAR 15, 2019 | 1:55 PM

