

# Tools to be used in the context of the Plans Modification Procedure

- Article 4 -



#### Tools to be used



TerRaQ
TerRaNotices



GE06Calc

WISFAT

## **BRIFIC - Navigation Menu**

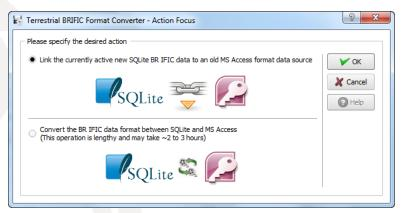


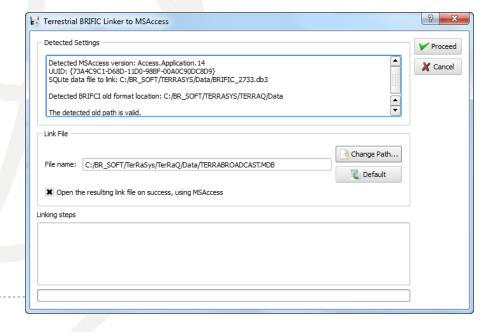
## Terrestrial BR IFIC Format Converter: TerRaQ "external Tools "menu item

In order to enable existing **GEO6Calc** (MS Access) to access the data in the BR IFIC database (SQLite), a format converter is also provided.

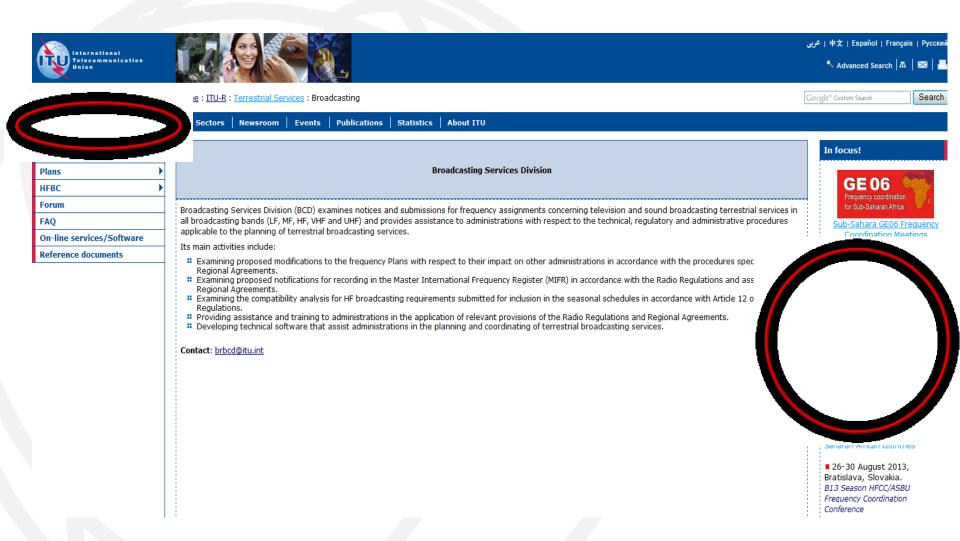
This application is able to provide a quick Microsoft Access "bridge" to access the data stored in SQLite format.

See "How to run GE06Calc with the new BRIFIC.docx"






## Access to the Portal <a href="http://www.itu.int/ITU-R/eBCD/eQry.aspx">http://www.itu.int/ITU-R/eBCD/eQry.aspx</a>




#### **eBCD**: Overview



## **Overview**





TIES users TES BCD authorization required

#### Tips:

- •Check yourTIESaccount@itu.int for eBCD 2.0 e-communications
- You can set Email Forwarding to your work account from here

#### "Online search on Plans and MIFR"

## eQry

Read-Only copy of BR
Database (Updated daily)

GE06 ST61 GE75 MIFR
GE89 RJ81 (FMTV)

GE84
GE06L

#### Search by:

Administration Geographic Area

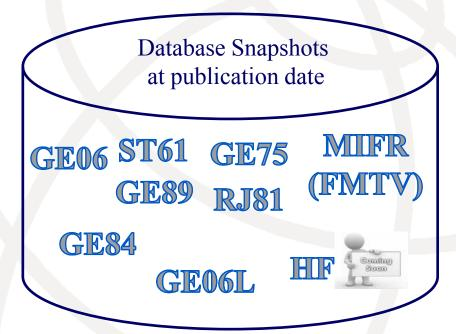
Frequency Date of Receipt

Administration BR Identification Unique Identifier Number

Status (Recorded/Published)

"Special Sections, the publication day!"

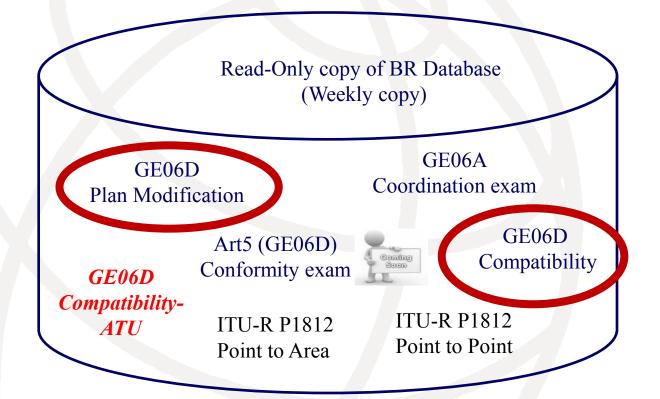
#### **ePub**



- Search by BR Ific
- Search by Administration
  - My notifications
  - •Notifications which affects me

## "On-demand test calculations"

#### **eTools**



"My own office @ ITU: opening ~24/7"

## myAdmin

## My Mail Box

Communication between the BR and the Member State:

Ex: Plan notices not yet published (for specific cases)

→GE06D notices under Conformity Review (30 days)

"My own office @ ITU: opening ~24/7"

## myAdmin

#### My Plan Statistics

My MIFR Statistics

Plan notices and assignments submitted by my Administration

Plan notices in coordination which affect my Administration

MIFR assignments and notices (part 1, 2, 2B, 3) submitted by my Administration "My own office @ ITU: opening ~24/7"

## myAdmin

### My Profile: services subscription

Send me an E-mail when new Special Sections containing my notifications or notifications affecting me are available on the web

830 subscribers

Send me an E-mail when Coordination/Objection for my notices enters the database

705 subscribers

#### **GE06** Calc

- PC-based application for unofficial examinations to the GE06 Digital Plan
- Web-based installation from:
  ITU-R->Terrestrial->Broadcasting->Software->GE06Calc

http://www.itu.int/ITUR/terrestrial/broadcast/software/ge06calc/

#### **GE06 Calc - Installation**

- Automatic updates (checking for updates is performed only if and when the application is started)
- Required: BRIFIC (Terrestrial) DVD applications and database

## **Important**

- GE06 Calc is intended to be an easy-to-use tool for administrations to unofficially examine the conformity of notices with respect to the GE06 Plan before sending them to the BR.
- To be able to benefit from GE06 Calc features, please **first install the BRIFIC** (Terrestrial) DVD applications and database on your PC. Examinations will be performed taking into account the GE06 Plan and MIFR data on the BRIFIC DVD.
- Please make sure that the notice files to be examined for conformity or compatibility analysis have been validated by software tools such as the TerRaNV, before opening such files in GE06 Calc.

#### **GE06 Calc - Features**

- > run conformity examination in case of conversion of an allotment into assignments.
- read the results file created through the use of the 'compatibility analysis tool' of the Web application eBCD. (coordination information/agreement taken into account)

## **GE06** Calc – Usage for conformity examination

- Open notice file and review the identified groups of notices
- 2. Select option for conformity examination (quick or complete)
- 3. Run conformity examination and analyse the findings

## Find a channel process

