

NO




Start Registering



Log in to Registration page

DLG logs in to PP-18
 Registration page with existing TIES/ ITU User

 Account



Submit Registration

- DLG Submits registration request
- DLG receives e-mail acknowledging submission



Receive Notification

 DFP receives e-mail notification regarding registration submission by delegate



Validate Registration Request


- DFP logs in to Focal Point page to view, and approve/reject registration request
- DFP can log in with TIES/ ITU User account
- If DFP has changed or has no user account, contact Registration Team



Receive Registration Confirmation/ Rejection

 Delegate receives e-mail confirming approval/rejection of registration request

Create your ITU User Account



Create ITU User Account

Create a new user account from

ITU User Management page.



Ensure a valid e-mail address is provided during user account creation



2 Validate User Account

Click on activation link received by e-mail
Once activated, user can already submit a registration

If you have any login issues, please contact Service Desk

Request TIES Access

(access to documents)



Request TIES Access Rights


Place request from ITUUser Management page.

Applicable only to ITU
members. Benefit: accessing
TIES protected
documentation / webpages



Validate TIES Access Request

- TFP receives e-mail
 notification regarding
 TIES access request
- TFP can approve/reject the request



Receive TIES Request Approval/ Rejection

 Delegate receives e-mail confirming approval/ rejection of TIES access request.

Key



Actions taken by Delegates (DLG)



Actions taken by Designated Focal Points (DFP)



Actions taken by TIES Focal Point (TFP)