RECOMMENDATION ITU-R F.1490*, **

GENERIC REQUIREMENTS FOR FIXED WIRELESS ACCESS SYSTEMS

(Questions ITU-R 140/9 and ITU-R 215/8)

(2000)

CONTENTS

Intro	duction			
Scop	e			
Refe	rences .			
ITU-	R Reco	ommendations		
ITU-	T Reco	mmendations		
Reco	mmend	dations		
1	Service requirements			
	1.1	Applications of FWA		
	1.2	Minimum bit rate for data services		
	1.3	ISDN compatibility		
2	FWA	system capabilities		
3	Types of FWA systems			
	3.1	Wireline equivalent/replacement system.		
	3.2	FMC system		
	3.3	Broadband system		
4	FWA system configurations			
	4.1	FWA supported from a mobile network		
	4.2	FWA supported from a PSTN access network		
5	Mobi	ility of FWA terminals		
5.1	FWA	supported from a mobile network		
5.2	FWA	supported from a PSTN access network		
6	FWA	call set-up procedures		
	6.1	FWA supported from a mobile network.		
		6.1.1 Transparent mode		
		6.1.2 Non-transparent mode		
		6.1.3 Mixed mode		
	6.2	FWA supported from a PSTN access network		
		6.2.1 Transparent mode		
		6.2.2 Non-transparent mode		
		6.2.3 Mixed mode		

^{*} This Recommendation was jointly developed by experts of Radiocommunication Study Groups 8 and 9, and future revisions should be undertaken jointly.

^{**} This Recommendation should be brought to the attention of Radiocommunication Study Group 8 (Working Party 8A).

			Page	
7	Network management			
	7.1	General	12	
	7.2	Radio connection performance monitoring	13	
	7.3	Fault management.	13	
	7.4	Other electrical parameters management	13	
	7.5	Configuration management	13	
	7.6	Security management.	13	
	7.7	Mobility management	13	
8	Other issues			
	8.1	Charging capabilities	14	
	8.2	Facsimile	14	
	8.3	Payphone	14	

Introduction

Today many technologies have been considered for fixed wireless access (FWA) applications, in particular, technologies from cellular platforms (including 1st and 2nd generation as well the emerging 3rd generation-IMT-2000) and specialized systems.

The application of FWA will benefit both developing and developed countries. Many countries are planning to deploy FWA systems for the primary delivery of telecommunication services. In this Recommendation, two different FWA platforms are considered - one based on a public mobile network and the other based on a PSTN network.

Scope

This Recommendation summarizes generic requirements needed to ensure that radio technologies can be applied to FWA applications.

This Recommendation may be useful for administrations and operators considering deployment of FWA systems. It is a partial reply to the Questions.

References to and extracts of material from existing ITU Recommendations are made where appropriate.

References

ITU-R Recommendations

Recommendation ITU-R F.757:	Basic system requirements and performance objectives for fixed wireless access					
	using mobile-derived technologies offering basic telephony services.					
Recommendation ITU-R F.1104:	Requirements for point-to-multipoint radio systems used in local grade portion of an ISDN connection.					
Recommendation ITU-R M.819:	International Mobile Telecommunications-2000 (IMT-2000) for developing countries.					
Recommendation ITU-R F.1400:	Performance and availability requirements and objectives for fixed wireless access to public switched telephone network.					
Recommendation ITU-R F.1399:	Vocabulary of terms for wireless access.					

ITU-T Recommendations

ITU-T Recommendation G.173: Transmission planning aspects of the speech service in digital public land mobile networks.

ITU-T Recommendation G.174:	Transmission perfo	rmance objectives	for terrestrial	digital v	wireless syste	ems using					
portable terminals to access the PSTN.											

ITU-T Recommendation G.175: Transmission planning for private/public network interconnection of voice traffic.

ITU-T Recommendation G.711: Pulse code modulation (PCM) of voice frequencies.

ITU-T Recommendation G.726: 40, 32, 24, 16 kbit/s adaptive differential pulse code modulation (ADPCM).

ITU-T Recommendation G.728: Coding of speech at 16 kbit/s using low delay-code excited linear prediction.

ITU-T Recommendation I.430: Basic user-network interface - Layer 1 specification.

ITU-T Recommendation G.965: V-interfaces at the digital local exchange (LE) - V5.2 interface (based on

2048 kbit/s) for the support of access network (AN).

Recommendations

The ITU Radiocommunication Assembly recommends that the following requirements for FWA systems should be met.

1 Service requirements

Identified telephony-based requirements for FWA:

- FWA subscribers can have wireline (i.e. PSTN-like) numbers.
- FWA subscribers can have local area dialling capability (dial tone, etc.) similar to that of fixed PSTN subscribers.
- FWA subscribers' tariffing structure can be selected by the operator. Wireline-like (PSTN-like) tariffing scheme can
 be used if required.
- In order to achieve faster call set-up times, transparent mode is needed as an alternative option in FWA based on mobile network solution (see § 4).
- Fixed station (FS) terminal remote management (see § 5).
- Payphone support (see § 6).
- Group 3 facsimile support (see § 6).
- Charging capabilities (see § 6).
- Performance monitoring (see § 5).
- Power and lightning protection.
- Optional display for FWA terminal (in order to get use of supplementary services).
- Performance and availability objectives and requirements must meet those established in Recommendation ITU-R F.1400.

1.1 Applications of FWA

Likely applications or services for data rates higher than 64 kbit/s (based on report of survey responses for FWA), for those systems that are able to support these data rates:

- Internet access.
- Multimedia and interactive applications such as telemedicine and tele-education.
- Intranet.
- Videoconference.
- Videophone for banking, tourist agencies, etc.
- ISDN.

- File transfer.
- Leased lines.
- Banking.
- Tourist agencies.
- Remote host access.
- MPEG video.
- Ethernet.
- Wireless local area network (LAN).
- Broadband service delivery to homes and business.
- Wireless broadband for trunk configurations for personal communications systems (PCS) in backhaul links, metropolitan area networks (MANs), and synchronous digital hierarchy (SDH) rings, including mobile infrastructure.
- Private automatic branch exchange (PABX) (virtual, e.g. wireless Centrex).

1.2 Minimum bit rate for data services

The majority of requirements in most cases indicated a minimum bit rate of 9.6 kbit/s at present. However, future requirement for the data services will be equivalent to those for IMT-2000 in mobile environment (144 kbit/s).

1.3 ISDN compatibility

Required in most cases.

2 FWA system capabilities

FWA applications could have the following capabilities:

- a) to rapidly deploy a fixed wireless technology to provide voice services in large segments of the market that do not have any telecommunication service;
- b) to meet a pent-up demand for high-end, broadband services, both in the business and residential markets;
- c) as a rural type, to achieve one of major goals in a country for the improvement of telephone density in rural areas;
- d) to provide the availability of desired added features besides local telephone service features for the customers;
- e) to provide the fixed wireless capabilities for service providers, for example; in order to deploy a wireless competitive local exchange carrier in competition with the incumbent local exchange carrier;
- f) to provide a second or third telephone for customers due to increased uses of fax machines, modems, and Internet access;
- g) to provide wireless Centrex and private branch exchange for business customers having a traffic requirement at the primary rate and above and searching for low cost alternatives;
- h) as an urban type, to provide as multimedia-compatible wireless access network in place of wired networks in the development of new commercial, industrial and residential areas on spot basis in urban area.

3 Types of FWA systems

FWA systems may be broadly categorized as three types, each addressing a different market:

Wireline equivalent/replacement system applies where wireline services and equipment must be supported to the
full extent: either due to the type of equipment to be supported or due to the expectations of the user. Capable of
delivering toll quality speech and performance equivalent to wired access service.

- Fixed mobile convergence (FMC) system applies where the prime requirement is reduced cost and ease of
 installation, and the requirements for equipment support or customer service expectation are different than full
 wireline support.
- Broadband system applies where greater traffic throughput is required, such as business and interactive applications.

Because of these different target markets, FWA systems will have different service requirements. These three markets can be distinguished by some of their basic services as follows:

3.1 Wireline equivalent/replacement system

- a) Minimum capability to support fax and modem service with support for higher data rates desired.
- b) Optional support for ISDN.
- c) No mobility between the network and the subscriber premises network interface device.
- d) End user terminals may be mobile (e.g. cordless phone).

3.2 FMC system

- a) Capable of supporting wireline like service.
- b) Capable of delivering performance equivalent to cellular voice quality.
- c) Capable of delivering fallback rate support for modem and fax service.
- d) Optional limited mobility support.
- e) Extension of existing cellular standards which may provide a higher level of wireline transparency.

3.3 Broadband system

- a) Capable of supporting greater speeds than wireline equivalent/replacement system.
- b) Fixed network and users supported.

4 FWA system configurations

Due to the different needs in different environments two separate FWA network level solutions are needed. Those two systems are named here as FWA supported from a mobile network and FWA supported from a PSTN access network. It is believed that both network level solutions are needed in order to satisfy the needs of different operators and end-users.

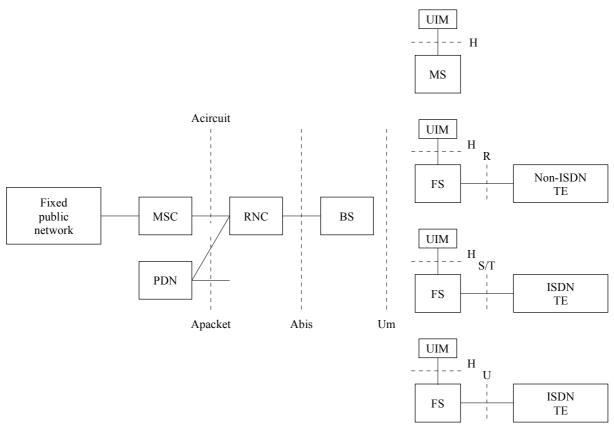
4.1 FWA supported from a mobile network

The FWA supported from a mobile network could be based on the standard mobile network and mobile services switching centre (MSC). This solution basically comprises of the following network elements: MSC, radio network controller (RNC), base station (BS), fixed cellular subscriber units, known as FWA terminals and terminal equipment (TE). In this application handover between cells is not supported. From the system point of view, interfaces to the enduser terminals (e.g. telephone, facsimile machine, personal computer, etc.) and network management system are included. In this system solution, the MSC operates as a service node (SN). Figure 1 shows a reference model for this solution.

As can be seen from Fig. 1, the FWA system includes a possibility to provide services to both fixed and mobile users. This is an important requirement as already pointed out in Recommendation ITU-R M.819.

FIGURE 1

A reference model of the FWA supported from a mobile network



MS: mobile station PDN: packet data node UIM: user identity module

Reference points in Fig. 1

Abis: reference point between the RNC and the BS

Acircuit: reference point for circuit switched traffic between the RNC and the MSC Apacket: reference point for packet data traffic between the RNC and the PDN

H: reference point between the MS and the UIM

R: non-ISDN terminal reference point. 2-wire interface is one example of such interface S/T: standard ISDN reference point. For example ITU-T Recommendation I.430 or according

to some other ISDN interface standard ISDN reference point

U: standard ISDN reference point
Um: reference point between the FS (or MS) and the BS

1490-01

Open standard interfaces are used in both network interface and the customer interfaces. This enables, on one hand, switch vendors easily to build independent switching and radio networks and on the other hand, end-users to use standard equipment like telephone sets, fax machines, personal computers etc.

This solution meets, especially, the needs of mobile operators seeking for FWA subscribers and also to greenfield operators who start their operations with FWA and later seek to enhance their service offerings to mobile users.

The following additions may need to be made to an ordinary mobile system in order to create FWA supported from a mobile network. These additions are:

- FWA subscribers should have wireline (i.e. PSTN-like) numbers.
- FWA subscribers should have local area dialling capability (dial tone, etc.) similar to that of a fixed PSTN subscriber.
- FWA subscribers typically have some form of mobility restriction. The operator can define the mobility (service area) for each subscriber individually. These subscribers can then only get telephone service inside his/her FWA service area.
- FWA subscribers' tariffing structure can be selected by the operator. Wireline-like (PSTN-like) tariffing scheme can be used if required.
- In order to achieve faster call set-up times, transparent mode may be needed as an alternative option in FWA based on mobile system solution.
- FS terminal remote management.

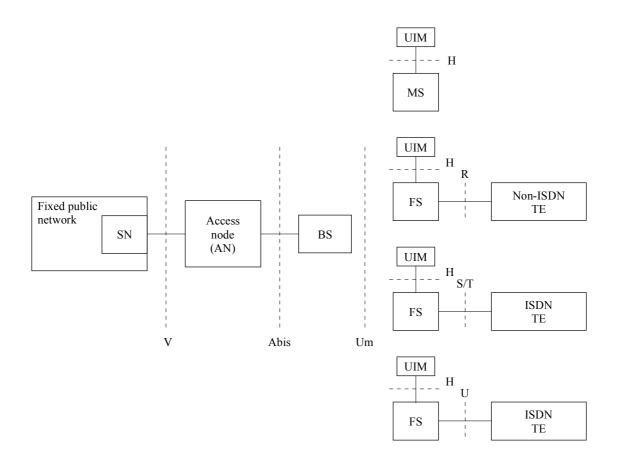
4.2 FWA supported from a PSTN access network

The FWA supported from a PSTN access network comprises of the FWA access node, the standard BS, FWA stations and standard TE. From the system point of view, the interfaces towards the SN, TE (e.g. telephone, facsimile machine, personal computer, etc.) and network management system are offered. Figure 2 shows a reference model for FWA supported from a PSTN access network solution. As can be seen from Fig. 2, the FWA system includes a possibility to provide services to both fixed and mobile users. This is an important requirement as already pointed out in Recommendation ITU-R M.819.

Open and standard interfaces are used in both network interface and the customer interfaces. This enables, on one hand, switch vendors easily to build independent access networks and on the other hand, end-users to use standard equipment like telephone sets, fax machines, personal computers, etc.

This solution is offered to those operators who need to connect the FWA system directly to the service node (i.e. local exchange). The specific signalling schemes vary from country to country and are standardized by respective PTTs or government regulatory bodies. Thus the signalling in FWA supported from a PSTN access network has to be adapted according to the national fixed public network protocol mapping specifications.

FIGURE 2 A reference model of the FWA supported from a PSTN access network



Reference points in Fig. 2

Abis: reference point between the access node and the BS

reference point between the MS and the UIM H:

non-ISDN terminal reference point. 2-wire interface is one example of such interface R: S/T:

standard ISDN refence point. For example ITU-T Recommendation I.430 or according

to some other ISDN interface

standard ISDN reference point

Um: reference point between the FS (or MS) and the BS

reference point between AN and SN. For example standard V5

interface according to ITU-T Recommendation or 2-wire connections

1490-02

5 **Mobility of FWA terminals**

In order to fulfil different operators' needs, a possibility to use different FWA terminals (fixed and mobile) may offer the option of limited mobility. In addition to this different degrees of mobility for terminals are needed. Each operator can choose the best suitable terminal configuration (no mobility, restricted mobility, etc.) for operator's FWA system.

5.1 FWA supported from a mobile network

- Optimized for residential use (for example one per household);
- operator should be able to allow limited portability according to operators license agreement;
- operator should be able to restrict portability with the accuracy which is available in the mobile system.

5.2 FWA supported from a PSTN access network

- Optimized for residential use inside access network area;
- operator should be able to allow limited portability according to operators license agreement;
- operator should be able to restrict portability with the accuracy which is available in the mobile system.

6 **FWA** call set-up procedures

In order to satisfy the needs of different customers (operators and end-users) there needs to be two different call set-up procedure modes for both FWA systems: the transparent mode and the non-transparent mode.

Transparent mode offers shorter call set-up delays and ensures the user that the speech path is already connected before dialling. Because dial tone comes from a service node (MSC or SN), it takes longer time to get dial tone. Non-transparent call set-up mode has longer call set-up times and a drawback that it is not ensured that the speech path is already connected before dialling. However, in non-transparent mode it is faster to get dial tone because it comes from the FWA terminal.

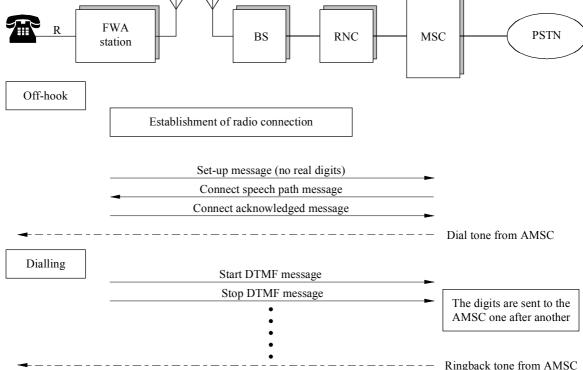
6.1 FWA supported from a mobile network

6.1.1 Transparent mode

In the transparent mode the transmission path is established between the FS and MSC by off-hook ensuring the user that the speech path is already connected before dialling. Figure 3 shows basic principles for transparent mode in FWA supported from a mobile network.

FIGURE 3

Basic principles for transparent mode in FWA supported from a mobile network FWA BS **RNC** MSC station



AMSC: anchor mobile switching centre DTMF: dual tone multi-frequency R: see Fig. 1 reference point

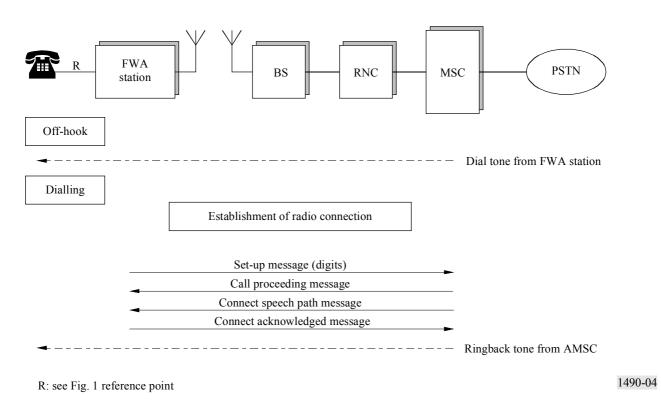
1490-03

6.1.2 Non-transparent mode

Figure 4 shows basic principles for non-transparent mode in FWA supported from a mobile network.

FIGURE 4

Basic principles for non-transparent mode in FWA supported from a mobile network



6.1.3 Mixed mode

A mixed mode can also be used so that when off-hook occurs, the subscriber receives dial tone and digit collect proceeds (just like non-transparent mode) and simultaneously a radio connection is established (just like transparent mode). Once all the digits are collected, then the radio connection can be used.

6.2 FWA supported from a PSTN access network

6.2.1 Transparent mode

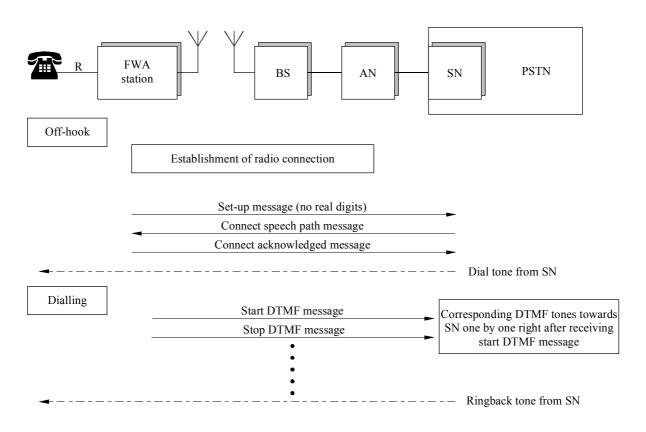
In the transparent mode the transmission path is established between the FS and SN by off-hook ensuring the user that the speech path is already connected before dialling. Figure 5 shows basic principles for transparent mode in FWA supported from a PSTN access network.

6.2.2 Non-transparent mode

Figure 6 shows basic principles for non-transparent mode in FWA supported from a PSTN access network.

FIGURE 5

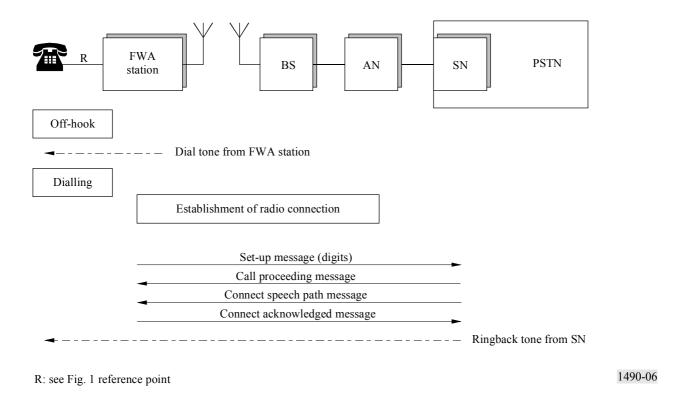
Basic principles for transparent mode in FWA supported from a PSTN access network



R: see Fig. 1 reference point

1490-05

 $\label{eq:FIGURE 6} FIGURE~6$ Basic principles for non-transparent mode in FWA supported from a PSTN access network



6.2.3 Mixed mode

A mixed mode can also be used so that when off-hook occurs, the subscriber receives dial tone and digit collect proceeds (just like non-transparent mode) and simultaneously a radio connection is established (just like transparent mode). Once all the digits are collected, then the radio connection can be used.

7 Network management

7.1 General

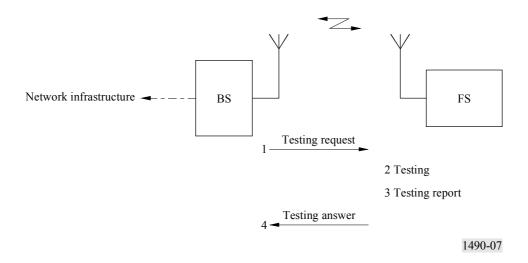
Network management of FWA network elements (e.g. alarms of faulty BS) may be handled either as for the mobile service system or as for the fixed service network. In addition to mobile system network management, the FWA system should support FS management including: remote testing, configuration of the subscriber FS, subscriber tests (terminal interface test, access link test, etc.) and software downloading (software downloading should be done in similar methods as in mobile system) to the subscriber wireless unit.

Network management of FS is carried mainly by access node related functions/elements in the FWA based on access system and by MSC related functions/elements in the FWA based on mobile service system and includes elements up to fixed service station.

In the case of mobile network, control and maintenance of a FWA terminal could be implemented by using the mobile system's short message service (SMS) or related slow bit rate media, as a carrier. Figure 7 shows basic (high level) principles of control and maintenance.

FIGURE 7

Example of control and maintenance function



7.2 Radio connection performance monitoring

There should be a possibility to measure and monitor the following parameters: signal levels, BER, power levels, etc. It is important that these parameters can be monitored, because the terminal can be mounted to the wall for a long time and thus there can some unexpected changes in the environment over the years (for example new buildings in the neighbourhood, etc.).

7.3 Fault management

Because the operation of the FWA FS must be ensured in all conditions, there is need to use some kind of testing procedures to get constant reports concerning faulty FS. One example way to test the FS is to make a special test call from BS to FS to which the FS needs to answer with a predetermined message without alerting the subscriber. Such tests can be executed whenever necessary (for example during low traffic time like at night time) or the test can depend on the traffic load.

7.4 Other electrical parameters management

There needs to be some form of testing procedure in order to monitor the electrical parameters of the FS: loop status, operation voltages and loop current of 2-wire interface and the charge level of the battery backup unit (if the battery backup unit is installed).

7.5 Configuration management

There should be a possibility to make some configurations over the air: feature status query, activation of new features, deactivation of new features, download an enhanced software load to the FS, etc.

7.6 Security management

Some form of security management should be supported by the system in order to detect and prevent misuses of the FSs.

7.7 Mobility management

Some form of flexible mobility management should be supported by the system if any mobile terminals are envisaged or to maintain reliable BS-FS transmission using macro diversity. Note some simple FS may not be capable of generating mobility messages, but should as a minimum respond with a function not supported message to any mobility management query.

8 Other issues

8.1 Charging capabilities

The FWA system should have sufficient charging (billing) flexibility to adapt to different charging schemes and be capable of being configured for special conditions where mobility between cells, or even within a cell, is not required. The main requirement for FWA is for fixed service but also restricted mobility within a cell and between cells should be considered.

8.2 Facsimile

Analogue Group 3 facsimile should be supported by the system. One possible implementation is the use of PCM codec for Group 3 facsimile in order to reduce processing delay problems and unnecessary protocol conversions. Note that a 64 kbit/s PCM bearer may be undesirable for FWA, even if available due to the inefficient use of resources.

8.3 Payphone

FWA system should support functions of different kind of payphones (coin phones, credit phones, etc.). Tariffing for the payphones is based on the Advice of Charge information supported by the system.

In the case of existing coin phones, after FS has received tariff frame (advice of charge message), it generates requested amount of pulses to payphone interface.