Countries who responded to the Tariff Policies Survey in 2009

Country	Region	Income Level	Operators	Administrative Authorities
Algeria	Arab States	Middle		1
Argentina	The Americas	Middle		1
Armenia	CIS	Middle		1
Austria	Europe	High		1
Azerbaijan	CIS	Middle		1
Benin	Africa	Low		1
Bosnia and Herzegovina	Europe	Middle		1
Botswana	Africa	Middle		1
Brazil	The Americas	Middle		1
Bulgaria	Europe	Middle		1
Burkina Faso	Africa	Low		1
Burundi	Africa	Low		1
Colombia	The Americas	Middle		1
Comoros	Arab States	Low		1
Congo (Dem. Rep.)	Africa	Low		1
Costa Rica	The Americas	Middle		1
Côte d'Ivoire	Africa	Low		1
Croatia	Europe	Middle		1
Cuba	The Americas	Middle		1
Czech Republic	Europe	High		1
Djibouti	Arab States	Middle		1
Dominican Rep.	The Americas	Middle		1
Ecuador	The Americas	Middle		1
El Salvador	The Americas	Middle		1
Equatorial Guinea	Africa	High		1
Gambia	Africa	Low		1
Germany	Europe	High		1
Ghana	Africa	Low		1
Guatemala	The Americas	Middle		1
Iceland	Europe	High		1
India	Asia & Pacific	Middle		1
Iraq	Arab States	Middle		1
Ireland	Europe	High		1
Jamaica	The Americas	Middle		1
Japan	Asia & Pacific	High		1
Kenya	Africa	Low		1
Lebanon	Arab States	Middle		1
Lesotho	Africa	Middle		1
Lithuania	Europe	Middle		1
Mali Malta	Africa	Low		1
	Europe	High		1
Mauritius Mexico	Africa	Middle		1 1
Moldova	The Americas	Middle Middle		
Morocco	CIS Arch States	Middle		1 1
Mozambique	Arab States	Low		1 1
Nepal	Africa			
	Asia & Pacific The Americas	Low Middle		1
Nicaragua	Africa	Low		1 1
Niger				1
Norway Oman	Europe Arab States	High High		1 1
Panama Panama	The Americas	Middle		1
Paraguay	The Americas	Middle		1 1
Peru	The Americas	Middle		1 1
Portugal	Europe	High		1 1
Qatar	Arab States	High		1 1
Senegal	Africa	Low		1
Serbia	Europe	Middle		1
Spain	Europe	High		1
St. Vincent and the Grenadines	The Americas	Middle		1
Swaziland	Africa	Middle		1 1
Switzerland	Europe	High		1
Tanzania	Africa	Low		1 1
Tonga	Asia & Pacific	Middle		1 1
Turkey	Europe	Middle		1 1
Uganda	Africa	Low		1 1
United Arab Emirates	Arab States	High		1 1
Uruguay	The Americas	Middle		1 1
Viet Nam	Asia & Pacific	Low		1 1
Zambia	Africa	Low		1 1
Zimbabwe	Africa	Low		1 1
			0	71
		Ļ		
		71		

Region		Total		
	High	Middle	Low	
Africa	1	4	16	21
The Americas	0	17	0	17
Arab States	3	5	1	9
Asia & Pacific	1	2	2	5
Europe	10	6	0	16
CIS	0	3	0	3
Total	15	37	19	71

Region		Total		
	Only 1 Operator	More than 1 Operator	Autorities	1
Africa	0	0	21	21
The Americas	0	0	17	17
Arab States	0	0	9	9
Asia & Pacific	0	0	5	5
Europe	0	0	16	16
CIS	0	0	3	3
Total	0	0	71	71

Tariff Policies Survey - Results for 2009

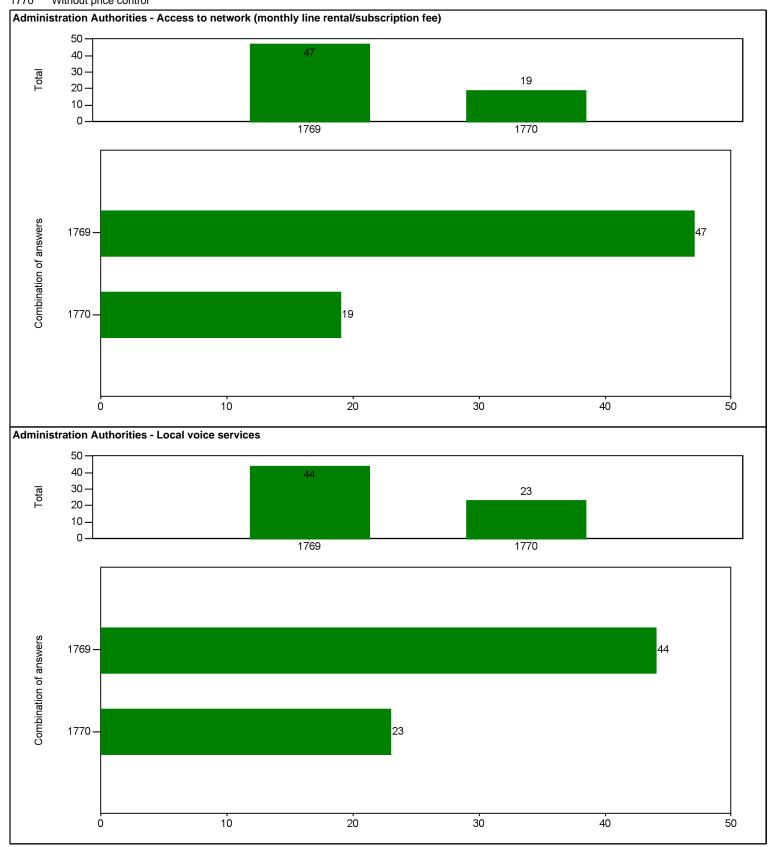
1. Contact information

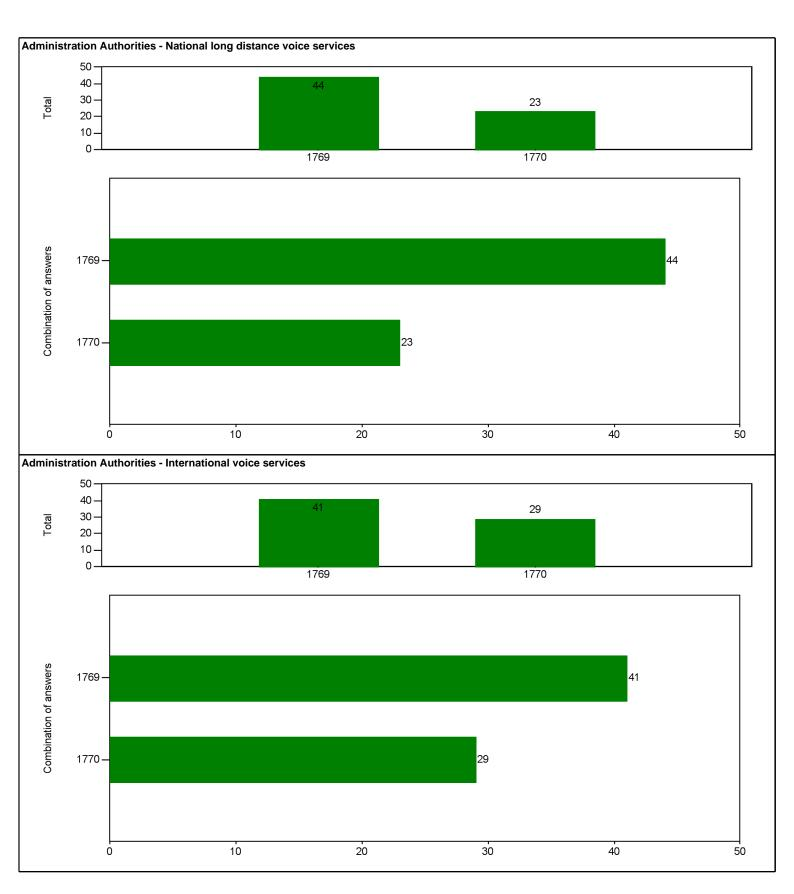
1.1. Is this the first time	you complete the ITU Questio	nnaire on Tariff Policies?
-----------------------------	------------------------------	----------------------------

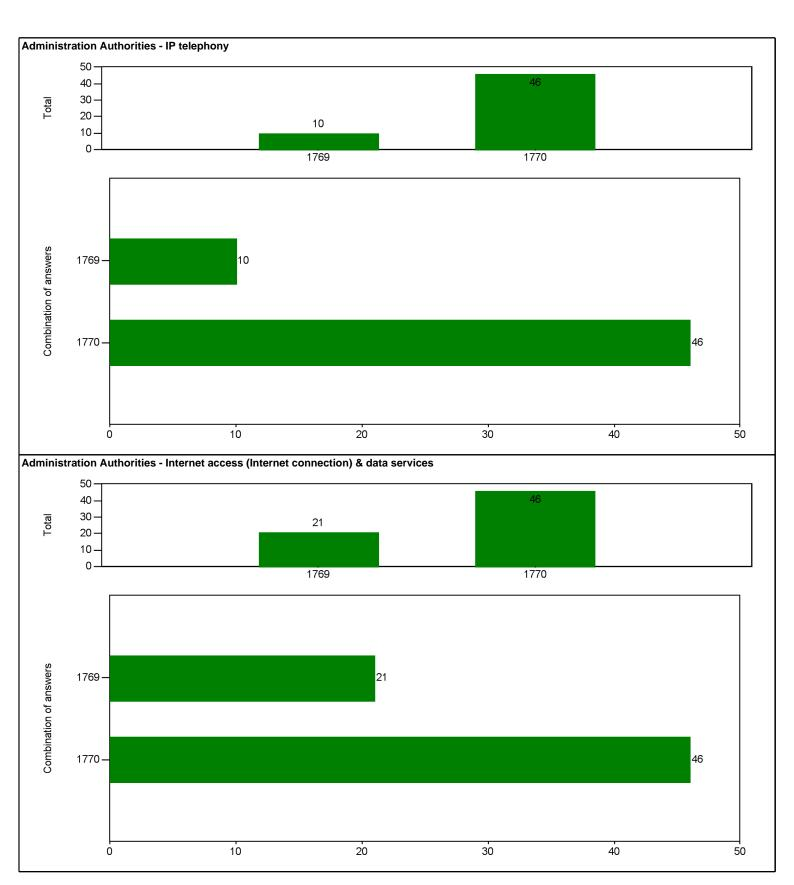
2.1. Retail telecommunication services

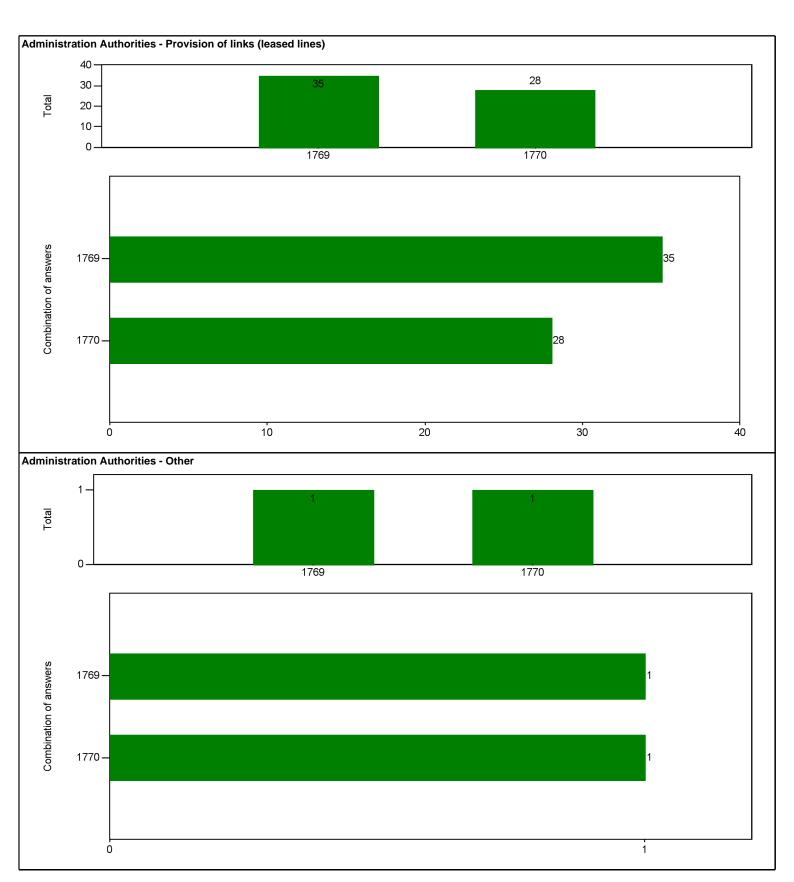
2.1.1. Fixed communications:

Multiple answers possible:







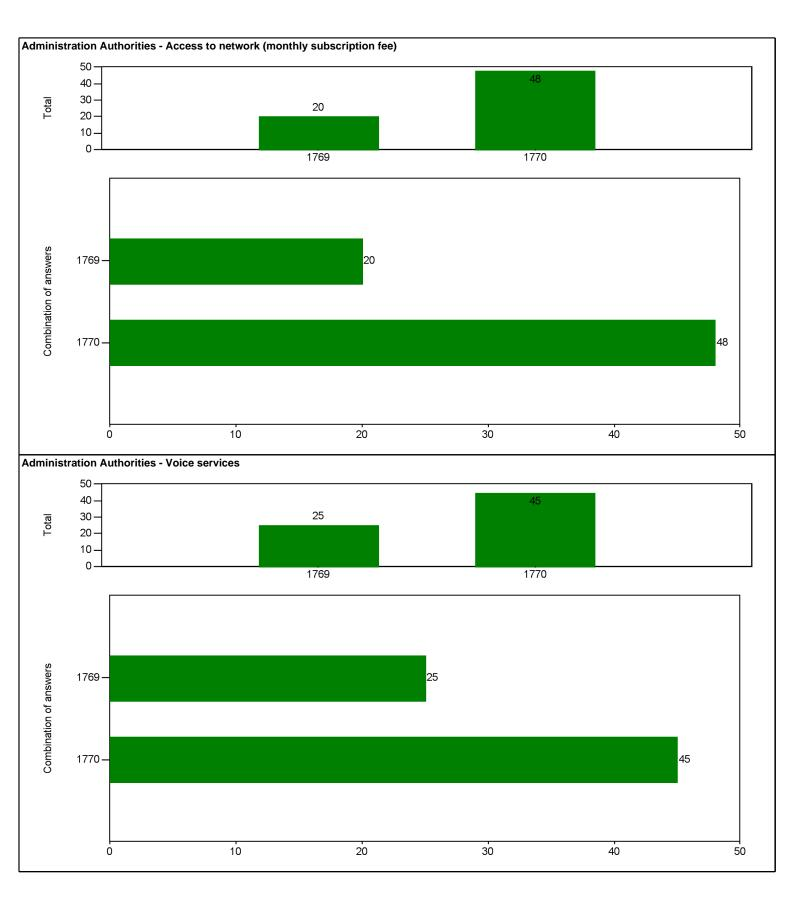


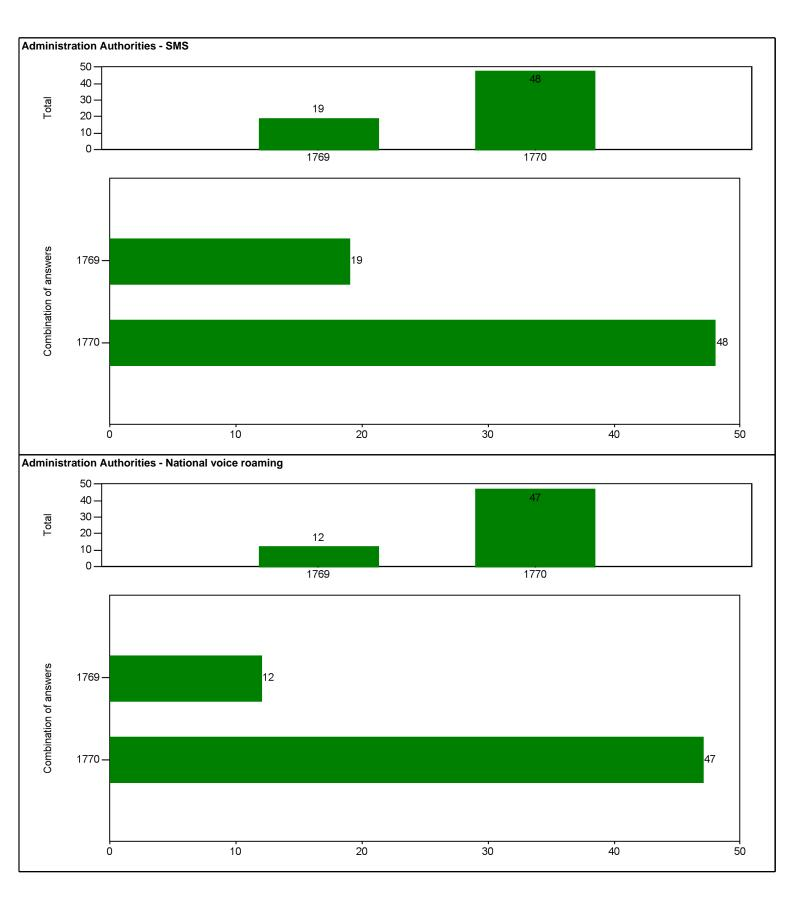
2.1.1.1. Note:

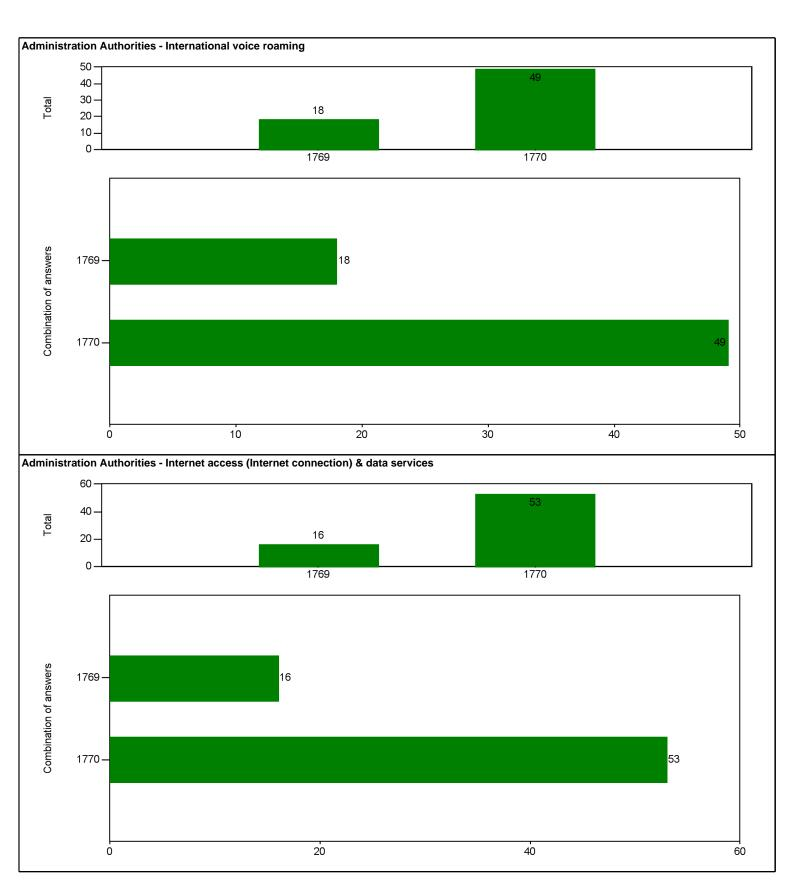
The answers to this question are text based.

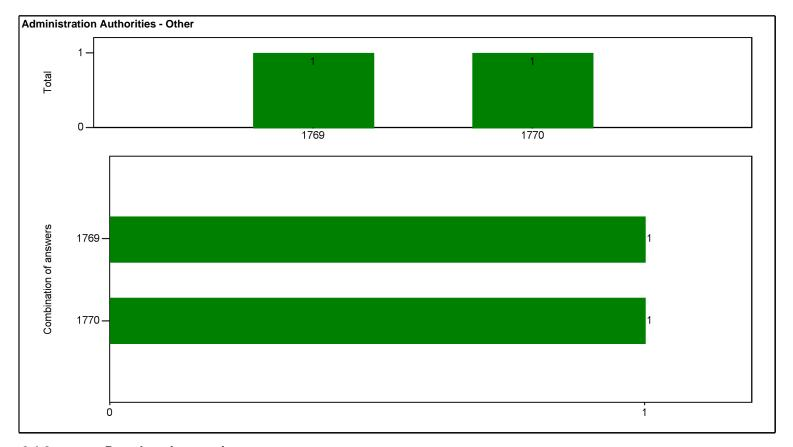
2.1.2. Mobile communications

Multiple answers possible:



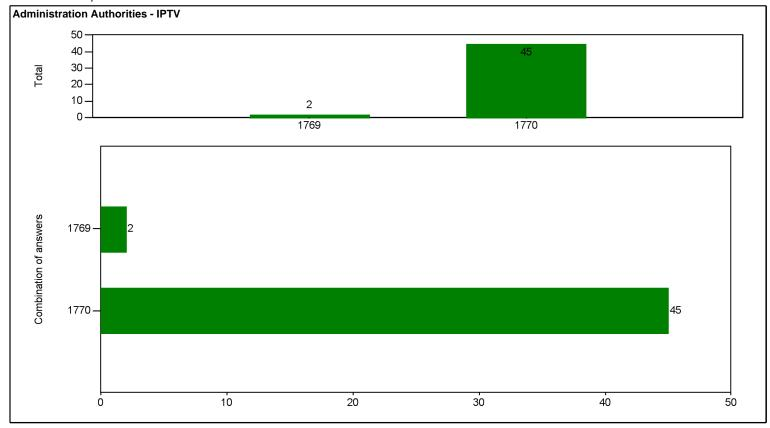


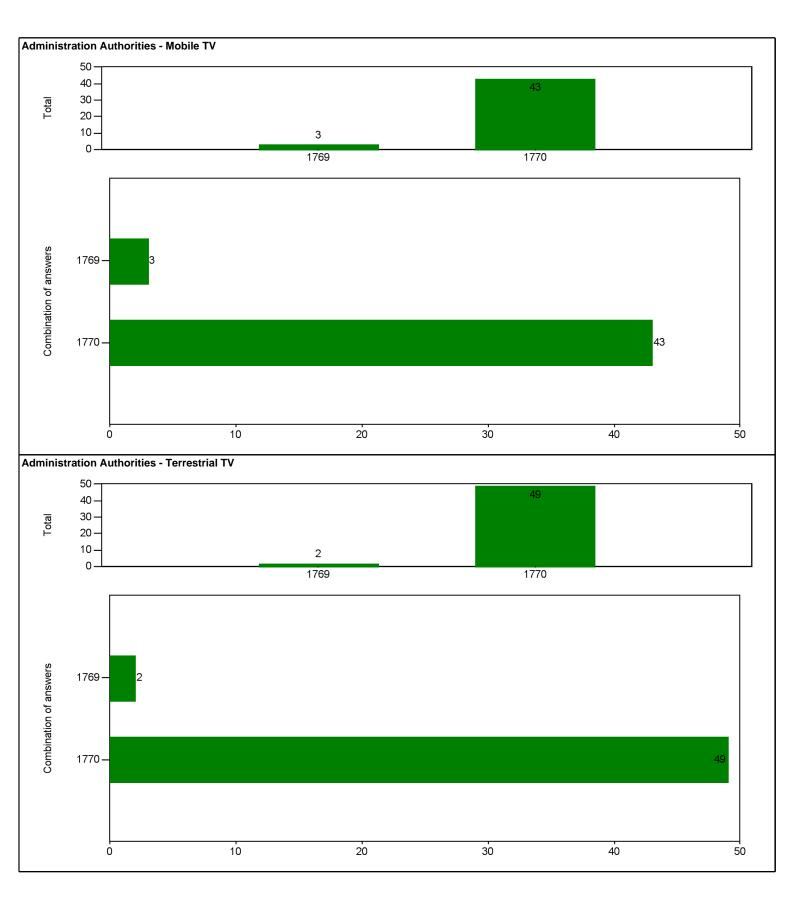


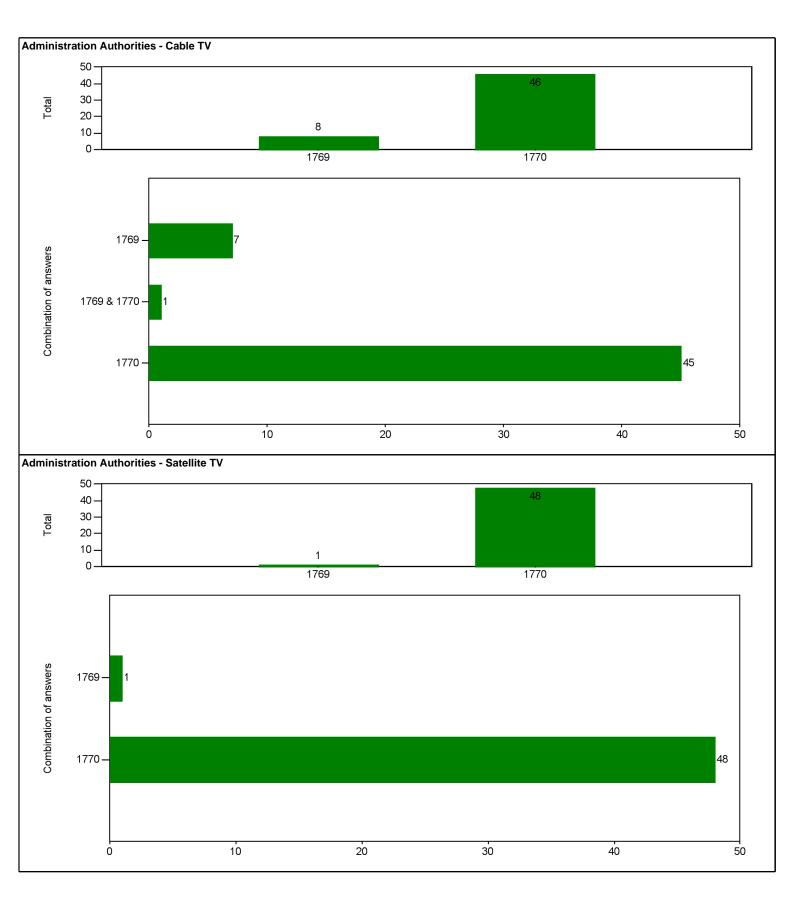



2.1.3. Broadcasting services

Multiple answers possible:







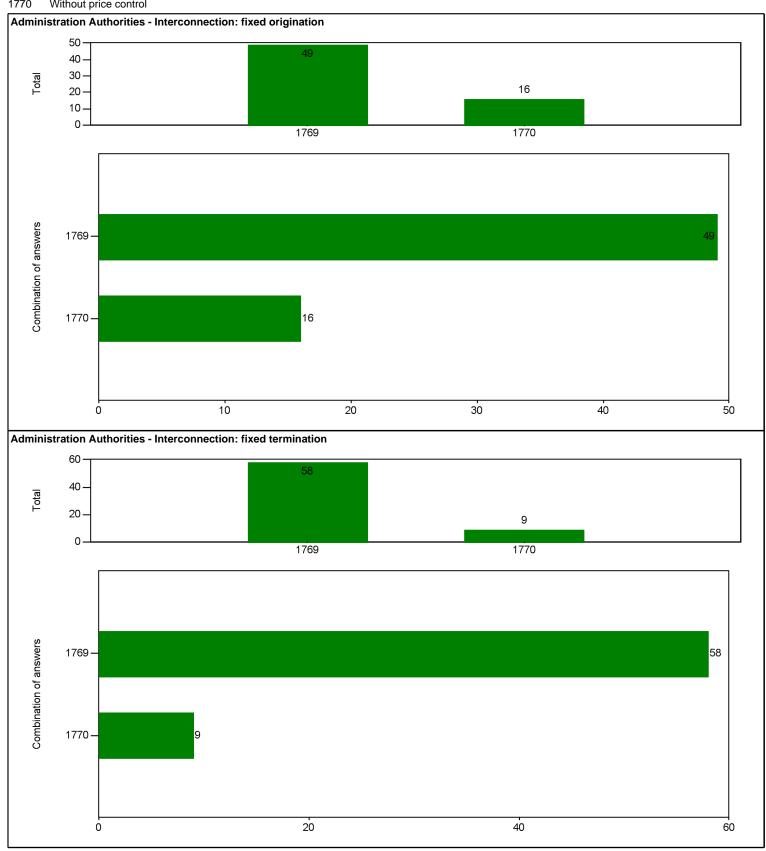


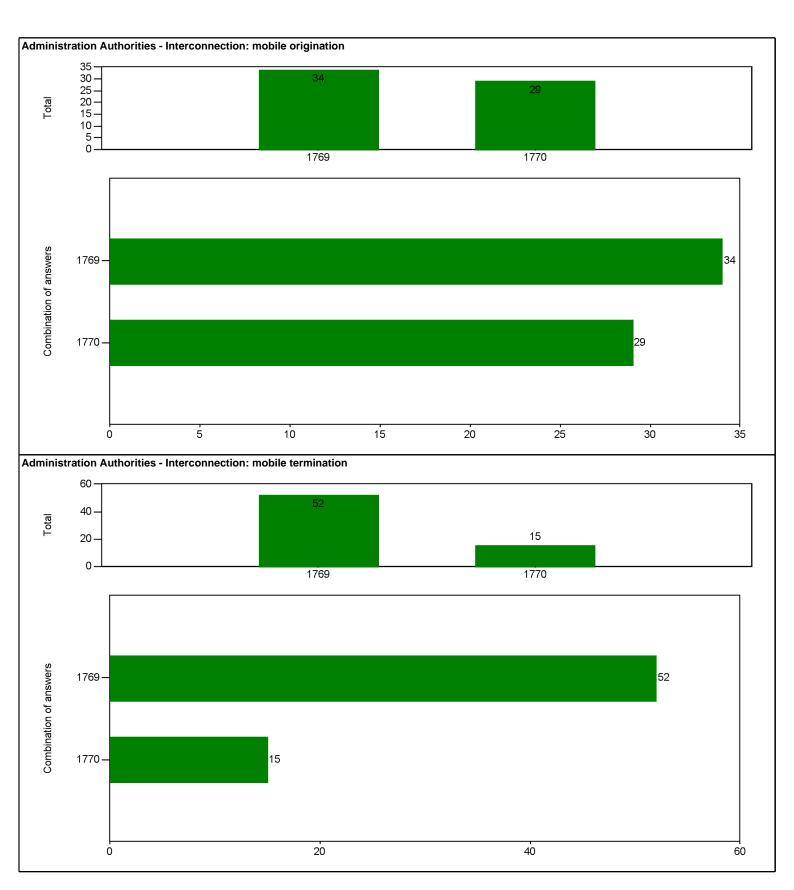
2.1.3.1. Note:

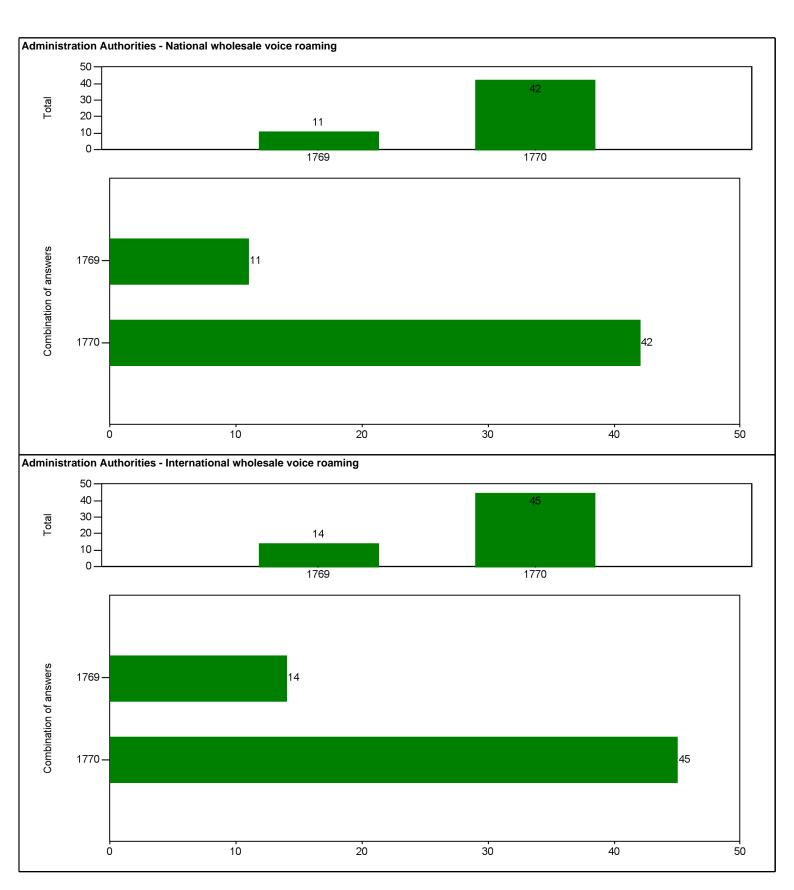
2.2. Wholesale telecommunication services

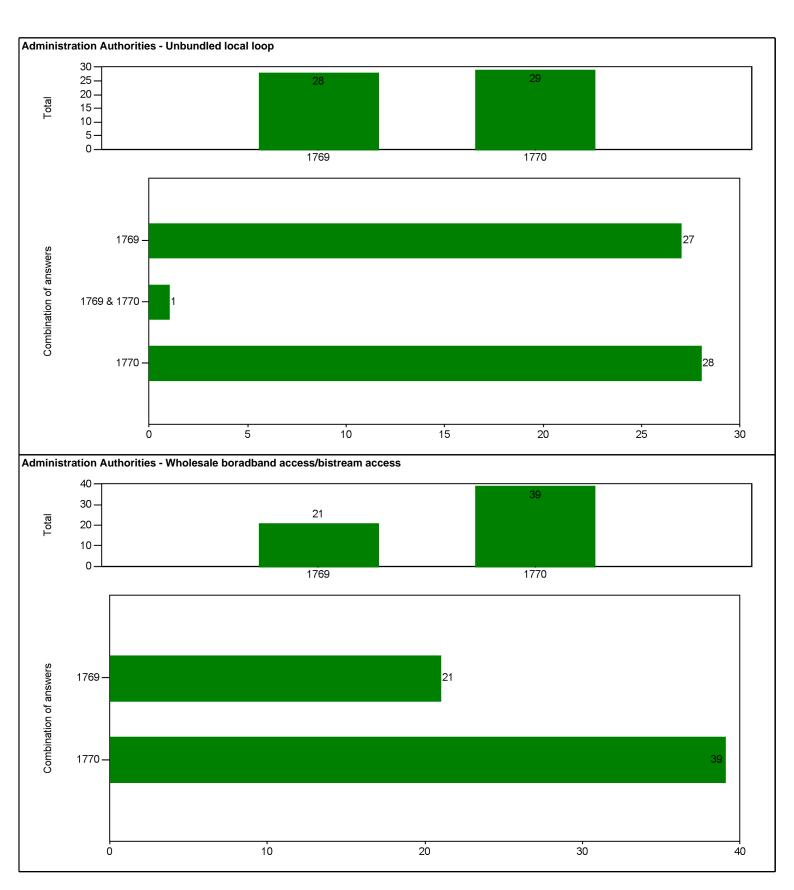
2.2.1. Please indicate which wholesale telecommunication services provided in your country are subject to price control and which are not.

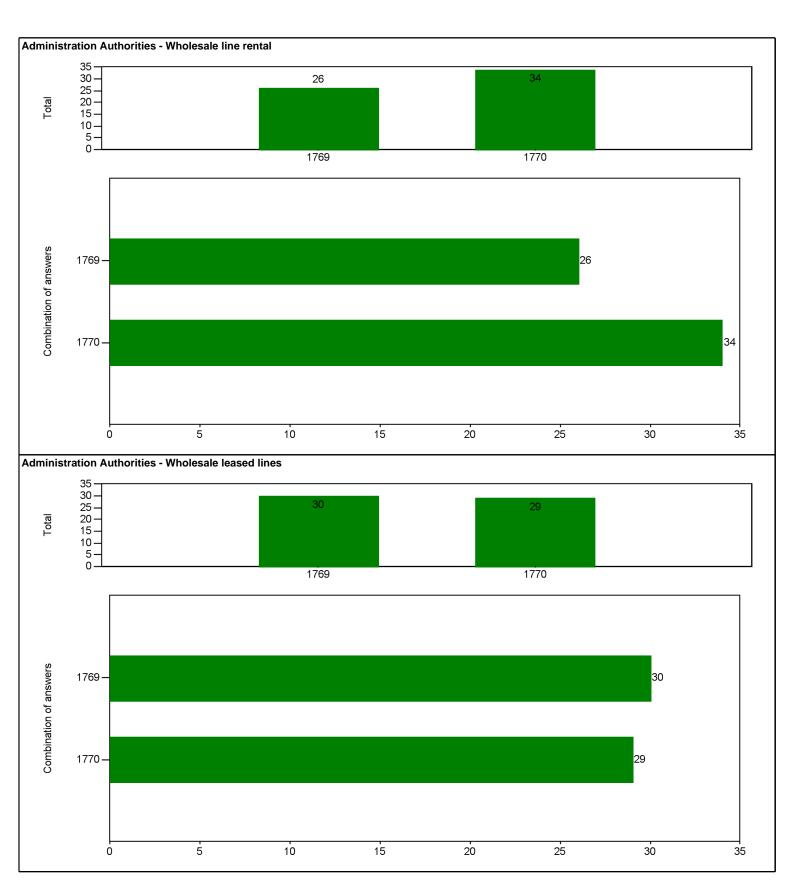
Multiple answers possible:

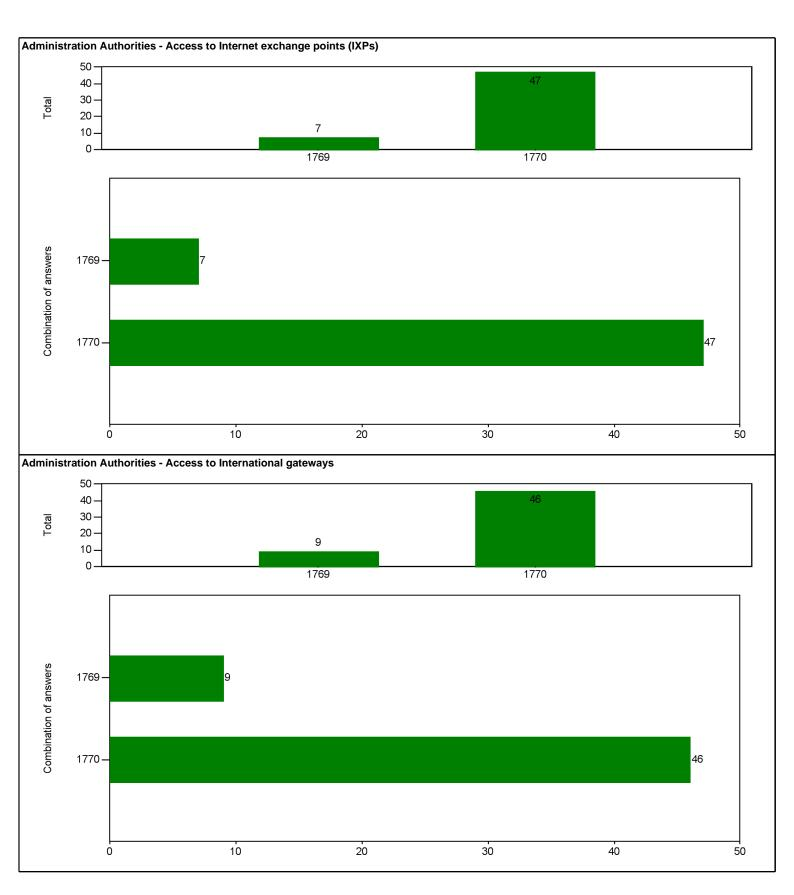


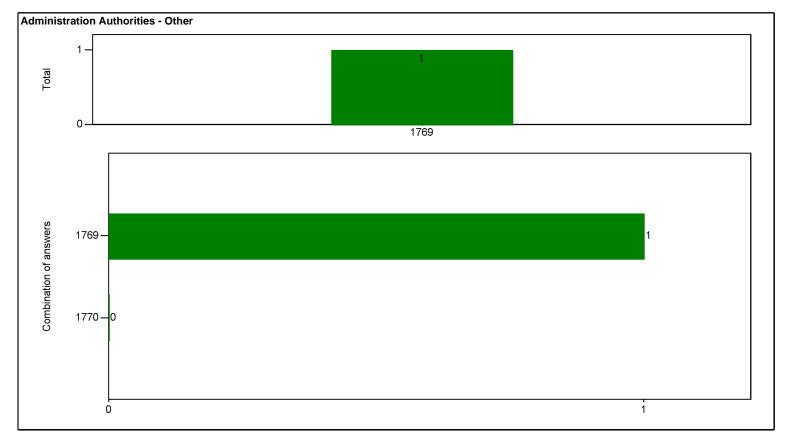












2.2.1.1. Note:

2.3. Price determination

2.3.1. How are the prices of regulated services determined in your country?

Multiple answers possible:

1771 Price ceiling set by the State

1772 Cost orientation (using cost models)

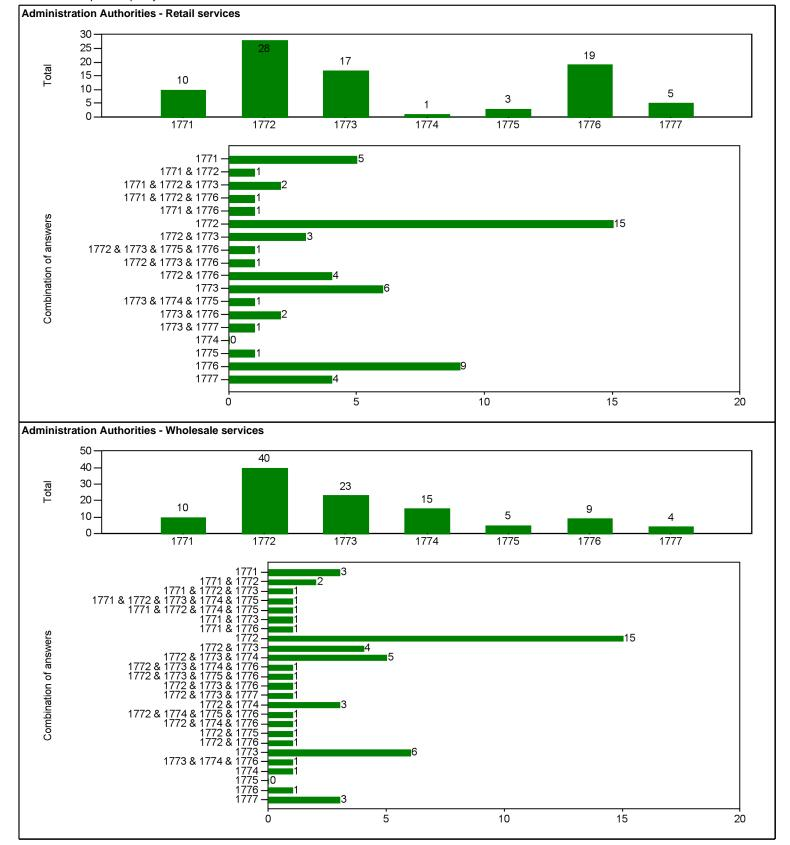
1773 Benchamrking of tariffs

1774 Retail minus approach

1775 Rate of return regulation

1776 Price cap

1777 Other please specify



2.3.1.	1.	Note:
	The ans	wers to this question are text based.

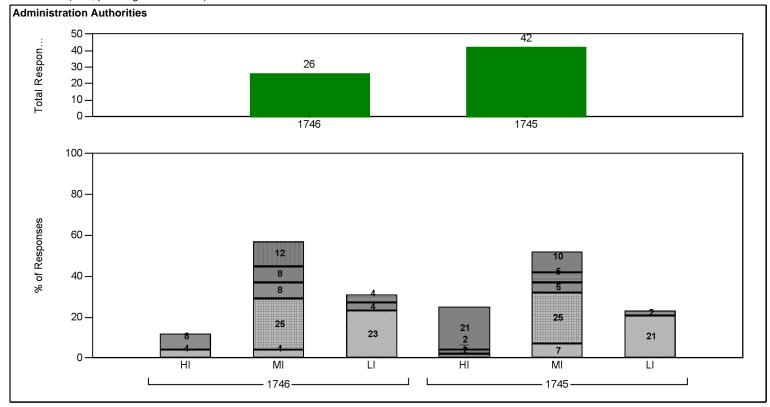
Cost and tariff models 3.

3.1. Do you use a cost model to determine prices of regulated services?

Only one answer possible:

Yes (if yes, please complete Section 3 below) No (if no, please go to Section 4) 1745

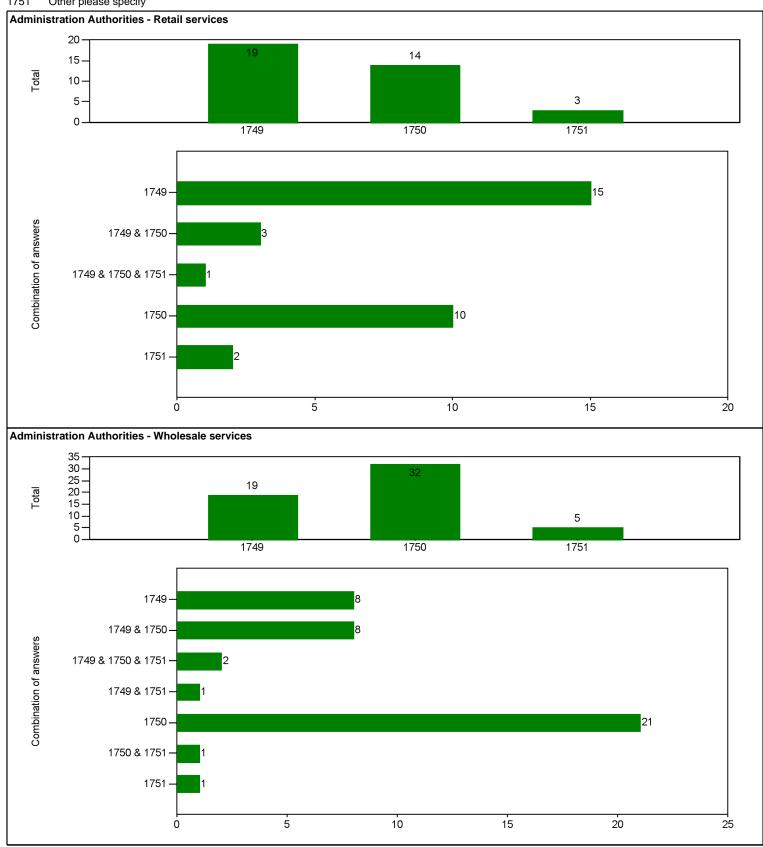
1746



3.2. Please indicate the type of costs on which it is based.

Multiple answers possible:

1749 Historical costs1750 Current costs1751 Other please specify



3.2.1. Note:

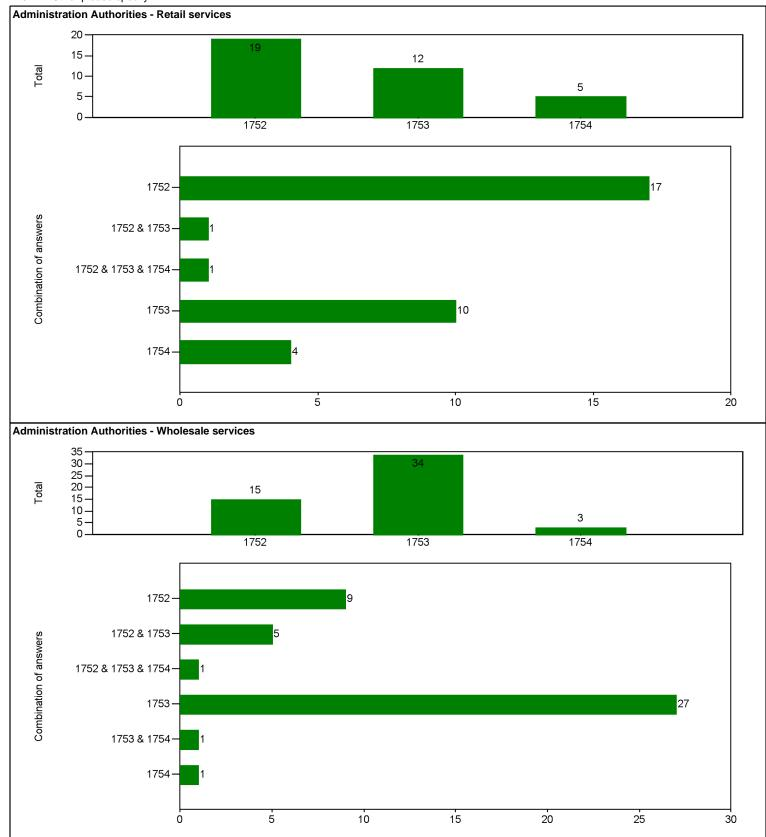
3.3. Which concept do you use as the basis for calculating telecommunication service tariffs?

Multiple answers possible:

1752 Fully Distributed Costs (FDC)

1753 Long-Run Incremental Costs (LRIC)

1754 Other please specify



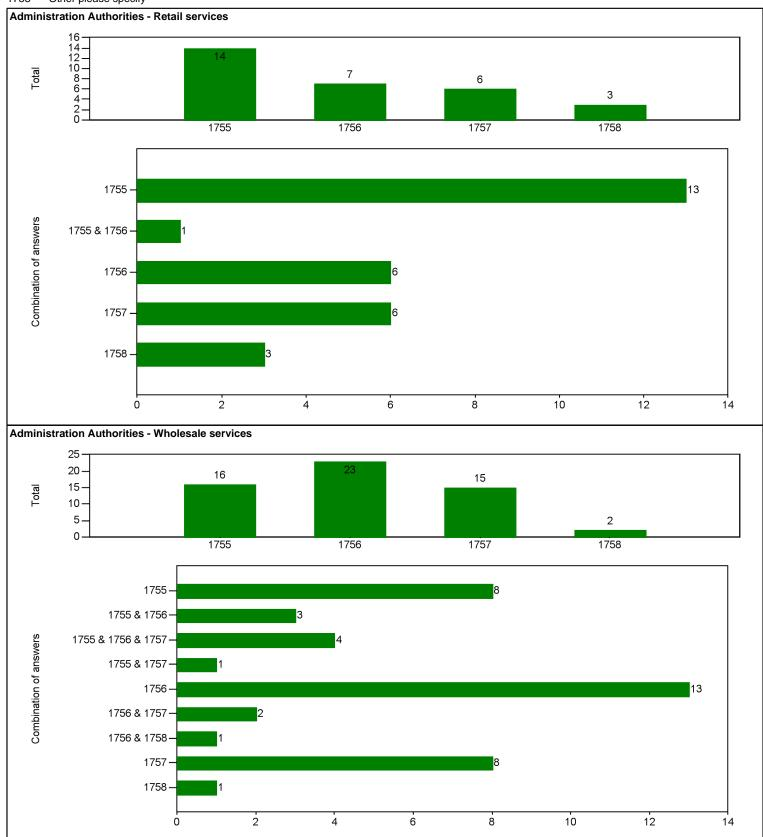
3.3.1. Note:

3.4. Which approach do you use to calculate telecommunication service tariffs?

Multiple answers possible:

1755 Top-down 1756 Bottom-up 1757 Hybrid

1758 Other please specify



3.4.1. Note:

3.5. Does this cost model depend on cost accounting data?

Only one answer possible:

1759 Yes 1760 No

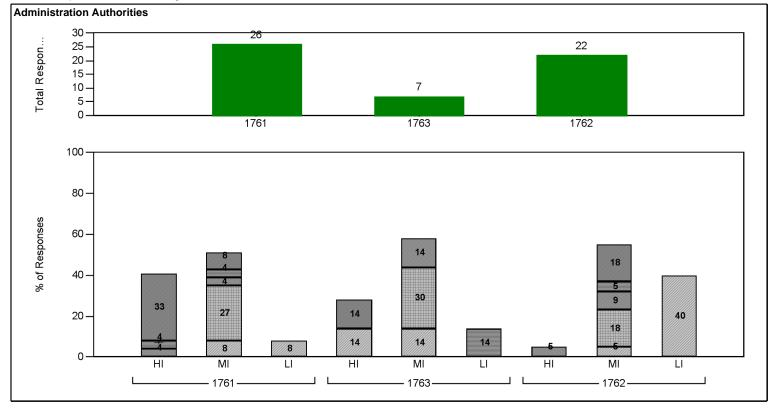
Administration Authorities											
Total answer	Region			Yes			No				
		HI	MI	LI	To	otal	HI	MI	LI	Total	
16	Africa	1	4	7	12	75%	0	0	4	4	25%
6	Arab States	2	2	0	4	67%	0	2	0	2	33%
4	Asia & Pacific	1	2	1	4	100%	0	0	0	0	0%
0	CIS	0	0	0	0	0%	0	0	0	0	0%
13	Europe	9	3	0	12	92%	0	1	0	1	8%
12	The Americas	0	9	0	9	75%	0	3	0	3	25%
51					41	80%				10	20%

3.6. Is accounting separation applied in your country?

Only one answer possible:

1761 In place1762 Planned

1763 No plans for the time being

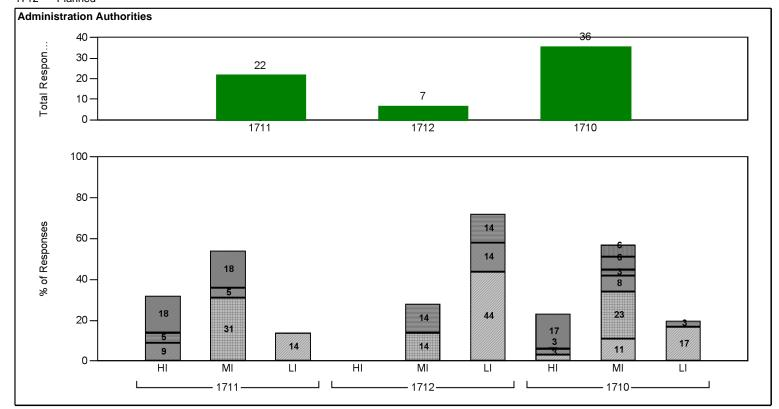


4. Tariff rebalancing of fixed telephony services

4.1. Has your country implemented tariff rebalancing?

Only one answer possible:

1710 Yes1711 No Why?1712 Planned



4.2. What is the time-period given to fixed line operators for absorbing the access deficit (tariff rebalancing)?

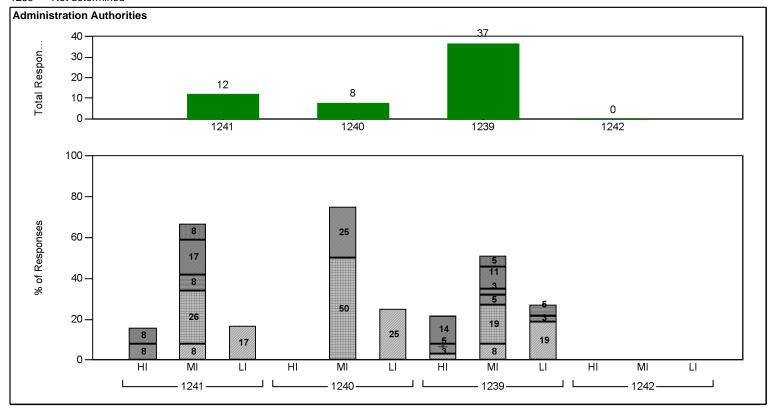
Only one answer possible:

1240 Less than three years

1241 Between three and seven years

1242 Over seven years

1239 Not determined

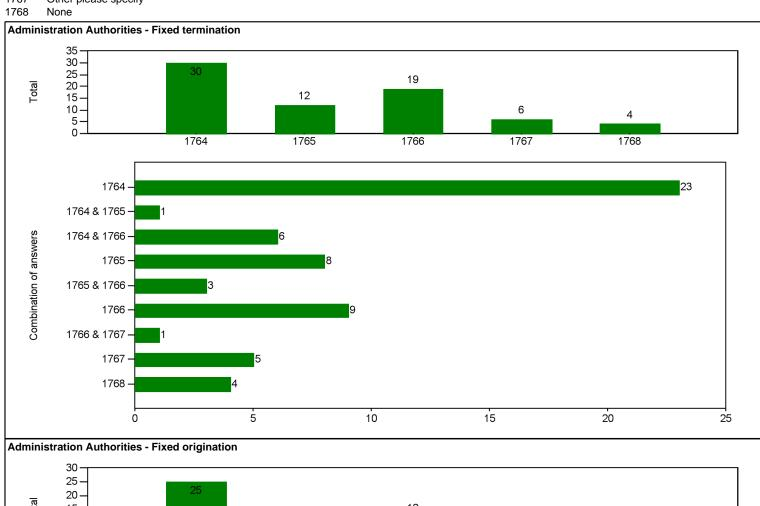


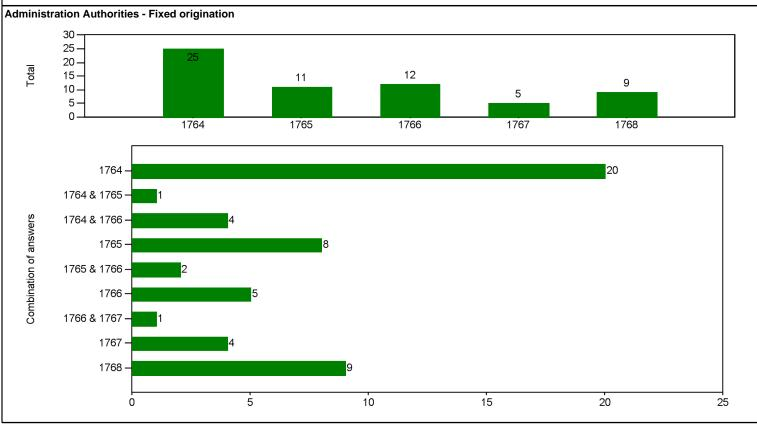
5. Interconnection issues

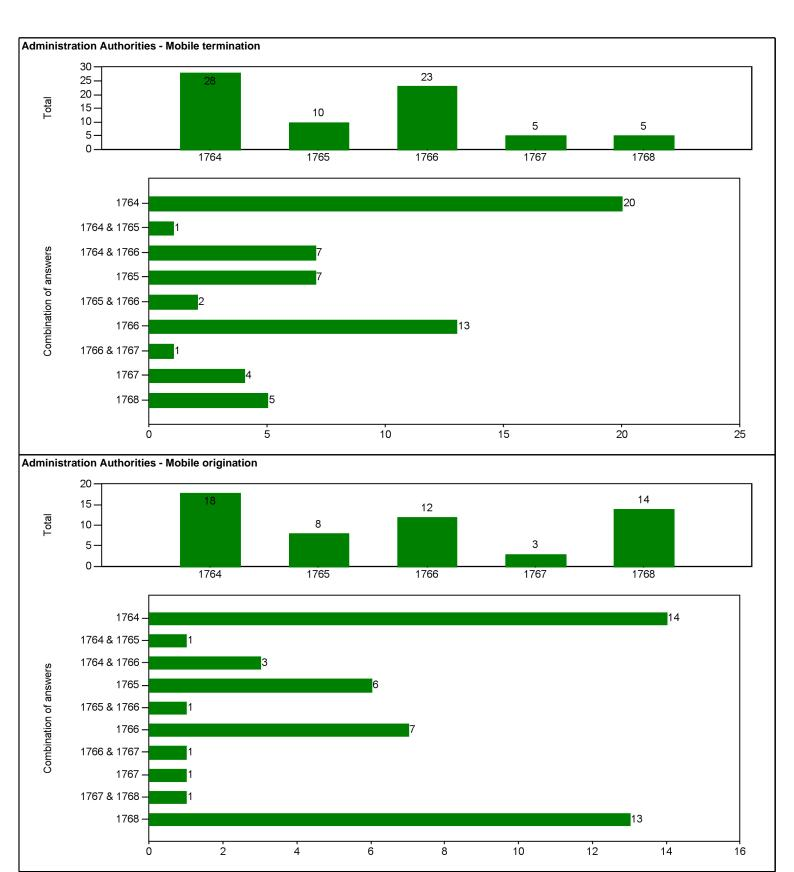
5.1. Which approach do you use to regulate interconnection prices?

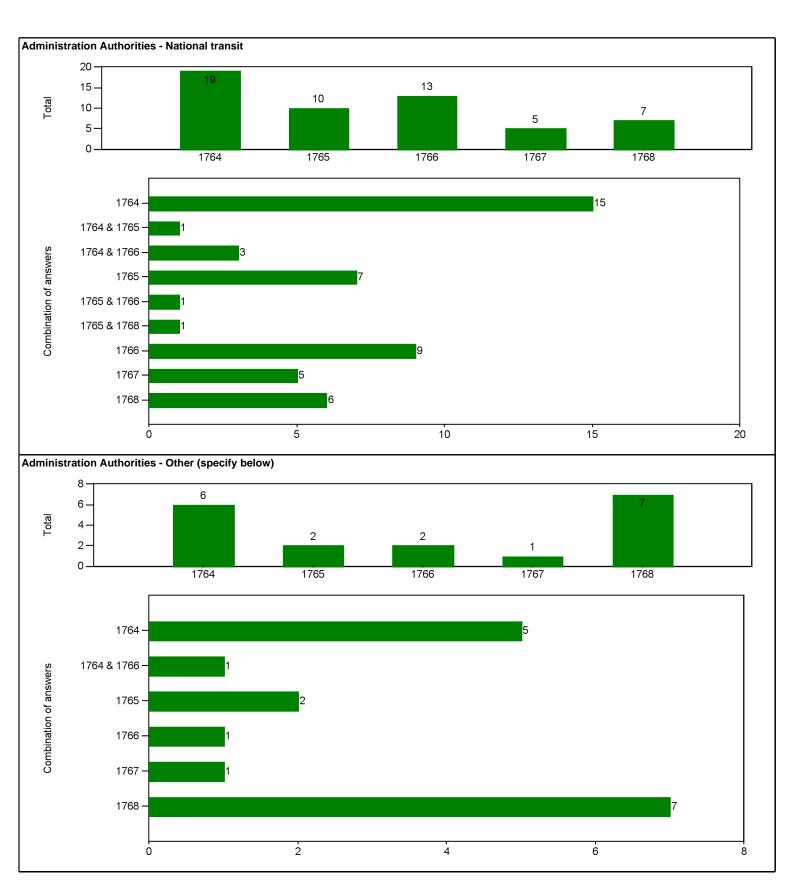
Multiple answers possible:

1764 LRIC cost model
1765 FDC cost model
1766 Benchmarking
1767 Other please specify









5.1.1. If "Other" interconnection price, please specify

The answers to this question are text based.

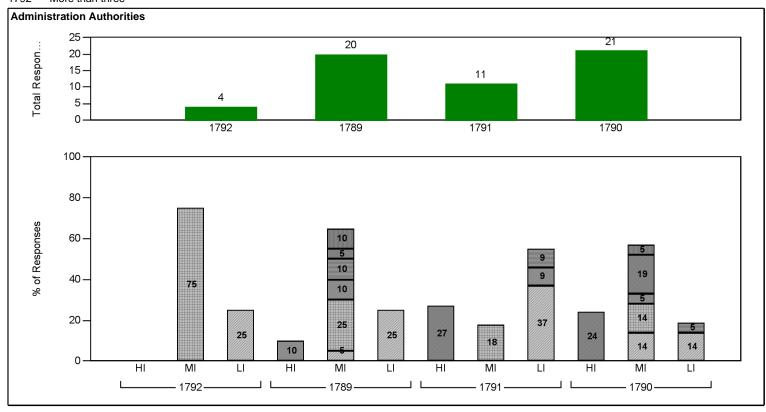
5.1.2. Note:

5.2. How many time bands are used for charging purposes?

Only one answer possible:

1789 One1790 Two1791 Three

1792 More than three

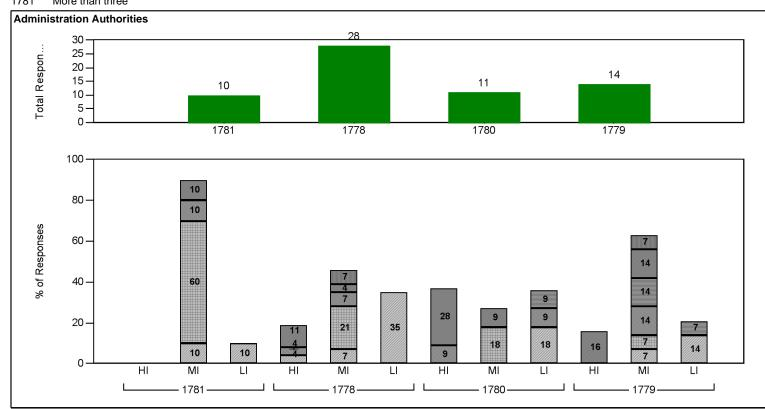


5.3. How many national tariff zones are there in your country?

Only one answer possible:

1778 One 1779 Two

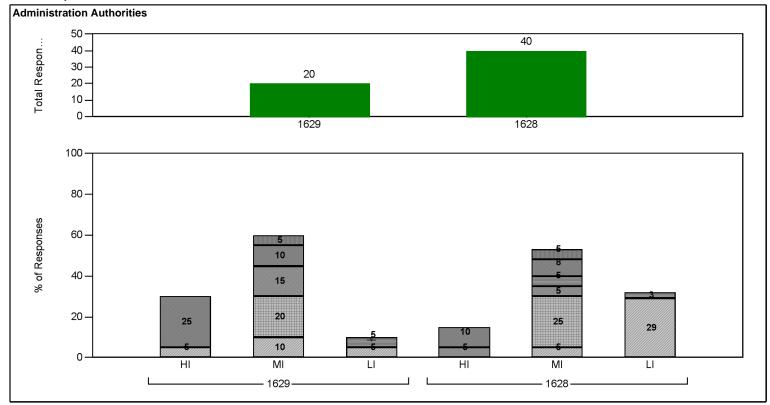
1780 Three1781 More than three



5.4. What kind of interconnection charging principle has been adopted by your country?

Only one answer possible:

1628 Symmetric1629 Asymmetric



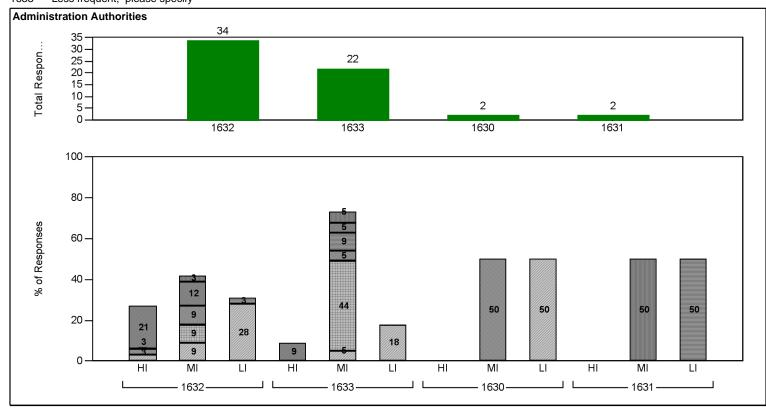
5.4.2. If asymmetric, on what basis is asymmetry decided? (E.g. number of subscribers, revenues, universal access policy, etc.)

5.5. How often are the interconnection charges reviewed?

Only one answer possible:

1630 Quarterly 1631 Semi-annually 1632 Annually

1633 Less frequent, please specify



5.6. Which charging regime for interconnection services is applied in your country?

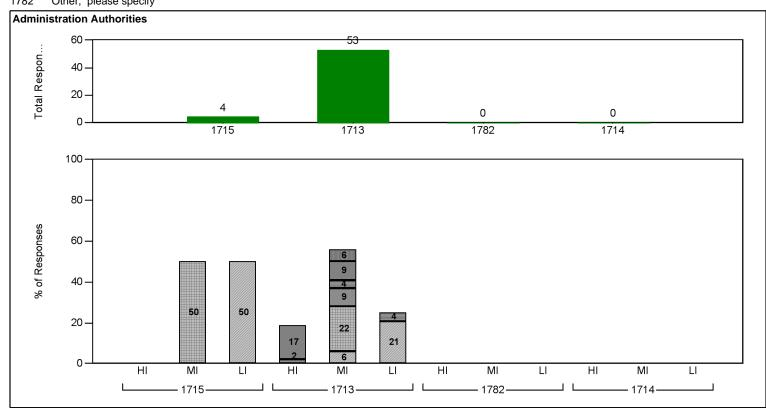
Only one answer possible:

1713 Calling Party's Network Pays (CPNP)

1714 Receiving Party's Network Pays (RPNP)

Bill and Keep (Sender Keep All) 1715

1782 Other, please specify



5.7.	Please indicate the website where interconnection prices are publicly available.
	The answers to this question are text based.

5.1. Terminating calls on incumbent's fixed network:

1

5.1.1.1. Local level

The answers to this question are text based.

5.1.1.2. Single transit (metropolitan)

The answers to this question are text based.

5.1.1.3. Double transit (national)

5.1. Terminating calls on other fixed networks:2.

5.1.2.1. Local level

The answers to this question are text based.

5.1.2.2. Single transit (metropolitan)

The answers to this question are text based.

5.1.2.3. Double transit (national)

5.1. Terminating calls on mobile networks:

3.

5.1.3.1. Fixed to mobile

The answers to this question are text based.

5.1.3.2. Mobile to mobile

6. Concept of dominance

6.1. Is the concept of "dominance" or Significant Market Power (SMP) defined in your country?

Only one answer possible:

1638 Yes 1639 No

Administration Authorities												
Total answer		Yes					No					
			HI	MI	LI	Total		HI	MI	LI	Total	
18	Africa		0	0	8	8	44%	1	3	6	10	56%
5	Arab States		2	2	0	4	80%	0	0	1	1	20%
5	Asia & Pacific		1	1	1	3	60%	0	1	1	2	40%
3	CIS		0	2	0	2	67%	0	1	0	1	33%
16	Europe	•	10	6	0	16	100%	0	0	0	0	0%
17	The Americas		0	13	0	13	76%	0	4	0	4	24%
64						46	72%				18	28%

6.2. How do you define this concept in your country?

The answers to this question are text based.

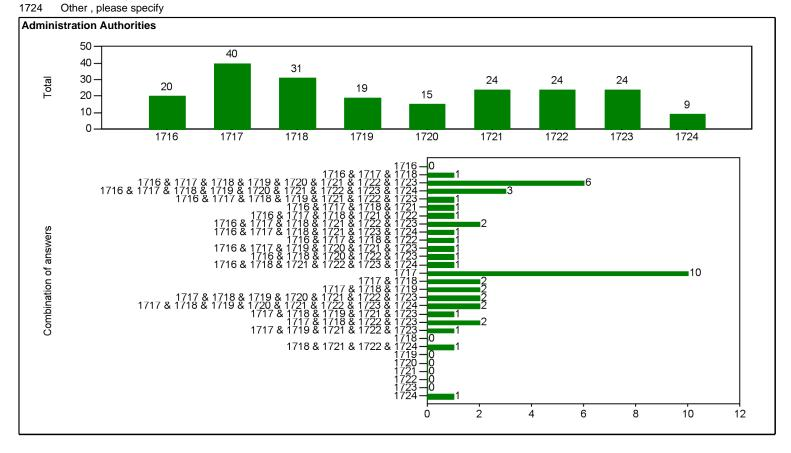
6.3. In what legal instruments (legislation in force) is the concept defined? Please indicate the relevant website, where it is made available.

6.4. What criteria are used in determining "dominance" or SMP?

Multiple answers possible:

1716 Geographical
1717 Market share in terms of number of subscribers (or revenues) for the type of market in question (specify in %):
1718 Control of essential facilities allowing access to the end user
1719 Easy access to financial resources
1720 The strength of the countervailing power of consumers
1721 Economies of scale and scope

1722 Barriers to entry 1723 Potential competition



6.5. What are the most common ex ante obligations imposed on operators or providers?

Multiple answers possible:

1725 Transparency (e.g. publishing RIO and RUO)

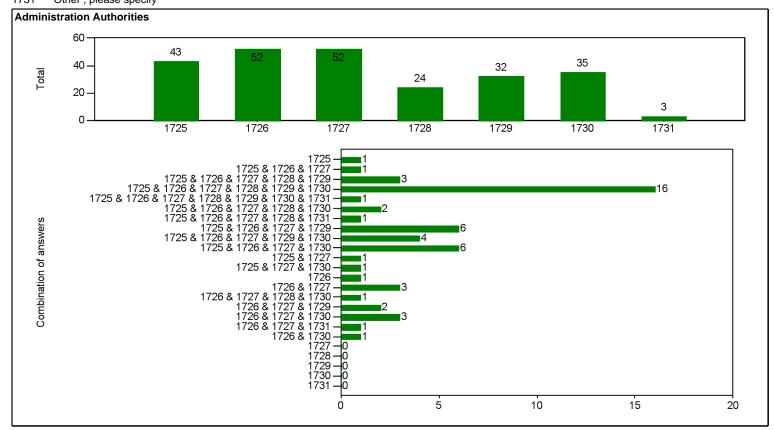
1726 Non discrimination

1727 Interconnection and access obligations

1728 Regulatory accounting

1729 Accounting separation

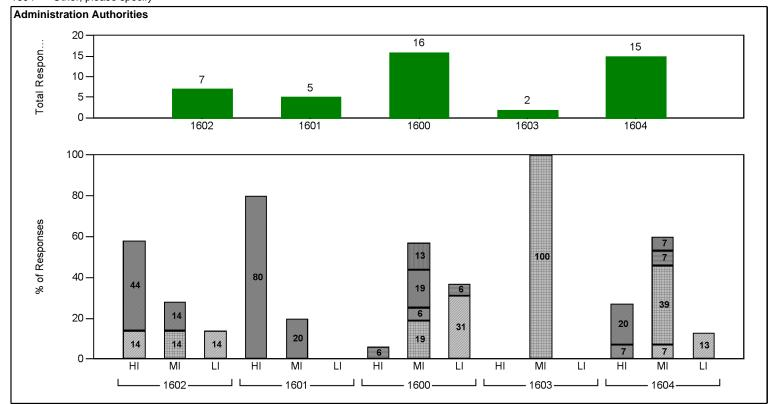
1730 Price control1731 Other , please specify



6.6. If the satus of "dominance" is periodically reviewed, how often does such review take place?

Only one answer possible:

1600 Every year
1601 Every two years
1602 Every three years
1603 More than three years
1604 Other, please specify



Next Generation Networks (NGNs) 7.

7.1. Is any operator in your country planning or currently introducing an NGN system? If YES, at what stage are they?

Multiple answers possible:

1732 Feasibility study

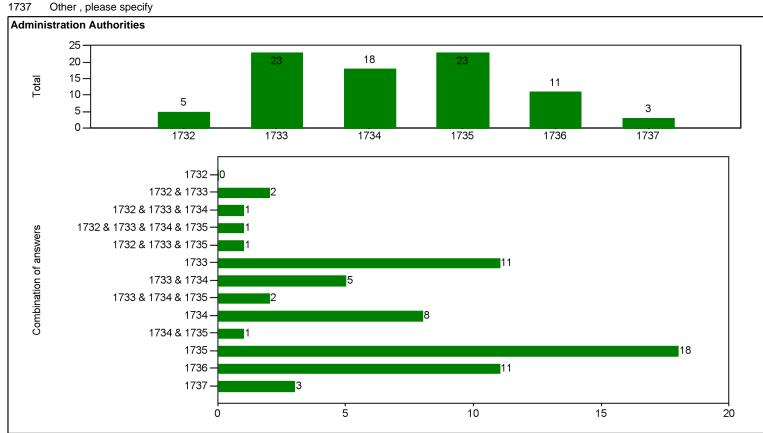
1733 Planning

1734 Introduction

1735 Implementation

1736 No plans to introduce an NGN system in a short run

Other, please specify



7.2. What regulations, if any, govern the use of IP networks?

Multiple answers possible:

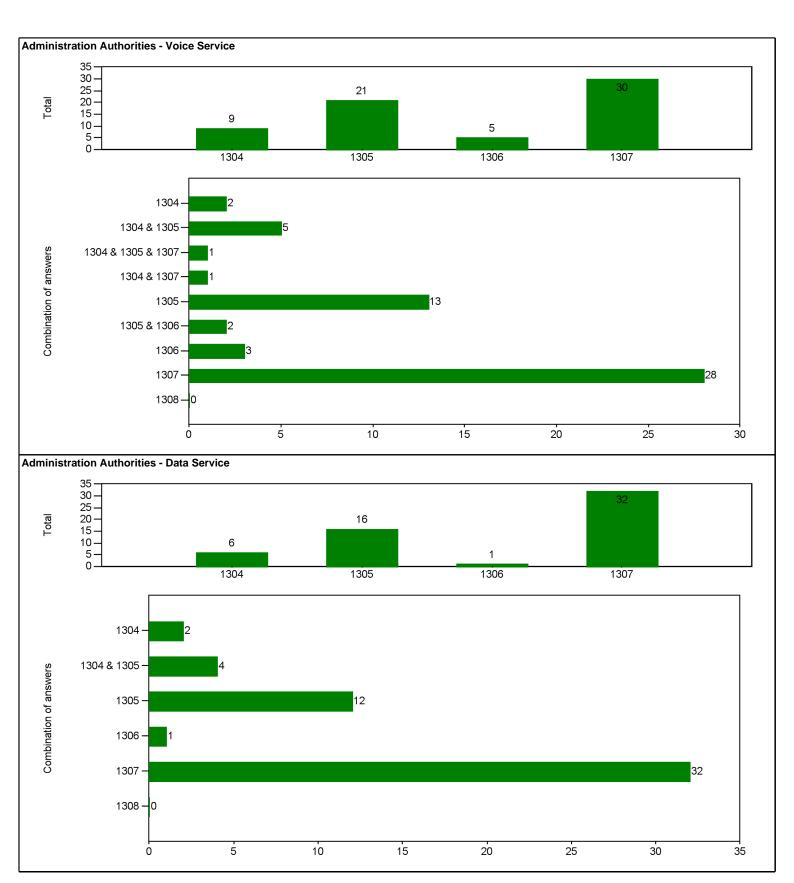
1304 Regulatory arrangements subject to universal service obligations

1305 Regulatory interconnection arrangements with networks using switching circuits

1306 Banning of services based on IP

No regulatory arrangements defined at present 1307

1308 Other Other, please specify



7.2.1. Note:

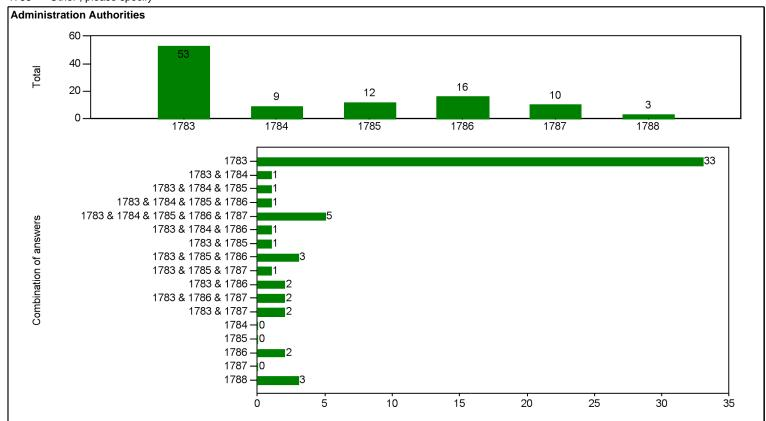
7.3. What sources of finance could be used to deploy IP networks?

Multiple answers possible:

1783 Operator's funds1784 State subsidization

1785 Joint venture (private sector and public sector)
 1786 Financed by a financial institution or private bank
 1787 Special telecommunication development fund

1788 Other, please specify



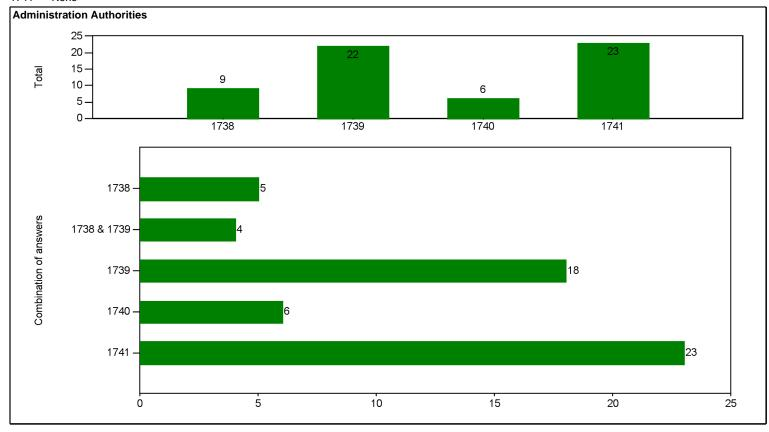
7.4. What cost model is used (or planned) to calculate costs/ tariffs of new services supported by Next Generation Networks (NGNs)?

Multiple answers possible:

1738 Fully distributed historical costs model1739 Long run incremental cost model

1740 Other, please specify

1741 None

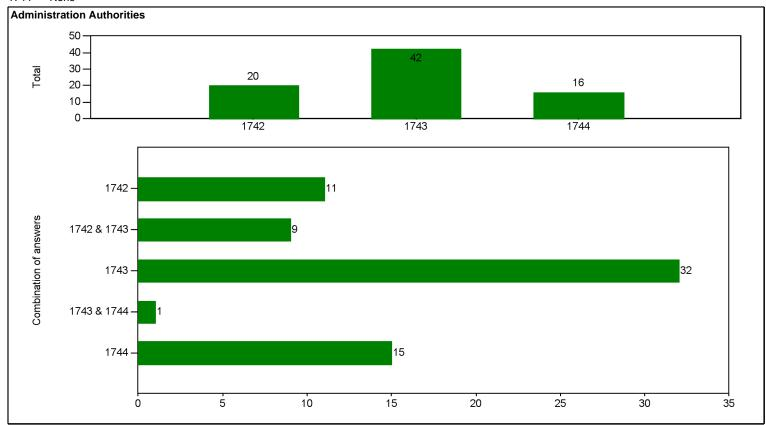


8. Site sharing for terrestrial mobile services

8.1. Is there a regulatory obligation to share sites, or is site sharing agreed directly between the operators of mobile networks?

Multiple answers possible:

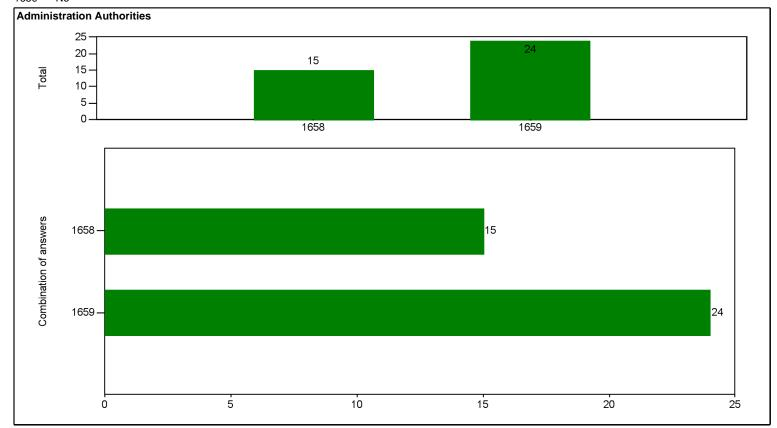
- 1742 Regulatory obligation (mandatory site sharing)
- 1743 Agreement between operators
- 1744 None



8.2. Does the site sharing result in lower prices for end-users?

Multiple answers possible:

1658 Yes 1659 No



8.3. Please indicate the website, where regulatory obligation on site sharing are publicly available